#### NBER WORKING PAPER SERIES

# EVOLVING DISCRETIONARY PRACTICES OF U.S. ANTIDUMPING ACTIVITY

Bruce A. Blonigen

Working Paper 9625 http://www.nber.org/papers/w9625

NATIONAL BUREAU OF ECONOMIC RESEARCH 1050 Massachusetts Avenue Cambridge, MA 02138 April 2003

Richard Boltuck, Alan Deardorff, Robert Feinberg, Tom Prusa, and participants of presentations at Utah State University, the 2003 American Economic Association meetings, and the Spring ITI National Bureau of Economic Research meetings provided excellent and useful comments. I also thank Walker Hanlon for his research assistance. All remaining errors are my own. The views expressed herein are those of the authors and not necessarily those of the National Bureau of Economic Research.

©2003 by Bruce A. Blonigen. All rights reserved. Short sections of text not to exceed two paragraphs, may be quoted without explicit permission provided that full credit including ©notice, is given to the source.

Evolving Discretionary Practices of U.S. Antidumping Activity Bruce A. Blonigen NBER Working Paper No. 9625 April 2003 JEL No. F13

### **ABSTRACT**

Previous literature has discussed the procedural biases that exist in U.S. Department of Commerce (USDOC) dumping margin calculations. This paper examines the evolution of discretionary practices and their role in the rapid increase in average USDOC dumping margins since 1980. Statistical analysis finds that USDOC discretionary practices have played the major role in rising dumping margins. Importantly, the evolving effect of discretionary practices is due not only to increasing use of these practices over time, but apparent changes in implementation of these practices that mean a higher increase in the dumping margin whenever they are applied. While legal changes due to the Uruguay Round are estimated to have reduced the baseline U.S. dumping margin by 20 percentage points, the increasingly punitive discretionary measures used by the USDOC almost completely compensated for this decrease by 2000.

Bruce A. Blonigen
Department of Economics
University of Oregon
Eugene, OR 97403-1285
and NBER
bruceb@oregon.uoregon.edu

#### 1. Introduction

Antidumping (AD) protection is intended to remedy situations where foreign firms sell their product in the host market at a price that is below "fair" or "normal" value; i.e., dump their product in the host market. When dumping occurs and the host country's domestic industry is "materially" injured by this dumping behavior (or threatened with material injury), the host country may apply an AD duty equal to the dumping margin on the foreign firm's product according to World Trade Organization (WTO) agreements.

Even if one believes that such practices are harmful, a major problem with such policies is implementation. How is "normal" value defined, much less calculated across a wide variety of potential products? What constitutes "material" injury or the threat of such injury? Of course, the WTO agreements provide a framework that outlines implementation of AD policies for member countries. Countries with established AD laws, such as the U.S., have elaborate legal statutes that go beyond these WTO agreements to address implementation in great detail. In addition, country-level courts of appeal rulings and legislative amendments have further clarified implementation procedures over time. However, as will be shown in this paper, there is also much room for discretion by the government agencies charged with implementing AD protection despite these detailed laws and ongoing legal rulings.

While a number of studies have documented the incidence of AD cases across users of AD laws, as well as the recent proliferation of AD use across a growing and large body of countries (see Miranda et al., 1998, and Prusa, 2001), there has been little examination of how AD policies and implementation evolve over time within countries. Even a cursory look at the data reveals patterns that have not received much attention in the literature. Figure 1 displays a

<sup>&</sup>lt;sup>1</sup> Most economists would only worry about such practices if the pricing behavior is predatory in nature, intended to drive out domestic-market competitors. The definition of dumping is clearly much broader so that practices that

3-year moving average of the U.S. AD margins calculated by the U.S. Department of Commerce (USDOC) over the period of 1980 through 2000. 2,3 The upward movement in U.S. AD margin magnitudes is pronounced and substantial. A simple regression on a constant and an annual time trend indicates that the average AD margin rose approximately 2.5 percentage points a year, from a starting point of 15.5% in the early 1980s to over 63% by 2000. However, it is clear that the trend in the first decade of the sample is much steeper than the trend over the last 10 years of the sample, though it continues to be significantly positive. Figure 2 shows a similar figure for a 3-year moving average in the percent of U.S. cases ruled affirmative for the injury determination by the U.S. International Trade Commission (USITC). Here too, the trend is for a greater likelihood that the USITC will find injury, rising from about a 45% rate in the early 1980s to a 60% rate by 2000. Combined, these figures indicate a rise in the average expected AD duty (AD margin times the probability of affirmative injury determination) from approximately 5% to over 30% for any foreign firm that finds itself investigated in a U.S. AD action!

There are a number of possible explanations for such trends. First, legislative changes may have substantially altered the legal mandate that the USDOC and USITC must follow in making their decisions. Second, the composition of investigated firms and products may have changed toward ones that would naturally receive higher AD margins and affirmative injury decisions.<sup>4</sup> A final alternative is that discretionary practices by the U.S. agencies have evolved over time toward greater AD margins and affirmative injury determination probabilities.

-

economists think are not necessarily anti-competitive, such as price discrimination or pricing at a loss, are included as "unfair" dumping behavior.

<sup>&</sup>lt;sup>2</sup> The calculated dumping margin by the USDOC becomes the applied AD duty if, and when, the U.S. International Trade Commission also finds that imports caused material injury to the domestic industry.

<sup>&</sup>lt;sup>3</sup> Each yearly observation is the average of the current year and the previous two years. This presents a smoother picture of AD activity than using yearly data. This seems appropriate as some years are based on a relatively small (less than 40) number of AD margin calculations.

<sup>&</sup>lt;sup>4</sup> In a related manner, there may be a learning story in the patterns, with potential domestic petitioners gaining experience over which products and countries can be more successfully targeted for U.S. AD actions. Thus, self-selection from learning drives composition of cases.

This paper examines data on U.S. AD margins calculated by the USDOC to unravel the relative contributions of legal changes, case composition, and discretionary practices in the evolving pattern of USDOC-calculated AD margins. A new database of the almost 1600 firmspecific AD dumping margin calculations by the USDOC since 1980 was gathered to enable such an analysis. Regression analysis of the factors affecting the size of firm-specific dumping margins yields coefficient estimates that can then be used to decompose the relative contributions of these potential sources of rising dumping margins. The analysis finds that the upward trend in U.S. dumping margins is primarily through evolving discretionary practices at the USDOC, with little or no role for changing country composition of investigated cases or legal changes. In particular, the USDOC's use of "adverse facts available", cost of production tests, and cost data to construct normal value are estimated to be driving a lot of the increasingly higher dumping margins. Importantly, this effect is due not only to increasing use of these practices over time (the extensive use of these practices), but apparent changes in implementation of these practices that mean a higher increase in the margin whenever these discretionary practices are applied (the intensive use). While rule changes due to implementation of 1995 Uruguay Round agreements is estimated to have reduced the U.S. baseline dumping margin by 20 percentage points, greater extensive and intensive use of discretionary practices had already compensated for these Uruguay Round effects by the end of the sample in year 2000.

While previous studies have hypothesized and shown that discretionary practices by the USDOC lead to larger dumping margins, these results suggest that these practices are evolving rapidly into more distorted practices over time. This is despite the availability of appeals courts

and dispute settlement procedures that are available to investigated parties.<sup>5</sup> With such a large role for discretion to distort dumping margins despite laws detailing implementation, the ability of WTO AD agreements to establish a consistent framework that will limit member's abilities to distort the process to their own goals is highly questionable. If such a wide range of discretionary actions can happen in a country with one of the most detailed AD laws and transparent investigation procedures, such as the U.S., the problem is likely even greater in many other member countries.<sup>6</sup>

The rest of the paper proceeds as follows. The next section gives a brief overview of how the USDOC calculates dumping margins, highlighting observable discretionary practices that are often employed and which can be examined in the empirical analysis. The following two sections discuss ways in which implementation of dumping margin calculations in the U.S. may be changing over time from changes in discretionary practices and new laws and court decisions. Section 5 then presents the empirical analysis and section 6 concludes.

# 2. Calculations of U.S. dumping margins

The practice of determining whether foreign firms are selling their product in the U.S. below normal value is fraught with a wide set of issues that must be addressed and procedures necessarily varies by investigated products and firms. The basics of how the USDOC determines dumping margins is the following. The USDOC first determines which firms are responsible for the majority of the investigated imported product. These firms receive detailed questionnaires about their pricing and costs that allow the USDOC to calculate a firm-specific dumping margin

\_

<sup>&</sup>lt;sup>5</sup> One ray of hope is that WTO dispute settlement decisions on antidumping decisions became more frequent in the late 1990s, with judgments that often found problems with the way in which countries, including the U.S., were applying their antidumping laws. See Tarullo (2002) for more details.

<sup>&</sup>lt;sup>6</sup> Congressional Budget Office (2001) shows that average U.S. AD duties are about at the median across other countries with active AD laws (Chapter 4, Figure 4), with many countries' duties increasing during the 1990s.

for these firms with significant market share, with all other (small market share) firms facing a trade-weighted average of the firm-specific margin calculations for the firms from their country.

The "preferred" method of determining a dumping margin for each firm is to compare the ex factory U.S. prices to the ex factory prices charged by the foreign firm in its own market for the exact same (or "like") product. Thus, normal value in this case is defined as this latter own-market price charged by the foreign firm. Of course, ex factory prices (the implicit price of the product immediately before it leaves the factory) are inherently unobserved. This leads to the USDOC taking observed final consumer prices and backing out a myriad of "costs" that are added to these prices before they reach the consumer. These include transportation and associated costs, tariffs and other taxes, as well as markups by distributors. It is assumed throughout these calculations that pass-through of such costs by the firm is perfect. Full pass-through is also assumed for exchange rate adjustments used to convert prices in the same currency for comparison.

Once these adjustments have been made, the USDOC makes "price-to-price" comparisons for sales transactions that occurred at a comparable point in time. However, oftentimes the USDOC will calculate a weighted average of the foreign own-market prices to define normal value. Then transaction-specific dumping margins are calculated by subtracting individual U.S. *ex factory* prices from this measure of normal value. An overall firm-specific dumping margin is then the weighted average of these transaction-specific margins, treating transactions where the U.S. price is greater than normal value as "zero" dumping margins.<sup>7</sup>

-

<sup>&</sup>lt;sup>7</sup> This method of averaging the foreign own-market prices, but not the U.S. prices, and then "zeroing" the transactions where the U.S. price is above the average foreign own-market price, can easily be shown to lead to AD margins when there is no dumping occurring. As Baldwin and Moore (1991) point out: "This obviously leads to the absurd result that, as long as prices vary over the sample period, a positive dumping margin can be found even if prices in the two countries are *identical* on every day." (p. 271)

When the investigated foreign firm does not have "sufficient" sales of the like product in its own market, other measures of normal value must be used. The first option is to use sales by the firm to another export market (i.e., a third country) and then make "price-to-price" comparisons, after adjustments. Absent "sufficient" sales to a third market, the USDOC will turn to calculating a "constructed value" of the normal value. For this calculation, the USDOC uses the foreign firm's detailed cost data to construct a measure of the firm's *average* cost (plus a profit margin) over the period being investigated. Calculations of average costs entail apportioning fixed costs to per-unit cost during the window of investigation. The USDOC then compares *ex factory* U.S. prices from individual transactions to this constructed value.

Even from this brief description of the general outline of procedures used by the USDOC, it is clear that there is a wide room for discretion. Further, this discretion is often not connected with economic principles that are typically used to identify anticompetitive or market-distorting behavior. Profit maximizing firms in competitive environments may not fully pass-through costs and exchange rates. Such firms may also price below average cost, since this is true any time a firm makes a loss.

Boltuck and Litan (1991) provides a more detailed description of the administration of U.S. unfair trade laws. Various chapters in Boltuck and Litan (1991), Lindsay (1999), and Lindsay and Ikenson (2002) also analyze a number of observable discretionary practices employed by the USDOC in determining AD duties, pointing out the widespread possibility of bias inherent in such practices. In addition, to the discretionary practices already mentioned, there are three other major practices that are often highlighted.

One of the most discussed USDOC practices is the use of "facts available," known as "best information available" before the Uruguay Round Agreements were implemented in 1995.

6

<sup>&</sup>lt;sup>8</sup> This period of investigation is typically the six months prior to the petition.

Given the detailed data requirements necessary to calculate dumping margins, the task becomes very difficult when the foreign firm does not provide accurate usable data or does not respond whatsoever to the USDOC's requests. In these circumstances, the USDOC uses "facts available," which is invariably the information on dumping activity contained in the petition. The USDOC may use "facts available" for small portions of a dumping margin calculation (such as to ascertain freight charges in backing out *ex factory* prices) to using it as the sole information for the dumping margin calculation. This wide variation has led to the USDOC to distinguish between use of "facts available" for cooperating foreign firms versus non-cooperating or non-responsive foreign firms. In the latter case, the USDOC employs "adverse facts available" which is intended to use "facts available" in the most adverse manner as a punitive measure.

Another practice often discussed is the procedures used by the USDOC when faced with calculating a dumping margin for a firm from a non-market economy, such as China, the USSR/Russia, and eastern European and former Soviet bloc countries. Cost and price data for such firms is nonexistent or meaningless from an economic/accounting perspective. As a result, the USDOC calculates normal value through a "factors of production" analysis using information from a "surrogate" country. More specifically, it gathers data from the foreign firm on the quantities of inputs used for production of the investigated good and then values these inputs using price information from a chosen market economy that is deemed comparable in economic development. Adding adjustments for packaging costs, transportation costs, and profits, the USDOC can construct normal value. With normal value in hand, the USDOC can then calculate dumping margins in the usual fashion.

\_

<sup>&</sup>lt;sup>9</sup> Moore (2001) provides a game theoretic analysis of foreign firms' decisions to participate in an investigation, showing that if the domestic authorities weight the domestic petitioners' interests enough, it may be optimal for foreign firms to not cooperate because of compliance costs.

A final practice that receives somewhat less attention is the cost-of-production test. This practice occurs when normal value will be calculated using the investigated foreign firm's own-market prices or third country prices. If alleged by petitioners, the USDOC will examine whether the investigated foreign firm is selling below cost of production (or average cost) in its own market or to third countries. If a significant number transactions in these markets (greater than 10%) display prices below cost of production, the USDOC excludes these transactions for determining normal value. As others have noted, this obviously leads to a higher normal value and a greater dumping margin. If the USDOC finds the vast majority of these transactions (greater than 90%) below cost of production, it will completely disregard such prices and base normal value on the constructed value methodology.

A couple studies have examined what factors determine the magnitude of U.S. dumping margins and examined the role of USDOC discretionary practices on such margins. Baldwin and Moore (1991) examine U.S. dumping margin determinations in the 1980s. Their econometric results find that most observable economic factors, such as changes in imports and domestic production, have little explanatory power for understanding final USDOC dumping margin determinations. However, after controlling for other factors, the USDOC's use of "facts available" leads to dumping margins that are 38 percentage points higher than the average 29% margin. This is the only discretionary practice they examine.

Lindsay (1999) and Lindsay and Ikenson (2002) examine a wider variety of USDOC discretionary practices than Baldwin and Moore. Lindsay's (1999) descriptive analysis samples all USDOC margin calculations from 1995 through 1998 and, similar to Baldwin and Moore, finds that the average "facts available" dumping margin is much higher: 95.58% versus an overall sample average of 44.68%. While it may not be surprising that these "facts available" margins are higher, the magnitude in their difference from the average is astounding. Lindsay's

(1999) data also show that dumping margins that primarily used the foreign firm's own market prices or third-country prices to construct normal value are much lower than when constructed value, non-market economy methods, or "facts available" are used.

Lindsay and Ikenson (2002) extend Lindsay's (1999) earlier work by analyzing proprietary price and cost data used by the USDOC to calculate dumping margins for investigated foreign firms in 18 U.S. AD cases. <sup>10</sup> Such data allow them to directly examine the effect of various discretionary practices on the dumping margins in these particular cases by trying alternative dumping calculations. They find that many discretionary practices serve to inflate dumping margins substantially in the cases they examine, including use of constructed value, cost of production tests, zeroing, and even the way in which the USDOC determines which products are comparable across the models sold in the U.S. and the foreign firm's own market.

# 3. The evolution of discretionary practices

As discussed, theory and evidence suggest that discretionary practices likely have a substantial impact on the size of dumping margins calculated by the USDOC, with a consistent bias toward yielding a higher dumping margin. Not addressed previously is the extent to which these practices' effect on dumping margins may evolve over time. For example, do cost of production tests in 1990 lead to the same increase in the dumping margin as cost of production tests in 1980? The rapid increase in dumping margins over time displayed in figure 1 makes this an important question, as this may be an important source of the changes we observe. The evolution of the effect of these discretionary practices may stem from an increase (or decrease) in the use of such practices over time and/or staff-induced changes in how these practices are

implemented. I will call these potential effects the extensive and intensive use of these practices, respectively.

Table 1 provides information on the change in the extensive use of these practices by showing the frequency of various discretionary practices by the USDOC over time from 1980 through 2000. The data for these tables were collected by the author from reading preliminary and final USDOC determinations in the *Federal Register*, as described more below. It should be noted that the listed practices are not necessarily mutually exclusive, as the USDOC may employ more than one discretionary practice in a particular case. In addition, use of a practice for only part of a case (e.g., a subset of the investigated products) are included in Table 1's numbers and treated identically to cases where the practice was fully used. This will also be true of the statistical analysis below.

For most practices, there is no discernible trend in the frequency of use over time. The exception is that there has been a clear increase in all "facts available" cases over time (column 1 of table 1), with an ever larger share involving "adverse facts available" (column2). The average percent of cases using "facts available in the first five years of the sample is 10.6%, whereas the latter five years' average is 39.6%, with the majority of these decisions using "adverse facts available". This means that by the early 1990s, about 40% of USDOC dumping margin decisions were based on information supplied by the domestic petitioners!

Examination of how discretionary practices have evolved over time on their intensive use (i.e., changes in *how* the USDOC applies these practices) is more difficult to uncover. There is almost no discussion of this in the literature. One exception is Stewart (1991), which presents a defense of U.S. antidumping law and practices in Boltuck and Litan (1991). One of the issues addressed by Stewart is Palmeter's (1991) assertion that informational requirements required of

<sup>&</sup>lt;sup>10</sup> These data were obviously obtained from the investigated foreign firms, not the USDOC!

foreign firms by the USDOC have become increasingly complex. In response, Stewart says that "the core elements of the dumping calculus have remained largely unchanged since 1974" and that "the burdens of the questionnaires have not increased dramatically." (p. 300). This suggests that USDOC implementation procedures have been largely unchanged.

However, this author's reading of USDOC decision announcements found substantial evidence of systematic changes in USDOC implementation of discretionary practices that were not required by law. The most obvious changes involved use of "facts available". The USDOC seemed much more willing to work with foreign firms in cases in the early 1980s to assist them in getting the USDOC information it required for the dumping calculations than in subsequent years. In a representative 1979/80 case on countertop microwave ovens from Japan, the USDOC was confronted with the situation where Toshiba did not supply all the necessary information and stated the following as its response:

"Toshiba did not supply any information concerning the adjustments needed for differences in domestic and export models. We have relied on descriptive literature and specification information supplied by Toshiba ... In making its final determination, the Department will consider all information provided by Toshiba to the extent that such information can be verified prior to that determination." (*Federal Register*, Vol. 45, p. 47456, July 15, 1980)

Compare this to a representative passage for a 1987/88 case on digital readout systems from Japan involving the Mitutoyo Corporation:

"...for those sales by Mitutoyo that involve further manufacturing in the United States, we used best information available because Mitutoyo failed to respond to section D of our questionnaire ... it is our policy to assign the non-replying company ... the highest margin indicated in the petition ..." (Federal Register, Vol. 53, p. 47844, November 28, 1988)

The difference in treatment is quite distinct. In the earlier case, the USDOC was willing to consider information from the foreign firm during the latter stages of the investigation and was also willing to use information supplied by the foreign firm as "facts available." In contrast, by the late 1980s the USDOC was applying "adverse facts available" even when firms failed to

respond to one portion of the questionnaire and was rejecting any information from the foreign firms after the preliminary decision as untimely, and therefore did not use such information.

A key change in the use of "facts available" was a policy put in place by the USDOC in the 1987/88 antifriction bearings cases against multiple countries. Appendix B of the USDOC's decision in the case outlined a two-tier method whereby cooperating firms may be assigned lower dumping rates than those that do not cooperate. These latter non-cooperating firms receive "adverse facts available", which is the higher of 1) the margin alleged in the petition, or 2) the highest calculate rate assigned to any foreign firm in the investigation. Such discrimination could have led to more firms receiving a lower "facts available" rate because they are deemed to be cooperating. Instead, it seems to go the other way over time, with the USDOC often ruling firms to be "non-cooperating" for seemingly minor omissions.<sup>11</sup>

The USDOC decision announcements show evolution of behavior in the cost of production test as well. In the late 1980s, decisions began to specify the "90-10 rule", whereby the USDOC disregards below-cost sales by the foreign firm in its own market (or to a third-country) if such sales constitute more than 10% of all sales in those markets. If below-cost sales are greater then 90% of sales in those markets, then the USDOC uses constructed value as a measure of normal value. This rule is not mentioned in earlier cases, so it is not clear what method is used, since such a rule is not specified in the U.S. AD law. In subsequent years, the USDOC begins to extend this rule by applying it on a month-to-month basis for certain cases. <sup>12</sup> Thus, some months of data during the period of investigation may get constructed value, whereas

<sup>&</sup>lt;sup>11</sup> Substantial changes in implementation of procedures seem to have been precipitated by USDOC staff facing large, complicated cases, such as the ball bearings cases. Creating criteria that lead staff to turn to "facts available" more often not only increases dumping margins, but also reduces workload.

<sup>&</sup>lt;sup>12</sup> Such a rule was first found in the final USDOC decision for the 1992/93 steel wire rope case against Korea. Such rules were also apparently followed in 1994/95 furfuryl alcohol cases against Thailand and South Africa, and in the 1994/95 small diameter pipe case against Italy.

others may not. This obviously increases the probability that constructed value will be used for at least part of the normal value calculation.<sup>13</sup>

While this anecdotal evidence is consistent with evolving implementation of discretionary practices on how such practices are implemented (their intensive use), it obviously relies on what the USDOC self-reports in its *Federal Register* notices of its determinations. There may be many adjustments that are not reported. In addition, it is not clear whether these adjustments have a significant impact on dumping margins in the final analysis. Thus, it is not clear how much weight one can give such observations. As we will show below, however, econometric techniques can be used to estimate whether these discretionary practices are evolving over time and what the impact of such evolution is on dumping margins. Much of the econometric evidence will be consistent with these observations from reading the USDOC decisions.

# 4. The Effect of Legal Changes and Court Decisions

Before turning to a more formal empirical analysis, a discussion of the possible effects of legal changes and court decisions on dumping margins is in order as well. There have been three seemingly substantial U.S. legal changes regarding U.S. unfair trade laws since 1980. Baldwin and Moore (1991) provide an assessment of the Trade and Tariff Act of 1984 and the Omnibus Trade and Competitiveness Act of 1988. The most significant change for dumping margin calculations from the 1984 bill was to allow the USDOC to average U.S. prices, as well as the foreign firm's own market prices (or third-country prices) in determining a dumping margin. As they note, "most dumping margins are still calculated in the old manner, despite statutory

<sup>&</sup>lt;sup>13</sup> Readings of the USDOC decisions suggest there is some evidence of changes in how the USDOC calculates fair value for non-market economies as well, but less evidence that the constructed value and third-country price

change." (p. 260). <sup>14</sup> The 1988 bill made a number of substantial changes (e.g., allowing the USDOC to apply AD duties to the *parts* of investigated products), but did not to lead to any obvious changes affecting the USDOC calculation of dumping margins. Despite this general assessment of these legal changes and their effect on USDOC margin calculations, I control for the possibility of their effect in the empirical analysis below.

Finally, the Uruguay Round of the GATT, enacted by the U.S. Congress in 1995, led to a substantial list of changes to the U.S. AD and CVD laws. The Congressional Budget Office (1994) provides a summary of changes expected to affect implementation of U.S. AD and CVD laws and points out three specific areas that had the potential to affect dumping margin determinations significantly (pp. 66-67). First the Uruguay Round agreements stipulated that when comparing export prices to the foreign firm's home-market prices, the agency must use only weighted averages for both sets of prices or individual prices for both. As mentioned above, the USDOC's method had been to compare U.S. individual prices to a weighted average of the foreign firm's own market (or third country) prices, which likely helps inflate the dumping margin. Thus, this change should lower dumping margins. Second, the Uruguay Round agreements require dumping margin calculations to use actual data to estimate administrative selling costs and profits when constructing dumping margins. U.S. practice had been to assume a minimum 10% for administrative costs and 8% for profit, unless data showed even higher figures. These administrative selling costs and profits are subtracted from observed U.S. prices to derive ex factory prices. Thus, eliminating these high minima levels should lead to lower dumping margins. Finally, the Uruguay Round agreements specifically recognized the U.S. practice of examining costs of production and eliminating "sales below cost" in constructing

methods have changed over time.

normal value. However, a number of changes were prescribed for implementation of this practice that Congressional Budget Office (1994) judged were more stringent that previous U.S. policy. In summary, the main changes involving dumping margin calculations were expected to reduce the resulting U.S. dumping margins, and this will be tested in the empirical analysis below.

Court rulings also have the potential to affect USDOC dumping margin calculations.

Parties involved in U.S. AD actions have the ability to appeal rulings with the U.S. Court of International Trade (USCIT) and, ultimately, the U.S. Supreme Court. Many of these cases involve issues connected with procedures used in dumping margin calculations by the USDOC. 

Importantly, the USCIT has allowed the USDOC broad discretion in how it administers the U.S. AD law and only overturns decisions when a procedure is clearly not reasonable in its consistency with the law. Most decisions involve very specific issues connected with the dumping margin that are case-specific and do not have general applicability. It is rare to see the USDOC announce general policy changes in procedure due to USCIT decisions and none seem to be substantive in nature. I note that these are broad impressions from reading a number of USCIT decisions, in addition to the USDOC decision announcements. Future work to more consistently investigate effects of USCIT decisions would definitely be warranted, but will not be the focus of this study.

Finally, dispute settlement processes connected with free trade agreements have the potential to affect USDOC margin calculations. The Canadian-U.S. Free Trade Agreement (CUSFTA) and North American Free Trade Agreements (NAFTA) provide for such a dispute

<sup>14</sup> Hansen and Prusa (1996) show that changes in the law due to the 1984 Trade and Tariff Act did have a substantial impact on USITC injury determinations, by allowing the USITC to cumulate import sources in their decision of injury to the domestic industry.

<sup>&</sup>lt;sup>15</sup>Recent years have seen over 150 U.S. Court of International trade rulings, many which involve appeals related to AD cases.

settlement process which has been used to some extent by member countries. Jones (2000) highlights a handful of cases where such rulings led to significant changes in dumping margins for particular cases and does a simple time-series analysis to show that U.S. AD activity against Canada fell after the CUSFTA. However, Blonigen (2002) finds no such effects of declining AD activity for member countries after either CUSFTA or NAFTA when controlling for other factors in a panel data setting. Neither study formally examines the effect of these dispute settlement activities on USDOC dumping margin calculations. Once again, reading of various NAFTA dispute settlement panel decisions suggests that rulings are on issues that are quite case-specific and do not have general implications for USDOC procedures. The GATT/WTO also has a dispute settlement mechanism, but there have been relatively few rulings connected with U.S. AD cases.

### 5. Empirical Analysis

# 5.1. Methodology and Data

To examine the factors underlying the changes in USDOC dumping margins over time, this section presents a more formal statistical analysis using data on all firm-specific USDOC dumping margins calculated for cases filed from 1980 through 1995. Specifically, I regress firm-specific dumping margins on controls for discretionary USDOC practices, legal changes, and country composition. Using these estimates, I can then decompose the impact of each of these channels on dumping margins over time to understand their relative contribution.

As mentioned, data on firm-specific dumping margins (the dependent variable) come from USDOC decisions, announced in the *Federal Register* notices. I include dumping margin calculations for any foreign firm named in the Federal Register notices as being investigated, even if that firm ultimately received an all-other or country-wide AD margin. Also, I include

preliminary USDOC margin determinations when the case is withdrawn or terminated before a final USDOC decision is made. Preliminary USDOC margins account for about 9% of the sample, but the econometric results are qualitatively identical whether they are included in the sample or not. The final sample comprises almost 1600 firm-specific dumping margins.

To control for USDOC discretionary practices, I begin by including separate indicator variables for each of the USDOC discretionary practices listed in Table 1. In addition, I include an indicator variable that takes the value of "1" when the firm is from a non-market economy and "factors of production" are used to calculate normal value. To control for legal changes that occurred from the trade acts in 1984 and 1988 and the implementation of the Uruguay Round agreements, I include separate indicator variables for each that take the value of "1" for years subsequent to the year of enactment and "0" otherwise. Finally, to control for country composition effects, I include the following country/region variables that correspond to the primary regions subject to U.S. AD actions: 1) Canada, 2) Mexico, 3) Other Latin America, 4) European Union, 5) Japan, 6) Korea, 7) Taiwan, 8) China, 9) Other Asia, and 10) USSR/Russia. The excluded category is "Rest of the World" and includes such countries and regions as Israel, Egypt, South Africa, East European countries, Scandinavian countries, and former Soviet republics. Table 2 provides descriptive statistics for the variables just described.

-

<sup>&</sup>lt;sup>16</sup> I did not include this discretionary practice in Table 1 because it is so closely tied to country composition. In the econometric analysis, however, it will be possible to identify the USDOC practice used for non-market economies from specific country effects to some extent.

<sup>&</sup>lt;sup>17</sup> "Other Latin America" is comprised of countries from the region (besides Mexico) that have been subject to U.S. AD actions. These are Argentina, Brazil, Chile, Colombia, Costa Rica, Ecuador, El Salvador, Peru, Trinidad & Tobago and Venezuela. In like fashion, "Other Asia" includes Australia, Bangladesh, Hong Kong, India, Indonesia, Malaysia, New Zealand, the Philippines, Singapore and Thailand.

#### 5.2. Econometric Analysis

Column 1 of table 3 presents econometric results from regressing USDOC dumping margins on the indicator control variables discussed above. The overall fit of the equation is good with an adjusted R<sup>2</sup> of 0.35. The estimates suggest that "facts available", "adverse facts available", and non-market economy procedures are the discretionary USDOC practices that have a statistically significant impact on dumping margin calculations. The estimated effects of these practices are large with "facts available" methods leading to a 30.7 percentage point increase in the ad valorem dumping margin calculated by the USDOC, and the use of "adverse facts available" leading to an *additional* 32.4 percentage point increase. <sup>18</sup> In other words, "adverse facts available" leads to a 63.1 percentage point increase in the dumping margin. Foreign firms from non-market economies, where the USDOC uses third-country data to estimate normal value leads to dumping margin that is 25.4% larger than average. The other discretionary practices show no statistically significant effects on dumping margins.

With respect to other controls, the 1984 Trade Act is estimated to have a moderate increasing effect on dumping margins, whereas Uruguay implementation is estimated to have led to a 7 percentage point decrease in the baseline U.S. dumping margin. The 1988 Trade Act shows no statistically significant effect. The country indicator variables are jointly statistically significant at the 1% level. Korea, Taiwan, and USSR/Russia generally receive lower average margins, while China averages dumping margins 25 percentage points greater than the excluded "rest of the world" category, everything else equal.

Assuming these estimated effects are constant over the sample, I next use these coefficient estimates to decompose the relative contribution of each channel (USDOC

discretionary practices, legal changes and country composition) on the general increase in USDOC dumping margins over time. For example, if China is more often the target of petitions in later years of the sample, and Taiwan and Korea are targets less often, such changes in country composition may explain a significant portion of the general rise in dumping margins. Figure 3 shows this decomposition, using the estimates from column 1 of table 3. While a small part of the rise is can perhaps be attributed to changes in country composition, the vast majority is due to changes in the composition of discretionary practices over time; i.e., in the extensive use of these practices. Given the coefficient estimates, this increase is almost exclusively due to the increased use of facts available, adverse facts available, and non-market economy procedures.

The analysis to this point does not estimate the possibility of changes in the intensive use of discretionary practices; i.e., changes in how these practices are implemented. The way in which cost of production tests are conducted in 2000 may systematically differ from those conducted in 1980. This may be an additional source of increasing USDOC dumping margins. To explore this, I next interact the discretionary practices variables with a trend term. Coefficients on these terms then indicate how changes in implementation of these practices may affect dumping margins over time.

Column 2 of table 3 present estimates when I include these trend-interaction terms.

The interaction terms are jointly significant at the 1% significance level. Three of the six trend-interaction terms show statistically significant positive coefficients. This indicates that implementation of these practices (adverse facts available, constructed value, and non-market economy procedures) is changing in such a way that their application later in the sample leads to a larger dumping margin than earlier in the sample. The use of facts available continues to have

<sup>18</sup> Note that this interpretation of the coefficient estimates is due to the fact that "adverse facts available" is a subset of "facts available".

a significant direct effect on the dumping margin, but its effect does not significantly increase over time.

The other control variables remain largely the same, with the exception of the Uruguay Round implementation. This legal change is now estimated to have led to a 20 percentage point lower baseline dumping margin for the latter half of the 1990s. However, given the overall movement of dumping margins in figure 1, it is clear that other factors must have compensated for this drop in the baseline. As we discuss next, changes in discretionary practices continued to rise over the same time period to essentially compensate for the Uruguay Round effect in full by the end of the sample.

Figure 4 decomposes the various channels of dumping margin effects with the estimates in column 2 of table 3, which account for both change in the extensive use of discretionary practices and the intensive use (captured by the trend-interaction terms). Accounting for changes in the intensive use of discretionary practices clearly is important. The effect of discretionary practices is now seen as the main force in understanding average dumping margins changes over time (compare to figure 1), with a slight role for country composition changes and no (or even a mitigating role) of legal changes. While the Uruguay Round implementation led to a 20 percentage point drop in the baseline dumping margin after 1995, evolving discretionary practices led to almost an 18 percentage point increase from 1995 to 2000.

The results in table 3 are relatively insensitive to a number of alternative specifications. Estimates with a general trend term included were hardly changed from those reported. The trend term was positive and statistically significant in the column 1 estimates, but insignificant in the column 2 estimates where the trend term is also interacted with the discretionary practices variables. I also tried a specification where a trend is interacted with the country indicator variables. This would pick up discretionary changes in how the USDOC treats firms from

particular countries over time. This did not affect the discretionary practices variables significantly either.

One major concern with the above specifications is that there are no control variables for case-specific factors that may affect calculation of firm-specific duties. A variety of market structure features, from production technology to the types of distribution channels, may have significant and systematic effects on the USDOC's method of dumping margin calculations and may even affect the implementation of discretionary practices. Omission of such variables may bias the estimates in a number of ways. First, there are no controls for macroeconomic effects to this point, such as exchange rates and general health of the U.S. economy, which may affect dumping margin calculations. Second, as mentioned in the introduction, over time firms may learn which products and industries are more likely to receive higher dumping margins and target those more frequently in their petitions.

A simple, but powerful, way to control for such concerns is inclusion of case-specific dummies. Since cases are product-, time- and country-specific, this is the equivalent of including country-product-time fixed effects. Coefficient estimates are then identified only by the variation in firm-specific margins within each AD case. Inclusion of such fixed effects means that one can no longer include the country/region indicator variables or the trade act variables due to (perfect) multicollinearity concerns. The non-market economy variable likewise is perfectly collinear with these case-specific variables, since all firms from such a country are subject to such a discretionary practice; i.e., there is no variation across firms in these cases with respect to this practice.

Column 1 of table 4 provides results from regressing USDOC firm-specific margins on the remaining control variables (the USDOC discretionary practices indicator variables) when also including case-specific fixed effects.<sup>19</sup> The adjusted R<sup>2</sup> almost doubles from that of column 1 estimates in table 3 (from 0.35 to 0.76) and an F-test indicates that the case-specific fixed effects are jointly significant at the 1 percent level. Column 2 of table 4 includes interactions of the discretionary practices with a trend term. Once again there is strong evidence that increasing extensive and intensive use of some of the discretionary practices have contributed substantially to rising USDOC dumping margins. Consistent with table 3 specifications, "adverse facts available" and constructed value methods contribute substantially toward explaining (increasingly) higher dumping margins. Also consistent with table 3 results, "facts available" has a significant direct effect on the dumping margin, but its effect does not significantly increase over time. Unlike table 3, the cost of production test is also estimated to be significant in increasing dumping margins over time once controlling for case-specific effects. On the other hand, the estimates suggest that there is a downward trend in the effect of the application of third-country price methods. However, as shown in table 1, there are very few cases using this method by the end of the sample.

These case-specific fixed effects estimates are obviously preferred from an econometric standpoint, but also are remarkably consistent with the anecdotal evidence of which practices have evolved the most, as well as the results in table 3 when not controlling for such factors.

Because the country and legal change factors are subsumed into the case-specific effects, however, we cannot provide a similar decomposition to figures 3 and 4 from these estimates.

11

<sup>&</sup>lt;sup>19</sup> The number of observations decreases because there are some cases where only one firm-specific dumping margin is calculated in a case, which is then subsumed in the case-specific fixed effects.

#### 6. Conclusion

A little-noticed trend in U.S. AD protection has been the rapid increase in average dumping margins calculated by the USDOC. As a result, average U.S. AD duties have risen from around 15% in the early 1980s to over 60% by 2000. With the percent of cases ruled affirmative by the USITC also rising over this same time period (from 45% to 60%) and the number of annual cases remaining high, this rise in calculated AD duties has meant a dramatic rise in U.S. AD protectiveness. This paper finds that this increase is primarily through changing discretionary practices at the USDOC versus country composition of investigated cases or legal changes. This is due not only to increasing use of these practices over time (the extensive use), but apparent changes in implementation of these practices that mean a higher increase in the margin whenever they are applied (the intensive use).

Thus, while other studies have shown that agencies' discretionary implementation of legal AD statutes significantly affects the AD duties that foreign firms receive, this paper shows that these discretionary practices can evolve substantially in a relatively short time period, despite being subject to appeals court and settlement dispute decisions. Given the rapid increase in U.S. AD duties shown in this paper, perhaps the term "devolution" is a better description than "evolution." As mentioned in the introduction, this calls into question the ability of WTO agreements (or regional agreements) to truly provide a credible and transparent framework for member countries' administration of AD laws. The multitude of window-dressing legal changes that have occurred to this point have had little effect. Indeed, the estimates show that USDOC discretion compensated for a substantial Uruguay Round effect in just five years. Thus, the evidence suggests more drastic actions are required if the WTO wants to seriously address AD protection, which arguably is proliferating and increasing worldwide.

Many economists would argue that dumping concerns should be handled exactly as national antitrust authorities approach any other market concern. For these authorities, the issue is not about fairness, but about whether a certain practice makes markets anticompetitive and decreases overall welfare, not just the welfare of a certain subset of firms in the industry. The difficulty is taking these principles to an international stage, where countries will often have competing interests. Devising an appropriate international body to handle these issues, within the context of WTO or otherwise, is a major task with many political obstacles.

An alternative intermediate step would be to simply eliminate antidumping (and perhaps countervailing duty policies) in favor of safeguard actions. Dumping calculations (and like subsidy calculations) have little credibility, so why expend resources for such a process?

Safeguards still rely on injury determinations and the problem of discretion, of course, is not limited to dumping calculations, but also to such injury determinations (see, e.g., Durling and McCullough, 2002, and Irwin, 2002). The limited evidence within the U.S., however, is that this process has not so quickly evolved towards more protection due to discretion. In addition, safeguards have additional benefits. First, they are clearly temporary measures, which is not true with AD and CVD actions despite adoption of common "sunset" provisions by member countries. Second, safeguard actions are handled in a much more public way than AD and CVD actions, and thus subject to more political scrutiny from both sides of the issue. This certainly was seen in the recent steel safeguard actions pursued by the Bush administration in the early 2000s.

<sup>&</sup>lt;sup>20</sup> The U.S. still has AD duties in place that began with investigations as early as the 1970s. Liebman (2001) and Moore (2002) find that the vast majority of U.S. sunset cases led to continuation of AD and CVD duties.

#### References

Baldwin, Robert E. and Moore, Michael O. (1991). "Political Aspects of the Administration of the Trade Remedy Laws," in Richard Boltuck and Robert E. Litan (eds.), *Down in the Dumps: Administration of the Unfair Trade Laws*. Washington, DC: The Brookings Institution, pp. 253-280.

Blonigen, Bruce A. (2002). "The Effects of CUSFTA and NAFTA on Antidumping and Countervailing Duty Activity," Mimeo.

Boltuck, Richard and Robert E. Litan (Eds.). (1991). *Down in the Dumps: Administration of the Unfair Trade Laws*. Washington, DC: The Brookings Institution.

Congressional Budget Office. (2001). Antidumping Action in the United States and Around the World: An Update. Washington, DC: Congressional Budget Office.

Congressional Budget Office. (1994). *How the GATT Affects U.S. Antidumping and Countervailing-Duty Policy*. Washington, DC: Congressional Budget Office.

Durling, James P. and Matthew P. McCullough. (2002). "Teaching Old Laws New Tricks: The Legal Obligation of Non-Attribution and the Need for Economic Rigor in Injury Analysis under U.S. Trade Law," Mimeo.

Hansen, Wendy L. and Thomas J. Prusa. (1996). "Cumulation and ITC Decision Making: The Sum of the Parts is Greater than the Whole," *Economic Inquiry*, Vol. 34(4): 746-769.

Irwin, Douglas A. (November 2002). "Causing Problems? The WTO Review of Causation and Injury Attribution in U.S. Section 201 Cases," Mimeo.

Jones, Kent. (April 2000). "Does NAFTA Chapter 19 Make a Difference? Dispute Settlement and the Incentive Structure of U.S./Canada Unfair Trade Petitions," *Contemporary Economic Policy*, Vol. 18(2): 145-158.

Liebman, Benjamin H. (2001). "ITC Voting Behavior on Sunset Reviews," Mimeo.

Lindsay, Brink. (1999). *The U.S. Antidumping Law: Rhetoric versus Reality*. Washington, DC: Cato Institute.

Lindsay, Brink and Dan Ikenson. (2002). *Antidumping 101: The Devilish Details of 'Unfair Trade' Law*. Washington, DC: Cato Institute.

Miranda, Jorge, Raul A. Torres, and Mario Ruiz. (1998). "The International Use of Antidumping: 1987-1997," *Journal of World Trade*, Vol. 32: 5-71.

Moore, Michael O. (2001). "Facts Available' Dumping Allegations: When Will Foreign Firms Cooperate in Antidumping Petitions?" Mimeo.

Moore, Michael O. (2002). "Commerce Department Antidumping Sunset Review: A Major Disappointment," Mimeo.

Palmeter, N. David. (1991). "The Antidumping Law: A Legal and Administrative Nontariff Barrier," in Richard Boltuck and Robert E. Litan (eds.), *Down in the Dumps: Administration of the Unfair Trade Laws*. Washington, DC: The Brookings Institution, pp. 64-89.

Prusa, Thomas J. (August 2001). "On the Spread and Impact of Anti-dumping," *Canadian Journal of Economics*, Vol. 34(3): 591-611.

Stewart, Terence P. (1991). "Administration of the Antidumping Law: A Different Perspective," in Richard Boltuck and Robert E. Litan (eds.), *Down in the Dumps: Administration of the Unfair Trade Laws*. Washington, DC: The Brookings Institution, pp. 288-330.

Tarullo, Daniel K. (August 2002). "The Hidden Costs of International Dispute Settlement: WTO Review of Domestic Anti-dumping Decisions," Mimeo.

TABLE 1: Frequency of USDOC's Use of Observable Discretionary Practices, 1980-2000.

	Facts	Adverse Facts	Constructed	Cost of Production	Third- Country
Year	Available	Available	Value	Test	Prices
1980	19.0	7.1	28.6	0.0	7.1
1981	8.1	0.0	29.7	10.8	5.4
1982	8.1	1.0	26.5	35.7	14.3
1983	4.8	1.9	41.7	49.5	11.7
1984	13.2	6.6	40.8	14.5	19.7
1985	21.9	7.3	37.5	41.7	8.3
1986	27.3	4.7	26.4	20.8	14.2
1987	35.1	13.5	16.2	35.1	2.7
1988	36.6	15.8	21.8	27.7	7.9
1989	41.7	16.7	20.8	18.8	20.8
1990	38.2	21.8	32.7	25.5	3.6
1991	25.4	20.3	20.3	20.3	15.3
1992	49.3	44.8	14.9	19.4	7.5
1993	49.6	34.3	32.3	39.4	4.0
1994	44.1	25.5	22.8	24.8	6.2
1995	29.7	27.0	35.1	27.0	0.0
1996	37.2	23.4	19.1	16.0	2.1
1997	35.9	35.9	59.0	59.0	10.3
1998	30.3	30.3	48.7	51.3	3.9
1999	45.1	45.1	15.4	20.9	0.0
2000	33.3	33.3	17.9	17.9	1.2

NOTES: Author's calculations based on decision announcements by the USDOC in the *Federal Register*. Numbers are annual percent of cases employing the listed discretionary practice. Listed practices are not necessarily mutually exclusive as a case may employ more than one discretionary practice. Use of a practice for only part of a case (e.g., a subset of the investigated products) are included and treated identically to cases where the practice was fully used. "Adverse Facts Available" numbers are a subset of "Facts Available" numbers.

27

TABLE 2: Descriptive Statistics.

		Standard		
Variable	Mean	Deviation	Minimum	Maximum
USDOC Dumping Margin	41.86	54.46	0.00	454.00
Facts Available	0.31	0.46	0.00	1.00
Adverse Facts Available	0.20	0.40	0.00	1.00
Cost of Production Test	0.28	0.45	0.00	1.00
Constructed Value	0.28	0.45	0.00	1.00
Third Country Prices	0.08	0.27	0.00	1.00
Non-Market Economy	0.22	0.41	0.00	1.00
1984 Trade Act	0.78	0.42	0.00	1.00
1988 Trade Act	0.56	0.50	0.00	1.00
Uruguay Round	0.24	0.43	0.00	1.00
Canada	0.05	0.21	0.00	1.00
Mexico	0.02	0.14	0.00	1.00
Other Latin America	0.09	0.29	0.00	1.00
European Union	0.16	0.36	0.00	1.00
Japan	0.15	0.36	0.00	1.00
Korea	0.09	0.28	0.00	1.00
Taiwan	0.10	0.30	0.00	1.00
Other Asia	0.07	0.25	0.00	1.00
China	0.17	0.37	0.00	1.00
USSR/Russia	0.02	0.14	0.00	1.00

NOTES: Variables as defined in the text. Data were gathered from *Federal Register* notices on USDOC preliminary and final dumping margin decisions. Statistics for each variable based on 1590 observations.

TABLE 3.
Effects of Discretionary Practices, Legal Changes, and Country Characteristics on Size of U.S. AD Margins.

Regressors	(1)	(2)
Discretionary USDOC Practices		
Facts Available	30.67*** (3.86)	31.08*** (9.02)
Adverse Facts Available	32.35*** (4.41)	9.29 (12.42)
Cost of Production Test	1.87 (3.38)	- 2.16 (6.34)
Constructed Value	- 1.09 (3.33)	- 11.77 (6.11)
Third Country Prices	- 0.87 (4.28)	- 12.77 (8.56)
Non-Market Economy	24.54*** (7.73)	- 8.93 (10.99)
Facts Available × Trend		0.02 (0.82)
Adverse Facts Available × Trend		2.03** (1.00)
Cost of Production Test × Trend		0.40 (0.61)
Constructed Value × Trend		1.31** (0.59)
Third Country Prices × Trend		1.29 (0.88)
Non-Market Economy × Trend		2.98*** (0.67)
<u>Legal Changes</u>		, ,
1984 Trade Act	8.59** (3.46)	5.90* (3.55)
1988 Trade Act	1.93 (3.33)	- 6.05 (3.97)
Uruguay Round	- 6.96** (3.04)	- 20.03*** (4.20)

# Country/Region Effects

Canada	- 9.23 (6.81)	- 10.14 (6.79)
Mexico	1.40 (8.84)	2.65 (8.80)
Other Latin America	- 0.34 (5.81)	- 1.74 (5.79)
European Union	- 5.56 (5.33)	- 5.68 (5.32)
Japan	5.42 (5.36)	5.74 (5.35)
Korea	- 15.21*** (5.92)	- 15.29*** (5.90)
Taiwan	- 19.77*** (5.70)	- 18.92*** (5.70)
Other Asia	- 2.78 (6.27)	- 2.80 (6.23)
China	15.40** (6.84)	12.05* (6.96)
USSR/Russia	- 25.08** (10.16)	- 32.14*** (10.24)
Constant	16.36*** (5.16)	21.67*** (5.32)
Adjusted R-squared	0.35	0.36
F-Statistic	45.98***	36.41***
Number of Observations	1590	1590

NOTES: Standard errors in parentheses. \*\*\*, \*\*, and \*, denote significance at the 1%, 5%, and 10% levels respectively.

TABLE 4.
Effects of Discretionary Practices, Legal Changes, and Country Characteristics on Size of U.S. AD Margins – Controlling for Case-Specific Fixed Effects.

Regressors	(1)	(2)
Discretionary USDOC Practices		
Facts Available	34.40*** (4.61)	20.58** (9.98)
Adverse Facts Available	40.49*** (5.15)	1.78 (14.69)
Cost of Production Test	11.23** (4.55)	- 9.36 (9.78)
Constructed Value	3.04 (3.91)	- 11.58 (7.08)
Third Country Prices	- 4.09 (4.70)	7.57 (9.27)
Facts Available × Trend		1.17 (1.05)
Adverse Facts Available × Trend		3.16** (1.32)
Cost of Production Test × Trend		2.14** (0.92)
Constructed Value × Trend		1.54** (0.75)
Third Country Prices × Trend		- 1.95* (1.06)
Constant	19.56*** (2.44)	16.03*** (2.50)
Adjusted R-squared	0.76	0.77
F-Statistic	87.71***	47.96***
Number of Observations	1452	1452

Note: Standard errors in parentheses. \*\*\*, \*\*, and \*, denote significance at the 1%, 5%, and 10% levels respectively.

Figure 1: 3-Year Moving Average of U.S. AD Duties

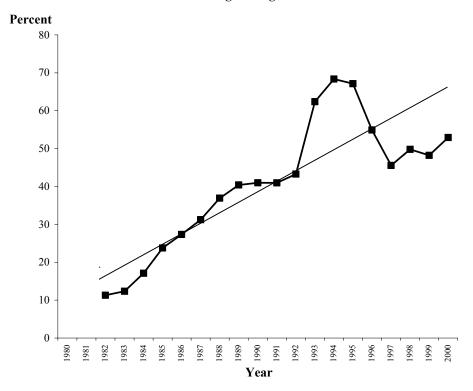
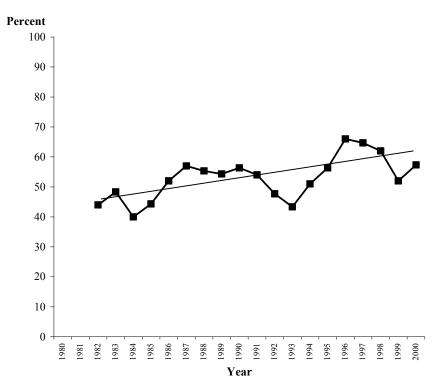


Figure 2: 3-Year Moving Average of the Percent of Affirmative Injury Decisions



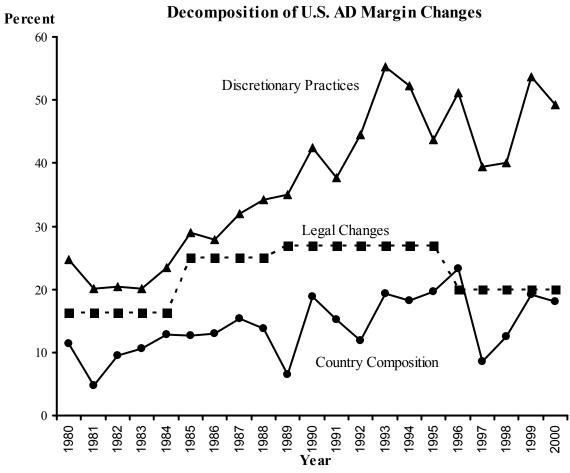


Figure 3:

