NBER WORKING PAPER SERIES

AMERICAN REGIONALISM AND GLOBAL FREE TRADE

Edward E. Leamer

Working Paper No. 4753

NATIONAL BUREAU OF ECONOMIC RESEARCH 1050 Massachusetts Avenue Cambridge, MA 02138 May 1994

Support from NSF grant SES-9209845 and from the Center for Pacific Rim Studies is gratefully acknowledged. Very helpful comments were provided by Fernando Losada. This paper is part of NBER's research program in International Trade and Investment. Any opinions expressed are those of the author and not those of the National Bureau of Economic Research.

AMERICAN REGIONALISM AND GLOBAL FREE TRADE

ABSTRACT

A free trade agreement supports global free trade since trade barriers tend to divert trade in favor of members, but not reduce imports. The term: "mutual assured deterrence" is used to refer to a regional free trade association that has the feature that no member can gain individually from the imposition of a barrier against a non-member. Mutual assured deterrence is shown to be possible for a surprisingly rich set of partners.

A customs union is compatible with global free trade if the vast majority of trade takes place naturally within the confines of the association. A customs union that is likely to have this property would combine countries to form a nearly exact economic replica of the globe.

The economic combination of Mexico and the United States doesn't form a replica of the global economy because, compared with Asia, North America has relatively high capital per worker even after adding the Mexican workforce. However, NAFTA does seem to have the property of mutual assured deterrence, and may for that reason amount to a commitment to global free trade as well as regional free trade.

Edward E. Leamer Anderson Graduate School of Management UCLA Los Angeles, CA 90024 and NBER

AMERICAN REGIONALISM AND GLOBAL FREE TRADE*

bу

Edward E. Leamer

Anderson Graduate School of Management
UCLA
Los Angeles, CA 90024
(310) 206-1452
FAX (310) 206-2002

May 11, 1994

I. INTRODUCTION

There is an eerie sense of deja vu that accompanies the splitting of the world into three regional trading blocs organized around the principal protagonists of a drama of another sort: the United States, Japan and Germany.

But regionalism can be compatible with globalism. Indeed regionalism may be the *only* route by which a global economy can be achieved because of the political constraints and complexities that make global trade agreements like GATT difficult to craft and even more difficult to enforce.

Regionalism implies globalism when regional trading associations are formed that minimize the incentives for erecting barriers against non-members. Krugman(1991a) observes that if customs unions seek to exploit monopoly power in their external markets then it is undesirable to have either too many or too few customs unions. As the number of customs unions (including separate countries) diminishes, each gets

larger and the degree of monopoly power in the external markets increases, as do tariff levels. But also as the number of customs unions diminishes, more and more trade is internal to the blocs and not subject to barriers. These offsetting forces can produce a complicated relationship between world welfare and the number of customs unions, but Krugman offers a provocative example in which the worst number is three! Krugman(1991b) has a different tone, emphasizing the substantial effect of distance on trade patterns. If most trade is naturally among close neighbors, and if associations are formed on a regional basis, then these associations may protect most of world trade from government interference.

This paper presents another argument why a free trade agreement may be very supportive of globalism. A free trade agreement allows members to select their own barriers against non-members. Barriers that are raised by one country alone may only divert trade away from non-members toward other members but not protect the market of the country that erects the barrier. Such a country would have a reduced incentive to impose barriers, whether the barriers are intended to exploit external monopoly power or to redistribute income.

The two-good model of Vanek(1965) captures the spirit of the deterrence idea being discussed here. Suppose that C is a large country that determines the world terms of trade, that B is a smaller version of C with the same autarchic price ratios, and that A has different factor supplies and different autarchic price ratios. If A and B form a free trade agreement, and A imposes barriers against imports from C, A's trade is diverted away from C in favor of B. This

² See Corden(1984) for references and a review of the literature on two-good and three-good customs unions.

benefits B, the country that does not trade with the outsider, at the expense of A, the country imposing the barriers. The benefits to A in terms of income redistribution may be worth the cost, even with this trade diversion effect. However, since the costs are higher with the free trade agreement than without, we may conclude that the barriers against C imposed by A will be less if the free trade agreement is in place.

More explicitly, if there is a free trade agreement between Mexico and the United States, barriers to imports of apparel, for example, into the United States from Asia might primarily divert trade from Asia in favor of Mexico but have little protective effect in the U.S. marketplace. In that event, the free trade agreement between the United States and Mexico greatly reduces the benefits to U.S. apparel manufacturers that come from trade barriers erected against Asian products and these barriers are much less likely to be erected. After all, why should U.S. manufacturers go to all the trouble to petition for protection from Asian products, when all that protection does is to increase competition from Mexico? Generally, U.S. barriers against Asian products are likely to be lower with the North American Free Trade Agreement than without. Offsetting that effect from the Asian perspective is the preferential treatment given to Mexican products.

I propose to borrow from another literature the term: "mutual assured deterrence" to refer to a regional free trade association that has the feature that no member can gain individually from the imposition of a barrier against a non-member. You may suspect that mutual assured deterrence is very difficult to achieve, but your thinking probably does not take into account the fact that a barrier erected by one member

creates an incentive for other members to ship all of their production to the protected, high-priced marketplace, and to import from non-members low-priced goods for consumption purposes. When this effect is properly taken into account, mutual assured deterrence is possible for a surprisingly rich set of partners.

If the regional association is a customs union, with common external barriers, the concept of mutual assured deterrence is inapplicable. For customs unions, two arguments are presented why regional associations may promote globalism. One possibility is that the customs union is formed in a way such that the vast majority of trade takes place naturally within the confines of the association. Then there is very little reason to erect barriers against non-members because the barriers would have little effect. A customs union that is likely to have this property would combine countries to form a nearly exact economic replica of the globe, thereby eliminating most of the reason for external trade. Incidentally, as Krugman(1991b) observes, the regional aspect of "regionalism" is an important feature since most trade naturally takes place over fairly short distances. A customs union between the United States and Mexico is much more likely for this reason to be supportive of globalism than is an association between the United States and Russia, since the later will encompass a much smaller share of the members trade.

Another reason why a customs union may be less likely to erect barriers against non-members is that members may have conflicting interests that tend to offset each other. In the EEC, apparel sold in the United Kingdom will come from Portugal or from Asia but will not be produced much in the U.K. The EEC debate over the erection of barriers

against Asian apparel thus pits U.K. consumers against Portuguese producers, which may be more of a standoff than a match between U.K. consumers and U.K. producers.

Two intellectual tools are helpful in elucidating these ideas. First there is the Stolper-Samuelson theorem which maps changes in goods prices induced by trade barriers into changes in factor earnings. The traditional Stolper-Samuelson theorem is not perfectly suited to the study of regional associations because it is based on an implicit assumption that earnings come entirely from the supply of labor services or entirely from the supply of capital earnings. It is not difficult to adopt the result to deal with regions with mixed ownership of capital and labor. Not surprisingly, regions with relatively large supply of labor prefer high prices for labor intensive goods. Regional Stolper-Samuelson theorems are the subject of the next section.

Sections III, IV and V examine regional associations using several different kinds of economic models including partial equilibrium, one-cone Heckscher-Ohlin general equilibrium and multi-cone Heckscher-Ohlin general equilibrium models, with and without internal factor mobility. It will be shown that if association members are large enough to satisfy the demand for imports from third countries, then the discriminatory barriers are completely ineffective since they divert but do not destroy trade.

After all this heavy-duty economic theory, Section VI wraps up with some empirical evidence regarding the proposed North American Free Trade Agreement. The economic combination of Mexico and the United States doesn't seem to form a replica of the global economy because, compared with Asia, North America has relatively high capital per worker

even after adding the Mexican workforce. However, Mexico does seem large enough to satisfy a substantial share of U.S. demand for labor intensive manufactures and for that reason the NAFTA may serve as a major deterrent to the erection of U.S. barriers against Asia.

II. STOLPER-SAMUELSON WITH MIXED OWNERSHIP

The Lerner-Pearce diagram in Figure 1 is a standard graphical setting in which to demonstrate the Stolper-Samuelson Theorem. On this figure are drawn unit-value isoquants for two products. These unit-value isoquants are combinations of capital and labor that are required to produce a unit value of output. For ease of graphing primarily, these are drawn as right angles indicating that there are no substitution possibilities in either sector. Machinery is assumed to be the capital intensive sector with a fixed capital per worker which is higher than textiles. Also on this diagram is drawn a unit cost line through the corners of the two unit-value isoquants. This is the only unit cost line that is compatible with the production of both goods at zero profits. The equation for this isocost line is 1 - w L+ r K, where w is the wage rate and r is the capital rental rate. This line accordingly crosses the labor axis at 1/w and the capital axis at 1/r, both of which are labelled in the figure.

The Stolper-Samuelson theorem postulates an increase in the price of textiles, for example, and computes the induced changes in the factor earnings. In Figure 1, the increase in the price of textiles shifts the unit-value isoquant for textiles inward to the dotted right-angle, indicating that it takes less capital and labor to produce a unit value of textiles after the price goes up. This is accompanied by a shift in

the unit isocost to the dotted line, which can be seen implies a higher wage rate(w'>w) and a lower return on capital. Thus:

The Stolper-Samuelson Theorem: A rise in the price of a product gives
rise to an increase in the (real) earnings of the factor used
intensively in that product and a reduction in the (real) earnings
of the other factor.

The Stolper-Samuelson result implicitly is based on the assumption of pure ownership: An individual either supplies only labor services or only capital services. It is not difficult to amend the result to deal with mixed ownership. The unit cost lines can be interpreted as the combinations of factors that can earn enough to purchase either a unit value of machinery or a unit value of textiles. The solid line unit cost line thus represents combinations of factors that can purchase either a unit of machinery or a unit of textiles at the original prices. Since the price of machinery is unchanged, the initial and final unit cost lines represent ownership needs for the purchase of a like amount of machinery. These two lines have one point in common: the point labelled M where the ownership ratio is equal to the input ratio in machinery. Thus a person who consumed only machinery and who owned a combination of factors that were just suited to machinery production would be unaffected by this price increase in textiles. If this machinery-consuming individual owned more capital, she could buy less machinery after the price increase in textiles. If this individual owned more labor, then she could buy more machinery after the price change.

Another line is necessary to discuss the factor needs to purchase the original amount textiles because the new unit cost line refers to

textiles that are sold at higher prices. To determine the ownership needs to purchase the old quantity of textiles it is necessary to draw a line parallel to the new unit cost line through the corner of the old textiles unit value isoquant. This line is labelled "Ownership Needs for Textile Consumption." This line crosses the original unit cost line at the point T. Thus a person who consumed only textiles and who owned a combination of factors that were just suited to textile production would be unaffected by this price increase in textiles. If this textile-consuming individual owned more capital, she could buy less textiles after the price increase. If she owned more labor, then she could buy more textiles.

Incidentally, the Stolper-Samuelson theorem refers to the points where these two consumption lines cross the two axes: If only labor is owned, the price increase in textiles leaves one better off regardless of the consumption good, but relatively better off in machinery consumption than textile consumption.

The following results come straightforwardly from Figure 1:

Stolper-Samuelson Theorem with Extreme Ownership: If ownership of the factors lies outside the interval between the capital/labor ratios of the two industries, an increase in the price of the labor intensive good increases the real earnings of labor abundant individuals and reduces the real earnings of capital abundant individuals, regardless of the good consumed.

Stolper-Samuelson Theorem with Intermediate Ownership: If ownership of the factors lies between the intensity ratios in the two industries, then an increase in the price of the labor-intensive good increases the real consumption power in terms of the labor-

intensive good but lowers the real consumption power in terms of the capital-intensive good.

III. A PARTIAL EQUILIBRIUM MODEL OF A FREE TRADE AGREEMENT

A second tool for studying regional associations is the partial equilibrium diagram, Figures 2 and 3, which indicate the effect of a free trade agreement between the United States and Mexico in a setting in which the United States has an external barrier but Mexico has none. These figures convey the important message that the effect of the FTA on the United States depends critically on the economic size of Mexico.3 Figure 2 indicates the effect of a FTA when the form of the U.S. protection is a tariff. In this figure the world price and the U.S. protected price are illustrated with horizontal lines. The downward sloping curve is the U.S. import demand and the two upward sloping lines are alternative Mexican supply curves. If Mexico is small and has the supply curve close to the vertical axis, then, prior to the establishment of the FTA, Mexican production would be AB and U.S. import demand would be CE. A portion of the Mexican supply would go to satisfying home demand and, if there is any left over, the rest might find its way to the U.S. market. After the FTA, all the Mexican output is sold at the high U.S. prices and Mexican demand is satisfied at the world price from third sources. The Mexican supply to the U.S. market increases to CD which crowds out third country exports to the U.S. The total trade diversion is between CD and CD- AB, the latter figure applicable if all the Mexican product were sold in the U.S. market prior to the FTA. The facts are that very little of Mexican product is

Discussion like this can be found in McCulloch and Pinera(1977) who offer a partial equilibrium treatment of the tariff case. Gardner and Kimbrough(1990) do the general equilibrium case.

currently sold in the U.S. and the larger figure CD seems applicable.

On the other hand, the simple diagram includes no transportation and
marketing costs which would encourage home sales and which would prevent
all the Mexican product from being sold in the U.S.

If this first supply curve is applicable, then the FTA would not affect the prices at which goods sell inside the United States. But now move the Mexican supply to the right. At some point it will intersect the U.S. demand at the point E where all U.S. import demand is satisfied from Mexican sources. Further increases in Mexican supply will drive down the U.S. internal price. If the Mexican supply curve goes through the point F on the U.S. import demand curve then the world price would prevail in the U.S. markets. Further increases in Mexican supply would not cause further reductions in the U.S. price since Mexican suppliers would not sell at any price lower than the one prevailing in the world market. The dashed line in the lower right of Figure 2 illustrates this case. Total Mexican supply is AG. The amount AF is sold in the U.S. market at world prices and the remainder FG is sold partly at home and partly in third markets. From this figure we derive the following important conclusion: If Mexico is large enough that she can completely satisfy incipient import demand of the U.S. that would occur at world market prices, then an FTA would completely dismantle U.S. protection.

A substantially different description applies to the quota case illustrated in Figure 3. Here the quota is assumed to be quantity FG and prices inside the U.S. market are adjusted so that import supply and import demand are equalized. This quota level is selected to create an initial equilibrium equivalent to the tariff equilibrium depicted in Figure 2. With the formation of the FTA, the equivalence of the quota

and tariff breaks down. The smallest amount of Mexican supply supplements the quota-restricted imports and puts downward pressure on U.S. prices. The FTA price can be found in Figure 3 by defining U.S. import demand net of Mexican supply and then selecting a U.S. price that equates net demand to the quota level. This import price is lower than the U.S. protected price, even though Mexico is too small to satisfy total U.S. import demand. Note that by moving the Mexican supply to the right, one may conclude that the U.S. price reverts to the unprotected world market price if Mexican supply is enough to make up the difference between the U.S. import demand that would occur at the world price and the quota level of imports. In the extreme, if the quota level is zero, then we revert to the tariff conclusion: The world price prevails if Mexico is large enough to satisfy completely U.S. import demand at the world market price.

IV. REGIONAL ASSOCIATIONS: ONE CONE HECKSCHER-OHLIN MODEL

The partial equilibrium analysis of the effect of a free trade agreement can be interestingly introduced into the "one-cone" Heckscher-Ohlin model depicted in Figure 4. This "one-cone" model uses the assumption that all countries have endowment supplies falling between the capital/labor ratios in the two industries. In this model, a regional association that had a combined supply of capital and labor with exactly the same capital/labor ratio as the world totals would be a holographic replica of the world's economy and would not need to engage in trade with any non-members, provided of course that taste differences are not a source of trade. Since the autarchic prices of this regional association are the same as the world's prices, there would be no trade external to the association and no effect of trade barriers. If

barriers were already in place before the regional association were formed, the barriers might remain, although they would have the effect only of hastening the adjustment to the new equilibrium in which there is substantial trade among the members of the association and very little trade otherwise. Incidentally, just as openness is not properly measured by trade dependence, globalism is not properly measured by the amount of extra-association trade, which in the case just considered would be zero even if the association were completely open.

A. Customs Union

If the combined regional factor supply were not a replica of the world's total factor supply, then the regional association would have a demand for imports from non-members. The two tools that were discussed in the previous two sections would then become applicable, first the Stolper Samuelson Theorem and then the analysis of trade diversion. If the association is a customs union with common external barriers then the regional Stolper Samuelson theorem indicates the conditions under which the trade barriers have the greatest effect on redistributing income between regions, namely when the factor ownership patterns are very different among regions. It seems natural to surmise that disparity in regional effects tends to reduce barriers since it encourages regional coalitions in opposition. Of course, it is possible that this would work in the opposite way: The greater the regional redistributive effect of the barrier, the more likely that it will be erected.

B. Free Trade Agreement

If the association is a free trade agreement, barriers erected by one member against non-members may only divert trade in favor of members

but have no protective effect. This was discussed using partial equilibrium models in the context of Figures 2 and 3. Figure 4 is a general equilibrium analog of these two diagrams. Here we have the United States and Mexico both with factor supplies located inside the cone swept out by the expansion vectors for machinery and for textiles. On this diagram is drawn also a line representing the world's ratio of capital to labor. The vector connecting the U.S. factor supply point with this world factor supply line is the U.S. net imports of factor services. As drawn, the U.S. is abundant in capital, exports capital services and imports labor services. This service flow is accomplished by exporting the capital intensive good, machinery, and importing the labor intensive good, textiles.

Suppose now that the United States were to impose trade barriers against the imports of textiles from Asia. This would tend to divert textile trade toward Mexico. Is the diversion effect enough to completely undo the U.S. protectionism? The answer is yes if Mexican total supply of textiles is enough to satisfy the U.S. import demand. The U.S. import demand for textiles can be found by transferring the U.S. net factor import vector to the origin and by expressing this vector as a combination of the two industry expansion vectors. This

In terms of algebra, the production side of the Heckscher-Ohlin-Vanek model takes the form AQ_{MEX} = V_{MEX} where A is the matrix in input vectors, V_{MEX} is the Mexican factor supply vector and Q_{MEX} is the corresponding level of outputs. This express the factor supply V_{MEX} as a combination of the columns of A with weights equal to the output levels Q_{MEX} . Another way of saying this is that the total factor supply V_{MEX} is allocated between the two industries with each industry capital/labor ratio given. This produces the allocation of Mexican capital and labor to the Textile sector as illustrated in Figure 5. The analogous equation for U.S. trade is $AT_{US} = V_{US} \cdot s_{US} V_{W}$ where T_{US} is the trade vector, s_{US} is the consumption share and V_{W} is the world's factor supply. The excess factor supply vector $V_{US} \cdot s_{US} V_{W}$ is depicted in Figure 5 linking the U.S. endowment point with the line representing the world's factor ratios. Trade balance is implicitly being assumed since the U.S. factor

allows us to find in the figure the supply of factors that could produce U.S. textile imports. The same kind of vector addition allows us to find the allocation of Mexican factors to the production of textiles. In Figure 4 Mexican production of textiles is larger than U.S. textile imports, and U.S. barriers would accordingly be completely circumvented by Mexican supply.

In figure 5 this construction is extended to identify the kinds of U.S. partners that would render completely ineffective any barriers that the U.S. might erect against non-members. The shaded region represents the factor endowments of all countries that have enough production of textiles to fully satisfy U.S. import demand. It should be noted that this set includes countries that, absent any trade barriers, would be importers, not exporters of textiles. In a free trade agreement with the United States, these countries would export enough of their own textile product to satisfy U.S. demand and would import that amount and more from non-members to satisfy local consumption needs. Of course, local content restrictions would prevent simple transhipment of product through association members into to the United States, but these local content restrictions do not limit imports for local consumption.

Accordingly the set of partners that would undo U.S. protectionism seems very large indeed.

This deterrence works in the other direction also. The possibility of U.S. exports to its partners deters their use of barriers, provided that the partner's trade is less than U.S. production

supply point and the U.S. consumption point sV_H are on the same cost line: $w'(V_{US}-s_{US}V_H)=0$ where w is the vector of factor rewards. Just as in the case of outputs, the U.S. excess factor supply is decomposed into the sum of two vectors, one representing the factors needed to produce the textile imports and the other representing the factors need to produce the machinery imports.

levels. For example, in Figure 5 the usual vector addition is used to find the level of U.S. production of machinery and the corresponding partner net trade in factor services that is associated with this level of imports. The partner's factor supply must be at least this close to the world factor supply line in order to assure a smaller partner level of machinery imports than U.S. production. Similarly, if the partner is an importer of textiles, its factor supply vector must be not so far above the world factor supply line that its imports of textiles exceed the U.S. supply.

The shaded region in Figure 6 is found by intersecting the (Figure 4) set of partners that deter U.S. barriers with the set of partners that are deterred by the U.S. from imposing barriers. This identifies a set of regional free trade agreements that have the property of "mutual assured deterrence", to borrow from another literature that has now lost its relevance. This set of U.S. partners for mutual assured deterrence seems very large. A partner cannot be too small. A partner has to be more labor abundant than the United States. If the partner is much smaller than the U.S., then it must be very labor abundant. If the partner is large compared with the U.S., then it must be moderately endowed in factors: not too labor abundant nor too capital abundant.

V. REGIONAL ASSOCIATIONS: A MULTI- CONE HECKSCHER-OHLIN MODEL

The one-cone Heckscher-Ohlin model leaves a very optimistic view of the effect of free trade agreements on global efficiency. Other models may suggest different conclusions. In this section, we explore the two-factor four-good multi-cone Heckscher-Ohlin model depicted in Figure 7. Here it is assumed that there are three kinds of countries:

(1) Low-wage countries produce a labor-intensive mix of products,

apparel and textiles. (2) Moderate wage countries produce an intermediate mix of products: textiles and machinery. (3) High-wage countries produce a capital intensive mix of products: machinery and chemicals. In the figure are drawn arrows representing the factor endowments of Mexico and the United States. Mexico is placed in the low-wage cone and the United States is placed in the high-wage cone.

What happens when Mexico and the United States are combined into a regional trade association that imposes trade barriers against the products imported from non-members? Under what conditions do these barriers have absolutely no effect? Does the regional association make it more or less likely that its members will impose barriers against non-members? The answers to these questions implied by the multi-cone Heckscher-Ohlin model depend on whether the regional association increases the mobility of factors among its members. Regional associations with and without factor mobility.

A. Associations with Internal Factor Mobility

In Figure 7, Mexico and the United States are located in different comes of diversification with different wage rates and different compensation rates for capital. If the free trade agreement eliminates the barriers to capital or to labor flows between these two countries then Mexico and the United States form a new economic unit that lies in one cone or the other. This regional association cannot be a holographic image of the world's economy and trade with non-members will occur and may even be more than before the agreement. Barriers that are erected against third country imports thus still have an effect after the agreement is fully in place. But there are circumstances in which these barriers might not be erected because they divert but do not

protect or because they cause politically unacceptable regional income redistribution.

In Figure 7 the arrow representing the U.S. and Mexico combined is placed in the intermediate cone which is suited to the production of textiles and machinery. This integrated equilibrium is created by a combination of capital movements into Mexico from the United States and/or labor migration into the United States from Mexico. Enough factor flows have to occur to drag both the U.S. endowment point and the Mexican endowment point into the intermediate cone. This factor mobility thus implies lower wages in the United States and the loss of its capital-intensive chemicals sector, possibly replaced by textiles if the flow of Mexican migrant labor is great enough. Mexico ends up with higher wages but loses the apparel sector. Mexico may produce textiles if the capital flow from the United States is great enough. The figure illustrates the more probable case of a capital flow out of the U.S. that terminates when the U.S. endowment point just gets into the central cone.

In the integrated equilibrium that is depicted in this figure, both the United States and Mexico gain from the factor mobility. The original US endowment point is located on the cc unit cost line, indicating that the initial US GDP (and GNP) is one unit. In the integrated equilibrium, factor earnings equal one when the factor combination lies on the bb unit cost line. You can see that in the figure the dark arrow depicting the US total factor supply extends beyond this bb line, the amount that it does so indicating the gain in US factor earnings (GNP) as a result of the free trade agreement. If the integrated equilibrium is accomplished by a capital flow out of the

U.S., the GDP cannot rise however. The figure depicts this with U.S. resident factor supplies earning less than one unit after integration. Of course this reduction in resident earnings is more than offset by the earnings of capital located in Mexico. Perhaps it bears repeating for emphasis: The gains to the U.S. from the agreement are greater, the farther is the U.S. endowment point from the integrated cone of diversification (the machinery expansion ratio). But this additional gain in GNP comes necessarily with a smaller GDP, with more and more U.S. earnings coming in the form of repatriated capital earnings.

Mexican endowment point is not enough to produce a unit value of GDP since it falls short of the aa curve defining the original Mexican unit cost line. But in the integrated equilibrium, the Mexican total earnings (GNP) jumps up to one unit, since the Mexican endowment point is located on the bb curve. Mexican GDP is even higher, but all those additional earnings are owed to owners of U.S. capital.

The message here seems pretty accurate: Although both countries will gain overall, U.S. labor and Mexican capital stand to lose from a free trade agreement. Until the product mix is similar in Mexico and the United States, we should be expecting capital flows south and labor flows north.

1. Free Trade Agreement

Now consider the impact of trade barriers after achievement of the integrated equilibrium depicted in Figure 7. In the integrated freetrade equilibrium both the United States and Mexico have to import chemicals and apparel from third sources. Either machinery or textiles might be imported as well. The impact of barriers on machinery and

textiles is similar to the two-product model discussed in the previous section. The difference is that in this four-good model the import levels of machinery and textiles are likely to be less since both chemicals and apparel are necessarily imported and must be paid for with exports of either machinery or textiles or both. Because the import levels are less, the region of mutual assured deterrence depicted in Figure 6 gets even greater, at least as it relates to protection of machinery and textiles.

What about barriers against the other imports: Apparel and With low barriers there is no internal production at all Chemicals? and these low barriers can only raise the prices that U.S. and Mexican consumers have to pay. Suppose instead that the United States were to impose barriers on imports of apparel that are great enough to justify production and great enough possibly to raise wages. In the figure, this means that the apparel isoquant is shifted inward to the point that it touches the unit-isocost line. If it shifts in further, then the Stolper-Samuelson effect would kick in and wages would go up in both the United States and Mexico. With the higher wages, textile producers would be forced out of business and production would concentrate on machinery and apparel. There is a force, however, that works against this outcome. All the apparel production of the association has to be sold in the U.S. protected marketplace. If the U.S. demand at the high price is not as high as the total association production, then it is impossible to raise the price of apparel high enough to raise U.S. wages unless protection were also granted to the textile sector.

The bottom line here is that a free trade agreement implies globalism, more strongly in the multi-product model with internal factor flows than in the two-product one-cone model.

2. Customs Union

Next consider the case of a customs union with a common set of external barriers. A tariff wall imposed on textile imports by both Mexico and the United States must of course raise the price of textiles in both countries and set in motion the identical Stolper-Samuelson response in both locations. But the mixed regional incentives to impose trade barriers may lower their chances of making it through the legislative process. The reason there are mixed regional incentives is that Mexico, even after factor migration, is relatively well endowed in labor and has a relatively great incentive to seek measures that raise the price of the labor intensive product.

B. Associations without Internal Mobility

Next consider the case without factor flows between Mexico and the United States. Suppose as in Figure 7 that Mexico and the United States are located in different cones of diversification. In the absence of protection, neither textiles nor apparel are produced in the United States and neither chemicals nor machinery are produced in Mexico.

Unlike the case with factor mobility, it is possible that Mexico and the United States do not need to trade with third parties to reap completely the gains from international exchange. One possibility is that Mexico and the United States form an exact replica of the world economy. Even if they do not, they may be able together to satisfy perfectly the combined demand for all products at world prices.

If the association does have external trade, then trade barriers can have an effect. Barriers to imports of textiles and apparel may raise the U.S. price high enough to support U.S. production of these products. If both textiles and apparel are protected, the U.S. factor prices apply to Mexican production. This represents a big gift to Mexico from U.S. consumers. The size of this gift is measured in Figure 7 by the difference between the Mexican factor supply vector along the bb cost line and along the cc cost line.

These high prices are sustainable only if Mexico is so small that the marginal suppliers of textiles and apparel are third countries subject to the trade barriers. If the association is a free trade agreement, Mexico will export all product to the high-priced U.S. marketplace and import for consumption purposes from cheap third suppliers. All this output and more has to be absorbed by U.S. consumers to sustain the prices in the U.S. If the association is a customs union, then part of Mexican output is absorbed for Mexican consumption purposes and less is available for the U.S. marketplace.

The cases in which only one of the products is protected are left as an exercise.

VI. EVIDENCE

A small amount of evidence is provided in this final section concerning the possibility of Mutual Assured Deterrence in the proposed North American Free Trade Agreement. Figure 6 suggests that MAD occurs when a smaller partner of the United States is not too small nor too similar to the U.S. Figure 8 is intended informally to indicate if this seems in fact to hold between the United States, Mexico and Canada. This figure indicates the percentages of world totals of various factor

supplies for various countries and regions. GDP figures are included as an (imperfect) proxy for physical capital.

The United States is indicated by the darkest bars at the top of the figure. The relatively long dark bars identify factors of production in which the United States is abundantly supplied. Energy leads the list with consumption slightly larger than production. After that is the proxy for physical capital: GDP. Another abundant factor is managers though the distinction between technical, managerial and skilled workers may have more to do with job descriptions than with skill differences. The relatively short dark bars identify factors of production in which the United States is poorly supplied. According to these data the U.S. is scarce in population, and in unskilled workers.

A partner for the United States that would be supportive of globalism would tend to make up these labor scarcities without exacerbating the energy and physical capital abundance. Mexico is helpful in that regard, but is not large enough to increase the share of population or the share of unskilled workers to the combined level of the GDP share or the shares of several of the other abundant resources. Canada seems too similar to the United States to offer much deterrent to the U.S. barriers against labor-intensive products.

Although this figure makes Mexico seem small, the discussion surrounding Figure 5 indicates that a partner that deters U.S. barriers can be much smaller than the U.S. if its factor supply is very different. The most direct way of determining if Mexico is large enough to deter U.S. protectionism is to compare Mexican output levels with U.S. import levels as is done in Table 1 using 1984 data. The first column contains the 1984 Mexican share of U.S. imports. In none of

these sectors does this current trade share exceed 10 per cent. The next column, however, contains the relevant ratio: Mexican output divided by U.S. imports. Here there are quite a few sectors which even in 1984 there is enough Mexican production to satisfy U.S. import demand.

The Mexican liberalization that began in 1985 should eventually generate a substantial increase in productivity and greatly increase the levels of Mexican output. To get a very rough sense of the potential effects of productivity increases, data on Italian productivity are used to compute hypothetical output levels for a liberalized Mexico. These are reported in the last column of Table 1. With this adjustment there are many more sectors for which Mexican output would exceed U.S. imports and therefore deter U.S. protectionism. Two glaring exceptions are apparel and footwear.

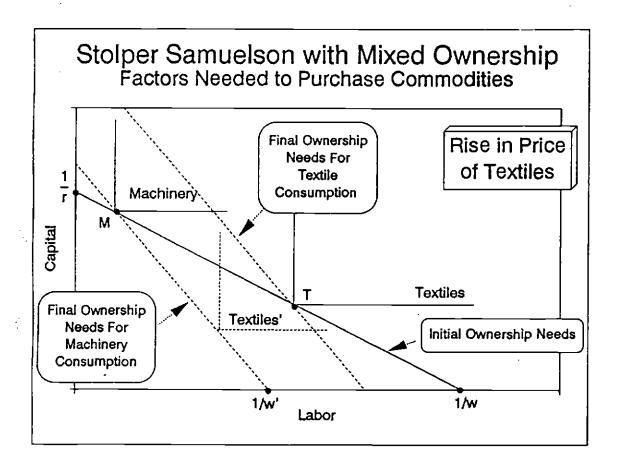
This quick look at some data doesn't allow any strong conclusions, but that won't hold me back. The North American Free Trade Agreement is very compatible with global free trade. Indeed if it is not ratified, we can expect very substantial increases in barriers erected by the United States especially against Asian products. If it is ratified, the protective effect of U.S. barriers against Asian products would be greatly reduced, and these barriers would be less likely to be erected.

REFERENCES

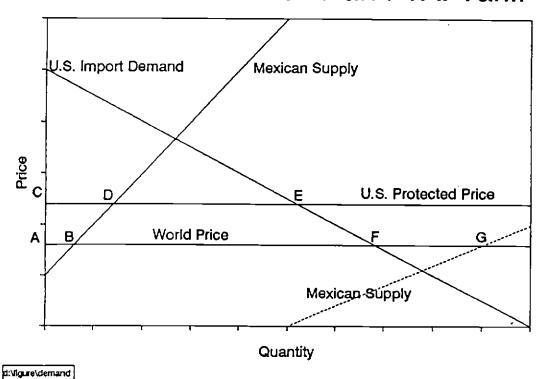
- Corden, W. Max (1984), "The Normative Theory of International Trade," in Ronald W. Jones and Peter B. Kenen, Handbook of International Economics, Volume I, Amsterdam: North Holland, 63-130.
- Gardner, Grant W. and Kimbrough, Kent P., The Economics of CountrySpecific Tariffs, " <u>International Economic Review</u>, August 1990,
 31, 575-588.
- Goto, Junichi and Hamada, Koichi, "Economic Preconditions for the Asian Regional Integration," Research Institute for Economics and Business Administration, Kobe University, No.31, 1993.
- Krugman, Paul (1980) "Scale Economies, Product Differentiation, and the Pattern of Trade," American Economic Review 70, 950-959.
- Krugman, Paul (1991a), "Is Bilateralism Bad?" in E. Helpman and A.
 Razin, eds. <u>International Trade and Trade Policy</u>, Cambridge, MIT Press, 9-23.
- Krugman, Paul (1991b) "The Move to Free Trade Zones," in <u>Policy</u>
 <u>Implications of Trade and Currency Zones</u>, a Symposium Sponsored by the Federal Reserve Bank of Kansas City, Jackson Hole, Wyoming, August, pp. 7-42.
- Lal, Depak, "Trade Blocs and Multilateral Free Trade," unpublished manuscript, 1993.
- Lipsey, R.G. (1957) "The Theory of Customs Unions: Trade Diversion and Welfare," Economica, N.S., 24, No. 93, 40-46.
- McCulloch, Rachel and Pinera, Jose, Trade as Aid: The Political Economy of Tariff Preferences for Developing Countries, * American Economic Review , December 1977, 67, 959-967.

- de Melo, Jaime, Rodrik, Dani and Panagariya, Arvind, "The New Regionalism: A Country Perspective," CEPR Discussion Paper No. 175, September, 1992.
- Schott, Jeffrey, ed., Free Trade Areas and US Trade Policy, Washington,
 D.C.: Institute for International Economics, 1989.
- Vanek, J. (1965). General Equilibrium of International Discrimination:

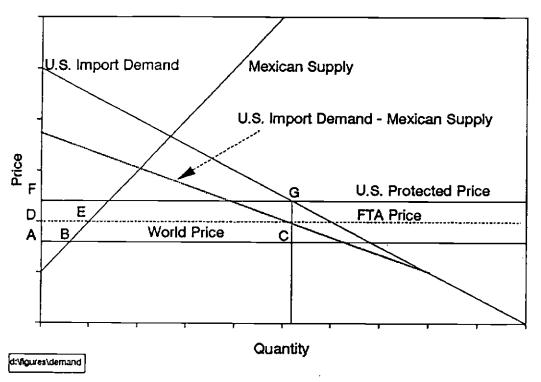
 The Case of Customs Unions, Cambridge: Harvard University Press.
- Winters, L. Alan, "The European Community: A Case of Successful Integration?," Center for Economic Policy Research, Discussion Paper No. 755, January, 1993.



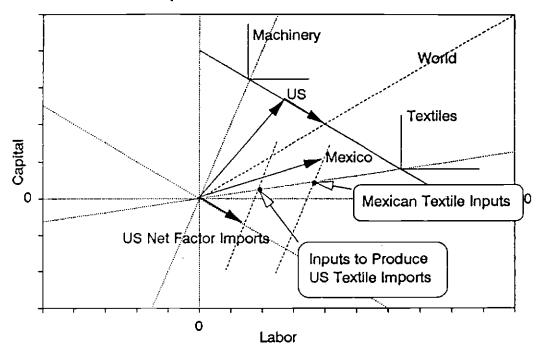
Trade Diversion and an FTA: Tariff



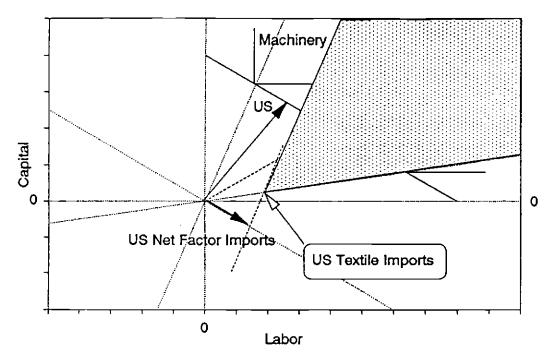
Trade Diversion and an FTA: Quota



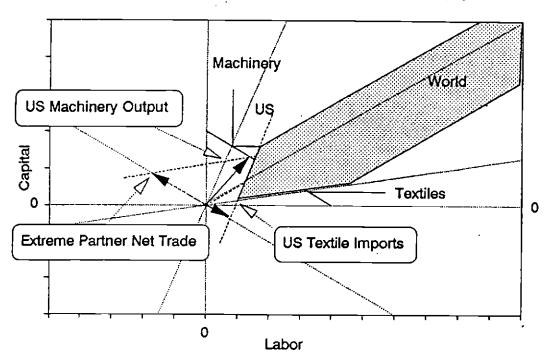
Mexican Exports Deter U.S. Protection

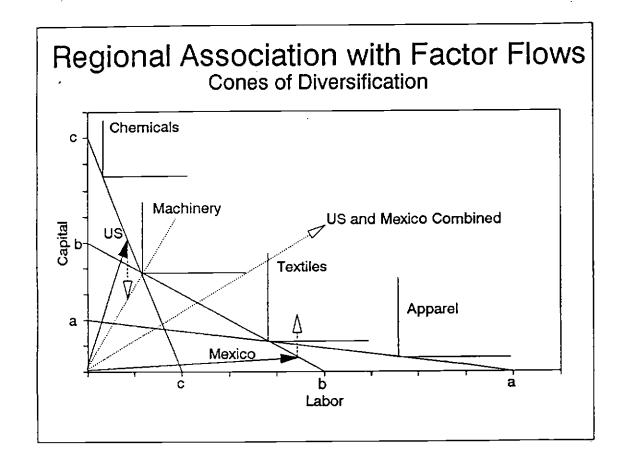


Partners That Deter U.S. Protection



Mutual Assured Deterrence








Table I
Mexican 1984 Trade and Output:
Actual and Hypothetical with Italian Productivity

		Mexican	Mexican	Output/
		Share of	U.S. Imp	orts
		U.S.		
ISIC		Imports	Actual	Hypoth.
3411	Pulp,Paper	0.03	11.44	23.89
314	Tobacco	0.06	8.37	13.06
342	Printing, Publishing	0.01	1.56	4.13
311	Food	0.04	1.45	1.96
369	Other Non-Metallic Manufactures	0.09	1.37	4.12
352	Other Chemicals	0.01	1.27	2.45
313	Beverages	0.03	1.24	0.90
321	Textiles	0.02	1.07	3.22
3513	Synthetic Resins	0.04	1.06	3.39
354	Petroleum Products	0.03	0.89	0.91
3522	Drugs, Medicines	0.01	0.78	0.23
362	Glass and Ceramics	0.08	0.60	1.63
371	Iron,SiecI	0.02	0.59	2.09
356	Plastic Products	0.02	0.53	1.90
355	Rubber Products	0.01	0.52	1.18
351	Industrial Chemicals	0.04	0.49	1.43
323	Leather, Leather Products	0.01	0.45	1.77
3511	Basic Chemicals	0.05	0.40	1.15
361	Pottery, China	0.02	0.38	3.06
331	Wood Products	0.02	0.31	6.80
341	Paper	0.02	0.30	0.71
381	Metal Products	0.03	0.29	0.90
353	Petroleum Refineries	0.05	0.29	1.19
332	Furniture	0.05	0.28	1.15
324	Footwear	0.02	0.25	0.79
1	Wearing Apparel	0.02	0.14	0.44
	Non-Ferrous Meial Products	0.05	0.12	0.00
3841	Shipbuilding	0.03	0.12	3.03
1	Motor Vehicles	0.02	0.11	0.43
384	Transport Equipment	0.02	0.10	0.48
	Other Industrial Products	0.01	0.09	0.25
1	Machinery	0.02	0.08	0.74
1	Electrical Machinery	0.08	0.08	0.55
	Professional Instruments	0.03	0.07	0.23
1	Radio,TV	0.06	0.05	0.29
3825	Office,Computing Equipment	0.02	0.02	0.06

Notes

Notes: World	d Factor	Supplies			Γ
Regional Bro	<u>eakdown</u>	by Country			<u></u>
NAFTA			_		
USA	CANADA	MEXICO		<u> </u>	
S. C. America				Ī	
BOLIVIA		VENEZUALA		ANTILLES	1
BRAZIL		BAHAMAS		TRINIDAD	
		BARBADOS		COSTA RICA	
COLOMBIA		BERMUDA		EL SALVADO	3
PARAGUAY		BR. VIRGIN ISLA	ANDS	GUATEMALA	
PERU		НАП	-	NICARAGUA	
SURINAME	_	HONDURAS	_	PANAMA	
URUGUAY		JAMAICA		PUERTO RICO	
					_
Oceania					_
AUSTRALIA		FUI		NEW CALEDO	NIA
NEW ZEALAND		FRENCH POLYN	IESIA	PAPUA NEW C	BUINEA
AMERICAN SAMO	ĎA .				
				<u> </u>	
Japan					
	_			 	
Far East	_				
BRUNE		PHILIPPINES		TAIWAN	
HONG KONG		SINGAPORE		THAILAND	
INDONESIA		KOREA SOUTH		CHINA	
MALAYSIA		1101121_000111	<u> </u>	OT IN VA	
Near East				 	
BANGLADESH		PAKISTAN		FONTE	
NDIA		SRI LANKA		EGYPT	
NEPAL		BAHRAIN		ISRAEL CORNA	
THE THE		DATINALIN		SYRIA	
Africa		-		├	
ALGERIA		GAMBIA		COLITIU AEDIO	^
BENIN		GHANA		SOUTH AFRICA	<u> </u>
BOTSWANA		MALAWI		SWAZILAND	_
	_			TOGO	
BURUNDI CA.R.		MAURITUS		TUNISIA	
		NGER		ZAMBIA	
CAMEROON CU	INITA	NIGERIA		ZIMBABWE	
EQUATORIAL GU	INEA	SEYCHELLES			
	_				
EC Members				<u> </u>	
BELGIUM		GREECE		NETHERLAND	<u> </u>
ENMARK		IRELAND		PORTUGAL.	

Notes

FRANCE		ITALY		SPAIN	
GERMANY EAST	_	LUXEMBOURG		UK	
GERMANY WEST			_	-	
<u> </u>					-
Other Europe	_				
AUSTRIA		SWITZERLAND)	CYPRUS	
FINLAND		BULGARIA		GIBRALTAR	
NORWAY		POLAND		TURKEY	
SWEDEN					
Categories		All data 1990	unless other	wise noted	_
GDP BII US\$					
Sources	European	Marketing Date	a and Statistic	S	
		al Marketing L			
Population					
Source	UN Month	y Bulletin of S	Statistics		
	Data are n	nid-year intern	ational estima	ites	
Unit	Millions of				
_		_			
Technical	Manageria	ıl			
Skliled	Unskilled				
Sources European Marketing Data and Statistics		S			
	Internation	al Marketing L	Data and Stati	istics	
Units	000's of w				
Technical	Includes pr	rofessional, ted	chnical, and re	lated workers	
Managerial	Includes a	dministrative a	nd manageria	l workers	
Skilled	Includes cl	erical, sales, s	ervice and rel	ated workers	
Unskilled	Compiled I	by subtracting	the above to	tal from total	country
	population between the ages of 15 and 64				
Land Area	Arab and	Perm			
Forest	Perm Pas	ture			
Source	FAO Annual Production 1991				
	Food and	Agriculture Org	ganization of t	he United Nat	ions
Units	000's HA				
			_		
Land Area	Total Land	Area			
Arab and Perm	Arable land and permanent crops				
Forest	Forest and Woodlands				
Perm Pasture Permanent Pasture					
Gold and Silver					
Metals					
Sources	European	Marketing Date	a and Statistic	3	

Notes

	International Marketing Data and Statistics				
Units	Metals-'00	Metals-'000's of metric tonnes			
	Gold and	Silver- Metric T	onnes		
	ĺ				
Metals	Includes b	auxite and iron	n, copper, lead	, tin, and zinc	ores
Energy Prod	 uction				
Energy Cons	umption				
Sources	European Marketing Data and Statistics				
	Internation				
	Energy St	nergy Statistics Yearbook			
_	UN Dept of International Economic and Social Affairs				
Units	All data o	priverted into r	nillion tonnes	of coal equiva	lent (MTCE's)
Energy	Includes solid fuels, oil and NGL, natural gas, and electricity			(ectricity	
		1	T -		i
Proven Energy Reserves					
Source	rce British Petroleum				
Units Thousand Million Tonnes of Oil Equivalent		ent			
Reserves	ves Includes oil, natural gas, and coal				

To order any of these papers, see instructions at the end of the list. To subscribe to all NBER Working Papers or the papers in a single area, see instructions inside the back cover. A complete index of all NBER Working Papers may be accessed using our gopher server at nber.harvard.edu.

Number	Author(s)	Title	<u>Date</u>
4697	Sebastian Edwards	Macroeconomic Stabilization in Latin America: Recent Experience and Some Sequencing Issues	4/94
4698	John H. Cochrane	Shocks	4/94
4699	Lawrence J. Christiano Martin Eichenbaum Charles Evans	The Effects of Monetary Policy Shocks: Some Evidence from the Flow of Funds	4/94
4700	Paul Gertler Roland Sturm Bruce Davidson	Information and the Demand for Supplemental Medicare Insurance	4/94
4701	Edward J. Kane Min-Teh Yu	How Much Did Capital Forbearance Add to the Tab for the FSLIC Mess?	4/94
4702	Shmuel Kandel Robert F. Stambaugh	Portfolio Inefficiency and the Cross-Section of Expected Returns	4/94
4703	Jason G. Cummins R. Glenn Hubbard	The Tax Sensitivity of Foreign Direct Investment: Evidence from Firm-Level Panel Data	4/94
4704	R. Glenn Hubbard Darius Palia	Executive Pay and Performance: Evidence From the U.S. Banking Industry	4/94
4705	Daniel R. Feenberg Harvey S. Rosen	Recent Developments in the Marriage Tax	4/94
4706	Bennett T. McCallum	A Semi-Classical Model of Price Level Adjustment	4/94
4707	Claudia Goldin	The U-Shaped Female Labor Force Function in Economic Development and Economic History	4/94
4708	Henry Saffer	Alcohol Advertising and Motor Vehicle Fatalities	4/94
4709	Alan J. Auerbach	The U.S. Fiscal Problem: Where We Are, How We Got Here, and Where We're Going	4/94
4710	Robert E. Lipsey	U.S. Foreign Trade and the Balance of Payments, 1800-1913	4/94
4711	Alan M. Taylor Jeffrey G. Williamson	Convergence in the Age of Mass Migration	4/94

To order any of these papers, see instructions at the end of the list. To subscribe to all NBER Working Papers or the papers in a single area, see instructions inside the back cover. A complete index of all NBER Working Papers may be accessed using our gopher server at nber.harvard.edu.

Number	Author(s)	<u>Title</u>	<u>Date</u>
4712	Rosanne Altshuler Jack Mintz	U.S. Interest Allocation Rules: Effects and Policy	4/94
4713	Gordon H. Hanson	Regional Adjustment to Trade Liberalization	4/94
4714	Alberto F. Ades Edward L. Glaeser	Evidence on Growth, Increasing Returns and the Extent of the Market	4/94
4715	Alberto F. Ades Edward L. Glaeser	Trade and Circuses: Explaining Urban Giants	4/94
4716	Edward E. Leamer	Trade, Wages and Revolving Door Ideas	4/94
4717	Joel M. Dickson John B. Shoven	A Stock Index Mutual Fund Without Net Capital Gains Realizations	4/94
4718	James M. Hutchinson Andrew W. Lo Tomaso Poggio	A Nonparametric Approach to Pricing and Hedging Derivative Securities Via Learning Networks	4/94
4719	Andrew Atkeson Christopher Phelan	Reconsidering the Costs of Business Cycles with Incomplete Markets	4/94
4720	Andrew W. Lo Jiang Wang	Implementing Option Pricing Models When Asset Returns Are Predictable	4/94
4721	Steven D. Levitt James M. Poterba	Congressional Distributive Politics and State Economic Performance	4/94
4722	Lakshmi Shyam-Sunder Stewart C. Myers	Testing Static Trade-Off Against Pecking Order Models of Capital Structure	4/94
4723	Nancy L. Rose Andrea Shepard	Firm Diversification and CEO Compensation: Managerial Ability or Executive Entrenchment?	4/94
4724	Steven N. Kaplan Richard S. Ruback	The Valuation of Cash Flow Forecasts: An Empirical Analysis	4/94
4725	Jong-Wha Lee	Capital Goods Imports and Long-Run Growth	4/94
4726	John Baldwin Timothy Dunne John Haltiwanger	A Comparison of Job Creation and Job Destruction in Canada and the United States	5/94
4727	Peter C. Reiss Ingrid M. Werner	Transaction Costs in Dealer Markets: Evidence from the London Stock Exchange	5/94

To order any of these papers, see instructions at the end of the list. To subscribe to all NBER Working Papers or the papers in a single area, see instructions inside the back cover. A complete index of all NBER Working Papers may be accessed using our gopher server at nber_harvard.edu.

Number	Author(s)	<u>Title</u>	<u>Date</u>
4728	Edward L. Glaeser David C. Maré	Cities and Skills	5/94
4729	Jill M. Constantine David Neumark	Training and the Growth of Wage Inequality	5/94
4730	Vernon Henderson	Externalities and Industrial Development	5/94
4731	Lucian Arye Bebchuk Howard F. Chang	An Analysis of Fee-Shifting Based on the Margin of Victory: On Frivolous Suits, Meritorious Suits, and the Role of Rule 11	5/94
4732	Amanda Gosling Stephen Machin	Trade Unions and the Dispersion of Earnings in British Establishments, 1980-90	5/94
4733	Richard Disney Amanda Gosling Stephen Machin	British Unions in Decline: An Examination of the 1980s Fall in Trade Union Recognition	5/94
4734	James M. Poterba Kim S. Rueben	The Distribution of Public Sector Wage Premia: New Evidence Using Quantile Regression Methods	5/94
4735	William Easterly Stanley Fischer	The Soviet Economic Decline: Historical and Republican Data	5/94
4736	Philippe Aghion Olivier Jean Blanchard	On the Speed of Transition in Central Europe	5/94
4737	Shang-Jin Wei	Anticipations of Foreign Exchange Volatility and Bid-Ask Spreads	5/94
4738	David C. Parsley Shang-Jin Wei	Insignificant and Inconsequential Hysteresis: The Case of U.S. Bilateral Trade	5/94
4739	Boyan Jovanovic Yaw Nyarko	The Bayesian Foundations of Learning by Doing	5/94
4740	David G. Blanchflower Richard B. Freeman	The Legacy of Communist Labor Relations	5/94
4741	Martin Neil Baily Eric J. Bartelsman John Haltiwanger	Downsizing and Productivity Growth: Myth or Reality?	5/94
4742	Richard Dickens Stephen Machin Alan Manning	The Effects of Minimum Wages on Employment: Theory and Evidence from the UK	5/94

To order any of these papers, see instructions at the end of the list. To subscribe to all NBER Working Papers or the papers in a single area, see instructions inside the back cover. A complete index of all NBER Working Papers may be accessed using our gopher server at nber.harvard.edu.

Number	Author(s)	<u>Title</u>	<u>Date</u>
4743	K.C. Chan Wai-Ming Fong René M. Stulz	Information, Trading and Stock Returns: Lessons from Dually-Listed Securities	5/94
4744	Gordon H. Hanson	Localization Economies, Vertical Organization, and Trade	5/94
4745	Douglas A. Irwin	Trade Politics and the Semiconductor Industry	5/94
4746	Douglas R. Nelson	The Political-Economy of U.S. Automobile Protection	5/94
4747	Bruce L. Gardner	The Political Economy of U.S. Export Subsidies for Wheat	5/94
4748	Francine D. Blau Lawrence M. Kahn	The Impact of Wage Structure on Trends in U.S. Gender Wage Differentials; 1975-87	5/94
4749	Joseph P. Kalt	Precedent and Legal Argument in U.S. Trade Policy: Do They Matter to the Political Economy of the Lumber Dispute?	5/94
4750	Jonathan Gruber	The Consumption Smoothing Benefits of Unemployment Insurance	5/94
4751	J. Michael Finger Ann Harrison	The MFA Paradox: More Protection and More Trade?	5/94
4752	Dan Ben-David David H. Papell	The Great Wars, The Great Crash, and The Unit Root Hypothesis: Some New Evidence About an Old Stylized Fact	5/94
4753	Edward E. Learner	American Regionalism and Global Free Trade	5/94

Copies of the above working papers can be obtained by sending \$5.00 per copy (plus \$10.00 per order for postage and handling for all locations outside the continental U.S.) to Working Papers, NBER, 1050 Massachusetts Avenue, Cambridge, MA 02138-5398. Advance payment is required on all orders. Payment may be made by check or credit card. Checks should be made payable to the NBER and must be in dollars drawn on a U.S. bank. If paying by credit card, include the cardholder's name, account number and expiration date. For all mail orders, please be sure to include your return address and telephone number. Working papers may also be ordered by telephone (617-868-3900), or by fax (617-868-2742).

National Bureau of Economic Research

Working Paper Subscription Order Form

	Domestic		Foreign**	
	Standard	Academic Libraries/ Faculty Members	Standard	Academic Libraries Faculty Members
☐ Full subscriptions*	\$1300	\$650	\$1625	\$975
Partial subscriptions				
☐ Corporate Finance	300	75	350	110
☐ Stocks, Bonds, and Foreign Currency	300	75	350	110
☐ International Finance and Macroeconomics	270	135	350	210
☐ International Trade and Investment	270	135	350	210
■ Monetary Economics	150	75	200	110
☐ Economic Fluctuations	270	135	350	210
☐ Long-Run Economic Growth	150	75	200	110
☐ Sources of Productivity Growth	70	35	85	50
□ Taxation	270	135	350	210
☐ Labor Studies	270	135	350	210
☐ Economics of Health and Health Care	150	75	200	110
☐ Economics of the Elderly	70	35	85	50
☐ Industrial Organization	70	35	85	50
☐ Technical Working Papers	70	35	85	50
☐ Historical Development of the American Eco	nomy 70	35	85	50

^{*} A full subscription includes all topics listed under "partial subscriptions" except for Technical Working Papers and papers on the Historical Development of the American Economy. These must be ordered in addition to the full subscription.

	PAYMEN	T OPTIONS
☐ YES! P would like	- · ·	rking Paper Series. I have indicated above which papers I
By Phone:	(617) 868-3900	Please mail my papers to this address:
•	(617) 868-2742	Name
By Mail:	Publications Department National Bureau of Economic Research 1050 Massachusetts Ave. Cambridge, MA 02138	Address
☐ Paymen	t in the amount of enclosed.	
☐ Please d	harge my: VISA MasterCard	
Card Num	ber:	Phone:
Card expir	ation:	FAX:
Signature:		raa:

^{**} Please Inquire about subscription prices for Africa and Australia.