## THE ENDS OF 30 BIG DEPRESSIONS

Martin Ellison Sang Seok Lee Kevin Hjortshøj O'Rourke

**WORKING PAPER 27586** 

## NBER WORKING PAPER SERIES

## THE ENDS OF 30 BIG DEPRESSIONS

Martin Ellison Sang Seok Lee Kevin Hjortshøj O'Rourke

Working Paper 27586 http://www.nber.org/papers/w27586

NATIONAL BUREAU OF ECONOMIC RESEARCH 1050 Massachusetts Avenue Cambridge, MA 02138 July 2020, Revised October 2020

O'Rourke acknowledges the financial support of the ERC, under the European Union's Seventh Framework Programme (FP7/2007-2013), ERC grant agreement 249546. We are grateful to the following for very helpful comments: Ben Bernanke, Barry Eichengreen, Benjamin Elsner, Rui Esteves, Giovanni Federico, George Hall, Jean Imbs, Morgan Kelly, Dennis Novy, Angela Redish, Gary Richardson, Alan Taylor, Gianni Toniolo, Hans-Joachim Voth, and seminar participants in Bilkent University, the Federal Reserve Bank of Chicago, Turku School of Economics, the School of Economics, University College Dublin, and the European Macro History Online Seminar. Special appreciation goes to Alan Fernihough for his assistance in preparing the data. The usual disclaimer applies. The views expressed herein are those of the authors and do not necessarily reflect the views of the National Bureau of Economic Research.

NBER working papers are circulated for discussion and comment purposes. They have not been peer-reviewed or been subject to the review by the NBER Board of Directors that accompanies official NBER publications.

© 2020 by Martin Ellison, Sang Seok Lee, and Kevin Hjortshøj O'Rourke. All rights reserved. Short sections of text, not to exceed two paragraphs, may be quoted without explicit permission provided that full credit, including © notice, is given to the source.

The Ends of 30 Big Depressions Martin Ellison, Sang Seok Lee, and Kevin Hjortshøj O'Rourke NBER Working Paper No. 27586 July 2020, Revised October 2020 JEL No. F33.N10

## **ABSTRACT**

How did countries recover from the Great Depression? In this paper we explore the argument that leaving the gold standard helped by boosting inflationary expectations and lowering real interest rates. We do so for a sample of 30 countries, using modern nowcasting methods and a new dataset containing more than 230,000 monthly and quarterly observations for over 1,500 variables. In those cases where the departure from gold happened on clearly defined dates, it seems clear that inflationary expectations rose in the wake of departure. IV regressions and synthetic matching techniques suggest that the relationship is causal.

Martin Ellison
Department of Economics
University of Oxford
Manor Road Building
Oxford
OX1 2UQ
United Kingdom
martin.ellison@economics.ox.ac.uk

Sang Seok Lee
Bilkent University
Department of Economics
06800, Ankara
Turkey
sang.lee@bilkent.edu.tr

Kevin Hjortshøj O'Rourke NYU Abu Dhabi, Saadiyat Campus Social Science (A5), 1193 P.O. Box 129188 Abu Dhabi United Arab Emirates and NBER kevin.orourke@nyu.edu

A data is available at https://cepr.org/content/trade-depression

## 1 Introduction

What does it take to end a big depression? Maybe history can provide us with guidance. In this paper we study the end of the Great Depression in 30 countries. Many authors, notably Eichengreen and Sachs (1985), have suggested that leaving the gold standard was a prerequisite for recovery: how true was this in general? And if going off gold and recovery were linked to each other then what was the mechanism? Monetary loosening, in the form of lower nominal interest rates? Beggar thy neighbour currency devaluations? Fiscal expansion, as intellectual straitjackets were jettisoned along with the peg to gold? Or did going off gold matter in some other way?

The title of this paper is of course a tribute to Thomas Sargent's celebrated article on the end of four central European hyperinflations in the aftermath of World War I. Just as Sargent (1982) argued that changing expectations was central to halting hyperinflation, so we argue that changing expectations was central to stopping the Great Depression.<sup>2</sup> And just as he argued that going back on gold, or pegging to the dollar, was essential to replacing expectations of continuing hyperinflation with expectations of stable prices, so we argue that leaving gold was essential to replacing expectations of continuing deflation with expectations of stable or increasing prices. The result was a collapse in ex ante real interest rates, a rebound in interest-rate-sensitive expenditure, and economic recovery. In both cases it took a regime shift to change expectations: as Sargent stresses, a simple change in policies would not have sufficed. Our paper offers a historical bookend to his argument: the monetary institution that allowed individual countries to escape hyperinflation in the 1920s had to be abandoned in the 1930s so that the world could escape the Depression. However, as we will see the way in which countries abandoned the gold standard mattered for outcomes.

We are not the first people to argue that going off gold mattered because it signalled

<sup>&</sup>lt;sup>1</sup>Campa (1990) extended the Eichengreen and Sachs argument from Europe, which was their focus, to Latin America, and found that their argument held there as well. See also Bernanke and Carey (1996) and Obstfeld and Taylor (2004), pp. 141-5.

<sup>&</sup>lt;sup>2</sup>Sargent argued that hyperinflation was stopped by changing fiscal and monetary policy regimes in such a way that expectations were permanently changed: instead of expecting ever-increasing rates of inflation agents now looked forward to a future of stable prices. This was accomplished by setting up independent central banks, committed to maintaining convertibility vis-à-vis the dollar or gold, and which would no longer monetise government budget deficits.

to economic agents that the policy regime had shifted and that the era of deflation was over. This paper is, however, the most comprehensive study to date on the topic, breaking new ground not only in its country coverage but also in the methods used. Temin and Wigmore (1990) made the case for the United States in a paper which cites Sargent in theoretical support of their argument, and whose title also mirrors his. Temin reprised the argument in his Lionel Robbins Lectures (Temin, 1989), and Romer (1992) took it one step further by estimating US ex ante real interest rates using the single equation methods of Mishkin (1981) and quarterly data. In her account, an autonomous inflow of gold from Europe shifted US price expectations in an inflationary direction and enabled the economy to recover. More recently, Eggertsson (2008) embedded the argument within a theoretically well-specified dynamic stochastic general equilibrium model, while Jalil and Rua (2016) and Binder (2016) provided empirical support for the argument using narrative evidence.<sup>3</sup>

We focus on the links between going off gold, inflationary expectations, and real interest rates, extending the argument along several dimensions. First, we provide empirical evidence not just for the United States but for 30 countries.<sup>4</sup> Second, rather than estimating inflationary expectations and ex ante real interest rates using single equation techniques, we use state-of-the art dynamic factor models to estimate real-time expectations of inflation that take all the data available into account. Developed to assist decision-making in modern central banks, dynamic factor models keep track of expectations by updating model forecasts whenever there is news in new data releases. Our method for extracting inflation expectations from the data mirrors that currently employed to produce the New York Fed Staff Nowcast. Third, we compare the separate contributions of nominal interest rate reductions and changing inflationary expectations to changes in ex ante real interest rates. Fourth, we base our analysis on an exhaustive new database which gathers together virtually all extant monthly or quarterly time series for the countries concerned. The dataset has been made available to other researchers via the internet.<sup>5</sup> And fifth, we address issues of causality

 $<sup>^{3}</sup>$ Romer (2014) provides a nice review of the literature, explicitly linking it to current monetary policy in Japan.

<sup>&</sup>lt;sup>4</sup>Shibamoto and Shizume (2014) and Chouliarakis and Gwiazdowski (2016) make similar arguments for Japan and the UK, respectively. Shibamoto and Shizume use S-VAR techniques while Chouliarakis and Gwiazdowski construct a DSGE model. On the UK, see also Crafts (2013).

<sup>&</sup>lt;sup>5</sup>https://cepr.org/content/interwar-high-frequency-data.

using instrumental variables and synthetic control methods.

There is an extensive literature on historical inflationary expectations to which this paper contributes.<sup>6</sup> This includes several papers on the Great Depression, although most of those focussed on the question of whether or not the deflation of the downturn was expected, rather than on the role of expectations during the recovery. The papers which are closest to us in spirit are Dorval and Smith (2015), Hamilton et al. (2016), Albers (2018), and Daniel and Steege (2020). Dorval and Smith calculate expected and unexpected inflation in over 20 countries during the interwar period. They use univariate methods, and their interest is in the relationship between inflation and output growth. Hamilton et al. estimate ex ante real interest rates for 15 countries between 1858 and 2014. They use annual data and single equation methods, and do not have our focus on the Depression. Albers independently collected data from the same interwar data sources that we use. He extracted about 1,150 time series from the sources, and used these to derive monthly economic activity indices for 28 countries. We have collected in excess of 1,500 time series, and use these to trace the links between going off gold, inflationary expectations, ex ante real interest rates, and economic recovery. Like us, Daniel and Steege use a dynamic factor model to calculate expected inflation in Germany. They conclude that the German recovery was not due to an increase in inflationary expectations.<sup>8</sup> The New York Fed model that we use is a more recent variant of this class of models; more importantly we look at the experiences of 30 countries, not just one.

In Section 2 we introduce the data and document our sources. Section 3 explains the methodology used to estimate real-time inflation expectations and ex ante real interest rates. Section 4 discusses the surprisingly tricky issue of when to date countries' departure from gold. Sections 5 and 6 explore the relationships between going off gold, inflationary expectations, and economic recovery. Section 7 uses IV regressions and synthetic matching techniques to argue that these relationships were causal. A final section concludes.

<sup>&</sup>lt;sup>6</sup>For an outstandingly useful survey see Binder (2016).

 $<sup>^7</sup>$ See for example Dominguez et al. (1988), Hamilton (1992), Cecchetti (1992), Evans and Wachtel (1993), Klug et al. (2005), Romer and Romer (2013), Binder (2016), and Saleuddin and Coffman (2018).

## 2 Data

The principal data sources for our study are the *International Abstract of Economic Statistics* and the *Statistisches Handbuch Der Weltwirtschaft*. These provide detailed and comprehensive information on a large number of economic indicators in many countries, at monthly and quarterly frequencies from January 1919 to December 1936. The indicators include a wide range of economic and financial data, such as prices and quantities at both the aggregate and the industry level, volumes and values of aggregate and disaggregated international trade, prices and quantities in financial markets, and measures of labour market conditions.

The 30 countries in our dataset are Argentina, Australia, Austria, Belgium, Brazil, British India, Bulgaria, Canada, Chile, Czechoslovakia, Denmark, Dutch Indies, Estonia, Finland, France, Germany, Hungary, Italy, Japan, Lithuania, the Netherlands, New Zealand, Peru, Poland, Romania, South Africa, Sweden, Switzerland, the United Kingdom and the United States. We omit Spain because it did not return to the Gold Standard after World War I. The paucity of data for Greece, Latvia, Norway and Yugoslavia precludes their inclusion in our study.

We complement our principal data sources by extracting statistics from the monthly Federal Reserve Bulletin, the NBER Macrohistory Database, and the Statistical Yearbook of the League of Nations, meaning that our dataset ultimately combines five distinct sources. In total we have data on more than 1,500 variables; our final dataset comprises over 230,000 observations.

Given our paper's emphasis on the role of ex ante real interest rates, we draw particular attention to our preferred measures of the nominal interest rate, aggregate price level and aggregate output. For the nominal interest rate, we follow Romer (1992) in using three to six month market interest rates wherever possible, with the central bank discount rate acting as a proxy for countries where market rates are unavailable. For the aggregate price index, we focus on the wholesale price index as it is the most commonly available measure across our

<sup>&</sup>lt;sup>9</sup>See Choudhri and Kochin (1980). Spain did not return to the Gold Standard after World War I because of serious political protest. Spanish experience during the Great Depression is discussed in Albers (2018). Spain is included in the Online Appendix for completeness.

sample of countries. For those few countries where the wholesale price index is unavailable or of limited use, we select either a cost of living index or the wholesale price of a key product or commodity. Aggregate output is measured by the index of total production or its variant whenever feasible; otherwise it is proxied by the quantity of a key product or commodity produced. Full details of the measures used for each country appear in Online Appendix A.

Camacho et al. (2015) argue that it is better to seasonally adjust each data series before estimating a factor model and we follow their approach. Most of the output data we use is already seasonally adjusted and there is unlikely to be significant seasonal variation in nominal interest rates, but our price series are not commonly adjusted for seasonality. To circumvent the problem, we use year-on-year changes in price levels and apply statistical tests to check that the resulting series are free of residual seasonality. As a further check, we also test and confirm that there is no seasonal variation in our real-time estimates of the ex ante real interest rate.<sup>10</sup>

# 3 Methodology

The ex ante real interest rate is defined by the Fisher equation as the difference between the nominal interest rate and the expected rate of inflation. To keep track of the ex ante real interest rate, we therefore need an estimate of inflation expectations that is updated in real-time as new macroeconomic data are released. Fortunately for us, the real-time estimation of inflation expectations is a core input to decision-making in modern monetary policy-making. Central banks worldwide have therefore developed sophisticated nowcasting and forecasting techniques that we can apply retrospectively to our data. In essence, our estimate of the ex ante real interest rate is that which a modern central bank would have made had they been exposed to the flow of information released from January 1919 to December 1936.

We adopt the nowcasting methodology of Bańbura et al. (2010) and Bańbura and Mod-

<sup>&</sup>lt;sup>10</sup>For example, we test for seasonality by applying the X-13ARIMA-SEATS procedure to our year-on-year measures of inflation. The procedure is employed as standard by the US Census Bureau and subsumes practically all known methods of seasonal adjustment. It finds no evidence of residual seasonal variation in our inflation or *ex ante* real interest rate measures for France, Germany, UK and US.

ugno (2014) that is currently used to construct the New York Fed Staff Nowcast.<sup>11</sup> The version we employ is documented in Bok et al. (2018). The method builds on the machinery of dynamic factor models, which views movements in observed data as driven by a limited number of latent factors. This conceptual reduction allows us to analyse our large and complex dataset in a statistically consistent and tractable manner. In particular, we can identify the impact of new data releases on real-time inflation expectations, which is crucial for tracking movements in the *ex ante* real interest rate. The method is conveniently able to handle data with different sample lengths, publication delays, reporting frequencies and missing observations. Historical data is replete with such problems, so adopting the nowcasting methodology improves upon earlier historical studies based on more traditional factor models.<sup>12</sup> Our choice of methodology permits a systematic, unified and efficient treatment of all the available data.

In our dynamic factor model, the large set of variables observed for each country is related to a small number of country-specific latent factors and idiosyncratic components. The number of variables to be explained ranges from a minimum of n=10 in Brazil to a maximum of n=50 in Canada. These are related to r dynamic factors. To be specific, observations  $y_{i,t}^j$  of variable i in country j and period t are explained by country-specific latent factors  $f_{1,t}^j, \ldots, f_{r,t}^j$  and an idiosyncratic component  $e_{i,t}^j$ :

$$y_{i,t}^j = \mu_i^j + \sum_{k=1}^r \lambda_{i,k}^j f_{k,t}^j + e_{i,t}^j$$
 for  $i = 1, \dots n$  (1)

The observed variables are related to the dynamic factors through the estimated factor loadings,  $\lambda_{i,1}^j, \ldots, \lambda_{i,t}^j$ , with the idiosyncratic component capturing sources of variation unrelated to the factors. The latent factors and the idiosyncratic components are assumed to follow autoregressive processes:

$$f_{k,t}^j = \alpha_k^j f_{k,t-1}^j + u_{k,t}^j \quad \text{for } k = 1, \dots r$$
 (2)

$$e_{i,t}^j = \rho_i^j e_{i,t-1}^j + \varepsilon_{i,t}^j \qquad \text{for } i = 1, \dots n$$
(3)

<sup>&</sup>lt;sup>11</sup>The New York Fed Staff Nowcast is available at https://www.newyorkfed.org/research/policy/nowcast.

<sup>&</sup>lt;sup>12</sup>Ritschl et al. (2016) and Albers (2018) are two examples.

where  $u_{k,t}^j$  and  $\varepsilon_{i,t}^j$  are i.i.d. normal variables with zero mean and variances  $\sigma_{u_i^j}^2$  and  $\sigma_{\varepsilon_i^j}^2$ .

Equations (1)-(3) form a state space model in which (1) is the measurement equation and (2)-(3) are state transition equations. The system is estimated using the Kalman filter and maximum-likelihood methods. Forecasts for key variables are constructed from forecasts of the latent factors and idiosyncratic components by applying the appropriate factor loadings. Our results are robust to suitable alternative specifications with different numbers of dynamic factors or lags in the autoregressive processes.

A dynamic factor model is estimated separately for each country. We are able to identify four latent factors in most of the countries in our sample. A global factor affects all variables that are observed, whereas three additional factors are specific to variables observed in real, financial and labour markets respectively. Following the model specification in Bok et al. (2018), we do not have a separate factor specific to nominal variables, which means that inflation expectations are exclusively accounted for by the global factor. For a few countries we do not have enough data to identify a separate labour market factor, in which case we estimate a model with three latent factors and allow what labour market data we have to be affected by the real and global factors. Where necessary, all data series are transformed to ensure the stationarity required to estimate a dynamic factor model. Stationarity is inspected visually and checked formally whenever possible. The specification of the model estimated for each country is provided in Online Appendix A.

Our focus on the real-time updating of inflation expectations means that we need to identify and control for the dates at which new information is released. The principal data sources are not helpful in this respect, but the *Federal Reserve Bulletin* is published monthly and so allows us to check the delay with which each variable is reported. We use evidence from Bulletins published between January 1919 and December 1936 to estimate the release date for each type of variable, and apply the same structure to all countries. Broadly speaking, prices, sales, logistics/transportation and financial quantities are released with a delay of two months; production, labour and international trade with a delay of three months. Financial

<sup>&</sup>lt;sup>13</sup>The labelling of the factor that affects all variables as "global" is taken from Bok et al. (2018). For the avoidance of doubt, we reiterate that we estimate a separate dynamic factor model for each country. Our global factor is "global" in the sense of affecting all the variables in a country, but it is not global in the sense of being estimated from developments in the global economy.

prices are observed without delay. Results are robust to alternative assumptions regarding release delays. <sup>14</sup>

The dynamic factor models are estimated using data from the period before the Great Depression. For countries with sufficiently long time series, we use data up to October 1928, one year before the Great Depression began in the United States. For the rest, we use data up to October 1929. This ensures that we are making valid out-of-sample forecasts for the period after the Great Depression. To achieve predictive stability, we make some judgement calls that exclude variables especially susceptible to extreme swings or structural breaks. Full details are given in Online Appendix A. As we will see below, the results are consistent with the established narrative about how big depressions ended in well-studied countries. This serves as a proof of concept for our empirical approach, validating our analysis of the many countries whose interwar economic experiences have been relatively less studied.

Forecasts from the dynamic factor model depend on the latent factors whose estimates evolve as new information becomes available. Updates to the forecasts are driven by changes in these estimates, which in turn depend on the amount of news in each new release and the importance of that news to the variables of interest that are being forecasted. The dynamic factor model methodology calculates these automatically, and allows us to track how forecasts are updated as new information is released.

# 4 Dating departures from the gold standard

To explore whether or not leaving the gold standard helped boost inflationary expectations, we need to know when countries left the gold standard. But what exactly does that mean? Full adherence to the gold standard involved a domestic monetary rule (maintaining the convertibility of local currency into gold at a fixed price); no exchange controls (so that, in particular, gold could flow freely into and out of the country); and (as an automatic consequence of the previous two commitments) a fixed exchange rate vis à vis other countries on the gold standard. By implication, leaving the gold standard could involve an official sus-

<sup>&</sup>lt;sup>14</sup>Details available upon request.

pension of convertibility; the imposition of exchange controls or restrictions on international gold shipments; or depreciation or devaluation against either gold or other currencies on gold. The League of Nations (1937) published data on all three dimensions of the phenomenon which have been widely reproduced: Table I gives the League's data for countries we are interested in. It also gives five sets of judgements regarding exactly when each country should be regarded as having left the gold standard: the authors in question being Brown (1940);<sup>15</sup> Kemmerer's (1954) testimony to the US Senate; Officer's (2008) widely-cited encyclopaedia article on the gold standard; Obstfeld and Taylor (2003); and Wolf (2008).

For our purpose the key issue is: what constituted a regime change sufficient that it would change inflationary expectations? *De jure* suspension, or *de facto* devaluation, seem more obvious candidates than exchange controls: countries could and often did impose exchange controls while maintaining the link between the money supply and gold reserves. Indeed, one motive for imposing exchange controls was precisely to prevent gold outflows that threatened to destroy this link: it is not surprising, therefore, that Mitchener and Wandschneider (2015, p. 189) find that "countries imposing exchange controls did not actively pursue expansionary monetary policy after abandoning gold. An examination of discount rate policy of exchange-control countries suggests that, while they did not follow France and continue to raise rates after imposing controls, they also did not pursue a discount rate strategy similar to the U.S., a country which floated and then aggressively pursued expansionary monetary policy."

## TABLE I ABOUT HERE

Similarly, in discussing Germany's decision to impose foreign exchange controls in July 1931, Knut Borchardt (1984, p. 475) writes that "If one regards the guarantee of convertibility for capital transactions as an essential feature of the gold standard, then Germany left the gold standard in July 1931. On the other hand, for contemporaries we have to notice that only leaving the parity against gold seemed to be the real breaking of the rules of the gold standard. At least this is the way our sources regard it. Till long after July 1931, and thus after the introduction of the "Devisenbewirtschaftung" the question was asked, whether Germany would or should leave the gold standard. This could only mean leaving the parity

<sup>&</sup>lt;sup>15</sup>Brown relied on the September 1933 issue of the Bank of Nova Scotia's Monthly Review.

in favour of floating." For this reason, we privilege suspension or devaluation when timing the departure of countries from the gold standard.

Our task is straightforward when countries left the gold standard without imposing exchange controls, or when they imposed exchange controls at the same time, or after, devaluation or suspension. This is the case for Belgium, British India, Denmark, the Dutch East Indies, Finland, France, Japan, the Netherlands, Peru, Sweden, Switzerland, and the UK. For each of these 12 countries there is one unambiguous date of departure. Canada devalued in September 1931 and officially suspended the following month: the Economist commented that the latter decision was "simply the conferring of legal recognition to a previous fait accompli". South Africa was forced to suspend convertibility in December 1932 and the following month the pound reached parity with sterling (Drummond, 1981, pp. 61-4, 95-6). In both cases we take the earlier of the two months as the date of departure. The New Zealand experience was more ambiguous, but Online Appendix C argues that its real departure from gold was unambiguously September 1931, when the UK left. These 15 countries for whom there is one unambiguous departure date are collectively referred to as Group A.

Four of our countries imposed exchange controls without ever formally abandoning the gold standard or devaluing (Group B). Germany and Hungary both imposed exchange controls in July 1931 but the official parities remained unchanged throughout our period (League of Nations, 1937). Authors such as Bernanke and James (1991) and Obstfeld and Taylor (2003) date these countries' abandonment of the gold standard to this moment, but it is important to note that observers at the time, like Brown (1940), regarded these countries as still being pegged to gold, and that efforts to reduce wages and prices in an attempt to regain competitiveness continued in Germany after the imposition of exchange controls (Brown, 1940, pp. 1214-5; Eichengreen and Temin, 2000, p. 203).<sup>17</sup> In Bulgaria, the government dismissed the possibility of going off gold, but was forced to impose exchange controls: in October 1931 the Bulgarian National Bank was given a monopoly on all foreign exchange transactions (Tooze and Ivanov, 2011, p. 41).<sup>18</sup> Similarly, Lithuania imposed exchange con-

<sup>&</sup>lt;sup>16</sup>"Canada and Gold." Economist, 24 Oct. 1931, p. 752.

<sup>&</sup>lt;sup>17</sup>Obstfeld and Taylor follow Brown (1940, p. 1198) in choosing August 1931 for Hungary.

<sup>&</sup>lt;sup>18</sup>The League of Nations (1937) merely gives "1918" as the date of the imposition of exchange controls in Bulgaria, which is not very informative. Both Kemmerer (1954) and Officer (2008) date Bulgaria's departure

trols in October 1935 while maintaining the link with gold (League of Nations, 1937).

For the rest of our sample the abandonment of the gold standard took place in stages. A third group of countries (Group C) first imposed exchange controls and then unambiguously suspended convertibility, devalued or depreciated. Given our prioritization of devaluation or suspension over exchange controls, Chile is taken to leave in April 1932 when it suspended the gold standard rather than in July 1931 when it imposed exchange controls; Estonia is taken to leave in June 1933 rather than November 1931; Poland is taken to leave in October 1936, when it devalued, rather than in April when it imposed exchange controls (Bernanke and James, 1991, p. 37; Wolf, 2007); and Romania is taken to leave in July 1935, when it devalued, rather than May 1932. In March 1933 the newly elected President Roosevelt imposed restrictions on foreign exchange transactions and gold exports, but it was only the following month that the dollar was devalued and, in the eyes of most commentators, taken off gold (Eichengreen, 1992, pp. 328-32; League of Nations, 1937). Therefore, the US is taken to leave in April 1933.

Group D consists of countries where the timing of devaluation or suspension is ambiguous, or where a country left the gold standard more than once. Argentina is a good example of the latter. The Argentinian paper peso depreciated relative to gold in November 1929, but at the time this was not perceived as a break with the gold standard: on December 14 the Economist was still describing the country's exchange rate system as being based on gold.<sup>20</sup> Three days later, however, the *Casa de Conversión*, which was responsible for converting paper currency into gold and vice versa, was unexpectedly closed: we follow other scholars in dating Argentina's original departure to December 1929 (see for example Smith, 1934, p. 433; Brown, 1940, p. 883; Eichengreen, 1992, p. 237). However, in December 1931 Argentina pegged its currency to the US dollar and French franc, both of which were tied to gold. This in turn eventually led to a second suspension of the gold standard, in November 1933 (when the currency was devalued and a bill was introduced in parliament that would lead to the creation of a new central bank and a fiat money system: Brown,

from the gold standard to 1931.

<sup>&</sup>lt;sup>19</sup>In cases like Italy where suspension or devaluation preceded exchange controls we naturally take the earlier date, but this involves less of a judgement call on our part.

<sup>&</sup>lt;sup>20</sup>"Finance and Banking." Argentine Supplement. Economist, 14 Dec. 1929, p. 7+.

1940, pp. 1168; Gerchunoff and Machinea, 2015). Table I thus lists two dates for Argentina: December 1929 and November 1933. The table also lists two possible departure dates for the five other countries in Group D (Australia, Austria, Brazil, Czechoslovakia and Italy): interested readers are referred to Online Appendix C for a full discussion of each case.

In summary, there are four categories of countries. First, there are 15 countries that suspended the gold standard and/or devalued, unambiguously, at a clearly defined date, and did so either without (or before) imposing capital controls (Group A). These are Belgium, British India, Canada, Denmark, the Dutch Indies, Finland, France, Japan, the Netherlands, New Zealand, Peru, South Africa, Sweden, Switzerland, and the UK. Second, there are the four countries that imposed exchange controls but maintained the formal link with gold (Bulgaria, Germany, Hungary and Lithuania) (Group B). Third, there are five countries that first imposed exchange controls, and then broke the link with gold at clearly defined dates: Chile, Estonia, Poland, Romania, and the USA (Group C). And finally there are six countries (Argentina, Australia, Austria, Brazil, Czechoslovakia and Italy) that clearly left the gold standard, but where the timing of the departure is ambiguous (Group D). In the following section we look at movements in inflationary expectations and real interest rates in each of these four groups.

# 5 Inflationary expectations and real interest rates by country group

This section traces the evolution of expected inflation and ex ante real interest rates after countries left the gold standard. In visually inspecting the figures, we are implicitly assuming that the decision to leave the gold standard was exogenous and unanticipated in each country. We offer two defences of this approach, both drawn from Bernanke (1995). First, a country's decision whether or not to leave the gold standard was heavily influenced by political factors and beliefs that were already formed in the 1920s, with little weight placed on contemporary macroeconomic conditions. Second, if there is an endogeneity bias it is likely to go against us, by dampening rather than magnifying the reaction of expectations to leaving the gold

standard. If departure was anticipated or endogenous to macroeconomic conditions then expectations should have moved before the country actually left the gold standard, with only a muted response on the date of departure.<sup>21</sup>

Figure I plots expected inflation (the dash-dotted red line; on the right axis) and real interest rates (the solid blue line; on the left axis) for each of the countries in Group A: these all left the gold standard on clearly defined dates.<sup>22</sup> The date of departure from the gold standard is indicated in each case by a green vertical dotted line. While it is more difficult to see for countries that left the gold standard in 1936 (i.e. the Dutch Indies, France, the Netherlands, and Switzerland), which is when our data end, it seems clear that leaving the gold standard was followed by an almost ubiquitous increase in expected inflation and a decline in real interest rates. Indeed, in many countries – Belgium, Canada, Denmark, the Dutch Indies, Finland, New Zealand, Peru, South Africa, and Switzerland – expected inflation had actually been flat or declining, and real interest rates flat or rising, prior to departure, so leaving gold coincided with a turning point in expectations. In the UK case inflationary expectations were very volatile for some time following the departure from gold (which makes the figure difficult to read) but they eventually increased; September 1931 was more clearly a turning point for UK real interest rates. Leaving gold was less obviously a turning point for inflationary expectations in India, Japan, and Sweden, since they had already been on an upward trajectory, but a priori that does not invalidate our argument since other forces may have been at work in those countries raising inflationary expectations.

## FIGURE I ABOUT HERE

Figure II plots inflationary expectations and real interest rates for the four countries in Group B. Recall that these imposed exchange controls on well-defined dates (indicated by black vertical dashed lines) but never formally suspended the link with gold. In Germany real interest rates declined sharply after July 1931, but inflationary expectations remained highly volatile thereafter: the accession of Hitler to power in January 1933 (indicated by the cyan vertical dash-dotted line) seems to have been more important in permanently shifting

<sup>&</sup>lt;sup>21</sup>Similar reasoning underpins the analysis in Sargent (1982).

<sup>&</sup>lt;sup>22</sup>Only the expected inflation rate is available for Canada, for which we do not have suitable nominal interest rate data. The same is true for Brazil, discussed later.

expectations. This is unsurprising. Eichengreen and Temin (2000, p. 205) comment that "whatever else might be said about it, no one could mistake the rhetoric of the Nazis for the rhetoric of the gold standard" and contemporaries took the same view. In 1932 the Commercial Counsellor of the British Embassy in Berlin described the Nazis' programme as "consisting chiefly of departure from the gold standard and ejection of all Jews": according to Borchardt (1984, p. 497) sticking to gold was "understood as a kind of bulwark against Hitler". In Bulgaria and Hungary inflationary expectations had already been on an upward trajectory, and real interest rates on a downward trajectory, prior to the imposition of exchange controls: if anything, the imposition of exchange controls in Hungary may have temporarily arrested this process. In Lithuania inflationary expectations rose, and real interest rates fell, following the imposition of capital controls in October 1935. Overall, it is unclear that imposing exchange controls had the consistent positive impact on inflationary expectations that seems to have been associated with devaluation or suspension.

## FIGURE II ABOUT HERE

That impression is reinforced by Figure III, which considers those countries that first imposed exchange controls and later devalued. Once again suspension or devaluation is indicated by a vertical green dotted line, while exchange controls are indicated by the black dashed line. In the US case it is difficult to disentangle the two events since they occurred in successive months: consistent with the argument of Temin and Wigmore inflationary expectations clearly rose, and real interest rates fell, following this policy shift. Yield curve evidence confirms this finding (see Online Appendix D). Perhaps capital controls coincided with a turnaround in Chilean interest rates, and they did not interrupt declines in real interest rates, and rises in inflationary expectations, underway in the other three countries, but Chile aside there is no evidence of the systematic reversal of expectations evident in Figure I. There does seem to have been a dramatic shift in expectations in Estonia following that country's departure from gold, but in Poland, and to a lesser extent Romania, breaking the link with gold seems to have had little or no impact: perhaps the signal provided by suspension or devaluation was muted in countries that were already withdrawing from international financial markets.

#### FIGURE III ABOUT HERE

Finally, Figure IV gives the results for those countries where the timing of departure is genuinely ambiguous (Table I). Once again capital controls are indicated by black dashed lines, and candidate dates are indicated by green dotted lines. Other dates mentioned in the text, or Online Appendix C, are plotted in cyan and magenta dash-dotted lines. In Argentina the 1929 departure had no impact on expectations; the imposition of exchange controls in October 1931, and the second departure in November 1933, clearly did. In Australia both the devaluation of January 1931, and sterling's departure from gold in September 1931, were followed by a rise in inflationary expectations and a decline in the real interest rate, but it was the latter date that marked the real turning point, as in the case of New Zealand. In the Austrian case there was a major reversal of expectations in December 1931, two months after our first candidate departure date, and a second, smaller reversal in April 1933. October 1930, rather than December 1929, seems to have been the turning point in the Brazilian case. Given that our data end in 1936, it is hard to see whether October 1936 was a real turning point in Czechoslovakia, but in any event inflationary expectations rose after that date (and continued to rise in February 1934). Non-Italian scholars rarely mention July 1935, but our results suggest that this may have marked the real rupture with the gold standard in Italy.<sup>23</sup>

## FIGURE IV ABOUT HERE

In summary, the impact of leaving the gold standard depended on how countries did so. Where leaving gold involved devaluation or suspension, expected inflation rose and real interest rates fell. But where it involved capital controls, there was no systematic effect on either variable.

# 6 Cross-country comparisons

We now turn to a more systematic investigation of the links between departure from the gold standard, real interests, and economic recovery. The aim in this section is to make

<sup>&</sup>lt;sup>23</sup>In July 1935 the 40% reserve requirement regarding paper money was abolished, allowing the government to monetize a greater portion of its budget deficits. See the discussion in Online Appendix C.

cross-country comparisons that are as clean as possible, so we take a conservative approach and only compare those countries that belong to our Group A, i.e. the countries that unambiguously left the gold standard on a single clearly-defined date.

Table II reports the change in the real interest rate after each of our Group A countries left the gold standard.<sup>24</sup> The first two column give the date at which they left and the number of months subsequent to departure that real interest rates kept falling. We establish the latter using a simplified version of the famous Bry-Boschan method (see Harding and Pagan, 2002) to identify the first trough in the real interest rate subsequent to the country in question leaving gold.<sup>25</sup> Taking Belgium as an example, the algorithm identifies the first post-departure real interest rate trough as occurring in May 1936 and we conclude that the real interest rate was falling for 14 months after Belgium left the gold standard in March 1935. Subsequent columns report post-departure declines in the real interest rate, taking the average rate in the three months prior to departure as a reference point. In the Belgian case the reference point is thus the average real interest rate between December 1934 and February 1935. The table shows that real interest rates fell in Belgium by 0.6 percentage points between then and March 1935, by 7.5 percentage points within a quarter, by 10 percentage points within 6 months, and by 13.5 percentage points within a year. For Belgium there is no information on the change in the real interest rate two years out because they left the gold standard so late in the period for which we have data, but by the afore-mentioned trough in May 1936 the real interest rate had declined by 14.5 percentage points.<sup>26</sup>

#### TABLE II ABOUT HERE

In most countries the real interest rate fell for several months after leaving the gold standard, albeit with the duration and magnitude of the fall differing across countries. One quarter out it had fallen in all but four of our 14 Group A countries, the exceptions being

<sup>&</sup>lt;sup>24</sup>The following discussion omits Canada, for whom we do not have nominal interest rate data.

<sup>&</sup>lt;sup>25</sup>As a consistency check, we verified that the results of the dating procedure align with the visual evidence in Online Appendix B. For some countries it is not possible to identify the first trough because of missing data: this is true of countries which left the gold standard very late in the decade (France, the Dutch Indies, the Netherlands, and Switzerland).

<sup>&</sup>lt;sup>26</sup>For those countries for which we are unable to date the first trough, we report the change from the three months before the gold standard suspension to the end of the sample period (Dutch Indies, France, the Netherlands, and Switzerland).

British India, Denmark, Sweden, and the UK. It is striking that all four exceptions left gold right at the start, in September 1931. Eichengreen (1992, p. 292-3) notes that the early devaluers were reluctant to engage in expansionary open-market operations despite the fact that they had quit gold: sterling area money supplies remained essentially unchanged during 1932. In order to "release their golden fetters, it was necessary for policymakers to abandon not only the gold standard's institutions but also the gold standard's ethos." This monetary conservatism might help to explain sluggishly changing expectations; more speculatively, agents may have been initially uncertain about the impact of leaving gold in the first countries to attempt this.

The stacked bar plot in Figure V decomposes the change in the real interest rate in the final column of Table II into that part due to falling nominal interest rates, and that part due to rising inflationary expectations. The countries are presented chronologically in order of the date at which they left the gold standard, British India first and Switzerland last. The green striped bars indicate the contribution from changes in the nominal interest rate, positive for a rise and negative for a fall. The red filled bars show the contribution from changes in expected inflation, positive for a fall and negative for a rise.

## FIGURE V ABOUT HERE

The red filled bars dominate the green striped bars in Figure V. The evidence is thus overwhelmingly in favour of falling real interest rates being driven more by rising inflationary expectations than by falling nominal interest rates. Nominal interest rates did not fall much after countries left the gold standard, and even rose in some countries. By contrast, inflationary expectations increased everywhere, and by enough that the sum of the stacked bars is always negative: the real interest rate fell in every country after leaving the gold standard. There are only two countries for which real interest rates fell more because of falling nominal rates than because of rising inflationary expectations: South Africa and British India. Real interest rates on average fell by 8.5% in the period between the abandonment of gold and the first subsequent real interest rate trough: 7.3% of this was due to rising inflationary expectations.

Table III reports the change in real output and total trade after each of our Group A countries left the gold standard.<sup>27</sup> As can be seen, both variables rose strongly following the abandonment of gold: on average output was 6.9% higher after one quarter, 12.3% higher after six months, 6.0% higher after a year, and 21.3% higher after two years. Two years out output had risen in all countries for which we have data. Total trade also rose strongly.

## TABLE III ABOUT HERE

# 7 Causality

The previous sections concluded that leaving the gold standard by devaluing or suspending convertibility was accompanied by an increase in expected inflation, a reduction in the real interest rate, and a recovery in real activity. Whilst indicative, the results so far do not identify the causal effect of leaving, a shortcoming shared by much of the existing literature on the interwar gold standard. In this section we address causality via two different but complementary approaches: instrumental variables (IV) regressions, and the synthetic control matching methods of Abadie and Gardeazabal (2003) and Abadie et al. (2010).

# 7.1 IV regression

Did leaving the gold standard cause a fall in the real interest rate? Eichengreen and Sachs (1985) argue that a country's allegiance to the gold standard in the 1930s was heavily influenced by their experiences in the 1920s, a suggestion confirmed by Wandschneider (2008). While a country's experience in the 1920s had a direct effect on the probability of leaving the gold standard, it should have had no direct effect on what happened to the real interest rate after leaving: economic conditions in the 1920s should thus be a valid instrument in an IV regression (Eichengreen and Irwin, 2010).

We estimate IV regressions for a sample of 12 European countries (Austria, Czechoslovakia, Estonia, Italy, Poland, Romania, Belgium, Denmark, France, the Netherlands, Swe-

<sup>&</sup>lt;sup>27</sup>Missing countries in Table III are due to the lack of output data.

den, and the UK) for which we have sufficient data from the period in the 1920s before they returned to gold.<sup>28</sup> The dependent variable is the change in the average ex ante real interest rate between 1930 and 1935; the independent variable is the average gold value of the currency in 1935 relative to that in 1930, normalised to 100. As instruments, we use the change in the average inflation and central bank discount rates that occurred in the 1920s, between the year before a country returned to the gold standard and the year afterwards. The idea is that countries which saw larger disinflation/deflation and financial easing after returning to gold in 1920s would have been more reluctant to abandon gold in the 1930s.

The results are shown in Table IV. The one-step 2SLS and iterated GMM IV estimates indicate that devaluations in the exchange rate led to lower ex ante real interest rates in the sample countries, and the coefficients are larger than the OLS estimate.<sup>29</sup> A coefficient of the order of 0.15 implies that a 30% depreciation on leaving the gold standard (which is close to the average fall in the gold value of currencies that had left by 1935) lowered the ex ante real interest rate by  $0.15 \times 30 = 4.5$ , i.e. 450 basis points. This is consistent with Table II.

## TABLE IV ABOUT HERE

# 7.2 Five synthetic control matching counterfactuals

The synthetic control matching method divides countries into two groups, those in the treatment group who receive the treatment and those in a control group who do not. Each country in the treatment group is matched to a synthetic counterpart, constructed by taking a suitably weighted average of the pool of countries in the control group. The weights are chosen so that economic conditions in the synthetic counterpart reflect those in the treatment country as closely as possible in the period *before* it is treated. The behaviour of a country's

<sup>&</sup>lt;sup>28</sup>The dates on which countries returned to gold are taken from Bernanke and James (1991). The first was Sweden in April 1924, the last was Romania which completed its return to gold in February 1929.

<sup>&</sup>lt;sup>29</sup> "Cause" in an IV sense. The Hausmann Test suggests that the OLS estimates are inconsistent against 2SLS. The Sargan Test for 2SLS does not reject the null that all instruments are valid, although it is unlikely that there is conditional homoskedasticity in our cross-country panel. The J test does not reject the null that the GMM model is valid.

synthetic counterpart in the period after treatment acts as our counterfactual.<sup>30</sup>

In our case the treatment group is all the countries that had unambiguously left the gold standard by December 1931 (Australia, British India, Bulgaria, Denmark, Finland, Japan, New Zealand, Sweden and UK) and the control group is those countries that were still unambiguously on the gold standard in the middle of 1932 (Belgium, Czechoslovakia, Dutch Indies, France, Italy, Netherlands, Poland, Romania, Switzerland and US). The treatment and control groups are drawn from countries in Group A and those countries in other groups that, whilst not having one clearly-defined date on which they left the gold standard, were unambiguously either early or late leavers. The economic conditions in the treated countries that the synthetic counterparts are constructed to reproduce are population size, GDP per capita in 1930, average inflation between January 1929 and August 1931, and the behaviour of the ex ante real interest rate before the country left the gold standard. Minimising the quadratic distance from these variables defines the weights with which control countries are combined to produce the synthetic counterparts. The precise detail of how we apply the synthetic control matching method is in Online Appendix C.

The decision to restrict our analysis to countries that left the gold standard before December 1931 or after the middle of 1932 facilitates a clean dichotomy between the treatment and control groups. It puts clear blue water between the departure dates of early and late leavers, and is designed to minimise the likelihood that our estimates are contaminated by anticipatory effects that might occur if the early departure of treatment group countries raised expectations of control group countries also leaving the gold standard.<sup>32</sup> We see no

<sup>&</sup>lt;sup>30</sup>The method is similar in spirit to Choudhri and Kochin (1980), whose comparative study of European countries during the Great Depression uses Spain as a control because it did not return to the gold standard after World War I. The synthetic control matching method is more general because it allows all untreated countries to act as potential controls.

<sup>&</sup>lt;sup>31</sup>Data on population size and GDP per capita are taken from the Maddison Project Database at the Groningen Growth and Development Centre: https://www.rug.nl/ggdc/historicaldevelopment/maddison/. We obtain almost identical results using the Broadberry and Klein (2012) estimates of population size and GDP per capita that account for changes in national boundaries in Europe.

<sup>&</sup>lt;sup>32</sup>Our decision to omit countries that left the gold standard after December 1931 but before the middle of 1932 can be interpreted as a crude implementation of the "donut" regression discontinuity design advocated by Almond and Doyle (2011) and Barreca et al. (2011). They argue that observations close to the discontinuity boundary should be discounted because they may have disproportionate effects on the regression results. Our treatment and control group countries form a suitable donut, being neither too close to nor too far from the assumed discontinuity.

evidence of such effects in our control group countries, which all maintained a strong commitment to the gold standard until at least the end of 1932. In any event any anticipatory effect would likely bias our estimates downwards, in the same way as would spillover or general equilibrium effects, by understating the impact that leaving had on the treatment countries relative to their synthetic counterparts.<sup>33</sup>

The method produces satisfactory synthetic counterparts for Australia, Denmark, Finland, New Zealand and Sweden. For other countries in the treatment group, there is no weighted average of control group countries that comes close to reproducing the economic conditions that prevailed before leaving the gold standard. Table V presents the weights assigned to control countries when constructing the synthetic counterpart for real interest rates in our five countries. Reading the second column, we see that Australia's synthetic counterpart is a weighted average of Czechoslovakia, Netherlands, Poland, Romania and Switzerland. The weight on all other control group countries is negligible.

## TABLE V ABOUT HERE

The results are in Figure VI. In each case the blue solid line is for the country of interest and the red dashed line is for its synthetic counterpart. Our success in constructing appropriate synthetic counterparts is apparent in the proximity of the blue and red lines in the period before leaving the gold standard, which is marked as before with a green vertical dotted line. The proximity of the solid blue and red dashed lines is by design: we relinquished other countries in the treatment group precisely because we were unable to construct synthetic counterparts that matched the behaviour of real interest rates before leaving. Our counterfactuals begin after the green vertical line marking when the countries left the gold standard. These tell a consistent story about what would have happened to real interest rates and inflation if the five countries had not left the gold standard when they did.<sup>34</sup> Real interest rates would have remained elevated for at least 12 months and inflation would have

<sup>&</sup>lt;sup>33</sup>We also verified that our estimates are not overly influenced by observations in the periods immediately preceding a country's departure from the gold standard. Details available on request.

<sup>&</sup>lt;sup>34</sup>The economic conditions in Australia and New Zealand before they left the gold standard differed from those in the control countries to such an extent that it was not possible to construct satisfactory synthetic counterparts for anything other than real interest rates.

picked up by less than it did. Leaving the gold standard caused a fall in real interest rates and a turnaround in inflation in these countries.

#### FIGURE VI ABOUT HERE

## 8 Conclusions

Fifteen of our thirty countries unambiguously left the gold standard by devaluing or suspending convertibility on clearly defined dates. Our results confirm that in all fifteen leaving gold was associated with an increase in inflationary expectations and a decline in real interest rates. Although the timing is less clear, leaving gold also seems to have had similar effects in several other countries, including Argentina, Australia, Austria, Estonia, Italy, and the United States – the country about which the argument was first made. In contrast, leaving the gold standard by imposing exchange controls did not have a systematic impact on either variable.

Abandoning the institution that had helped to stabilize inflationary expectations in the 1920s was thus an important precursor to recovery in many countries in the 1930s. But leaving the gold standard was not the only thing that countries did during this period, and inflationary expectations may have increased for different reasons as well. In Germany, for example, Hitler's ascension to power seems to have been the crucial watershed. We hope that future research will deal more comprehensively with the causes and consequences of such shifts in expectations during the 1930s.

## References

- Abadie, A., Diamond, A. and Hainmueller, J. (2010). Synthetic Control Methods for Comparative Case Studies: Estimating the Effect of California's Tobacco Control Program.

  Journal of the American Statistical Association, 105 (490), 493–505.
- Abadie, A. and Gardeazabal, J. (2003). The Economic Costs of Conflict: A Case Study of the Basque Country. *American Economic Review*, 93(1), 113–132.
- Albers, T. N. H. (2018). The Prelude and Global Impact of the Great Depression: Evidence from a New Macroeconomic Dataset. *Explorations in Economic History*, 70 (100), 150–163.
- Almond, D. and Doyle, J. J. (2011). After Midnight: A Regression Discontinuity Design in Length of Postpartum Hospital Stays. *American Economic Journal: Economic Policy*, 3(3), 1–34.
- Bańbura, M. and Modugno, M. (2014). Maximum Likelihood Estimation Of Factor Models On Datasets With Arbitrary Pattern Of Missing Data. *Journal of Applied Econometrics*, 29(1), 133–160.
- Bańbura, M., Giannone, D. and Reichlin, L. (2010). *Nowcasting* (Working Papers ECARES No. 2010-021). Universite Libre de Bruxelles.
- Barreca, A., Guldi, M., Lindo, J. and Waddell, G. R. (2011). Saving Babies? Revisiting the Effect of Very Low Birth Weight Classification. *The Quarterly Journal of Economics*, 126(4), 2117–2123.
- Bernanke, B. S. (1995). The Macroeconomics of the Great Depression: A Comparative Approach. *Journal of Money, Credit and Banking*, 27(1), 1–28.
- Bernanke, B. S. and Carey, K. (1996). Nominal Wage Stickiness and Aggregate Supply in the Great Depression. *The Quarterly Journal of Economics*, 111(3), 853–883.
- Bernanke, B. S. and James, H. (1991). The Gold Standard, Deflation, and Financial Crisis in the Great Depression: An International Comparison. In R. G. Hubbard (Ed.), Financial markets and financial crises (pp. 33–68). University of Chicago Press.
- Binder, C. C. (2016). Estimation of Historical Inflation Expectations. *Explorations in Economic History*, 61(100), 1–31.

- Bok, B., Caratelli, D., Giannone, D., Sbordone, A. M. and Tambalotti, A. (2018). Macroe-conomic Nowcasting and Forecasting with Big Data. *Annual Review of Economics*, 10(1), 615–643.
- Borchardt, K. (1984). Could and Should Germany Have Followed Great Britain in Leaving the Gold Standard? *Journal of European Economic History*, 13(1), 471–497.
- Broadberry, S. and Klein, A. (2012). Aggregate and Per Capita GDP in Europe, 1870–2000: Continental, Regional and National Data with Changing Boundaries. *Scandinavian Economic History Review*, 60(1), 79–107.
- Brown, W. A. J. (1940). The International Gold Standard Reinterpreted, 1914-1934. New York: National Bureau of Economic Research.
- Camacho, M., Lovcha, Y. and Perez Quiros, G. (2015). Can We Use Seasonally Adjusted Variables in Dynamic Factor Models? *Studies in Nonlinear Dynamics & Econometrics*, 19(3), 377–391.
- Campa, J. M. (1990). Exchange Rates and Economic Recovery in the 1930s: An Extension to Latin America. *The Journal of Economic History*, 50(3), 677–682.
- Cecchetti, S. G. (1992). Prices during the Great Depression: Was the Deflation of 1930-1932 Really Unanticipated? *American Economic Review*, 82(1), 141–156.
- Choudhri, E. U. and Kochin, L. A. (1980). The Exchange Rate and the International Transmission of Business Cycle Disturbances: Some Evidence from the Great Depression.

  Journal of Money, Credit and Banking, 12(4), 565–574.
- Chouliarakis, G. and Gwiazdowski, T. (2016). Regime Change and Recovery in 1930s Britain (Mimeo).
- Crafts, N. (2013). Returning to Growth: Policy Lessons from History. Fiscal Studies, 34(2), 255–282.
- Daniel, V. and Steege, L. T. (2020). Inflation Expectations and the Recovery from the Great Depression in Germany. *Explorations in Economic History*, 75.
- Dominguez, K. M., Fair, R. C. and Shapiro, M. D. (1988). Forecasting the Depression: Harvard versus Yale. *American Economic Review*, 78(4), 595–612.
- Dorval, B. and Smith, G. W. (2015). Interwar Inflation, Unexpected Inflation, and Output Growth. *Journal of Money, Credit and Banking*, 47(8), 1599–1615.

- Drummond, I. M. (1981). The Floating Pound and the Sterling Area. Cambridge University Press.
- Eggertsson, G. B. (2008). Great Expectations and the End of the Depression. *American Economic Review*, 98(4), 1476–1516.
- Eichengreen, B. (1992). Golden Fetters: The Gold Standard and the Great Depression, 1919-1939. New York: Oxford University Press.
- Eichengreen, B. and Irwin, D. (2010). The Slide to Protectionism in the Great Depression: Who Succumbed and Why? *The Journal of Economic History*, 70(4), 871–897.
- Eichengreen, B. and Sachs, J. (1985). Exchange Rates and Economic Recovery in the 1930s.

  The Journal of Economic History, 45(4), 925–946.
- Eichengreen, B. and Temin, P. (2000). The Gold Standard and the Great Depression. *Contemporary European History*, 9(2), 183–207.
- Evans, M. and Wachtel, P. (1993). Were Price Changes During the Great Depression Anticipated?: Evidence from Nominal Interest Rates. *Journal of Monetary Economics*, 32(1), 3–34.
- Gerchunoff, P. and Machinea, J. L. (2015). Going through the Labyrinth: The Political Economy of Argentina's Abandonment of the Gold Standard (1929-1933). *CEPAL Review*, 117, 103–120.
- Hamilton, J. D. (1992). Was the Deflation during the Great Depression Anticipated? Evidence from the Commodity Futures Market. *American Economic Review*, 82(1), 157–178.
- Hamilton, J. D., Harris, E. S., Hatzius, J. and West, K. D. (2016). The Equilibrium Real Funds Rate: Past, Present, and Future. *IMF Economic Review*, 64(4), 660–707.
- Harding, D. and Pagan, A. (2002). Dissecting the Cycle: A Methodological Investigation.

  Journal of Monetary Economics, 49(2), 365–381.
- Jalil, A. J. and Rua, G. (2016). Inflation Expectations and Recovery in Spring 1933. *Explorations in Economic History*, 62(100), 26–50.
- Kemmerer, D. L. (1954). Statement. Hearings on the Gold Reserve Act Amendments, U.S. Senate 83rd Congress, Second Session, 293–302.

- Klug, A., Landon-Lane, J. S. and White, E. N. (2005). How Could Everyone Have Been So Wrong? Forecasting the Great Depression with the Railroads. *Explorations in Economic History*, 42(1), 27–55.
- League of Nations, Economic Intelligence Service. (1937). World Economic, Survey. Sixth Year. 1936/37. Geneva: League of Nations.
- Mishkin, F. S. (1981). The Real Interest Rate: An Empirical Investigation. *Carnegie-Rochester Conference Series on Public Policy*, 15(1), 151–200.
- Mitchener, K. J. and Wandschneider, K. (2015). Capital Controls and Recovery from the Financial Crisis of the 1930s. *Journal of International Economics*, 95(2), 188–201.
- Obstfeld, M. and Taylor, A. M. (2003). Sovereign risk, credibility and the gold standard: 1870–1913 versus 1925–31. *The Economic Journal*, 113(487), 241–275.
- Obstfeld, M. and Taylor, A. M. (2004). Global Capital Markets: Integration, Crisis, and Growth. Cambridge: Cambridge University Press.
- Officer, L. H. (2008). Gold Standard [https://eh.net/encyclopedia/gold-standard/]. In W. R. (Ed.), EH.Net Encyclopedia.
- Ritschl, A., Sarferaz, S. and Uebele, M. (2016). The U.S. Business Cycle, 1867-2006: A Dynamic Factor Approach. The Review of Economics and Statistics, 98(1), 159–172.
- Romer, C. D. (1992). What Ended the Great Depression? *The Journal of Economic History*, 52(4), 757–784.
- Romer, C. D. (2014). It Takes a Regime Shift: Recent Developments in Japanese Monetary Policy through the Lens of the Great Depression. *NBER Macroeconomics Annual*, 28(1), 383–400.
- Romer, C. D. and Romer, D. H. (2013). The Missing Transmission Mechanism in the Monetary Explanation of the Great Depression. *American Economic Review*, 103(3), 66–72.
- Saleuddin, R. and Coffman, D. (2018). Can Inflation Expectations Be Measured Using Commodity Futures Prices? *Structural Change and Economic Dynamics*, 45 (100), 37–48.
- Sargent, T. J. (1982). The Ends of Four Big Inflations. In R. Hall (Ed.), *Inflation: Causes* and *Effects* (pp. 41–98). Chicago: University of Chicago Press.

- Shibamoto, M. and Shizume, M. (2014). Exchange Rate Adjustment, Monetary Policy and Fiscal Stimulus in Japan's Escape from the Great Depression. *Explorations in Economic History*, 53(100), 1–18.
- Smith, L. (1934). The Suspension of the Gold Standard in Raw Material Exporting Countries.

  The American Economic Review, 24(3), 430–449.
- Temin, P. (1989). Lessons from the Great Depression. Cambridge, Massachusetts: MIT Press.
- Temin, P. and Wigmore, B. A. (1990). The End of One Big Deflation. *Explorations in Economic History*, 27(4), 483–502.
- Tooze, A. and Ivanov, M. (2011). Disciplining the 'Black Sheep of the Balkans': Financial Supervision and Sovereignty in Bulgaria, 1902-38. *The Economic History Review*, 64(1), 30–51.
- Voth, H.-J. (1999). Inflationary Expectations and Uncertainty during the Great Depression in Germany (mimeo).
- Wandschneider, K. (2008). The Stability of the Interwar Gold Exchange Standard: Did Politics Matter? *The Journal of Economic History*, 68(1), 151–181.
- Wolf, N. (2007). Should I Stay or Should I Go? Understanding Poland's Adherence to Gold, 1928-19361. Historical Social Research / Historische Sozialforschung, 32, 351–368.
- Wolf, N. (2008). Scylla and Charybdis. Explaining Europe's Exit from Gold, January 1928–December 1936. Explorations in Economic History, 45(4), 383–401.

	League of Nations (1937)		7)	Brown	n Kem	merer	Officer C	T Wolf	Our coding			
Country	Official suspension of gold	Exchange control	Depreciation or devaluation in relation to gold	Introduction of a new gold parity		Depa	rture	from go	ld	Group	Departure from gold	Exchange control
Argentina	Dec-29	Oct-31	Nov-29		Nov-29	1929	1929	Dec-29		D	Dec-29 & Nov-33	
Australia	Dec-29		Mar-30		Mar-30	1929	1930	Jan-30		D	Jan-31 & Sep-31	
Austria	Apr-33	Oct-31	Sep-31 & Apr-34	Apr-34	Oct-31	1931	1931	Oct-31	Sep-31	D	Oct-31 & Apr-33	
Belgium	Mar-35	Mar-35 & Apr-35	Mar-35	Mar-35		1935	1935	Mar-35		A	Mar-35	
Brazil		May-31	Dec-29	Dec-29	Dec-29	1930	1929	Dec-29		D	Dec-29 & Oct-30	
British India	Sep-31		Sep-31		Sep-31	1931	1931	Sep-31		A	Sep-31	
Bulgaria		1918				1931	1931			В	N/A	Oct-31
Canada	Oct-31		Sep-31		Sep-31	1931	1931	Jul-31		A	Sep-31	
Chile	Apr-31	Jul-31	Apr-32		Apr-32	1932	1931	Jul-31		С	Apr-32	
Czechoslovakia		Oct-31	Feb-34 & Oct-36	Feb-34 & Oct-36		1931	1931		Sep-31	D	Feb-34 & Oct-36	
Denmark	Sep-31	Nov-31	Sep-31		Sep-31	1931	1931	Sep-31		A	Sep-31	
Dutch Indies	Sep-36		Sep-36			1936	1936			A	Sep-36	
Estonia	Jun-33	Nov-31	Jun-33			1931	1931			С	Jun-33	
Finland	Oct-31		Oct-31		Oct-31	1931	1931	Oct-31		A	Oct-31	
France			Sep-36	Oct-36		1936	1936	Sep-36	Sep-36	A	Sep-36	
Germany		Jul-31				1931	1931	Jul-31	Jul-31	В	N/A	Jul-31
Hungary		Jul-31				1931	1931	Aug-31	Jul-31	В	N/A	Jul-31
Italy		May-34	Mar-34 & Oct-36	Oct-36		1934	1934	Dec-34	May-34	D	Jul-35 & Oct-36	
Japan	Dec-31	Jul-32	Dec-31		Dec-31	1931	1931	Dec-31		A	Dec-31	
Lithuania		Oct-35								В	N/A	Oct-35
Netherlands	Sep-36		Sep-36			1936	1936			A	Sep-36	
New Zealand	Sep-31		Apr-30		Apr-30	1931	1930	Apr-30		A	Sep-31	
Peru	May-32		May-32		May-32	1932	1932			A	May-32	
Poland		Apr-36				1936	1936		Apr-36	С	Oct-36	
Romania		May-32	Jul-35			1932	1932			С	Jul-35	
South Africa	Dec-32		Jan-33		Jan-33	1931	1933	Jan-33		A	Dec-32	
Sweden	Sep-31		Sep-31		Sep-31	1931	1931	Sep-31	Sep-31	A	Sep-31	
Switzerland			Sep-36	Sep-36		1936	1936			A	Sep-36	
UK	Sep-31		Sep-31		Sep-31	1931	1931			A	Sep-31	
US	Apr-33	Mar-33 & Nov-34	Apr-33	Jan-34	Apr-33	1933	1933	Apr-33		С	Apr-33	

Table I: Dates of principal measures affecting adherence to gold standard

Sources: League of Nations (1937, p. 16), Brown (1940, p. 1075), Kemmerer (1954), Officer (2008), Obstfeld and Taylor (2003), Wolf (2008). For our coding, see text.

				Cumu	ılative chan	ige in	
				real intere	st rate upo	n or after	
Country	Departure from gold standard	Time to trough (in months)	departure	one quarter	two quarters	one year	trough
Belgium	Mar-35	14	-0.6	-7.5	-10.0	-13.5	-14.5
British India	Sep-31	10	1.2	1.2	-1.8	-1.1	-3.0
Denmark	Sep-31	43	2.4	1.9	-1.0	-4.4	-12.5
Dutch Indies	Sep-36	-	-0.2	-0.9	-	-	-0.9
Finland	Oct-31	13	3.1	-1.1	-6.5	-7.5	-8.8
France	Sep-36	-	-13.7	-18.5	-	-	-18.5
Japan	Dec-31	21	0.5	-3.1	-2.7	-11.2	-16.0
Netherlands	Sep-36	-	-3.4	-7.6	-	-	-7.6
New Zealand	Sep-31	35	0.0	-1.9	-2.1	-4.2	-8.3
Peru	May-32	13	-0.6	-1.3	-1.5	-2.3	-2.7
South Africa	Dec-32	15	-0.3	-1.3	-1.8	-2.5	-3.1
Sweden	Sep-31	14	0.9	1.5	-1.2	-5.8	-9.6
Switzerland	Sep-36	-	0.4	-2.8	_	-	-2.8
UK	Sep-31	33	-1.2	1.0	5.4	1.7	-6.5
Average	-	21.1	-0.8	-2.9	-2.3	-5.1	-8.2

Table II: Change in real interest rate after leaving the gold standard

Source: see text.

			Cumul	Cumulative change in	e in			Cumula	Cumulative change in	in	
			real outp	real output upon or after	after			total trad	total trade upon or after	after	
Country	Departure from gold standard	departure	one quarter	two quarters	one year	two	departure	one quarter	two quarters	one year	two
Belgium	Mar-35	0.5	5.1	10.0	21.5		2.5	29.1	26.8	56.5	,
British India	Sep-31	1	ı	ı	1	1	-7.9	7.4	2.8	3.2	-13.5
Canada	Sep-31	4.2	-8.8	-11.8	-17.5	3.4	-7.4	-4.7	-0.1	-19.3	1.8
Denmark	Sep-31	1	ı	1	ı	ı	2.8	5.5	-12.9	-14.1	6.9
Dutch Indies	Sep-36	4.7	-1.1	1	ı	ı	7.2	56.3	ı	1	1
Finland	Oct-31	-4.4	17.6	25.3	15.4	33.0	-2.9	-42.8	-33.2	12.4	25.2
France	Sep-36	-3.1	2.0	1	ı	ı	3.4	57.6	ı	1	1
Japan	Dec-31	3.9	-2.3	-1.0	8.0	15.7	10.7	53.0	23.7	88.8	103.4
Netherlands	Sep-36	9.9	6.9	1	ı	ı	11.3	40.2	ı	1	1
New Zealand	Sep-31	1	ı	1	ı	ı	-9.0	23.9	35.1	-7.5	13.4
Peru	May-32	1	ı	1	ı	ı	-6.5	33.4	18.8	49.2	121.8
South Africa	Dec-32	1.2	9.1	25.7	10.8	31.5	-7.3	53.3	32.7	45.4	55.1
Sweden	Sep-31	28.9	19.0	39.2	7.0	38.2	4.8	16.7	-31.9	-14.3	8.0-
Switzerland	Sep-36	12.1	32.0	1	ı	ı	8.2	72.2	ı	1	1
$\overline{UK}$	Sep-31	-3.8	-3.3	-1.5	-3.3	5.7	2.0-	0.3	-13.1	-18.2	-8.4
Average	1	4.6	6.9	12.3	0.9	21.3	9.0	26.8	4.4	16.6	30.5

Table III: Changes in real output and total trade (exports plus imports) after leaving the gold standard

Source: see text.

OLS	2SLS	GMM
-12.002 ***	-19.951 **	-18.427 **
(-3.490)	(-2.539)	(-3.045)
0.074 *	0.174 *	0.152 **
(1.860)	(1.842)	(2.131)
0.240	0.239	J test: $p = 0.428$
12	12	12
	-12.002 *** (-3.490) 0.074 * (1.860) 0.240	-12.002 *** -19.951 ** (-3.490)

<sup>\*\*\*</sup>  $p \leqslant 0.01$ , \*\* 0.01 , \*<math>0.05

t-statics are in parentheses. Robust standard errors are used.

Table IV: Instrumental variables regressions

Note: The dependent variable is the change in the ex ante real interest rate (1930 to 1935). 2SLS and GMM use the change in average inflation and central bank discount rates after returning to the gold standard in 1920s as instruments for the change in exchange rate (1930 to 1935). Iterated GMM is used.

	Australia	Denmark	Finland	New Zealand	Sweden
Belgium			0.096		
Czechoslovakia	0.077		0.242	0.255	0.025
Italy			0.338	0.217	
Netherlands	0.083	0.101	0.016		0.932
Poland	0.278				
Romania	0.134	0.327	0.111	0.086	0.043
Switzerland	0.428	0.572	0.197	0.441	

Table V: Weights used to construct synthetic counterparts for real interest rates

Source: see text.

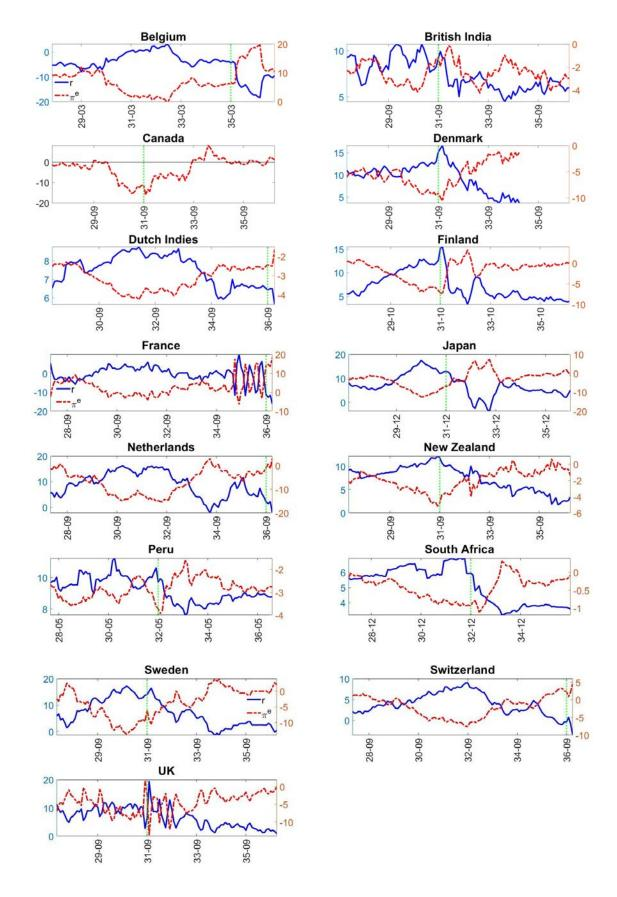
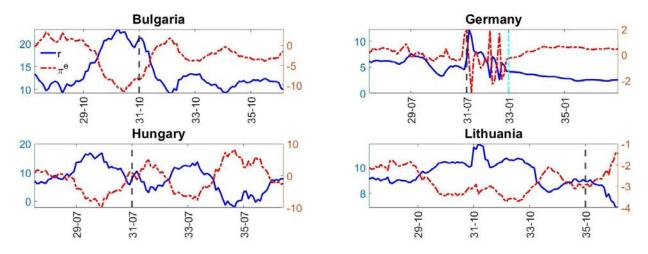


Figure I: Real interest rates (solid blue) and expected inflation (dash-dotted red), Group A



 $\label{eq:solder} \mbox{Figure II: Real interest rates (solid blue) and expected inflation (dash-dotted red), Group B \\ \mbox{\it Source: see text.}$ 

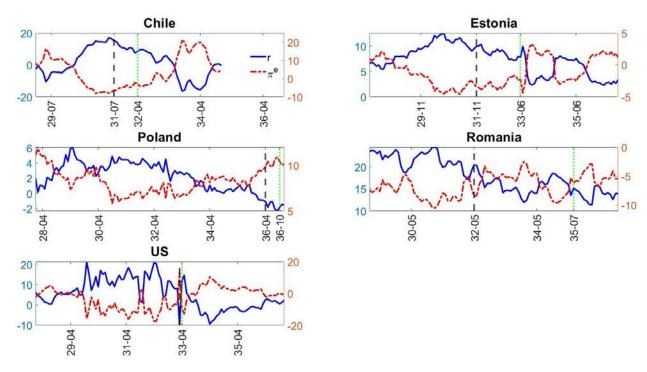


Figure III: Real interest rates (solid blue) and expected inflation (dash-dotted red), Group  $\mathcal C$ 

Source: see text.

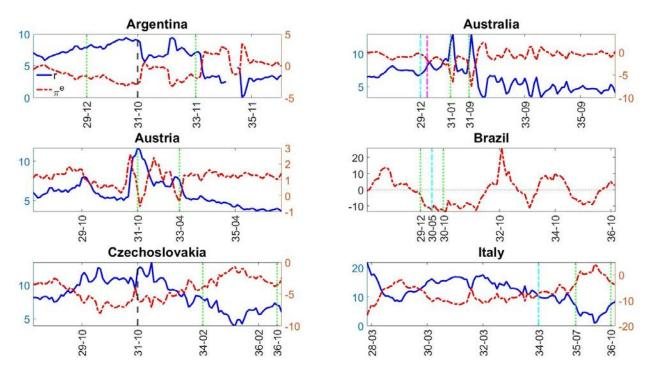


Figure IV: Real interest rates (solid blue) and expected inflation (dash-dotted red), Group D

Source: see text.

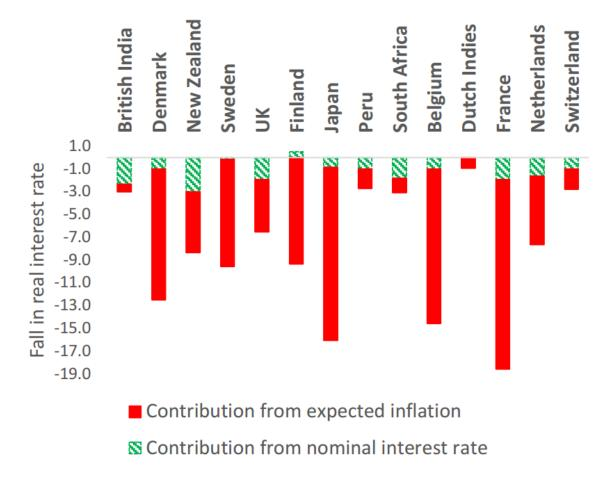


Figure V: Decomposition of fall in real interest rate after leaving the gold standard *Note*: countries are arranged left to right in order of the date they left the gold standard (British India first, Switzerland last). *Source*: see text.

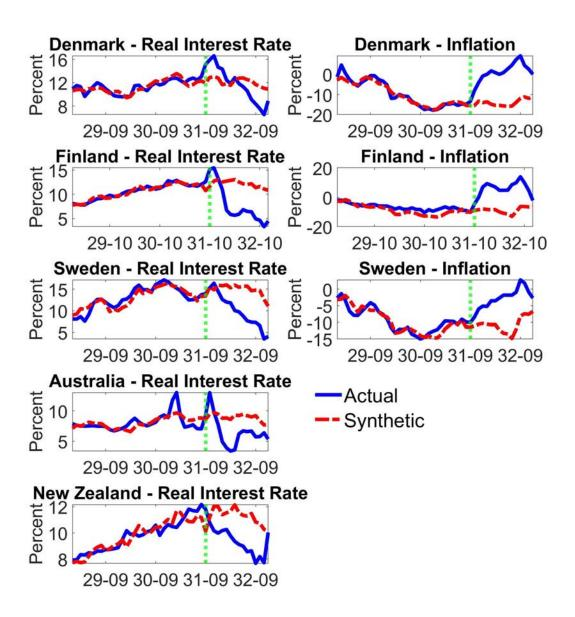


Figure VI: Actual and counterfactual (synthetic) real interest rates and inflation in five early leavers

Source: see text.

#### Online Appendices

### A Model specifications and data sources

This appendix contains model specifications and data sources for our sample countries. The data sources are labelled as follows:

Source		Editors
FRB	Federal Reserve Bulletin (FRASER)	
IA	International Abstract of Economic	Edited by J. Tinbergen (Volume 1) and
	Statistics (Two Volumes)	J.B.D. Derksen (Volume 2)
SHW	Statistisches Handbuch Der	
	Weltwirtschaft (Two Volumes)	
NBER	NBER Macrohistory Database	

The table below, which largely follows Bok et al.'s specification for the New York Fed nowcasting model, shows how variables under each category are assigned to the latent factors in our dynamic factor models:

Category	Global Factor	Real Factor	Financial Factor	Labour Factor
Housing and Construction	X	X		
International Trade	X	X		
Labour	X			X
Money, Banking, and Finance	X		X	
Prices	X			
Production	X	X		
Retail and Consumption	X	X		
Transport	X	X		

As discussed in Section 3, for countries which lack suitable labour data, we use the dynamic factor model without the labour factor block. In this case, available labour variables are assumed to be driven by the global and real factors whenever possible.

In what follows, we provide information about the model specification and the data sources as well as the sample period used for estimation of the model parameters for each country studied in the paper. We also include the release delay convention for each variable included in the model as discussed in Section 3.

# A.1 Argentina (Estimation sample 1925:01-1929:10)

Series Name	Category	Release Delay (in Month)	Source
Building Permits (in Buenos Aires)	Housing and Construction	2	SHW
Total Exports	International Trade	3	SHW
Total Imports	International Trade	3	SHW
All Banks - Advances	Money, Banking, and Finance	2	SHW
All Banks - Balances of Receivables and Liabilities vis-a-vis Foreign Countries	Money, Banking, and Finance	2	SHW
All Banks - Deposits	Money, Banking, and Finance	2	SHW
All Banks - Bills of Exchange	Money, Banking, and Finance	2	SHW
All Banks - Savings	Money, Banking, and Finance	2	SHW
All Banks - Securities	Money, Banking, and Finance	2	SHW
Banco de la Nacion - Bills of Exchange and Advances	Money, Banking, and Finance	2	SHW
Banco de la Nacion - Deposits	Money, Banking, and Finance	2	SHW
Notes in Circulation	Money, Banking, and Finance	2	SHW
Gold Stock	Money, Banking, and Finance	2	SHW
Clearings	Money, Banking, and Finance	2	SHW
Gold Value of the Currency	Money, Banking, and Finance	0	SHW
Bank Discount Rate of Banco de la Nacion (Promissory Notes)	Money, Banking, and Finance	0	SHW
Stock Exchange - Share Turnover	Money, Banking, and Finance	2	SHW
Stock Exchange - Turnover of Fixed-income Securities	Money, Banking, and Finance	2	SHW
Bankruptcies	Money, Banking, and Finance	2	SHW
Wholesale Price Index - Total	Prices	2	SHW
Wholesale Price Index - Agricultural and Forestry Products	Prices	2	SHW
Wholesale Price Index - Non-agricultural Products	Prices	2	SHW
Wholesale Price Index - Skins	Prices	2	SHW
Wholesale Price Index - Wool	Prices	2	SHW
Wholesale Price Index - Meat	Prices	2	SHW
Cattle Slaughtering	Production	3	SHW
Turnover of Land Sales (in Buenos Aires)	Retail and Consumption	2	SHW
Turnover in Department Stores (in Buenos Aires)	Retail and Consumption	2	SHW
Railways - Freights Carried	Transport	2	SHW

# A.2 Australia (Estimation sample 1925:01-1929:10)

Series Name	Category	Release Delay (in Month)	Source
Construction Activity in Sydney (Without City) - Approved Buildings	Housing and Construction	2	SHW
Total Exports	International Trade	3	SHW
Total Imports	International Trade	3	SHW
Unemployed Union Members - Number	Labour	3	SHW
Unemployed Union Members - Percent	Labour	3	SHW
Weekly Average Wages (in 12 Industries)	Labour	2	SHW
Commonwealth Bank of Australia - Notes in Circulation	Money, Banking, and Finance	2	SHW
Commonwealth Bank of Australia - Gold	Money, Banking, and Finance	2	SHW
Commonwealth Bank of Australia - Discount Rate	Money, Banking, and Finance	0	SHW
Gold Value of the Currency	Money, Banking, and Finance	0	SHW
Clearings	Money, Banking, and Finance	2	SHW
Cost of Living - Total	Prices	2	SHW
Wholesale Price Index - Total	Prices	2	SHW
Wholesale Price Index - Agricultural Products	Prices	2	SHW
Wholesale Price Index - Dairy Products	Prices	2	SHW
Wholesale Price Index - Meat	Prices	2	SHW
Wholesale Price Index - Wool	Prices	2	SHW
Butter Production	Production	3	SHW
Observable Wheat Stocks	Production	3	SHW
Maritime Shipping - Inbound Traffic	Transport	2	SHW
State Railways - Freights Carried	Transport	2	SHW

# A.3 Austria (Estimation sample 1919:01-1928:10)

Series Name	Category	Release Delay (in Month)	Source
Total Exports	International Trade	3	SHW
Total Imports	International Trade	3	SHW
Unemployed - Registered	Labour	3	SHW
Number of Unemployed Relieved - Austria	Labour	3	IA
Labour Exchange - Vacancies Filled	Labour	3	IA
Austrian National Bank - Notes in	Money, Banking, and Finance	2	IA
Circulation and Demand Deposits			
Austrian National Bank - Foreign Exchange	Money, Banking, and Finance	2	IA
Austrian National Bank - Gold	Money, Banking, and Finance	2	SHW
Gold Value of the Currency	Money, Banking, and Finance	0	SHW
Austrian National Bank - Official Discount	Money, Banking, and Finance	0	IA
Rate			
Monthly Money Rate	Money, Banking, and Finance	0	SHW
Stock Exchange - Stock Prices	Money, Banking, and Finance	0	SHW

Stock Exchange - Total Value of Turnover	Money, Banking, and Finance	2	IA
Payment Difficulties - Initiated	Money, Banking, and Finance	2	SHW
Compensation Procedures			
Payment Difficulties - Opened Bankruptcies	Money, Banking, and Finance	2	SHW
Cost of Living - Total (Vienna)	Prices	2	SHW
Retail Prices - Total	Prices	2	SHW
Wholesale Price Index - Total	Prices	2	IA
Wholesale Price Index - Food	Prices	2	IA
Wholesale Price Index - Industrial Goods	Prices	2	IA
Order Backlog - Cotton-spinning Mills	Retail and Consumption	2	SHW
Order Backlog - Iron Industry	Retail and Consumption	2	SHW
Turnovers - Production Goods	Retail and Consumption	2	SHW
Turnovers - Consumption Goods	Retail and Consumption	2	SHW
Index of General Business	Production	3	SHW
Production - Crude Steel	Production	3	NAI
Production - Electricity	Production	3	SHW
Production - Coal	Production	3	IA
Railways - Freight Car Provision	Transport	2	SHW

# A.4 Belgium (Estimation sample 1919:01-1928:10)

Series Name	Category	Release Delay (in Month)	Source
Exports Value	International Trade	3	IA
Imports Value	International Trade	3	IA
Wholly Unemployed	Labour	3	IA
Unemployment on Part Time	Labour	3	IA
Days Lost by Insured Workers	Labour	3	IA
Proportion of Applicants to Vacancies	Labour	3	IA
Gold Value of the Currency	Money, Banking, and Finance	0	SHW
CGER Savings	Money, Banking, and Finance	2	SHW
National Bank of Belgium - Discount Rate	Money, Banking, and Finance	0	SHW
Call Money Rate	Money, Banking, and Finance	0	SHW
Private Discount Rate (Commercial Paper)	Money, Banking, and Finance	0	IA
Issues - Shares of Belgian Stock Companies	Money, Banking, and Finance	2	SHW
National Bank of Belgium - Advances to the State	Money, Banking, and Finance	2	SHW
National Bank of Belgium - Notes in Circulation	Money, Banking, and Finance	2	IA
National Bank of Belgium - Gold	Money, Banking, and Finance	2	IA
Mortgages Registered	Money, Banking, and Finance	2	IA
Postal Cheques Total Turnover	Money, Banking, and Finance	2	IA
Stock Exchange - Share Prices	Money, Banking, and Finance	0	SHW
Bankruptcies	Money, Banking, and Finance	2	SHW
Unpaid Bills of Exchange	Money, Banking, and Finance	2	SHW
Cost of Living - Total	Prices	2	IA
Cost of Living - Food	Prices	2	SHW
Wholesale Price Index - Total	Prices	2	IA

Retail Prices - Total	Prices	2	IA
Sensitive Goods Price Index	Prices	2	SHW
Tax Receipts Total	Retail and Consumption	2	IA
Production - Total	Production	3	SHW
Railways - Freights Carried	Transport	2	SHW

### A.5 Brazil (Estimation sample 1925:01-1929:10)

Series Name	Category	Release Delay (in Month)	Source
Total Exports	International Trade	3	SHW
Total Imports	International Trade	3	SHW
Banco do Brasil - Advances	Money, Banking, and Finance	2	SHW
Banco do Brasil - Deposits	Money, Banking, and Finance	2	SHW
Banco do Brasil - Bills of Exchange	Money, Banking, and Finance	2	SHW
Banco do Brasil - Foreign Exchange	Money, Banking, and Finance	2	SHW
Banco do Brasil - Stabilization Fund	Money, Banking, and Finance	2	SHW
Gold Value of the Currency	Money, Banking, and Finance	0	SHW
Notes in Circulation	Money, Banking, and Finance	2	SHW
Wholesale Price Index - Coffee (in New	Prices	2	SHW
York)			

# A.6 British India (Estimation sample 1925:01-1929:10)

Series Name	Category	Release Delay	Source
	<u> </u>	(in Month)	
Total Exports	International Trade	3	SHW
Total Imports	International Trade	3	SHW
Gold Value of the Currency	Money, Banking, and Finance	0	SHW
Bonds of British Government, Colonies,	Money, Banking, and Finance	2	SHW
Etc.			
Gold Stock	Money, Banking, and Finance	2	SHW
Notes in Circulation	Money, Banking, and Finance	2	SHW
Central Bank of India - Discount Rate	Money, Banking, and Finance	0	SHW
Issues - Securities	Money, Banking, and Finance	2	SHW
Stock Exchange - Value of Five Indian	Money, Banking, and Finance	0	SHW
Railway Bonds (in London)			
Cost of Living - Total (in Bombay)	Prices	2	SHW
Cost of Living - Clothing (in Bombay)	Prices	2	SHW
Cost of Living - Food (in Bombay)	Prices	2	SHW
Wholesale Price Index - Total (in Bombay)	Prices	2	SHW
Production - Cotton Fabrics	Production	3	SHW
Production - Cotton Yarn	Production	3	SHW
Sea Freight Index	Transport	2	SHW

# A.7 Bulgaria (Estimation Sample: 1925:01-1929:10)

Series Name	Category	Release Delay (in Month)	Source
Total Exports	International Trade	3	SHW
Total Imports	International Trade	3	SHW
Employed Workers and Employees	Labour	3	SHW
Bulgarian National Bank - Notes in Circulation	Money, Banking, and Finance	2	SHW
Bulgarian National Bank - Bills of Exchange and Advances	Money, Banking, and Finance	2	SHW
Bulgarian National Bank - Deposits	Money, Banking, and Finance	2	SHW
Bulgarian National Bank - Foreign Exchange	Money, Banking, and Finance	2	SHW
Bulgarian National Bank - Gold	Money, Banking, and Finance	2	SHW
Average Market Discount Rate	Money, Banking, and Finance	0	SHW
Gold Value of the Currency	Money, Banking, and Finance	0	SHW
Clearings	Money, Banking, and Finance	2	SHW
Protested Bills of Exchange	Money, Banking, and Finance	2	SHW
Cost of Living - Total	Prices	2	SHW
Wholesale Price Index - Total	Prices	2	SHW
Wholesale Price Index - Corn	Prices	2	SHW
Wholesale Price Index - Wheat	Prices	2	SHW
Production - Coal	Production	3	SHW
Shipping - Inbound	Transport	2	SHW

# A.8 Canada (Estimation Sample: 1919:01-1928:10)

Series Name	Category	Release Delay (in Month)	Source
Construction Contracts Awarded	Housing and Construction	2	IA
Building Permits	Housing and Construction	2	IA
Production - Construction Industry	Housing and Construction	2	SHW
Total Exports	International Trade	3	IA
Total Imports	International Trade	3	IA
Index of Employment	Labour	3	IA
Unemployment in Trade Unions	Labour	3	IA
Employment - Applications	Labour	3	IA
Employment - Placements	Labour	3	IA
Employment - Vacancies	Labour	3	IA
Strikes - Days Lost	Labour	3	IA
Strikes - Disputes in Existence	Labour	3	IA
Strikes - Number of Employees	Labour	3	IA
Bank Debits	Money, Banking, and Finance	2	IA
Chartered Banks - Commercial Loans	Money, Banking, and Finance	2	IA
Chartered Banks - Call Loans - Canada	Money, Banking, and Finance	2	IA

Chartered Banks - Call Loans - Elsewhere	Money, Banking, and Finance	2	IA
Chartered Banks - Short-term Deposits	Money, Banking, and Finance	2	IA
Chartered Banks - Long-term Deposits	Money, Banking, and Finance	2	IA
Chartered Banks - Total Securities	Money, Banking, and Finance	2	IA
Gold Value of the Currency	Money, Banking, and Finance	0	SHW
Clearings	Money, Banking, and Finance	2	SHW
Notes in Circulation	Money, Banking, and Finance	2	SHW
Stock Exchange - Number of Shares Sold	Money, Banking, and Finance	2	IA
Stock Exchange - Share Prices - Common	Money, Banking, and Finance	0	IA
Stocks			
Stock Exchange - Share Prices - Preferred Stocks	Money, Banking, and Finance	0	IA
Stock Exchange - Share Prices - Banking	Money, Banking, and Finance	0	IA
Stock Exchange - Share Prices - Industrial	Money, Banking, and Finance	0	IA
Stock Exchange - Share Prices - Mining	Money, Banking, and Finance	0	SHW
Stock Exchange - Share Prices - Iron and Steel	Money, Banking, and Finance	0	IA
Stock Exchange - Share Prices - Utilities	Money, Banking, and Finance	0	IA
Stock Exchange - Share Turnover	Money, Banking, and Finance	2	SHW
Bankruptcies - Number	Money, Banking, and Finance	2	IA
Bankruptcies - Liabilities	Money, Banking, and Finance	2	IA
Retail Cost Per Week of Family Budget -	Prices	2	IA
Cost of Living			
Wholesale Price Index - Total	Prices	2	IA
Wholesale Price Index - Raw Materials	Prices	2	IA
Wholesale Price Index - Finished Goods	Prices	2	IA
Wholesale Price Index - Non-ferrous Metals	Prices	2	IA
Wholesale Price Index - Food and Tobacco	Prices	2	IA
Sales of Agricultural Products - Cattle	Retail and Consumption	2	SHW
Sales of Agricultural Products - Grain	Retail and Consumption	2	SHW
Production - Total	Production	3	SHW
Production - Steel Ingots and Castings	Production	3	IA
Production - Newsprint	Production	3	IA
Production - Pig Iron	Production	3	IA
Production - Coal	Production	3	IA
Railways - Car Loadings	Transport	2	IA
Railways - Freight Ton Miles	Transport	2	IA
Railways - Operating Revenues	Transport	2	IA

# A.9 Chile (Estimation Sample: 1925:01-1929:10)

Series Name	Category	Release Delay (in Month)	Source
Construction Activity - Building Permits	Housing and Construction	2	SHW
Total Exports	International Trade	3	SHW
Total Imports	International Trade	3	SHW
Employed Workers in Copper Mining	Labour	3	SHW
Average Daily Wage	Labour	2	SHW

Central Bank - Credit Abroad	Money, Banking, and Finance	2	SHW
Central Bank - Notes in Circulation	Money, Banking, and Finance	2	SHW
Central Bank - Deposits	Money, Banking, and Finance	2	SHW
Central Bank - Gold	Money, Banking, and Finance	2	SHW
Central Bank - Rediscounts of Credit Banks	Money, Banking, and Finance	2	SHW
Central Bank - Discount Rate	Money, Banking, and Finance	0	SHW
Credit Banks - Bills of Exchange and	Money, Banking, and Finance	2	SHW
Advances			
Credit Banks - Deposits	Money, Banking, and Finance	2	SHW
Gold Value of the Currency	Money, Banking, and Finance	0	SHW
Stock Exchange - Mortgage Pfandbriefe	Money, Banking, and Finance	0	SHW
Rate			
Stock Exchange - Share Prices	Money, Banking, and Finance	0	SHW
Protested Bills of Exchange	Money, Banking, and Finance	2	SHW
Wholesale Price Index - Copper,	Prices	2	SHW
Electrolytes (in New York)			
Production - Copper	Production	3	SHW
Department Store Sales (in Santiago)	Retail and Consumption	2	SHW
Maritime Shipping	Transport	2	SHW
Railways - Freights Carried	Transport	2	SHW

# A.10 Czechoslovakia (Estimation Sample: 1919:01-1928:10)

Series Name	Category	Release Delay (in Month)	Source
Total Exports	International Trade	3	IA
Total Imports	International Trade	3	IA
Average Hourly Wage Rates of Industry	Labour	2	SHW
Unemployed Jobseekers	Labour	3	SHW
Czechoslovak National Bank - Notes in Circulation	Money, Banking, and Finance	2	SHW
Czechoslovak National Bank - Deposits	Money, Banking, and Finance	2	SHW
Czechoslovak National Bank - Gold	Money, Banking, and Finance	2	SHW
Czechoslovak National Bank - Official Discount Rate	Money, Banking, and Finance	0	IA
Market Discount Rate	Money, Banking, and Finance	0	SHW
Clearings	Money, Banking, and Finance	2	SHW
Giro Turnover	Money, Banking, and Finance	2	SHW
Turnover of the Postal Savings Bank	Money, Banking, and Finance	2	IA + SHW
Stock Exchange - Bond Prices	Money, Banking, and Finance	0	SHW
Stock Exchange - Share Prices - Industrial and Transportation	Money, Banking, and Finance	0	SHW
Liquidations	Money, Banking, and Finance	2	IA
Bankruptcies	Money, Banking, and Finance	2	IA
Wholesale Price Index - Total	Prices	2	IA
Wholesale Price Index - Food and Fodder	Prices	2	IA
Wholesale Price Index - Industrial Goods	Prices	2	IA

Production - Total	Production	3	SHW
Production - Coke	Production	3	SHW
Railways - Car Loadings in International	Transport	2	IA
Traffic			

# A.11 Denmark (Estimation Sample: 1925:01-1929:10)

Series Name	Category	Release Delay (in Month)	Source
Total Exports	International Trade	3	SHW
Total Imports	International Trade	3	SHW
Hourly Earnings of Workers	Labour	3	SHW
Unemployed Union Members - Number	Labour	3	SHW
Unemployed Union Members - Percent	Labour	3	SHW
Central Bank of Denmark - Notes in Circulation	Money, Banking, and Finance	2	SHW
Central Bank of Denmark - Bills of Exchange and Advances	Money, Banking, and Finance	2	SHW
Central Bank of Denmark - Gold	Money, Banking, and Finance	2	SHW
Central Bank of Denmark - Discount Rate	Money, Banking, and Finance	0	SHW
Credit Banks - Advances	Money, Banking, and Finance	2	SHW
Credit Banks - Bills of Exchange	Money, Banking, and Finance	2	SHW
Gold Value of the Currency	Money, Banking, and Finance	0	SHW
Clearings	Money, Banking, and Finance	2	SHW
Stock Exchange - Bond Prices	Money, Banking, and Finance	0	SHW
Stock Exchange - Share Prices	Money, Banking, and Finance	0	SHW
Total Foreclosures	Money, Banking, and Finance	2	SHW
Agriculture Foreclosures	Money, Banking, and Finance	2	SHW
Cost of Living - Total	Prices	2	SHW
Cost of Living - Clothing	Prices	2	SHW
Cost of Living - Food	Prices	2	SHW
Wholesale Price Index - Total	Prices	2	SHW
Wholesale Price Index - Import Goods	Prices	2	SHW
Wholesale Price Index - Animal Feed	Prices	2	SHW
Wholesale Price Index - Fertilizer	Prices	2	SHW
Wholesale Price Index - Butter	Prices	2	SHW
Wholesale Price Index - Heifers and Oxen	Prices	2	SHW
Pig Slaughtering	Production	3	SHW
Sea Freight Rate	Transport	2	SHW

### A.12 Dutch Indies (Estimation Sample: 1925:01-1929:10)

Series Name	Category	Release Delay (in Month)	Source
Total Exports	International Trade	3	SHW
Total Imports	International Trade	3	SHW

Java Bank - Notes in Circulation	Money, Banking, and Finance	2	SHW
Java Bank - Bills of Exchange and	Money, Banking, and Finance	2	SHW
Advances			
Java Bank - Deposits	Money, Banking, and Finance	2	SHW
Java Bank - Foreign Exchange	Money, Banking, and Finance	2	SHW
Java Bank - Gold	Money, Banking, and Finance	2	SHW
Java Bank - Discount Rate	Money, Banking, and Finance	0	SHW
Mortgage Institutions - Loans	Money, Banking, and Finance	2	SHW
Mortgage Institutions - Repayments	Money, Banking, and Finance	2	SHW
Clearings	Money, Banking, and Finance	2	SHW
Post Office Savings - Payments	Money, Banking, and Finance	2	SHW
Post Office Savings - Proceeds	Money, Banking, and Finance	2	SHW
Stock Exchange - Share Prices	Money, Banking, and Finance	0	SHW
Cost of Living - Total	Prices	2	SHW
Cost of Living - Food for Non-Europeans	Prices	2	SHW
Wholesale Price Index - Total	Prices	2	SHW
Wholesale Price Index - Export Goods	Prices	2	SHW
Wholesale Price Index - Import Goods	Prices	2	SHW
Production - Hard Coal	Production	3	SHW
Shipping - With Europe	Transport	2	SHW
Shipping - With US	Transport	2	SHW
Railways - Freight Revenue	Transport	2	SHW

# A.13 Estonia (Estimation Sample: 1925:01-1929:10)

Series Name	Category	Release Delay (in Month)	Source
Total Exports	International Trade	3	SHW
Total Exports	International Trade	3	SHW
Employed Workers	Labour	3	SHW
Unemployed	Labour	3	SHW
Bank of Estonia - Notes in Circulation	Money, Banking, and Finance	2	SHW
Bank of Estonia - Bills of Exchange and	Money, Banking, and Finance	2	SHW
Advances			
Bank of Estonia - Gold	Money, Banking, and Finance	2	SHW
Bank of Estonia - Discount Rate	Money, Banking, and Finance	0	SHW
Gold Value of the Currency	Money, Banking, and Finance	0	SHW
Cost of Living - Total (in Tallinn)	Prices	2	SHW
Cost of Living - Food (in Tallinn)	Prices	2	SHW
Wholesale Price Index - Total	Prices	2	SHW
Wholesale Price Index - Export Goods	Prices	2	SHW
Wholesale Price Index - Import Goods	Prices	2	SHW
Production - Oil Shale	Production	3	SHW
Railways - Freights Carried	Transport	2	SHW

# A.14 Finland (Estimation Sample: 1925:01-1929:10)

Series Name	Category	Release Delay (in Month)	Source
Total Exports	International Trade	3	SHW
Total Imports	International Trade	3	SHW
Unemployed - Partial Disclosure	Labour	3	SHW
Bank of Finland - Notes in Circulation	Money, Banking, and Finance	2	SHW
Bank of Finland - Bills of Exchange and Advances	Money, Banking, and Finance	2	SHW
Bank of Finland - Discount Rate	Money, Banking, and Finance	0	SHW
Credit Banks - Bills of Exchange and Advances	Money, Banking, and Finance	2	SHW
Gold Value of the Currency	Money, Banking, and Finance	0	SHW
Clearings	Money, Banking, and Finance	2	SHW
Stock Exchange - Share Prices (in Helsinki)	Money, Banking, and Finance	0	SHW
Stock Exchange - Share Turnover (in Helsinki)	Money, Banking, and Finance	2	SHW
Bankruptcies - Total	Money, Banking, and Finance	2	SHW
Protested Bills of Exchange - Value	Money, Banking, and Finance	2	SHW
Cost of Living - Total	Prices	2	SHW
Cost of Living - Food	Prices	2	SHW
Cost of Living - Clothing	Prices	2	SHW
Wholesale Price Index - Total	Prices	2	SHW
Wholesale Price Index - Export Goods	Prices	2	SHW
Wholesale Price Index - Import Goods	Prices	2	SHW
Production - Export Industries	Production	3	SHW
Wholesale Turnover	Retail and Consumption	2	SHW
Maritime Shipping	Transport	2	SHW
State Railways - Freights Carried	Transport	2	SHW

### A.15 France (Estimation Sample: 1919:01-1928:10)

Series Name	Category	Release Delay (in Month)	Source
Activity in Building Construction	Housing and Construction	2	IA
Total Exports (Quantity)	International Trade	3	IA
Total Exports (Value)	International Trade	3	IA
Total Imports (Quantity)	International Trade	3	IA
Total Imports (Value)	International Trade	3	IA
Unemployed on Benefits	Labour	3	SHW
Coefficient of Placement Index	Labour	3	NBER
Unsettled Job Applications	Labour	3	SHW
Bank of France - Advances to the State	Money, Banking, and Finance	2	SHW
Bank of France - Gold and Silver Cash and	Money, Banking, and Finance	2	IA
Bullion			
Bank of France - Notes in Circulation	Money, Banking, and Finance	2	IA
Bank of France - Discounts	Money, Banking, and Finance	2	IA

Commercial Banks - Advances Commercial Banks - Credits Commercial Banks - Credits Commercial Banks - Credits Abanking Institutions Deposits Abanking Institutions Abanki	Commercial Banks - Acceptances	Money, Banking, and Finance	2	SHW
Commercial Banks - Credits Commercial Banks - Cash Money, Banking, and Finance 2 SHW Money, Banking, and Finance 2 IA Commercial Banks - Bills of Exchange Discounted Deposits of Private Banks at Caisse des Deposts Gold Price of 1000 Francs (at the Paris Exchange) Bank of France - Official Discount Rate Private Discount Rate Private Discount Rate Money, Banking, and Finance Money, Banking, and Finance Deposits of Private Banks at Caisse des Deposts Gold Price of 1000 Francs (at the Paris Exchange) Bank of France - Official Discount Rate Private Discount Rate Money, Banking, and Finance Money, Banking, and Finance O IA Collateral Loan Rate Returns of Paris Bankers Clearing House Bankruptcies Money, Banking, and Finance O IA  Money, Banking, and Finance O IA  Money, Banking, and Finance O IA  Money, Banking, and Finance O IA  Money, Banking, and Finance O IA  Money, Banking, and Finance O IA  Money, Banking, and Finance O IA  Money, Banking, and Finance O IA  Money, Banking, and Finance O IA  Money, Banking, and Finance O IA  Money, Banking, and Finance O IA  Money, Banking, and Finance O IA  Money, Banking, and Finance O IA  Money, Banking, and Finance O IA  Money, Banking, and Finance O IA  Money, Banking, and Finance O IA  Money, Banking, and Finance O IA  Money, Banking, and Finance O IA  Money, Ba				1
Commercial Banks - Cash 4 Banking Institutions Deposits (A Banking				
A Banking Institutions Deposits   Money, Banking, and Finance   Discounted   Discounted   Discounted   Deposits of Private Banks at Caisse des Depots   Money, Banking, and Finance   Deposits of Private Banks at Caisse des Depots   Money, Banking, and Finance   Deposits of Private Banks at Caisse des Depots   Money, Banking, and Finance   Deposits of Private Private Private Private Discount Rate   Money, Banking, and Finance   Deposits of Private Discount Rate   Money, Banking, and Finance   Deposits of Private Discount Rate   Money, Banking, and Finance   Deposits of Deposits of Private Prime Paper Rate   Money, Banking, and Finance   Deposits of Deposits of Deposits of Private Private Prime Paper Rate   Money, Banking, and Finance   Deposits of Depo				1
Commercial Banks - Bills of Exchange Discounted Deposits of Private Banks at Caisse des Depots Gold Price of 1000 Francs (at the Paris Exchange) Bank of France - Official Discount Rate Private Discount Rate Private Discount Rate Private Discount Rate Money, Banking, and Finance  I A Money, Banking, and Finance  Money, Banking, and Finance  Money, Banking, and Finance  Money, Banking, and Finance  I A Money, Banking, and Finance  I A Money, Banking, and Finance  Money, Banking, and Finance  I A Money, Banking, and Finance I A Money, Banking, and Finance I A Money, Banking, and Finance I A Money, Banking, and Finance I A Money, Banking, and Finance I A Money, Banking, and Finance I A Money, Banking, and Finance I A Money, Banking, and Finance I A Money, Banking, and Finance I A Money, Banking, and Finance I A I A Money, Banking, and Finance I A Money, Banking, and Finance I A I A I A Money, Banking, and Finance I A I A I A I A I A I A I A I A I A		0,		
Discounted Deposits of Private Banks at Caisse des Depots Gold Price of 1000 Francs (at the Paris Exchange)  Bank of France - Official Discount Rate Private Discount Rate Private Discount Rate Private Prime Paper Rate Collateral Loan Rate Bankruptcies Bankruptcies Stock Exchange - Price of Banking Stocks (4 Commercial Banks) Stock Exchange - Price of Variable Dividend Stocks (300 Domestic) Stock Exchange - Price of Metallurgical Stocks (13 Companies) Taxable Exchange operations Capital Issuances - Variable Dividend Existing Capital Issuances - Variable Dividend New Cost of Living (Paris) Wholesale Price Index - Total Wholesale Price Index - Food Wholesale Price Index - Food Wholesale Price Index - Industrial Materials Receipts of Post Telegraphs and Telephones Orders - Cotton Spinning Vield of Entertainment Tax (Paris) Vield of Entertainment Tax (Paris) Production - Total Production - Steel America Sanking, and Finance Noney, Banking, and Finance Money, Banking, and Finance Money, Banking, and Finance  University of the Money, Banking, and Finance University of th	-			1
Depots   Gold Price of 1000 Francs (at the Paris Exchange)	Discounted			
Exchange) Bank of France - Official Discount Rate Private Discount Rate Private Discount Rate Private Discount Rate Money, Banking, and Finance O IA Collateral Loan Rate Money, Banking, and Finance O IA Returns of Paris Bankers Clearing House Bankruptcies Bankruptcies Money, Banking, and Finance Bankruptcies Money, Banking, and Finance Bankruptcies Money, Banking, and Finance O IA Stocks (13 Companies)  Taxable Exchange Operations Money, Banking, and Finance Capital Issuances - Variable Dividend Existing Capital Issuances - Variable Dividend Existing Capital Issuances - Variable Dividend Existing Capital Issuances - Variable Dividend New Cost of Living (Paris) Prices Dividend Stocks O Money, Banking, and Finance I IA Money, Banking, and Finance I IA Money, Banking, and Finance I IA II I		Money, Banking, and Finance	2	IA
Bank of France - Official Discount Rate Private Discount Rate Private Prime Paper Rate Collateral Loan Rate Money, Banking, and Finance Ollateral Loan Rate Money, Banking, and Finance Money, Banking, and Finance Ollateral Loan Rate Returns of Paris Bankers Clearing House Bankruptcies Stock Exchange - Price of Banking Stocks (4 Commercial Banks) Stock Exchange - Price of Variable Dividend Stocks (300 Domestic) Stock Exchange - Price of Metallurgical Stocks (13 Companies) Taxable Exchange Operations Money, Banking, and Finance Stocks (13 Companies)  Taxable Exchange Operations Capital Issuances - Variable Dividend Existing Capital Issuances - Variable Dividend New Cost of Living (Paris) Wholesale Price Index - Total Wholesale Price Index - Food Wholesale Price Index - Industrial Materials Receipts of Post Telegraphs and Telephones Orders - Cotton Weaving (Pieces Per Loom) Yield of Entertainment Tax (Paris) Retail and Consumption Production - Total Production - Total Production - Pig Iron Production Production - Steel Pricas Ixansport Pricas Ixansport Pricas Ixansport Pricas Ixansport Pricas Ixansport		Money, Banking, and Finance	0	IA
Private Discount Rate Private Prime Paper Rate Collateral Loan Rate Returns of Paris Bankers Clearing House Bankruptcies Money, Banking, and Finance Money, Banking, and Finance Money, Banking, and Finance Money, Banking, and Finance Bankruptcies Money, Banking, and Finance Money, Banking, and Finance Money, Banking, and Finance Money, Banking, and Finance Stock Exchange - Price of Banking Stocks (4 Commercial Banks) Stock Exchange - Price of Variable Dividend Stocks (300 Domestic) Stock Exchange - Price of Metallurgical Stocks (13 Companies) Taxable Exchange Operations Money, Banking, and Finance Money, Banking, and Finance Stock In Companies Money, Banking, and Finance Money, Banking, and Finance Taxable Exchange Operations Money, Banking, and Finance Money, Banking, and Finance Taxable Exchange Operations Taxable Exchange Operat	9 /	Money, Banking, and Finance	0	IA
Private Prime Paper Rate Collateral Loan Rate Returns of Paris Bankers Clearing House Bankruptcies Stock Exchange - Price of Banking Stocks (4 Commercial Banks) Stock Exchange - Price of Variable Dividend Stocks (300 Domestic) Stock Exchange - Price of Metallurgical Stocks (13 Companies) Taxable Exchange Operations Capital Issuances - Variable Dividend New Cost of Living (Paris) Retail Price (Paris) Wholesale Price Index - Total Wholesale Price Index - Food Wholesale Price Index - Food Wholesale Price Index - Industrial Materials Receipts of Post Telegraphs and Telephones Orders - Cotton Spinning Orders - Cotton Weaving (Pieces Per Loom) Vield of Entertainment Tax (Paris) Retail and Consumption Production - Total Production - Osal Production - Steel Railways - Weekly Receipts  Money, Banking, and Finance Money, Banking, and Finance Money, Banking, and Finance  Money, Banking, and Finance  Usaming, and Finance  Money, Banking, and				
Collateral Loan Rate Returns of Paris Bankers Clearing House Bankruptcies Money, Banking, and Finance Bankruptcies Money, Banking, and Finance Money, Banking, and Finance Stock Exchange - Price of Banking Stocks (4 Commercial Banks)  Stock Exchange - Price of Variable Dividend Stocks (300 Domestic) Stock Exchange - Price of Metallurgical Stocks (13 Companies)  Taxable Exchange Operations Capital Issuances - Variable Dividend Existing Capital Issuances - Variable Dividend New Cost of Living (Paris) Retail Price (Paris) Wholesale Price Index - Total Wholesale Price Index - Food Wholesale Price Index - Food Wholesale Price Index - Food Prices Receipts of Post Telegraphs and Telephones Orders - Cotton Weaving (Pieces Per Loom) Vield of Entertainment Tax (Paris) Retail and Consumption Production - Total Production - Total Production - Oal Production - Pig Iron Production - Steel Railways - Banking, and Finance  Money, Banking, and Finance Money, Banking, and Finance  Money, Banking, and Finan				1
Returns of Paris Bankers Clearing House Bankruptcies Money, Banking, and Finance (4 Commercial Banks) Stock Exchange - Price of Variable Dividend Stocks (300 Domestic) Stock Exchange - Price of Metallurgical Stocks (13 Companies) Taxable Exchange Operations Capital Issuances - Variable Dividend Existing Capital Issuances - Variable Dividend New Cost of Living (Paris) Wholesale Price Index - Total Wholesale Price Index - Food Wholesale Price Index - Industrial Materials Receipts of Post Telegraphs and Telephones Orders - Cotton Weaving (Pieces Per Loom) Yield of Entertainment Tax (Paris) Retail and Consumption Yield of Entertainment Tax (Paris) Production - Total Production - Otal Production - Steel Railways - Weekly Receipts  Money, Banking, and Finance Piance Money, Banking, and Finance Money, Banking, and Finance Piance Money, Banking, and Finance Piance Money, Banking, and Finance Piance P	_			
Bankruptcies Money, Banking, and Finance 0 IA Stock Exchange - Price of Banking Stocks (4 Commercial Banks) Stock Exchange - Price of Variable Dividend Stocks (300 Domestic) Stock Exchange - Price of Metallurgical Stocks (13 Companies) Taxable Exchange Operations Money, Banking, and Finance 2 IA Capital Issuances - Variable Dividend Existing Capital Issuances - Variable Dividend New Cost of Living (Paris) Prices 2 IA Wholesale Price Index - Total Prices 1 Prices 2 IA Wholesale Price Index - Food Prices 1 Prices 2 IA Receipts of Post Telegraphs and Telephones Orders - Cotton Spinning Retail and Consumption 2 IA Corduction - Total Production - Total Production - Total Production - Steel Production - Steel Railways - Weekly Receipts Transport 2 IA Railways - Weekly Receipts Transport 2 IA Railways - Weekly Receipts			-	
Stock Exchange - Price of Banking Stocks (4 Commercial Banks) Stock Exchange - Price of Variable Dividend Stocks (300 Domestic) Stock Exchange - Price of Metallurgical Stocks (13 Companies)  Taxable Exchange Operations Capital Issuances - Variable Dividend Existing Capital Issuances - Variable Dividend New Cost of Living (Paris) Retail Price (Paris) Wholesale Price Index - Total Wholesale Price Index - Industrial Materials Receipts of Post Telegraphs and Telephones Orders - Cotton Weaving (Pieces Per Loom) Yield of Entertainment Tax (Paris) Production - Total Production - Otal Production - Otal Production - Steel Railways - Daily Carloads Rinner  Money, Banking, and Finance 0 IA Money, Banking, and Finance 2 IA Retail and Consumption 2 IA Retail and Consumption 3 IA Production - Total Production - Otal Production 3 IA Retail and Consumption 3 IA Production - Steel Production 3 I	9			
Stock Exchange - Price of Variable   Dividend Stocks (300 Domestic)	1			
Dividend Stocks (300 Domestic)  Stock Exchange - Price of Metallurgical Stocks (13 Companies)  Taxable Exchange Operations  Capital Issuances - Variable Dividend Existing  Capital Issuances - Variable Dividend New Capital Issuances - Variable Dividend New Existing  Capital Issuances - Variable Dividend New Capital Issuances - Variable Dividend Prices	~	3, 5, 5, 5, 5, 5, 5, 5, 5, 5, 5, 5, 5, 5,	-	
Stock Exchange - Price of Metallurgical Stocks (13 Companies)  Taxable Exchange Operations Capital Issuances - Variable Dividend Existing Capital Issuances - Variable Dividend New Cost of Living (Paris) Retail Price (Paris) Wholesale Price Index - Total Wholesale Price Index - Industrial Materials Receipts of Post Telegraphs and Telephones Orders - Cotton Spinning Corders - Cotton Weaving (Pieces Per Loom) Yield of Entertainment Tax (Paris) Retail and Consumption Yield of Entertainment Total Production - Total Production - Production Production - Steel Retail Stocks (13 Companies) Money, Banking, and Finance Money, Banking, and Finance  2 IA Money, Banking, and Finance Pinance Prices Pr	Stock Exchange - Price of Variable	Money, Banking, and Finance	0	IA
Stocks (13 Companies)  Taxable Exchange Operations Capital Issuances - Variable Dividend Existing Capital Issuances - Variable Dividend New Cost of Living (Paris) Retail Price (Paris) Wholesale Price Index - Total Wholesale Price Index - Food Wholesale Price Index - Industrial Materials Receipts of Post Telegraphs and Telephones Orders - Cotton Spinning Orders - Cotton Weaving (Pieces Per Loom) Yield of Entertainment Tax (Paris) Retail and Consumption Yield of Entertainment Tax (Paris) Production - Total Production - Pig Iron Production Transport Pian Money, Banking, and Finance  2 IA Money, Banking, and Finance 2 IA  IA  Examilating, and Finance Prica Sanking, and Finance Prica Sanking, and Finance Prica Index Prica Index Prica Sanking, and Finance Prica Index Prica Index Prica Index Prica Prica Index Prica Prica Index Pri	Dividend Stocks (300 Domestic)			
Taxable Exchange Operations Capital Issuances - Variable Dividend Existing Capital Issuances - Variable Dividend New Cost of Living (Paris) Retail Price (Paris) Retail Price Index - Total Wholesale Price Index - Food Wholesale Price Index - Industrial Materials Receipts of Post Telegraphs and Telephones Orders - Cotton Spinning Corders - Cotton Weaving (Pieces Per Loom) Yield of Entertainment Tax (Paris) Retail and Consumption Production - Total Production - Goal Production - Steel Railways - Daily Carloads Roney, Banking, and Finance Money, Banking, and Finance  Money, Banking, and Finance  Money, Banking, and Finance  Money, Banking, and Finance  Money, Banking, and Finance  Money, Banking, and Finance  Money, Banking, and Finance  Money, Banking, and Finance  Money, Banking, and Finance  Money, Banking, and Finance  Money, Banking, and Finance  Money, Banking, and Finance  Money, Banking, and Finance  Money, Banking, and Finance  Money, Banking, and Finance  Money, Banking, and Finance  Money, Banking, and Finance  I A  Money, Banking, and Finance  Prices  I A  Wholesale Prica Capital  Prices  Retail and Consumption  Retail and Consumption  Production  Production  Retail and Consumption  Retail and Consumption  Production  Retail a	-	Money, Banking, and Finance	0	IA
Capital Issuances - Variable Dividend Existing Capital Issuances - Variable Dividend New Cost of Living (Paris) Retail Price (Paris) Prices Pr	· - · · ·	Money Banking and Finance	9	ΤΔ
Existing Capital Issuances - Variable Dividend New Cost of Living (Paris) Retail Price (Paris) Prices Price	~ <u>-</u>			1
Capital Issuances - Variable Dividend New Cost of Living (Paris) Prices	<del>-</del>	Wioney, Danking, and Finance	4	171
Cost of Living (Paris)Prices2IARetail Price (Paris)Prices2IAWholesale Price Index - TotalPrices2IAWholesale Price Index - FoodPrices2IAWholesale Price Index - Industrial MaterialsPrices2IAReceipts of Post Telegraphs and TelephonesRetail and Consumption2IAOrders - Cotton SpinningRetail and Consumption2IAOrders - Cotton Weaving (Pieces Per Loom)Retail and Consumption2IAYield of Entertainment Tax (Paris)Retail and Consumption2IATurnover of Internal CommerceRetail and Consumption2IAProduction - TotalProduction3IAProduction - CoalProduction3IAProduction - Pig IronProduction3IAProduction - SteelProduction3IARailways - Daily CarloadsTransport2IARailways - Weekly ReceiptsTransport2IA		Money, Banking, and Finance	2	IA
Retail Price (Paris)Prices2IAWholesale Price Index - TotalPrices2IAWholesale Price Index - FoodPrices2IAWholesale Price Index - Industrial MaterialsPrices2IAReceipts of Post Telegraphs and TelephonesRetail and Consumption2IAOrders - Cotton SpinningRetail and Consumption2IAOrders - Cotton Weaving (Pieces Per Loom)Retail and Consumption2IAYield of Entertainment Tax (Paris)Retail and Consumption2IATurnover of Internal CommerceRetail and Consumption2IAProduction - TotalProduction3IAProduction - CoalProduction3IAProduction - Pig IronProduction3IAProduction - SteelProduction3IARailways - Daily CarloadsTransport2IARailways - Weekly ReceiptsTransport2IA				
Wholesale Price Index - TotalPrices2IAWholesale Price Index - FoodPrices2IAWholesale Price Index - Industrial MaterialsPrices2IAReceipts of Post Telegraphs and TelephonesRetail and Consumption2IAOrders - Cotton SpinningRetail and Consumption2IAOrders - Cotton Weaving (Pieces Per Loom)Retail and Consumption2IAYield of Entertainment Tax (Paris)Retail and Consumption2IATurnover of Internal CommerceRetail and Consumption2IAProduction - TotalProduction3IAProduction - CoalProduction3IAProduction - Pig IronProduction3IAProduction - SteelProduction3IARailways - Daily CarloadsTransport2IARailways - Weekly ReceiptsTransport2IA	- ,			
Wholesale Price Index - FoodPrices2IAWholesale Price Index - Industrial MaterialsPrices2IAReceipts of Post Telegraphs and TelephonesRetail and Consumption2IAOrders - Cotton SpinningRetail and Consumption2IAOrders - Cotton Weaving (Pieces Per Loom)Retail and Consumption2IAYield of Entertainment Tax (Paris)Retail and Consumption2IATurnover of Internal CommerceRetail and Consumption2IAProduction - TotalProduction3IAProduction - CoalProduction3IAProduction - Pig IronProduction3IAProduction - SteelProduction3IARailways - Daily CarloadsTransport2IARailways - Weekly ReceiptsTransport2IA	, ,			
Wholesale Price Index - Industrial MaterialsPrices2IAReceipts of Post Telegraphs and TelephonesRetail and Consumption2IAOrders - Cotton SpinningRetail and Consumption2IAOrders - Cotton Weaving (Pieces Per Loom)Retail and Consumption2IAYield of Entertainment Tax (Paris)Retail and Consumption2IATurnover of Internal CommerceRetail and Consumption2IAProduction - TotalProduction3IAProduction - CoalProduction3IAProduction - Pig IronProduction3IAProduction - SteelProduction3IARailways - Daily CarloadsTransport2IARailways - Weekly ReceiptsTransport2IA				
Receipts of Post Telegraphs and TelephonesRetail and Consumption2IAOrders - Cotton SpinningRetail and Consumption2IAOrders - Cotton Weaving (Pieces Per Loom)Retail and Consumption2IAYield of Entertainment Tax (Paris)Retail and Consumption2IATurnover of Internal CommerceRetail and Consumption2IAProduction - TotalProduction3IAProduction - CoalProduction3IAProduction - Pig IronProduction3IAProduction - SteelProduction3IARailways - Daily CarloadsTransport2IARailways - Weekly ReceiptsTransport2IA				
Orders - Cotton SpinningRetail and Consumption2IAOrders - Cotton Weaving (Pieces Per Loom)Retail and Consumption2IAYield of Entertainment Tax (Paris)Retail and Consumption2IATurnover of Internal CommerceRetail and Consumption2IAProduction - TotalProduction3IAProduction - CoalProduction3IAProduction - Pig IronProduction3IAProduction - SteelProduction3IARailways - Daily CarloadsTransport2IARailways - Weekly ReceiptsTransport2IA				
Orders - Cotton Weaving (Pieces Per Loom)  Yield of Entertainment Tax (Paris)  Turnover of Internal Commerce  Production - Total  Production - Coal  Production - Pig Iron  Production - Steel  Retail and Consumption  2 IA  Retail and Consumption  2 IA  Production  3 IA  Production  4 Production  5 Production  7 Production  8 Production  9 Production  9 Production  10 Production  11 Production  12 IA  13 IA  14 Production - Pig Iron  14 Production  15 IA  16 Production - Steel  17 Production  18 IA  19 Production  19 IA  10 Production  10 Production  10 Production  11 IA  12 IA  13 IA  14 Production - Steel  15 Production  16 Production  17 IA  18 IA  19 Production  18 IA  19 Production  19 IA  10 Production  10 Production  10 Production  11 IA  12 IA  13 IA  14 Production  15 IA  16 Production  16 Production  17 IA  18 IA  19 Production  18 IA  19 Production  19 IA  10 Production  10 Production  10 Production  11 IA  12 IA  13 IA  14 III  15 IA  16 III  16 III  17 III  18 III		_		
Loom)Yield of Entertainment Tax (Paris)Retail and Consumption2IATurnover of Internal CommerceRetail and Consumption2IAProduction - TotalProduction3IAProduction - CoalProduction3IAProduction - Pig IronProduction3IAProduction - SteelProduction3IARailways - Daily CarloadsTransport2IARailways - Weekly ReceiptsTransport2IA		_		
Turnover of Internal CommerceRetail and Consumption2IAProduction - TotalProduction3IAProduction - CoalProduction3IAProduction - Pig IronProduction3IAProduction - SteelProduction3IARailways - Daily CarloadsTransport2IARailways - Weekly ReceiptsTransport2IA			_	
Production - TotalProduction3IAProduction - CoalProduction3IAProduction - Pig IronProduction3IAProduction - SteelProduction3IARailways - Daily CarloadsTransport2IARailways - Weekly ReceiptsTransport2IA	Yield of Entertainment Tax (Paris)	Retail and Consumption	2	IA
Production - CoalProduction3IAProduction - Pig IronProduction3IAProduction - SteelProduction3IARailways - Daily CarloadsTransport2IARailways - Weekly ReceiptsTransport2IA	Turnover of Internal Commerce	Retail and Consumption	2	IA
Production - Pig IronProduction3IAProduction - SteelProduction3IARailways - Daily CarloadsTransport2IARailways - Weekly ReceiptsTransport2IA	Production - Total	Production	3	IA
Production - SteelProduction3IARailways - Daily CarloadsTransport2IARailways - Weekly ReceiptsTransport2IA	Production - Coal	Production	3	IA
Railways - Daily Carloads Transport 2 IA Railways - Weekly Receipts Transport 2 IA	Production - Pig Iron	Production	3	IA
Railways - Weekly Receipts Transport 2 IA	Production - Steel	Production	3	IA
	Railways - Daily Carloads	Transport	2	IA
Shipping - Tonnage Cleared Transport 2 IA	Railways - Weekly Receipts	Transport	2	IA
	Shipping - Tonnage Cleared	Transport	2	IA

# A.16 Germany (Estimation Sample: 1924:01-1929:10)

Series Name	Category	Release Delay (in Month)	Source
Urban Construction Activity	Housing and Construction	2	SHW
Total Exports	International Trade	3	IA
Total Imports	International Trade	3	IA
Unemployed - Main Beneficiary in	Labour	3	SHW
Unemployment Insurance			
Male Applicants Per Hundred Positions	Labour	3	NBER
Hourly Wages	Labour	2	SHW
Major Banks - Acceptances	Money, Banking, and Finance	3	SHW
Major Banks - Accounts Payable	Money, Banking, and Finance	3	SHW
Major Banks - Accounts Receivable	Money, Banking, and Finance	3	SHW
Major Banks - Cash and Bank Balance	Money, Banking, and Finance	3	SHW
Major Banks - Bills of Exchange	Money, Banking, and Finance	3	SHW
Major Banks - Advances on Goods	Money, Banking, and Finance	3	SHW
Major Banks - Reports and Lombards	Money, Banking, and Finance	3	SHW
Major Banks - Securities and Syndicate Participations	Money, Banking, and Finance	3	SHW
Reichsbank - Gold and Foreign Exchange Holding	Money, Banking, and Finance	2	IA
Debt Rate of Banks	Money, Banking, and Finance	0	SHW
Merchandise Bill Rate	Money, Banking, and Finance	0	SHW
Loan Rate of Banks	Money, Banking, and Finance	0	SHW
Prime Banker's Acceptance Rate	Money, Banking, and Finance	0	SHW
Reichsbank - Official Rate	Money, Banking, and Finance	0	IA
Issues - Domestic Fixed-income Securities	Money, Banking, and Finance	2	SHW
Issues - Domestic Shares	Money, Banking, and Finance	2	SHW
Reichsbank - Clearings	Money, Banking, and Finance	2	IA
Reichsbank - Transfers	Money, Banking, and Finance	2	IA
Reichsbank - Giro Transactions	Money, Banking, and Finance	2	SHW
Money in Circulation	Money, Banking, and Finance	2	IA
Postal Cheque Payments	Money, Banking, and Finance	2	IA
Stock Prices - Mining and Heavy Industries	Money, Banking, and Finance	0	IA
Stock Prices - Trade and Transport	Money, Banking, and Finance	0	IA
Bankruptcies	Money, Banking, and Finance	2	SHW
Composition Proceedings	Money, Banking, and Finance	2	SHW
Number of New Firms Established	Money, Banking, and Finance	2	NBER
Cost of Living - Total	Prices	2	IA
Cost of Living - Food	Prices	2	SHW
Wholesale Price Index - Total	Prices	2	IA
Wholesale Price Index - Agricultural	Prices	2	IA
Retail Sales - Total	Retail and Consumption	2	SHW
Production - Total	Production	3	SHW
Tonnage of Vessels under Construction	Production	3	NBER
Freight Rates - River	Transport	$\frac{3}{2}$	SHW
Freight Rates - Maritime	Transport	2	SHW
Railways - Waggon Loadings (Per Working Day)	Transport	2	IA

#### A.17 Hungary (Estimation Sample: 1921:01-1929:10)

Series Name	Category	Release Delay (in Month)	Source
Total Exports	International Trade	3	IA
Total Imports	International Trade	3	IA
Job Seekers	Labour	3	SHW
Unemployed Union Members - Number	Labour	3	SHW
Unemployed Union Members - Percent	Labour	3	SHW
Gold Value of the Currency	Money, Banking, and Finance	0	SHW
Hungarian National Bank - Notes in Circulation	Money, Banking, and Finance	2	SHW
Hungarian National Bank - Bills of Exchange and Advances	Money, Banking, and Finance	2	SHW
Hungarian National Bank - Foreign Exchange	Money, Banking, and Finance	2	SHW
Hungarian National Bank - Gold	Money, Banking, and Finance	2	SHW
Hungarian National Bank - Discount Rate	Money, Banking, and Finance	0	IA
Prime Commercial Paper Rate	Money, Banking, and Finance	0	IA
Day to Day Rate	Money, Banking, and Finance	0	IA
Clearings	Money, Banking, and Finance	2	SHW
Stock Exchange - Share Prices	Money, Banking, and Finance	0	SHW
Bankruptcies - Number	Money, Banking, and Finance	2	IA
Compositions - Number	Money, Banking, and Finance	2	IA
Cost of Living - Total	Prices	2	SHW
Cost of Living - Clothing	Prices	2	SHW
Cost of Living - Food	Prices	2	SHW
Wholesale Price Index - Total	Prices	2	IA
Wholesale Price Index - Agricultural and Food Products	Prices	2	SHW
Wholesale Price Index - Industrial Materials and Products	Prices	2	SHW
Production - Total	Production	3	SHW
Production - Cotton Goods and Finish	Production	3	SHW
Postage - Letters	Retail and Consumption	2	IA
Postage - Telephone Calls	Retail and Consumption	2	IA
State Railways - Freights Carried	Transport	2	IA

### A.18 Italy (Estimation Sample: 1925:01-1929:10)

Series Name	Category	Release Delay (in Month)	Source
Total Exports	International Trade	3	SHW
Total Imports	International Trade	3	SHW

Unemployed - Total	Labour	3	SHW
Unemployed - Insured	Labour	3	SHW
Short-time Workers	Labour	3	SHW
Bank of Italy - Notes in Circulation	Money, Banking, and Finance	2	SHW
Bank of Italy - Foreign Exchange	Money, Banking, and Finance	2	SHW
Bank of Italy - Gold	Money, Banking, and Finance	2	SHW
Gold Value of the Currency	Money, Banking, and Finance	0	SHW
Bank of Italy - Discount Rate	Money, Banking, and Finance	0	SHW
Market Discount Rate in Milan	Money, Banking, and Finance	0	SHW
Stock Exchange - Share Prices	Money, Banking, and Finance	0	SHW
Stock Exchange - Share Sales	Money, Banking, and Finance	2	SHW
Bankruptcies	Money, Banking, and Finance	2	SHW
Protested Bills of Exchange	Money, Banking, and Finance	2	SHW
Wholesale Price Index - Total	Prices	2	SHW
Wholesale Price Index - Finished Goods	Prices	2	SHW
Wholesale Price Index - Semi-finished	Prices	2	SHW
Goods			
Electricity Industry - Power Consumption	Retail and Consumption	3	SHW
Production - Crude Steel	Production	3	SHW
Production - Pig Iron	Production	3	SHW
Railways - Freights Carried	Transport	2	SHW
Shipping - Sea Freight - Incoming Goods	Transport	2	SHW
Shipping - Sea Freight - Outgoing Goods	Transport	2	SHW

# A.19 Japan (Estimation Sample: 1919:01-1929:10)

Series Name	Category	Release Delay (in Month)	Source
Total Exports - Including Colonies	International Trade	3	IA
Total Imports - Including Colonies	International Trade	3	IA
Wage Rates - Industrial Workers	Labour	2	SHW
Employment - Industrial	Labour	3	SHW
Bank of Japan - Notes in Circulation (Daily Average)	Money, Banking, and Finance	2	IA
Bank of Japan - Gold	Money, Banking, and Finance	2	SHW
Bank of Japan - Advances (Daily Average)	Money, Banking, and Finance	2	IA
Bank of Japan - Discount Rate	Money, Banking, and Finance	0	SHW
Call Money Rate	Money, Banking, and Finance	0	SHW
Market Discount Rate (Average of Lowest, Tokyo)	Money, Banking, and Finance	0	IA
Stock Exchange - Average Price of 50 Industrial Shares	Money, Banking, and Finance	0	IA
Gold Value of the Currency	Money, Banking, and Finance	0	SHW
Clearing Banks - Bills of Exchange and Advances	Money, Banking, and Finance	2	SHW
Commercial Banks - Advances	Money, Banking, and Finance	2	IA
Clearings	Money, Banking, and Finance	2	SHW
Cost of Living - Total (in Tokyo)	Prices	2	SHW

Cost of Living - Clothing (in Tokyo)	Prices	2	SHW
Cost of Living - Food (in Tokyo)	Prices	2	SHW
Wholesale Price Index - Total	Prices	2	SHW
Wholesale Price Index - Cotton Yarn	Prices	2	SHW
Wholesale Price Index - Raw Silk (in	Prices	2	SHW
Tokyo)			
Inventory - Raw Silk Warehouse	Retail and Consumption	2	SHW
Production - Total	Production	3	SHW
Production - Textile Industry - Total	Production	3	SHW
Production - Cotton Fabrics	Production	3	SHW
Production - Cotton Yarn	Production	3	SHW
Production - Raw Silk	Production	3	SHW
Railways - Freights Carried	Transport	2	SHW

### A.20 Lithuania (Estimation Sample: 1925:01-1929:10)

Series Name	Category	Release Delay (in Month)	Source
Total Exports	International Trade	3	SHW
Total Imports	International Trade	3	SHW
Bank of Lithuania - Notes in Circulation	Money, Banking, and Finance	2	SHW
Bank of Lithuania - Bills of Exchange and Advances	Money, Banking, and Finance	2	SHW
Bank of Lithuania - Gold	Money, Banking, and Finance	2	SHW
Bank of Lithuania - Gold Bank of Lithuania - Discount Rate	97	0	SHW
	Money, Banking, and Finance	Ĭ.	
Gold Value of the Currency	Money, Banking, and Finance	0	SHW
Protested Bills of Exchange	Money, Banking, and Finance	2	SHW
Cost of Living - Total	Prices	2	SHW
Wholesale Price Index - Total	Prices	2	SHW
Wholesale Price Index - Flax	Prices	2	SHW
Railways - Freights Carried	Transport	2	SHW

### A.21 Netherlands (Estimation Sample: 1919:01-1928:10)

Series Name	Category	Release Delay (in Month)	Source
Construction Activity - Completion	Housing and Construction	2	SHW
Total Exports	International Trade	3	SHW
Total Imports	International Trade	3	SHW
Unemployment - Total Job Seekers	Labour	3	SHW
Unemployment - Insured Workers	Labour	3	SHW
Unemployment - Lost Workdays	Labour	3	SHW
Netherlands Bank - Notes in Circulation	Money, Banking, and Finance	2	SHW
Netherlands Bank - Foreign Currency	Money, Banking, and Finance	2	SHW
Netherlands Bank - Gold	Money, Banking, and Finance	2	SHW
Netherlands Bank - Discount Rate	Money, Banking, and Finance	0	SHW

Private Discount Rate	Money, Banking, and Finance	0	SHW
Collateral Loan Rate	Money, Banking, and Finance	0	SHW
Issues - Domestic Shares	Money, Banking, and Finance	2	SHW
Stock Exchange - Domestic Share Prices	Money, Banking, and Finance	0	SHW
Bankruptcies	Money, Banking, and Finance	2	SHW
Cost of Living - Total (Amsterdam)	Prices	2	IA
Cost of Living - Food (Amsterdam)	Prices	2	SHW
Wholesale Price Index - Total	Prices	2	IA +
			SHW
Wholesale Price Index - Food	Prices	2	IA +
			SHW
Production - Coal	Production	3	IA

# A.22 New Zealand (Estimation Sample: 1925:01-1929:10)

Series Name	Category	Release Delay (in Month)	Source
Construction Activity - Building Permits	Housing and Construction	2	SHW
Total Exports	International Trade	3	SHW
Total Imports	International Trade	3	SHW
Weekly Wages - Total	Labour	3	SHW
Unemployed	Labour	3	SHW
Notes in Circulation	Money, Banking, and Finance	2	SHW
Credit Banks - Bills of Exchange and Advances	Money, Banking, and Finance	2	SHW
Credit Banks - Gold	Money, Banking, and Finance	2	SHW
Gold Value of the Currency	Money, Banking, and Finance	0	SHW
Bank Discount Rate	Money, Banking, and Finance	0	SHW
Stock Exchange - Share Prices	Money, Banking, and Finance	0	SHW
Bankruptcies	Money, Banking, and Finance	2	SHW
Cost of Living - Total	Prices	2	SHW
Cost of Living - Food	Prices	2	SHW
Wholesale Price Index - Total	Prices	2	SHW
Wholesale Price Index - Exporting Goods Total	Prices	2	SHW
Wholesale Price Index - Exporting Dairy Products	Prices	2	SHW
Wholesale Price Index - Exporting Meat	Prices	2	SHW
Wholesale Price Index - Exporting Wool	Prices	2	SHW
Wholesale Price Index - Importing Goods Total	Prices	2	SHW
Butter - Consignments	Retail and Consumption	2	SHW
Butter - Stocks	Retail and Consumption	2	SHW
Cheese - Consignments	Retail and Consumption	2	SHW
Cheese - Stocks	Retail and Consumption	2	SHW
Maritime Shipping - Inbound Traffic	Transport	2	SHW

# A.23 Peru (Estimation Sample: 1925:01-1929:10)

Series Name	Category	Release Delay (in Month)	Source
Total Exports	International Trade	3	SHW
Total Imports	International Trade	3	SHW
Central Bank - Notes in Circulation	Money, Banking, and Finance	2	SHW
Central Bank - Bills of Exchange and Advances	Money, Banking, and Finance	2	SHW
Central Bank - Deposits	Money, Banking, and Finance	2	SHW
Central Bank - Gold and Foreign Exchange	Money, Banking, and Finance	2	SHW
Central Bank - Discount Rate	Money, Banking, and Finance	0	SHW
Gold Value of the Currency	Money, Banking, and Finance	0	SHW
Cost of Living - Total	Prices	2	SHW
Wholesale Price Index - Total	Prices	2	SHW
Wholesale Price Index - Building Materials	Prices	2	SHW
Wholesale Price Index - Import Goods	Prices	2	SHW
Wholesale Price Index - Food	Prices	2	SHW
Wholesale Price Index - Metals	Prices	2	SHW
Wholesale Price Index - Textiles	Prices	2	SHW

# A.24 Poland (Estimation Sample: 1925:01-1929:10)

Series Name	Category	Release Delay	Source
		(in Month)	0
Construction	Housing and Construction	2	SHW
Total Exports	International Trade	3	SHW
Total Imports	International Trade	3	SHW
Registered Unemployed	Labour	3	SHW
Employed Workers	Labour	3	SHW
Bank of Poland - Notes in Circulation	Money, Banking, and Finance	2	SHW
Bank of Poland - Foreign Exchange	Money, Banking, and Finance	2	SHW
Bank of Poland - Gold	Money, Banking, and Finance	2	SHW
Gold Value of the Currency	Money, Banking, and Finance	0	SHW
Bank of Poland - Discount Rate	Money, Banking, and Finance	0	SHW
Discount Rate of Joint-Stock Banks	Money, Banking, and Finance	0	SHW
Clearings	Money, Banking, and Finance	2	SHW
Postal Check Turnover	Money, Banking, and Finance	2	SHW
Savings - Deposits	Money, Banking, and Finance	2	SHW
Stock Exchange - Share Prices	Money, Banking, and Finance	0	SHW
Issues - New Stocks	Money, Banking, and Finance	2	IA
Bankruptcies	Money, Banking, and Finance	2	SHW
Cost of Living - Total	Prices	2	SHW
Cost of Living - Food	Prices	2	SHW
Wholesale Price Index - Total	Prices	2	SHW
Wholesale Price Index - Agricultural Products	Prices	2	SHW

Production - Total	Production	3	SHW
Production - Chemical Industry	Production	3	SHW
Production - Hard Coal	Production	3	SHW
Production - Consumer Goods	Production	3	SHW
Railways - Freight Car Traffic	Transport	2	SHW

# A.25 Romania (Estimation Sample: 1925:01-1929:10)

Series Name	Category	Release Delay	Source
Series ivaine	Category	(in Month)	Source
Total Exports	International Trade	3	SHW
Total Imports	International Trade	3	SHW
Unemployed - Seasonal Workers	Labour	3	SHW
Unemployed - Total	Labour	3	SHW
Savings Banks - Savings (in Bucharest)	Money, Banking, and Finance	2	SHW
Gold Value of the Currency	Money, Banking, and Finance	0	SHW
Private Discount Rate	Money, Banking, and Finance	0	SHW
National Bank of Romania - Discount Rate	Money, Banking, and Finance	0	SHW
National Bank of Romania - Notes in Circulation	Money, Banking, and Finance	2	SHW
National Bank of Romania - Bills of Exchange and Advances	Money, Banking, and Finance	2	SHW
National Bank of Romania - Demand Deposits	Money, Banking, and Finance	2	SHW
National Bank of Romania - Gold	Money, Banking, and Finance	2	SHW
Clearings (in Bucharest)	Money, Banking, and Finance	2	SHW
Stock Exchange - Fixed-income Securities Prices	Money, Banking, and Finance	0	SHW
Stock Exchange - Share Prices	Money, Banking, and Finance	0	SHW
Approved Moratoria	Money, Banking, and Finance	2	SHW
Opened Bankruptcies	Money, Banking, and Finance	2	SHW
Protested Bills of Exchange	Money, Banking, and Finance	2	SHW
Wholesale Price Index - Kerosene	Prices	2	SHW
Wholesale Price Index - Benzine	Prices	2	SHW
Wholesale Price Index - Heavy Fuel	Prices	2	SHW
Production - Oil	Production	3	SHW
Consumption - Cement	Retail and Consumption	2	SHW

# A.26 South Africa (Estimation Sample: 1925:01-1929:10)

Series Name	Category	Release Delay (in Month)	Source
Construction Activity - Residential Buildings Commenced	Housing and Construction	2	SHW
Total Exports Including Gold Bullions and Coins	International Trade	3	SHW

Total Imports	International Trade	3	SHW
Employed in Mining - Gold Mining, Indigenous and Other Coloured	Labour	3	SHW
Employed in Mining - Total Mining, Indigenous and Other Coloured	Labour	3	SHW
Agricultural Credit Banks - Advances	Money, Banking, and Finance	2	SHW
Credit Banks - Bills of Exchange and Advances	Money, Banking, and Finance	2	SHW
Credit Banks - Long-term Deposits	Money, Banking, and Finance	2	SHW
Gold Value of the Currency	Money, Banking, and Finance	0	SHW
Clearings	Money, Banking, and Finance	2	SHW
Postal Savings Banks - Deposits	Money, Banking, and Finance	2	SHW
South African Reserve Bank - Discount Rate	Money, Banking, and Finance	0	SHW
South African Reserve Bank - Notes in Circulation	Money, Banking, and Finance	2	SHW
South African Reserve Bank - Gold	Money, Banking, and Finance	2	SHW
Bankruptcies	Money, Banking, and Finance	2	SHW
Cost of Living - Total	Prices	2	SHW
Cost of Living - Food	Prices	2	SHW
Wholesale Price Index - Export Prices for Agricultural Products	Prices	2	SHW
Production - Hard Coal	Production	3	SHW
Production - Gold	Production	3	SHW
Railways - Freights Carried - Total Excluding Coal	Transport	2	SHW
Railways - Freights Carried - Coal	Transport	2	SHW

# A.27 Spain (Estimation Sample: 1919:01-1929:10)

Series Name	Category	Release Delay (in Month)	Source
Bank of Spain - Notes in Circulation	Money, Banking, and Finance	2	SHW
Bank of Spain - Bills of Exchange and Advances	Money, Banking, and Finance	2	SHW
Bank of Spain - Deposits	Money, Banking, and Finance	2	SHW
Bank of Spain - Foreign Exchange	Money, Banking, and Finance	2	SHW
Bank of Spain - Gold	Money, Banking, and Finance	2	SHW
Bank of Spain - Discount Rate	Money, Banking, and Finance	0	IA
Gold Value of the Currency	Money, Banking, and Finance	0	SHW
Clearings	Money, Banking, and Finance	2	SHW
Stock Exchange - Fixed Interest Security Prices (in Barcelona)	Money, Banking, and Finance	0	IA
Stock Exchange - Stock Prices	Money, Banking, and Finance	0	IA
Cost of Living - Total (in Madrid)	Prices	2	SHW
Wholesale Price Index - Total (in	Prices	2	IA +
Barcelona)			SHW
Wholesale Price Index - Food	Prices	2	SHW
Wholesale Price Index - Industrial Materials	Prices	2	SHW

Production - Coal and Lignite	Production	3	IA
Production - Copper Ore	Production	3	IA
Production - Iron Ore	Production	3	IA
Production - Lead Ore	Production	3	IA
Production - Pig Iron	Production	3	IA
Production - Steel	Production	3	IA

# $A.28 \quad \text{Sweden (Estimation Sample: } 1919:01\text{--}1929:10) \\$

Series Name	Category	Release Delay (in Month)	Source
Total Exports	International Trade	3	IA
Total Imports	International Trade	3	IA
Unemployed - Support Seekers	Labour	3	SHW
Unemployed - Union Members - Number	Labour	3	SHW
Unemployed - Union Members - Percent	Labour	3	IA
Credit Banks - Domestic Bills of Exchange	Money, Banking, and Finance	2	SHW
Credit Banks - Advances	Money, Banking, and Finance	2	IA
Yield on Inconvertible State Bonds	Money, Banking, and Finance	0	IA
Riksbank - Discount Rate	Money, Banking, and Finance	0	IA
Riksbank - Clearings	Money, Banking, and Finance	2	SHW
Riksbank - Notes in Circulation	Money, Banking, and Finance	2	IA
Riksbank - Bills of Exchange and Advances	Money, Banking, and Finance	2	SHW
Riksbank - Foreign Exchange	Money, Banking, and Finance	2	SHW
Riksbank - Gold	Money, Banking, and Finance	2	IA
Stock Exchange - Share Prices - All Shares	Money, Banking, and Finance	0	IA
Stock Exchange - Turnover - Total	Money, Banking, and Finance	2	IA
Bankruptcies	Money, Banking, and Finance	2	IA + SHW
Cost of Living - Total	Prices	2	IA
Wholesale Price Index - Total (Board of Trade)	Prices	2	IA
Wholesale Price Index - Raw Materials	Prices	2	IA
Wholesale Price Index - Semi-finished Goods	Prices	2	IA
Wholesale Price Index - Finished Goods	Prices	2	IA
Wholesale Price Index - Consumer Goods	Prices	2	SHW
Wholesale Price Index - Production Goods	Prices	2	SHW
Production - Total	Production	3	SHW
Production - Production Goods Industries	Production	3	SHW
Production - Consumer Goods Industries	Production	3	SHW
Production - Crude Steel	Production	3	SHW
Production - Rolling Mill Products	Production	3	SHW
Production - Pig Iron	Production	3	SHW
Shipping - Inbound	Transport	2	IA
Shipping - Outbound	Transport	2	IA
Railways - Freights Carried	Transport	2	SHW

# A.29 Switzerland (Estimation Sample: 1925:01-1929:10)

Series Name	Category	Release Delay (in Month)	Source
Total Exports	International Trade	3	SHW
Total Imports	International Trade	3	SHW
Average Employment Level	Labour	3	SHW
Short-time Workers	Labour	3	SHW
Unemployed	Labour	3	SHW
Cantonal Banks - Current Accounts Payable	Money, Banking, and Finance	2	SHW
Swiss National Bank - Discount Rate	Money, Banking, and Finance	0	SHW
Private Discount Rate	Money, Banking, and Finance	0	SHW
Stock Exchange - Share Prices	Money, Banking, and Finance	0	SHW
Swiss National Bank - Notes in Circulation	Money, Banking, and Finance	2	SHW
Swiss National Bank - Gold Currency	Money, Banking, and Finance	2	SHW
Swiss National Bank - Gold	Money, Banking, and Finance	2	SHW
Composition Agreements	Money, Banking, and Finance	2	SHW
Cost of Living - Total	Prices	2	SHW
Cost of Living - Food	Prices	2	SHW
Wholesale Price Index - Total	Prices	2	SHW
Wholesale Price Index - Feed and Fertilizers	Prices	2	SHW
Wholesale Price Index - Food	Prices	2	SHW
Wholesale Price Index - Raw and Auxiliary Materials	Prices	2	SHW
Hallmarking of Watch Cases	Production	3	SHW

# A.30 United Kingdom (Estimation Sample: 1919:01-1928:10)

Series Name	Category	Release Delay (in Month)	Source
Estimated Cost of Buildings for Which Plans Were Passed - 146 Cities	Housing and Construction	2	IA
Total Imports (Including Miscellaneous)	International Trade	3	IA
Total Exports (Including Miscellaneous)	International Trade	3	IA
Total Insured Persons Unemployed - Male	Labour	3	IA
Total Insured Persons Unemployed - Female	Labour	3	IA
Percentage of Insured Persons Unemployed - Male and Female	Labour	3	IA
Security Price Index - London	Money, Banking, and Finance	0	NBER
British Railway Common Shares Index	Money, Banking, and Finance	0	NBER
Three Months Rate	Money, Banking, and Finance	0	IA
Day to Day Rate	Money, Banking, and Finance	0	IA
Bank of England - Minimum Discount Rate	Money, Banking, and Finance	0	NBER
Yield on Consols	Money, Banking, and Finance	0	NBER
Gold Value of the Currency	Money, Banking, and Finance	0	SHW

Outstanding Treasury Bills	Money, Banking, and Finance	2	IA
Nine Clearing Banks - Advances	Money, Banking, and Finance	2	IA
Nine Clearing Banks - Deposits	Money, Banking, and Finance	2	IA
Nine Clearing Banks - Discounts	Money, Banking, and Finance	2	IA
Nine Clearing Banks - Investments	Money, Banking, and Finance	2	IA
Nine Clearing Banks - Cash to Deposits	Money, Banking, and Finance	2	IA
Bank Clearings - London (London Bankers Clearing House)	Money, Banking, and Finance	2	IA
Bank of England - Notes in Circulation	Money, Banking, and Finance	2	IA
Bank of England - Gold	Money, Banking, and Finance	2	SHW
Bank of England - Government Securities	Money, Banking, and Finance	2	SHW
Bank of England - Other Securities	Money, Banking, and Finance	2	SHW
New Capital Issues	Money, Banking, and Finance	2	IA
Bankruptcies	Money, Banking, and Finance	2	SHW
Retail Prices - Cost of Living (Ministry of Labour)	Prices	2	IA
Retail Prices - Food (Ministry of Labour)	Prices	2	IA
Wholesale Price Index - Total (Board of Trade)	Prices	2	IA
Wholesale Price Index Board of Trade - Food	Prices	2	IA
Production - Coal	Production	3	IA
Shipbuilding - Tonnage Commenced	Production	3	IA
Index of Business Activity	Retail and Consumption	3	NBER
Index of Consumption of Raw Cotton	Retail and Consumption	2	IA
Railways - Receipts - All Goods	Transport	2	IA
Railways - Weight of Freight Transported - General Merchandise	Transport	2	IA
Railways - Weight of Freight Transported - Fuel	Transport	2	IA
Shipping - Entered	Transport	2	IA
Shipping - Cleared	Transport	2	IA
Shipping - Index of Time Chartered Rates	Transport	2	IA
Shipping - Index of Freight Rates	Transport	2	IA

# A.31 United States (Estimation Sample: 1919:01-1928:10)

Series Name	Category	Release Delay (in Month)	Source
Construction Contracts	Housing and Construction	2	IA
Building Permits	Housing and Construction	2	IA
Merchandise Imports	International Trade	3	IA
Merchandise Exports	International Trade	3	IA
Employment Index 1929 Revision	Labour	3	FRB
Employment Index 1934 Revision	Labour	3	FRB
Employment Index 1936 Revision*	Labour	3	FRB
Payroll Index 1929 Revision	Labour	3	FRB
Payroll Index 1934 Revision	Labour	3	FRB

Prime Commercial Paper Rate Bank Rate on Customer Loans - Leading Cities Banker's Acceptance Rate for New York New York Fed - Discount Rate Yield on Long-term US Bonds Gold Stock Money, Banking, and Finance Pederal Reserve System Reporting Member Banks - Loans on Securities Federal Reserve System Reporting Member Banks - Investments Combined Federal Reserve Banks - Bills Discounted Combined Federal Reserve Banks - Bills Bought in Open Market Volume of Commercial Paper Outstanding Business Failures Average Stock Price - Industrials Average Stock Price - Railroads Whoney, Banking, and Finance Wholesale Price Index Prices Price	Payroll Index 1936 Revision*	Labour	3	FRB
Cities  Banker's Acceptance Rate for New York New York Fed - Discount Rate Yield on Long-term US Bonds Money, Banking, and Finance ONBER Yield on Long-term US Bonds Money, Banking, and Finance Gold Stock Money, Banking, and Finance Money, Banking, and Finance Discounted Combined Federal Reserve Banks - Bills Discounted Combined Federal Reserve Banks - Bills Bought in Open Market Volume of Commercial Paper Outstanding Business Failures Average Stock Price - Industrials Average Stock Price - Railroads Wholesale Price Index Wholesale Price Index Prices Money, Banking, and Finance Discounted Money, Banking, and Finance Discounted Money, Banking, and Finance Discounted Discounte	Prime Commercial Paper Rate	Money, Banking, and Finance	0	IA
New York Fed - Discount RateMoney, Banking, and Finance0NBERYield on Long-term US BondsMoney, Banking, and Finance1NBERGold StockMoney, Banking, and Finance2IAMoney in CirculationMoney, Banking, and Finance2IAFederal Reserve System Reporting Member Banks - Loans on SecuritiesMoney, Banking, and Finance2IAFederal Reserve System Reporting Member Banks - All Other LoansMoney, Banking, and Finance2IAFederal Reserve System Reporting Member Banks - InvestmentsMoney, Banking, and Finance2IACombined Federal Reserve Banks - Bills DiscountedMoney, Banking, and Finance2IACombined Federal Reserve Banks - Bills Bought in Open MarketMoney, Banking, and Finance2IAVolume of Commercial Paper Outstanding Business FailuresMoney, Banking, and Finance2IAAverage Stock Price - IndustrialsMoney, Banking, and Finance2IAAverage Stock Price - RailroadsMoney, Banking, and Finance0NBERWholesale Price Index (PPI)Prices2IARaw Materials Price IndexPrices2IASemi Manufactured Goods Price IndexPrices2IAFinished Goods Price IndexPrices2IAIndustrial ProductionProduction3FRB	o de la companya de	Money, Banking, and Finance	0	NBER
Yield on Long-term US BondsMoney, Banking, and Finance1NBERGold StockMoney, Banking, and Finance2IAMoney in CirculationMoney, Banking, and Finance2IAFederal Reserve System Reporting Member Banks - Loans on SecuritiesMoney, Banking, and Finance2IAFederal Reserve System Reporting Member Banks - All Other LoansMoney, Banking, and Finance2IAFederal Reserve System Reporting Member Banks - InvestmentsMoney, Banking, and Finance2IACombined Federal Reserve Banks - Bills DiscountedMoney, Banking, and Finance2IACombined Federal Reserve Banks - Bills DiscountedMoney, Banking, and Finance2IAVolume of Commercial Paper Outstanding Business FailuresMoney, Banking, and Finance2IAAverage Stock Price - IndustrialsMoney, Banking, and Finance2IAAverage Stock Price - RailroadsMoney, Banking, and Finance0NBERWholesale Price Index (PPI)Prices2IARaw Materials Price IndexPrices2IASemi Manufactured Goods Price IndexPrices2IAFinished Goods Price IndexPrices2IAIndustrial ProductionProduction3FRB	Banker's Acceptance Rate for New York	Money, Banking, and Finance	0	NBER
Gold Stock  Money, Banking, and Finance  Money, Banking, and Finance  Banks - Loans on Securities  Federal Reserve System Reporting Member Banks - All Other Loans  Federal Reserve System Reporting Member Banks - All Other Loans  Federal Reserve System Reporting Member Banks - Investments  Combined Federal Reserve Banks - Bills Discounted  Combined Federal Reserve Banks - Bills Bought in Open Market  Volume of Commercial Paper Outstanding Business Failures  Average Stock Price - Industrials  Average Stock Price - Railroads  Whoney, Banking, and Finance  Money, Banking, and Finance  Money, Banking, and Finance  Money, Banking, and Finance  Money, Banking, and Finance  January  Money, Banking, and Finance  Money, Banking, and Finance  January	New York Fed - Discount Rate	Money, Banking, and Finance	0	NBER
Money in CirculationMoney, Banking, and Finance2IAFederal Reserve System Reporting Member Banks - Loans on SecuritiesMoney, Banking, and Finance2IAFederal Reserve System Reporting Member Banks - All Other LoansMoney, Banking, and Finance2IAFederal Reserve System Reporting Member Banks - InvestmentsMoney, Banking, and Finance2IACombined Federal Reserve Banks - Bills DiscountedMoney, Banking, and Finance2IACombined Federal Reserve Banks - Bills Bought in Open MarketMoney, Banking, and Finance2IAVolume of Commercial Paper Outstanding Business FailuresMoney, Banking, and Finance2IAAverage Stock Price - IndustrialsMoney, Banking, and Finance2IAAverage Stock Price - RailroadsMoney, Banking, and Finance0NBERWholesale Price Index (PPI)Prices2IARaw Materials Price IndexPrices2IASemi Manufactured Goods Price IndexPrices2IAFinished Goods Price IndexPrices2IAIndustrial ProductionProduction3FRB	Yield on Long-term US Bonds	Money, Banking, and Finance	1	NBER
Federal Reserve System Reporting Member Banks - Loans on Securities  Federal Reserve System Reporting Member Banks - All Other Loans  Federal Reserve System Reporting Member Banks - Investments  Combined Federal Reserve Banks - Bills Discounted  Combined Federal Reserve Banks - Bills Bought in Open Market  Volume of Commercial Paper Outstanding Business Failures  Average Stock Price - Industrials  Average Stock Price - Railroads  Whoney, Banking, and Finance  Money, Banking, and Finance  IA  Money, Banking, and Finance  IA  Money, Banking, and Finance  NBER  Money, Banking, and Finance  NBER  Wholesale Price Index (PPI) Prices  IA  Prices  IA  IA  IA  IA  IA  IA  IA  IA  IA  I	Gold Stock	Money, Banking, and Finance	2	IA
Banks - Loans on Securities Federal Reserve System Reporting Member Banks - All Other Loans Federal Reserve System Reporting Member Banks - Investments Combined Federal Reserve Banks - Bills Discounted Combined Federal Reserve Banks - Bills Bought in Open Market Volume of Commercial Paper Outstanding Business Failures Average Stock Price - Industrials Average Stock Price - Railroads Wholesale Price Index (PPI) Raw Materials Price Index Semi Manufactured Goods Price Index Industrial Production Money, Banking, and Finance  Industrial Price Industrials  Industrial Production  Money, Banking, and Finance  Industrial Production  Money, Banking, and Finance  Industrial Production  Money, Banking, and Finance  Industrial Price Industrial  Industrial Production  Money, Banking, and Finance  Industrial Production  Money, Banking, and Finance  Industrial Price Industrial  Industrial Production  Money, Banking, and Finance  Industrial Price Industrial  Industrial Production  Money, Banking, and Finance  Industrial Price Industrial  Industrial Production  Money, Banking, and Finance  Industrial Production  Money, Banking, and Finance  Industrial Price Industrial  Industrial Production  Money, Banking, and Finance  Industrial Price Industrial	Money in Circulation	Money, Banking, and Finance	2	IA
Federal Reserve System Reporting Member Banks - All Other Loans  Federal Reserve System Reporting Member Banks - Investments  Combined Federal Reserve Banks - Bills Discounted  Combined Federal Reserve Banks - Bills Bought in Open Market  Volume of Commercial Paper Outstanding Business Failures  Average Stock Price - Industrials  Average Stock Price - Railroads  Whoney, Banking, and Finance  Money, Banking, and Finance  Money, Banking, and Finance  Money, Banking, and Finance  Industrials  Money, Banking, and Finance  Industrials  Money, Banking, and Finance  Money, Banking, and Finance  Industrials  Industrial Finance  Indu	Federal Reserve System Reporting Member	Money, Banking, and Finance	2	IA
Banks - All Other Loans Federal Reserve System Reporting Member Banks - Investments  Combined Federal Reserve Banks - Bills Discounted  Combined Federal Reserve Banks - Bills Money, Banking, and Finance Discounted  Combined Federal Reserve Banks - Bills Bought in Open Market  Volume of Commercial Paper Outstanding Business Failures  Average Stock Price - Industrials Average Stock Price - Railroads  Wholesale Price Index (PPI)  Raw Materials Price Index  Prices  Semi Manufactured Goods Price Index  Finished Goods Price Index  Production  Money, Banking, and Finance  Money, Banking, and Finance  Average Stock Price - Railroads  Money, Banking, and Finance  NBER  Prices  IA  IA  Industrial Production  James And Finance  IA  IA  Industrial Production  James And Finance  IA  IA  IA  IA  IA  IA  Industrial Production  James And Finance  James	Banks - Loans on Securities			
Federal Reserve System Reporting Member Banks - Investments  Combined Federal Reserve Banks - Bills Discounted  Combined Federal Reserve Banks - Bills Bought in Open Market  Volume of Commercial Paper Outstanding Business Failures  Average Stock Price - Industrials Average Stock Price - Railroads  Wholesale Price Index (PPI)  Raw Materials Price Index  Semi Manufactured Goods Price Index  Finished Goods Price Index  Ind  Money, Banking, and Finance  Prices  Ind  Ind  Ind  Ind  Ind  Ind  Ind  In	Federal Reserve System Reporting Member	Money, Banking, and Finance	2	IA
Banks - Investments Combined Federal Reserve Banks - Bills Discounted Combined Federal Reserve Banks - Bills Bought in Open Market Volume of Commercial Paper Outstanding Business Failures Average Stock Price - Industrials Average Stock Price - Railroads Wholesale Price Index (PPI) Raw Materials Price Index Prices Finished Goods Price Index Industrial Production  Money, Banking, and Finance Money, Banking, and Finance Money, Banking, and Finance Discounted Money, Banking, and Finance Money, Banking, and Finance Discounted Money, Banking, and Finance Discounted Money, Banking, and Finance Discounted				
Combined Federal Reserve Banks - Bills Discounted Combined Federal Reserve Banks - Bills Bought in Open Market Volume of Commercial Paper Outstanding Business Failures Average Stock Price - Industrials Average Stock Price - Railroads Wholesale Price Index (PPI) Raw Materials Price Index Finished Goods Price Index Industrial Production  Money, Banking, and Finance Money, Banking, and Finance Money, Banking, and Finance Money, Banking, and Finance Prices IA  Money, Banking, and Finance  IA  Money, Banking, and Finance  IA  Money, Banking, and Finance  IA  Money, Banking, and Finance IIA  Money, Banking, and Finance III  IIA  Money, Banking, and Finance III  IIA  Money, Banking, and Finance III  III  III  III  III  III  III  I	·	Money, Banking, and Finance	2	IA
Discounted Combined Federal Reserve Banks - Bills Bought in Open Market  Volume of Commercial Paper Outstanding Business Failures Average Stock Price - Industrials Average Stock Price - Railroads Money, Banking, and Finance Average Stock Price - Railroads Wholesale Price Index (PPI) Raw Materials Price Index Prices				
Combined Federal Reserve Banks - Bills Bought in Open Market  Volume of Commercial Paper Outstanding Business Failures Average Stock Price - Industrials Average Stock Price - Railroads Money, Banking, and Finance Average Stock Price - Railroads Money, Banking, and Finance Average Stock Price - Railroads Money, Banking, and Finance O NBER  Wholesale Price Index (PPI) Prices Prices IA  Raw Materials Price Index Prices Prices IA  Finished Goods Price Index Prices Prices IA  Finished Goods Price Index Prices Production  Samking, and Finance Index Index Index Prices Index Prices Index Prices Index Prices Index Index Prices Index Index Prices Index Prices Index In		Money, Banking, and Finance	2	IA
Bought in Open Market  Volume of Commercial Paper Outstanding Business Failures  Average Stock Price - Industrials  Average Stock Price - Railroads  Wholesale Price Index (PPI)  Raw Materials Price Index  Prices  Prices  Prices  IA  Money, Banking, and Finance  NBER  Money, Banking, and Finance  NBER  Prices  IA  Raw Materials Price Index  Prices  IA  Finished Goods Price Index  Prices  Prices  IA  Finished Goods Price Index  Prices			_	
Volume of Commercial Paper OutstandingMoney, Banking, and Finance2IABusiness FailuresMoney, Banking, and Finance2IAAverage Stock Price - IndustrialsMoney, Banking, and Finance0NBERAverage Stock Price - RailroadsMoney, Banking, and Finance0NBERWholesale Price Index (PPI)Prices2IARaw Materials Price IndexPrices2IASemi Manufactured Goods Price IndexPrices2IAFinished Goods Price IndexPrices2IAIndustrial ProductionProduction3FRB		Money, Banking, and Finance	2	IA
Business FailuresMoney, Banking, and Finance2IAAverage Stock Price - IndustrialsMoney, Banking, and Finance0NBERAverage Stock Price - RailroadsMoney, Banking, and Finance0NBERWholesale Price Index (PPI)Prices2IARaw Materials Price IndexPrices2IASemi Manufactured Goods Price IndexPrices2IAFinished Goods Price IndexPrices2IAIndustrial ProductionProduction3FRB		3.6		T.A.
Average Stock Price - IndustrialsMoney, Banking, and Finance0NBERAverage Stock Price - RailroadsMoney, Banking, and Finance0NBERWholesale Price Index (PPI)Prices2IARaw Materials Price IndexPrices2IASemi Manufactured Goods Price IndexPrices2IAFinished Goods Price IndexPrices2IAIndustrial ProductionProduction3FRB	1			
Average Stock Price - RailroadsMoney, Banking, and Finance0NBERWholesale Price Index (PPI)Prices2IARaw Materials Price IndexPrices2IASemi Manufactured Goods Price IndexPrices2IAFinished Goods Price IndexPrices2IAIndustrial ProductionProduction3FRB				
Wholesale Price Index (PPI)Prices2IARaw Materials Price IndexPrices2IASemi Manufactured Goods Price IndexPrices2IAFinished Goods Price IndexPrices2IAIndustrial ProductionProduction3FRB	~			
Raw Materials Price IndexPrices2IASemi Manufactured Goods Price IndexPrices2IAFinished Goods Price IndexPrices2IAIndustrial ProductionProduction3FRB	9	J	_	
Semi Manufactured Goods Price IndexPrices2IAFinished Goods Price IndexPrices2IAIndustrial ProductionProduction3FRB	` '			
Finished Goods Price Index Prices 2 IA Industrial Production Production 3 FRB				
Industrial Production Production 3 FRB				IA
	Finished Goods Price Index	Prices		IA
Department Store Sales Retail and Consumption 2 IA	Industrial Production	Production	3	FRB
	Department Store Sales	Retail and Consumption	2	IA
Total Freight Car Loadings Transport 2 IA	Total Freight Car Loadings	Transport	2	IA
Revenue Per Freight Ton-Mile Transport 2 NBER	Revenue Per Freight Ton-Mile	Transport	2	NBER

<sup>\*</sup> The labour variables from the 1936 revision are used for estimation. Using the previous editions of the variables instead does not alter the results.

#### B Illustrations of key variables

Here, we plot key macroeconomic and financial variables to illustrate the evolution of economic conditions in our sample countries. The first row contains ex ante real interest rate(s), nominal interest rate(s), and expected year-on-year inflation rate, the second row price level, money supply, and output (or its proxy), the third row exports, imports, and trade balance, and the last row stock price, clearing, and bankruptcies. The entries are omitted if the corresponding variables are not available (with the resulting shifts in the locations of the rest of the variables if appropriate). For detailed information regarding the key event date(s) (the vertical line(s) on the figures below; the green vertical dotted line gives our dating of the end of the gold standard regime), refer to Section 4.

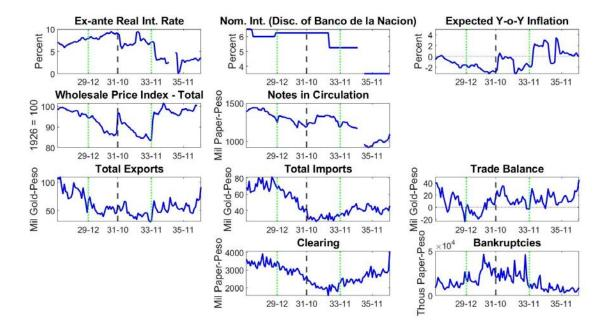


Figure B.1: Argentina

December 1929 – suspension of the currency board.

October 1931 – exchange control.

November 1933 – devaluation and currency reforms.

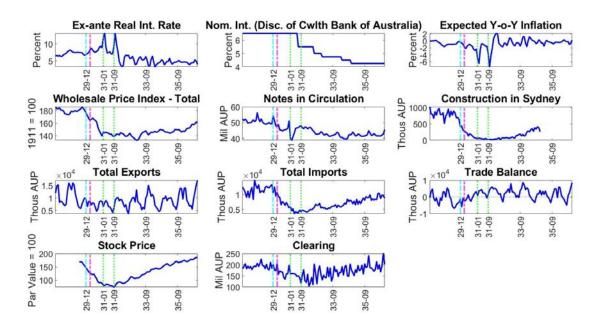


Figure B.2: Australia

December 1929 – official suspension of the gold standard.

March 1930 – devaluation (corresponding to the magenta vertical dash-dotted line). January 1931 – devaluation.

September 1931 – UK suspension of the gold standard.

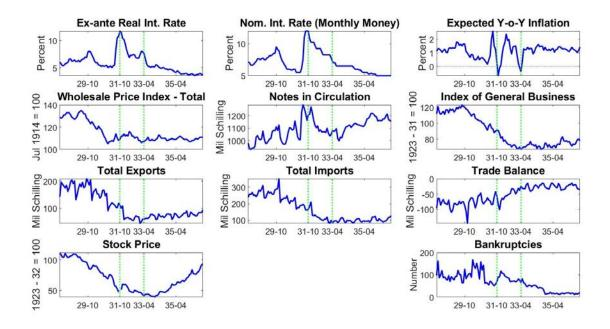


Figure B.3: Austria

October 1931 – devaluation. April 1933 – devaluation.

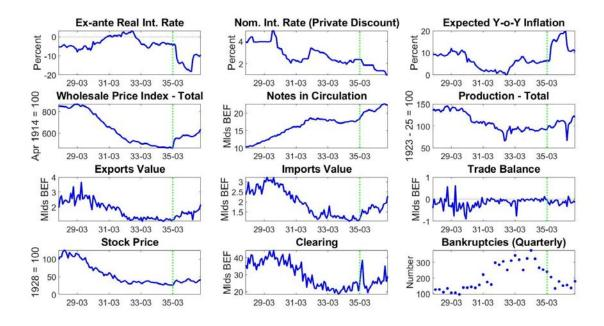


Figure B.4: Belgium

March 1935 – official suspension of the gold standard, devaluation, and exchange control.

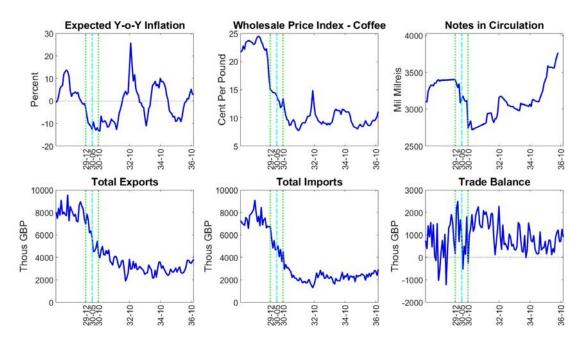


Figure B.5: Brazil

December 1929 – devaluation.

May 1930 – suspension of gold shipments.

October 1930 – suspension of the redemption of notes into gold.

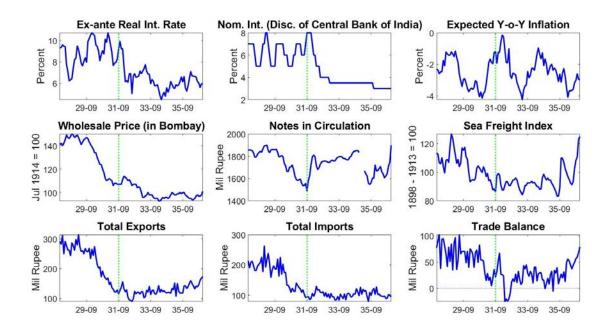


Figure B.6: British India

September 1931 – UK suspension of the gold standard and devaluation.

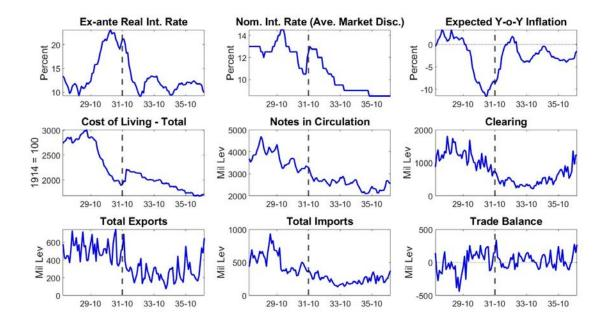


Figure B.7: Bulgaria

October 1931 – exchange control.

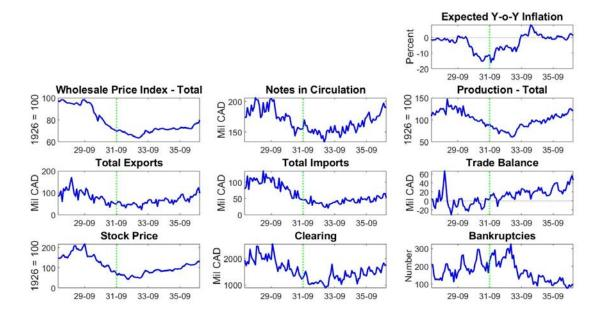


Figure B.8: Canada

September 1931 – devaluation.

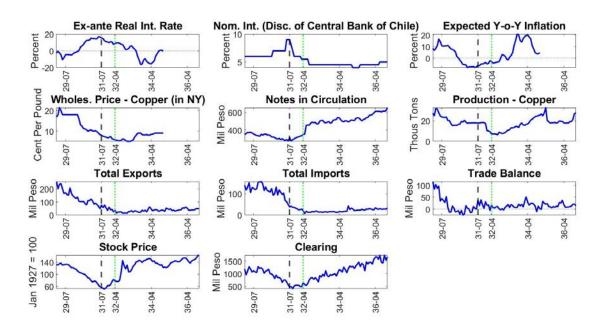


Figure B.9: Chile

July 1931 – exchange control.

April 1932 – official suspension of the gold standard and devaluation.

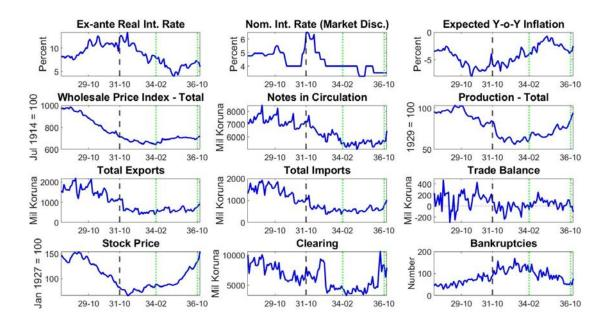


Figure B.10: Czechoslovakia

October 1931 – exchange control. February 1934 – devaluation. October 1936 – devaluation.

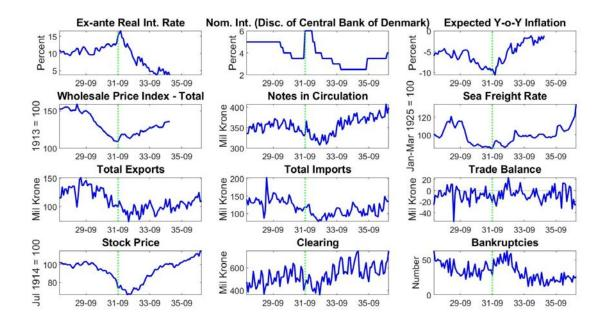


Figure B.11: Denmark

September 1931 – official suspension of the gold standard and devaluation.

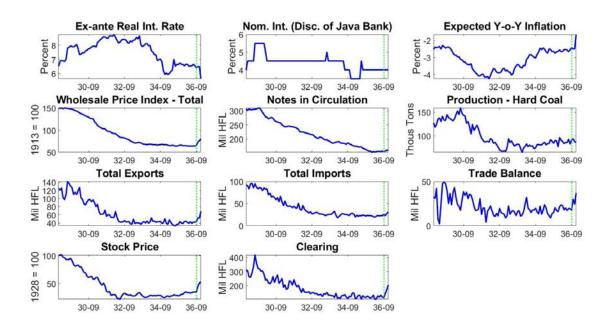


Figure B.12: Dutch Indies

September 1936 – Dutch suspension of the gold standard.

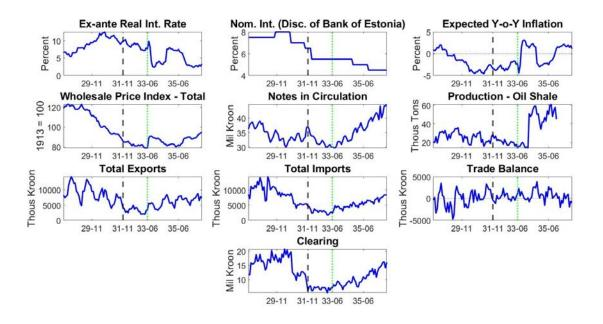


Figure B.13: Estonia

November 1931 – exchange control.

June 1933 – official suspension of the gold standard and devaluation.

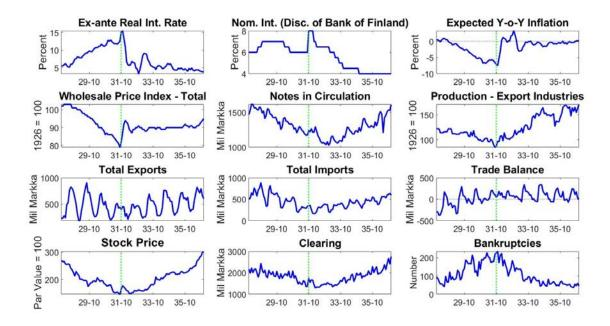


Figure B.14: Finland

October 1931 – official suspension of the gold standard and devaluation.

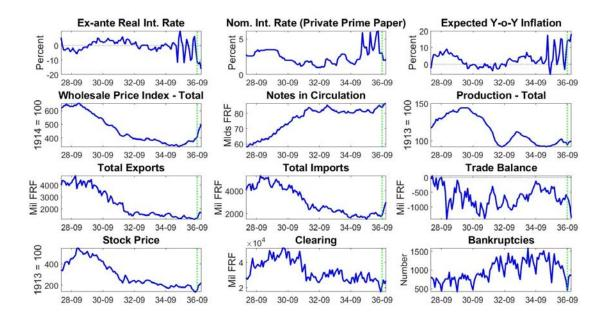


Figure B.15: France

September 1936 – devaluation.

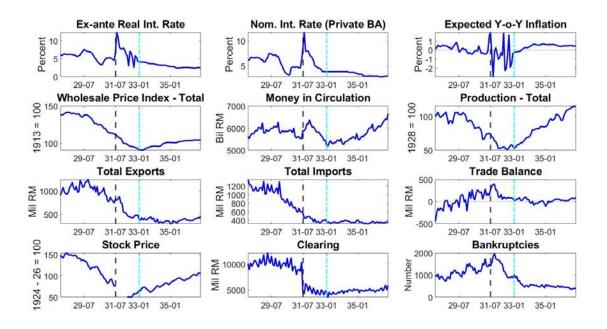


Figure B.16: Germany

July 1931 – exchange control. January 1933 – Adolf Hitler's rise to power.

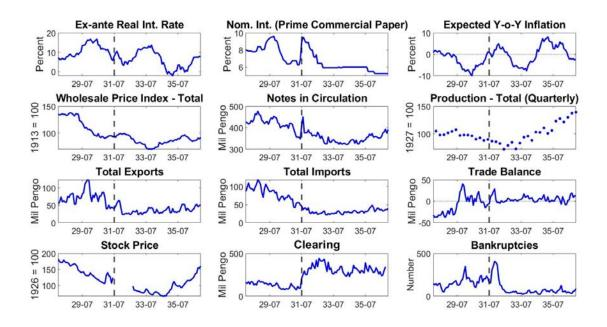


Figure B.17: Hungary

July 1931 – exchange control.

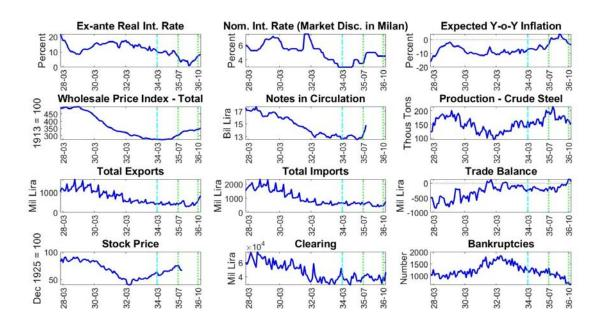


Figure B.18: Italy

March 1934 – devaluation. July 1935 – abolition of the 40% reserve requirement for paper money. October 1936 – devaluation.

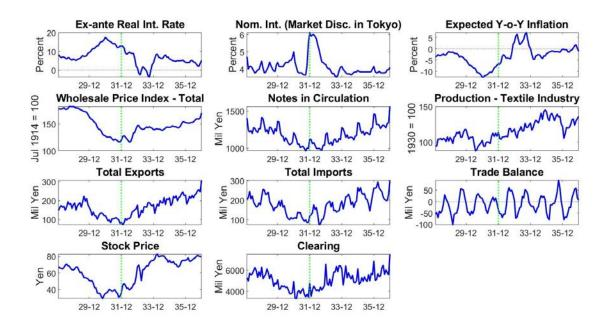


Figure B.19: Japan

December 1931 – official suspension of the gold standard and devaluation.

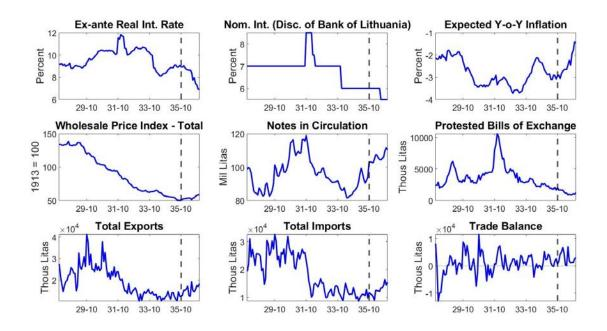


Figure B.20: Lithuania

October 1935 – exchange control.

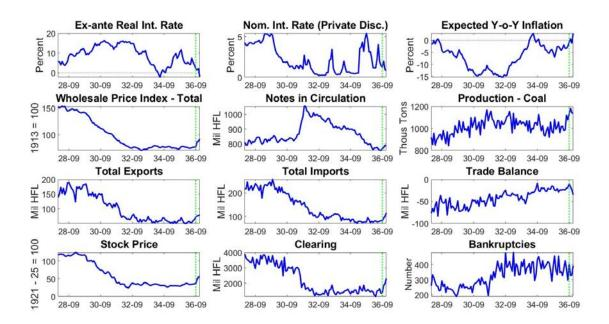


Figure B.21: Netherlands

September 1936 – official suspension of the gold standard and devaluation.

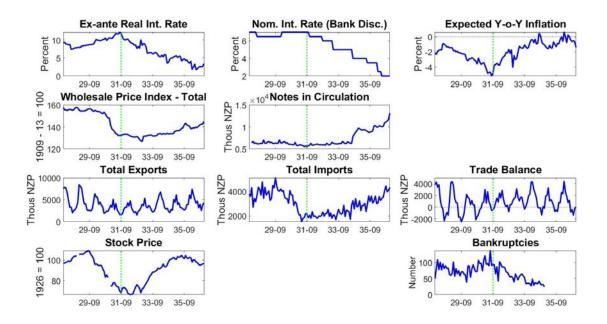


Figure B.22: New Zealand

September 1931 – official suspension of the gold standard.

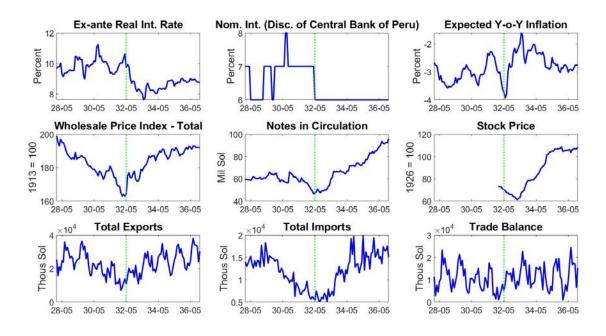


Figure B.23: Peru

May 1932 – official suspension of the gold standard and devaluation.

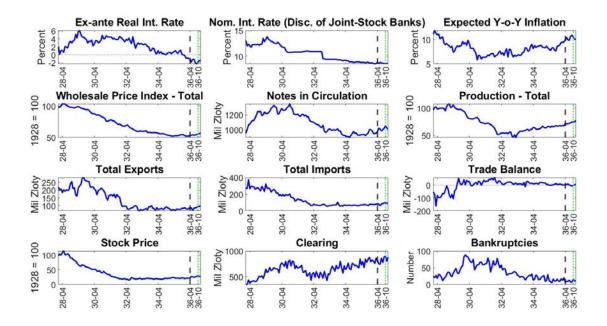


Figure B.24: Poland

April 1936 – exchange control. October 1936 – devaluation.

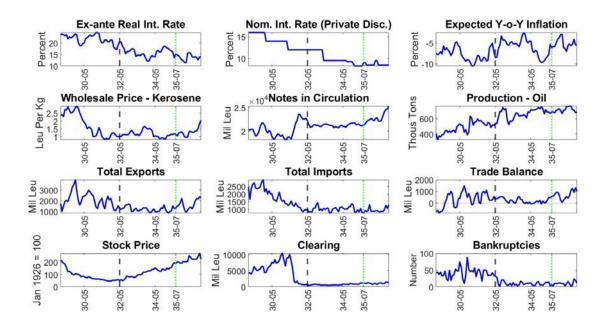


Figure B.25: Romania

May 1932 – exchange control. July 1935 – devaluation.

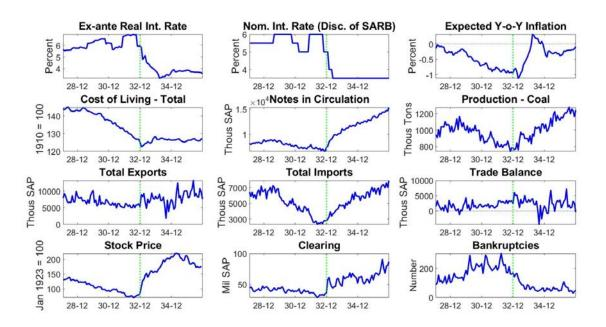


Figure B.26: South Africa

December 1932 – official suspension of the gold standard.

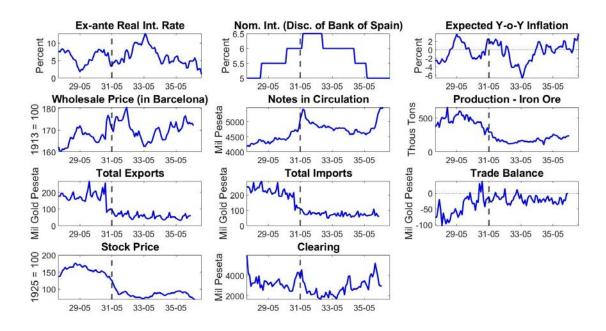


Figure B.27: Spain

May 1931 – exchange control.

Spain did not return to the gold standard after World War I. The data set is incomplete due to the Civil War that started in July 1936.

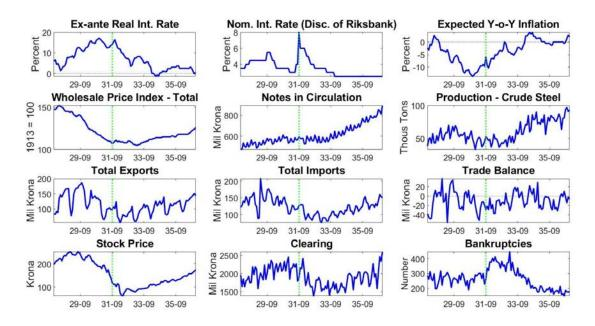


Figure B.28: Sweden

September 1931 – official suspension of the gold standard and devaluation.

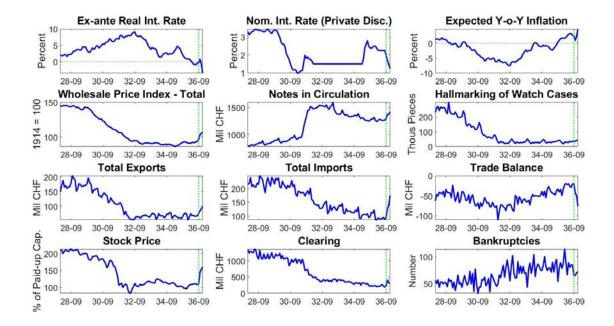


Figure B.29: Switzerland

September 1936 – devaluation.

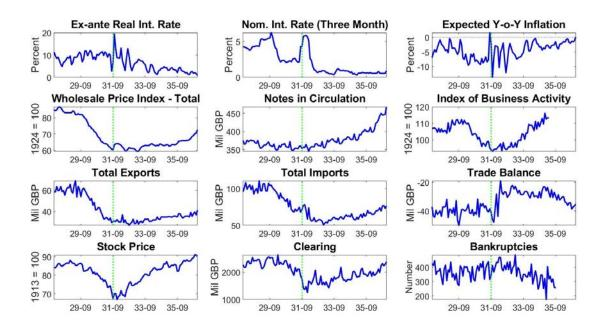


Figure B.30: United Kingdom

September 1931 – official suspension of the gold standard and devaluation.

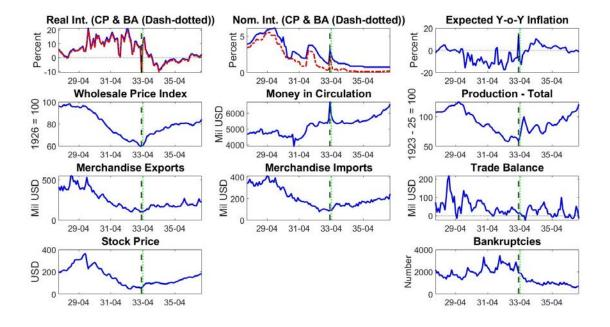


Figure B.31: United States

CP - prime commercial paper rate (blue solid); BA - New York banker's acceptance rate (red dash-dotted).

March 1933 – exchange control (corresponding to the black vertical dashed line).

April 1933 – official suspension of the gold standard and devaluation.

## C Dating the departure from the gold standard for Group D countries

In Australia and New Zealand private banks managed the exchange rate, which was quoted as a premium or a discount vis à vis sterling; Drummond (1981, p. 100) comments that people in the two countries tended to assume that a pound was a pound wherever it had been issued, and that while prior to 1925 "the premiums and discounts had sometimes been sizable", "this had appeared unnatural." Faced with chronic balance of payments problems, in December 1929 the Australian government introduced legislation allowing it, operating in conjunction with the Commonwealth Bank, to require that other banks disclose their gold holdings; to require that gold be exchanged for Australian notes; and to ban the export of gold. The League of Nations (1937, p. 16) regarded this as an official suspension of the gold standard, but that was not how the government viewed it. The following month, faced with further gold losses, the Bank exercised its right to requisition gold holdings, and Schedvin (1988, p. 125) writes that "There is little doubt that the gold standard was, in fact, abandoned" then – but the authorities had chosen this option, rather than the alternative of banning gold exports, precisely because the latter would have been seen as unequivocally abandoning the gold peg. Schedvin argues that trying to keep the "myth" of gold standard adherence alive made sense, and that the myth persisted until mid-1930 (p. 126).

The Australian pound had been slipping in value relative to sterling since October 1929 but as mentioned earlier there was nothing unusual about this. By April 1930 it was 6% below par and there was a further modest devaluation in October to 9 below par. But it was the abrupt movement to 30 below par in January 1931 (Figure C.1) that in the eyes of most commentators marked the real devaluation (Eichengreen, 1992, pp. 235-6; Schedvin, 1988, pp. 164-8). Writing on January 10, The Economist commented approvingly that "now that a more nearly "true" exchange rate has been established, the normal economic forces should come into play." It seems reasonable to date Australia's departure to this date, although it should be noted that the exchange rate remained pegged against sterling at a new lower rate for the best part of a year. Indeed, in February the newly elected Premier of New South Wales urged "the abandonment of the gold standard", a course of action that was opposed by the Chairman of the Commonwealth Bank in the following month (Brown, 1940, pp. 877-8). One could therefore also argue that it was sterling's departure from gold in September that marked the real rupture in the Australian case: Table I lists both January and September 1931 as potential departure dates.

 $<sup>^{35}</sup>$  "Australian Exchange Developments."  ${\it Economist},\,10$  Jan. 1931, p. 59+.

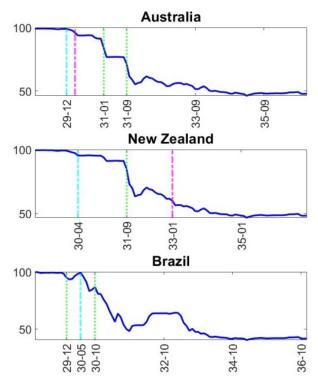


Figure C.1: Currencies' gold value (percentage of parity)

Turning to New Zealand, the country's pound gradually slipped against sterling in the early years of the depression, reaching a rate of £NZ110 to £stg100 by early 1931. The League of Nations lists a devaluation or depreciation as occurring in April 1930, and both Brown, and Obstfeld and Taylor, date New Zealand's departure to that month. But the depreciation was viewed by the banks as undesirable and, hopefully, temporary: it was also relatively minor as Figure C.1 indicates. During 1932 there were growing calls for devaluation against sterling, however, and the government finally acceded to these calls in January 1933 (Fleming, 1997; Singleton, 2003). By that time, however, sterling itself had abandoned gold: we therefore favour dating New Zealand's departure to September 1931, when the UK left, and Figure C.1 strongly suggests that this did indeed mark the real break with gold.<sup>36</sup>

Dating Brazil's departure is tricky. By the end of 1929 it had become very difficult for investors to obtain gold in exchange for currency: gold and foreign exchange reserves were being preserved "for the sake of appearances" (Brown, 1940, p.897; Eichengreen, 1992, p. 238). As Table I shows several authors date Brazil's departure from gold to December 1929. However, a bigger rupture seems to have been the suspension of gold shipments in May 1930: this coincided with the beginning of a sharp slide in the value of the milreis that continued into the following year (Eichengreen, 1992, p. 239; Figure C.1). In October 1930 the government suspended the redemption of notes into gold, and Smith (1934, p. 442) comments that with this "the actual working of the gold standard in Brazil came to an end." According to Brown (1940, p. 897), by the stage a new revolutionary government came to power in late October Brazil had "practically completed a transition to what was in effect,

<sup>&</sup>lt;sup>36</sup>September 1931 is also when the League of Nations considered New Zealand to have officially suspended the link with gold, and Kemmerer (1954) also favours a 1931 departure.

if not in form, a single government note issue and a pure paper standard." In November the *Caixa de Estabilizacao*, whose function had been to convert paper currency into gold, was abolished: the Economist commented that "The exchange of notes for gold is, therefore, in suspense and the currency position as a whole is obscure." A good case could be made for several dates: we favour October 1930, but include December 1929 as another possible candidate in light of the existing literature.

When Austria imposed exchange controls in October 1931 the schilling was trading at a 10-15% discount on informal markets; by November the discount had risen to over 34%, a dramatic shift. By this stage, according to the official history of the Austrian Central Bank, "Policy makers did not, in actual fact, truly consider reinstating the gold parity of the schilling." When in March 1933 the government decreed that "all liabilities in gold or foreign exchange had to be settled at the intrinsic value prevailing at the contract date," this was merely an acknowledgment "that the schilling had been devalued" (Jobst and Kernbauer, 2016, pp. 180, 183; Eichengreen, 1992, p. 269). It thus seems reasonable to date Austria's departure to October 1931, as do both Brown, and Obstfeld and Taylor, although a case could also be made for the September 1931 date favoured by Wolf (2008), by which time black market rates were already diverging from parity.

On the other hand, at the end of October 1931 the Economist was reporting that the Austrian government regarded the schilling as being "perfectly stable" and that it was therefore refusing to prohibit "gold clauses" in commercial invoicing (specifying that payments be made in terms of gold) since in any event such clauses were "of purely theoretical significance." In April 1933, however, the Central Bank permitted the sale in private clearing of "all incoming foreign currencies (not only those derived from the export trade, as heretofore)". The Economist commented that "The foreign exchange regulations, in fact, in so far as they apply to the compulsory exchange rate of the schilling, have been withdrawn, and it is now publicly known that the schilling has dropped by 30 to 32 per cent." The Austrian public, it noted, was following these developments "with anxiety." The League of Nations (1937) dated Austria's official suspension of the gold standard to this month, and it seems that the official recognition of what had become de facto reality, combined with the abandonment of the remaining legislative props to the gold standard, may have mattered for expectations. We therefore consider two potential departure dates for Austria: October 1931 and April 1933.

Czechoslovakia imposed exchange controls in October 1931, and then devalued against gold in both February 1934 and October 1936. We consider both of these dates, although Eichengreen notes that the first devaluation "was not used as an occasion to expand domestic credit" (Eichengreen, 1992, p. 365). Finally, Italy is listed by the League of Nations as having depreciated or devalued in March 1934, and two months later exchange controls were introduced. In May 1935 the *Sovrintendenza allo scambio delle valute* was created, for the purpose of managing foreign exchange. A greater turning point, in terms of what matters to us, arguably came in July 1935 when the 40% reserve requirement regarding

<sup>&</sup>lt;sup>37</sup>"Brazil." Commercial History and Review of 1930. *Economist*, 14 Feb. 1931, p. 32+.

<sup>&</sup>lt;sup>38</sup> "Austria." *Economist*, 31 Oct. 1931, p. 807+.

<sup>&</sup>lt;sup>39</sup> "Austria." Economist, 22 Apr. 1933, p. 862+.

 $<sup>^{40}</sup>$ We are grateful to Gianni Toniolo for pointing this out to us.

paper money was abolished, allowing the government to monetize a greater portion of its budget deficits. In Luigi Einaudi's view the shift meant that the future of the lira would no longer be determined by gold reserves, since these could now be replaced by government paper, but by the supply of and demand for the currency. The lira remained overvalued, however, and the gold standard was definitively abandoned in October 1936 (Toniolo, 1980, pp. 290, 293–5; Fratianni and Spinelli, 1997, pp. 153-4). We consider both July 1935 and October 1936 as candidate dates.

## D Yield curve evidence from the US and UK

The travails of President Roosevelt in 1933 place the United States in our Group C of countries that abandoned the gold standard in stages.<sup>41</sup> Our estimated dynamic factor model nevertheless identifies a clear turnaround in expected inflation and the ex ante real interest rate in April and May 1933.<sup>42</sup> In this section we fact-check this result against evidence from US bond markets. It is well-known that bond term premia have predictive power for future economic activity, so if expectations of future inflation were really revised upwards in 1933 then we would expect to see that also reflected in bond term premia.<sup>43</sup> The results are shown in Figure D.1. We measure the bond term premium as the difference between the yield to maturity on 10 and 3-year zero coupon government bonds, as estimated for the US by Hall and Sargent (2011).

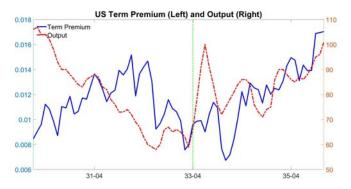


Figure D.1: Term premium and output in the US

The trends in the US bond term premium in Figure D.1 are consistent with our dynamic factor model estimates and our narrative that leaving the gold standard was instrumental in shifting expectations. The term premium narrowed with the deflationary expectations of 1932 and early 1933, only starting to widen from April 1933 onwards as bond markets priced in increased expectations of future inflation. There is a temporary reversal in the bond term premium at the beginning of 1934, but the broad picture that emerges is one of a V-shaped evolution in both the bond term premium and output, with the bottom of the V occurring around the time the US left the gold standard.

The corresponding analysis for the UK is in Figure D.2, which plots the term premium implied by estimates of the yields on 3 and 10-year zero coupon government bonds from Ellison and Scott (2020). The bond term premium narrowed in the run up to the UK leaving the gold standard in September 1931, as it did in the US before their departure in April

<sup>&</sup>lt;sup>41</sup>Edwards (2018) provides an entertaining narrative account of events at this time.

<sup>&</sup>lt;sup>42</sup>See Figures 2 and 6.

<sup>&</sup>lt;sup>43</sup>Bond term premia have predictive power for future economic activity under the expectations hypothesis of the term structure of interest rates, where long rates are a function of current and future expected short rates. If expectations of future inflation and output are revised upwards then the term premia on long bonds should increase, as bond market participants expect that the yield on short bonds will rise in the future as the monetary authority responds to inflationary pressures. See Estrella and Mishkin (1997) for more on this argument.

1933. However, the post-departure experience of the UK was notably different. The UK term premium remained relatively compressed until the Lausanne Conference in July 1932 and the cancellation of the Young Plan in August 1932, at which point it widened dramatically. The evidence from the term premium therefore matches that from our dynamic factor model estimates in Figure 4, which describe a period of volatility occurring before a pronounced increase in expected inflation. Neither our dynamic factor model nor bond markets suggest that leaving the gold standard had an immediate and unambiguous impact on UK expectations.

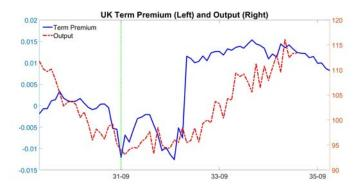


Figure D.2: Term premium and output in the UK

<sup>&</sup>lt;sup>44</sup>Ellison et al. (2019) discuss the Lausanne Conference and the Young Plan from a UK perspective.

## E Synthetic matching for constructing counterfactual outcomes

This appendix briefly explains how synthetic control works and then provides the additional detail regarding the construction of counterfactual outcomes in Section 7. For more information on the methodology, see the latest survey by Abadie (2019).

The synthetic control method, which generalises the baseline diff-in-diff treatment evaluation method to allow for the time-varying unobservable component, constructs a synthetic treatment unit that was not treated (i.e., counterfactual) using a pool of control units and compares the outcome of the actually treated to that of the synthetic counterpart to infer the causal effect of the treatment. There are two weights employed in the estimation procedure, one for the control units (denoted by w) and the other for the control variables (denoted by v). The criterion function for w is obtained by first taking the quadratic distance of the value of each control variable for the treatment unit to the weighted average (by w) of the values of the same control variable across the control units, and then taking the weighted average (by v) of these across the control variables. Minimising this determines w for a given v. v is in turn obtained by minimising the sum of the quadratic distance of the value of the dependent variable for the treatment unit to the weighted average (by w) of the values of the dependent variable across the control units, for a given w. Iterating on these minimisation routines until convergence produces the optimal w and v. Finally, taking the weighted average of the control units with the optimal w delivers the synthetic treatment unit. Naturally, we focus on w here as this informs the data-driven affinity of the control units to the treatment unit. It is important that only pre-treatment values of the control and dependent variables are used for estimation to satisfy the identifying assumption.

In our study, we use the synthetic control method to estimate what would have happened in our sample countries if they had not left the gold standard when they actually did. The data limitation constrains us to consider only the Sterling area countries whose departures from the gold standard occurred before the end of 1931. For the countries that departed the gold standard at a later time, we do not have enough control group countries to construct satisfactory synthetic counterparts. Of the Sterling area countries, we were able to produce successful synthetic counterparts for Australia, Denmark, Finland, New Zealand, and Sweden. Here, we take the UK departure from the gold standard in September 1931 as the timing of the treatment for these countries. This choice allows us to control for the anticipation effect of the UK departure on Finland (which left in October 1931) (see Abadie, 2019) whose departure was almost certainly triggered by the former. Using the actual departure date for Finland does not change the result.

Now, we present relevant information that was omitted from Section 7 in the interest of space. First, we demonstrate how well the synthetic countries approximate the treatment countries in terms of the control variables. For each treatment country, we use the most parsimonious model specification possible to produce the synthetic counterpart. First, we give the results for ex ante real interest rate which is based on the country weights (w above) in Table V. Population, GDP per capita, and inflation are useful for matching the slope and the curvature of real interest rate, and lagged real interest rate (relative to the treatment

date) for matching the level. For the latter, we choose the dates that allow us to match the pre-treatment path of real interest rate as well as possible. Note that "Pop" in the table stands for population and "GDP" per capita GDP.

Australia			Denmark			Finland		
Control	Actual	Synthetic	Control	Actual	Synthetic	Control	Actual	Synthetic
Log Pop 1930	6.81	6.98	Log Pop 1930	6.55	6.82	Log Pop 1930	6.54	7.18
Log GDP 1930	3.67	3.54	Log GDP 1930	3.73	3.56	Log GDP 1930	3.43	3.52
Ave Y-o-Y Inf.	-7.43	-12.47	Real Int. 11-29	9.76	10.46	Ave Y-o-Y Inf.	-6.65	-12.29
Real Int. 03-29	7.53	7.40	Real Int. 05-30	11.56	10.84	Real Int. 08-29	9.14	9.53
Real Int. 05-30	8.17	7.96	Real Int. 09-30	11.96	12.30	Real Int. 11-29	9.54	9.76
Real Int. 10-30	8.97	8.79	Real Int. 05-31	12.52	11.39	Real Int. 11-30	11.71	11.71
Real Int. 04-31	7.32	8.76				Real Int. 02-31	12.88	12.64
New Zealand			Sweden					
Control	Actual	Synthetic	Control	Actual	Synthetic			
Log Pop 1930	6.17	7.02	Log Pop 1930	6.79	6.92			
Log GDP 1930	3.70	3.58	Log GDP 1930	3.63	3.71			
Ave Y-o-Y Inf.	-3.91	-11.31	Real Int. 09-29	11.94	11.59			
Real Int. 08-29	8.60	9.05	Real Int. 04-30	15.21	13.61			
Real Int. 01-30	9.49	9.17	Real Int. 11-30	17.18	16.10			
Real Int. 03-31	10.79	11.48	Real Int. 04-31	13.48	14.60			
Real Int. 07-31	11.66	11.28						

Broadly speaking, the synthetic treatment countries closely resemble the treatment countries in terms of the selected control variables. The data idiosyncracy does make the New Zealand case more challenging than others, but we still obtain a reasonable match as also seen in Figure VI.

Next, we present the results for realised year-on-year inflation. Due to the data characteristics, we were able to match only the three Nordic countries successfully this time. The table below compares the actual and synthetic treatment countries in terms of the selected control variables.

Denmark			Finland			Sweden		
Control	Actual	Synthetic	Control	Actual	Synthetic	Control	Actual	Synthetic
Log Pop 1930	6.55	6.78	Log Pop 1930	6.54	7.03	Log Pop 1930	6.79	7.05
Log GDP $ 1930$	3.73	3.75	Log GDP 1930	3.43	3.55	Log GDP 1930	3.63	3.57
Inf. 02-29	4.61	-0.55	Inf. 03-29	-2.91	-1.57	Inf. 05-29	-7.89	-5.06
Inf. 10-29	-0.67	-1.81	Inf. 10-29	-4.95	-6.45	Inf. 10-29	-4.83	-6.42
Inf. 02-30 Inf. 02-31	-11.95 -16.43	-9.29 -15.84	Inf. 03-30 Inf. 02-31	-8.00 -7.53	-11.56 -12.65	Inf. 03-30 Inf. 10-30	-13.19 -14.49	-13.25 -14.50

Again, the resulting synthetic treatment countries are broadly similar to the actual treatment countries in their pre-treatment characteristics. The right panel of Figure VI indicates satisfactory matches also in terms of the pre-treatment path of realised inflation.

The country weights (w above) used for constructing the synthetic treatment countries are as follows:

	Denmark	Finland	Sweden
Belgium	0.3045		
Czechoslovakia		0.7482	0.6580
Netherlands	0.2841		0.2305
Romania	0.0020		
Switzerland	0.4094	0.2518	0.1115

Note that large countries in the control group such as France, Germany, and the US receive zero weights in all the cases. Given the small open economy characteristics of the treatment countries, it is reassuring to see this because the result otherwise may indicate an identification failure.

The results above are robust to alternative selections of the control group, for instance if we include Bulgaria, Germany, and Hungary which imposed exchange controls but did not leave the gold standard formally, and furthermore Argentina and Austria whose gold standard departure dates are also ambiguous. They also pass placebo tests in which the control group countries are treated as if they belong to the treatment group and leave-one-out tests which check whether estimates are driven by an influential control country, for instance a close trade partner.<sup>45</sup>

 $<sup>^{45}</sup>$ Because these are routine robustness checks, they are not included here.

## Supplementary References

- Abadie, A. (2019). Using Synthetic Controls: Feasibility, Data Requirements, and Methodological Aspects [Forthcoming]. *Journal of Economic Literature*.
- Edwards, S. (2018). American Default: The Untold Story of FDR, the Supreme Court, and the Battle over Gold. Princeton University Press.
- Ellison, M., Sargent, T. J. and Scott, A. (2019). Funding the Great War and the Beginning of the End for British Hegemony. In E. Dabla-Norris (Ed.), *Debt and Entanglements Between the Wars* (pp. 59–79). Washington: International Monetary Fund.
- Ellison, M. and Scott, A. (2020). Managing the UK National Debt 1694–2018. American Economic Journal: Macroeconomics, 12(3), 227–57.
- Estrella, A. and Mishkin, F. (1997). The Predictive Power of the Term Structure of Interest Rates in Europe and the United States: Implications for the European Central Bank. European Economic Review, 41(7), 1375–1401.
- Fleming, G. (1997). Keynes, Purchasing Power Parity and Exchange Rate Policy in New Zealand During the 1930s Depression. *New Zealand Economic Papers*, 31, 1–14.
- Fratianni, M. and Spinelli, F. (1997). A Monetary History of Italy. Cambridge University Press.
- Hall, G. J. and Sargent, T. J. (2011). Interest Rate Risk and Other Determinants of Post-WWII US Government Debt/GDP Dynamics. American Economic Journal: Macroeconomics, 3(3), 192–214.
- Jobst, C. and Kernbauer, H. (2016). The Quest for Stable Money. Central Banking in Austria 1816-2016. Frankfurt: Campus Verlag.
- Schedvin, C. (1988). Australia and the Great Depression: A Study of Economic Development and Policy in the 1920s and 1930s. Melbourne: Sydney University Press in Association with Oxford University Press.
- Singleton, J. (2003). New Zealand in the Depression: Devaluation without a Balance-of-Payments Crisis. In T. Balderston (Ed.), *The World Economy and National Economies in the Interwar Slump* (pp. 172–190). London: Palgrave Macmillan UK.
- Toniolo, G. (1980). L'economia dell'Italia Fascista (1. ed.) Roma; Bari: Laterza.