NBER WORKING PAPER SERIES

FIDUCIARY DUTY AND THE MARKET FOR FINANCIAL ADVICE

Vivek Bhattacharya Gaston Illanes Manisha Padi

Working Paper 25861 http://www.nber.org/papers/w25861

NATIONAL BUREAU OF ECONOMIC RESEARCH

1050 Massachusetts Avenue Cambridge, MA 02138 May 2019

We are grateful to the Wharton Consumer Analytics Initiative for organizing the collaboration with the data sponsor, as well as to many people at the data sponsor for assistance in understanding the dataset and the industry. We would like to thank Kenneth Ayotte, Iván Canay, Ignacio Cuesta, George Deltas, Mark Egan, Daniel Garrett, Dan Green, Igal Hendel, Ali Hortaçsu, Robert Jackson, S.P. Kothari, Neale Mahoney, Gregor Matvos, Dina Mayzlin, Frank Partnoy, Rob Porter, Jim Poterba, Mar Reguant, Jimmy Roberts, Nancy Rose, Brad Shapiro, and Paulo Somaini for helpful comments, as well as participants at the 4th Rome Junior Conference on Applied Microeconomics, the American Law and Economics Association Meetings, Berkeley Law School, Duke Law, the International Industrial Organization Conference, Michigan, Michigan State, the Summer Institute on Competitive Strategy at UC Berkeley, the SEC Conference on Financial Regulation, the SITE session on Financial Regulation, University of Illinois College of Law, and University of Toronto Faculty of Law. Matias Escudero and David Stillerman provided excellent research assistance. Bhattacharya and Illanes acknowledge financial support from the National Science Foundation under Grant No. SES 1824463, the Center for the Study of Industrial Organization at Northwestern, and the Northwestern Institute on Complex Systems. Padi acknowledges support from NSF Social, Behavioral and Economic Sciences Fellowship, Award Number 1715010, and the Center for Equitable Growth. All errors are our own. The views expressed herein are those of the authors and do not necessarily reflect the views of the National Bureau of Economic Research.

NBER working papers are circulated for discussion and comment purposes. They have not been peer-reviewed or been subject to the review by the NBER Board of Directors that accompanies official NBER publications.

© 2019 by Vivek Bhattacharya, Gaston Illanes, and Manisha Padi. All rights reserved. Short sections of text, not to exceed two paragraphs, may be quoted without explicit permission provided that full credit, including © notice, is given to the source.

Fiduciary Duty and the Market for Financial Advice Vivek Bhattacharya, Gaston Illanes, and Manisha Padi NBER Working Paper No. 25861 May 2019, Revised May 2020 JEL No. G23,G28,K15,L51,L84

ABSTRACT

Fiduciary duty aims to solve principal-agent problems, and the United States is in the middle of a protracted debate surrounding the merits of extending it to all financial advisers. Leveraging a transaction-level dataset of deferred annuities and state-level variation in common law fiduciary duty, we find that it raises risk-adjusted returns by 25 bp. Through the lens of a model of entry and advice provision, we argue that this effect can be due to both an increase in compliance costs (a fixed cost channel) and a direct constraint on low-quality advice (an advice channel), and we show how to disentangle these two effects. Model estimates indicate that the advice channel is the dominant force in explaining the observed results, and counterfactual simulations suggest that further increases in the stringency of fiduciary duty, such as a federal fiduciary standard, will continue to improve advice.

Vivek Bhattacharya
Department of Economics
Northwestern University
2211 Campus Drive
Evanston, IL 60208
and NBER
vivek.bhattacharya@northwestern.edu

Manisha Padi UC Berkeley 225 Bancroft Way Berkeley, CA 94720 mpadi@berkeley.edu

Gaston Illanes
Department of Economics
Northwestern University
Kellogg Global Hub, Room 3421
2211 Campus Drive
Evanston, IL 60208
and NBER
gaston.illanes@northwestern.edu

1. Introduction

Informed agents working on behalf of uninformed principals are subject to fundamental conflicts of interest. The primary legal mechanism for bridging this principal-agent problem has historically been *fiduciary duty*. Agents subject to fiduciary duty must act in the best interest of their principals, including a duty of care that requires agents to exert effort on behalf of them, and a duty of loyalty that requires agents to put aside any opportunities for private benefit. If agents fail to satisfy their fiduciary duty, they can be liable for any losses the principals incur.

This paper sheds light on the effect and mechanisms of fiduciary duty in a setting currently undergoing significant policy upheaval in the United States: the regulation of financial advisers. Americans save almost \$30 trillion for retirement, much of which is in complex financial products sold through advisers. A patchwork of state and federal law has resulted in many advisers not being classified as fiduciaries, and the past decade has seen various regulators—including the Department of Labor, the Securities and Exchange Commission, and many state legislatures—propose to bridge this gap. Consumer and industry groups have spent millions lobbying on this issue, with the former alleging serious financial losses in vulnerable older populations and the latter arguing that fiduciary duties simply place undue burden on advisers without affecting outcomes.

Supporters of expanding fiduciary duty to all advisers argue that it directly alleviates conflicts of interest and thus makes it more costly to offer low-quality advice. We call this potential mechanism the *advice channel*. Opponents argue for a second mechanism: fiduciary duty does not have an impact on product choice directly—perhaps because investors already know which product to buy or because conflicts of interest are minimal—and instead simply raises the cost of doing business regardless of the quality of advice. This may lead to fewer advisers in the market and perhaps to even worse advice in equilibrium. We term this potential mechanism the *fixed cost channel*, where fiduciary duty increases fixed costs and shifts the equilibrium set of entrants.

We develop a model of entry and advice provision that captures these two forces: fiduciary duty may increase both the cost of providing low-quality advice and fixed costs. Each mechanism will change observed advice, directly in the case of the advice channel and indirectly through entry incentives for both. The model allows us to unpack the relative contributions of both channels and simulate the impact of alternative regulatory regimes while taking into account entry and exit responses to regulation. The potential for the entry margin to undo the direct effect of a regulation is a concern in any intervention that affects the profitability of advice quality. A main contribution of this paper is totake into account both changes in advice and changes in entry decisions when evaluating policy interventions, which do by quantifying the effects of regulation both on fixed costs and on the costs of providing low quality advice.

To estimate these effects, we leverage a new dataset of transaction-level data for deferred annuity sales from an anonymous financial services provider ("FSP"). FSP is among the top-five companies

by market share of annuities and representative of other large companies in this industry. This dataset contains information about every contract sold by FSP from 2013–2015, detailed data about the product and adviser, and some limited data on the client. For each transaction we observe the fiduciary status of the adviser and granular geographic information about the transacting parties. We supplement this data with hand-coded information about contract characteristics from SEC filings and open records requests as well as data from Morningstar and CRSP about investment options within annuities. We develop a dynamic model of the execution of these contracts to aggregate these multidimensional characteristics into a single valuation for each annuity.

The key variation we exploit is differences in fiduciary duty across types of advisers and across state borders. Advisers licensed as *registered investment advisers* (RIAs) have a fiduciary duty towards their clients at the national level, while those licensed as *broker-dealers* (BDs) do not. BDs are excluded from fiduciary duty because they historically have been considered order takers without a significant advisory function. Today, however, they do similar work with respect to retail investors (SEC, 2011, 2013a,b) and largely carry the same annuities at the same "prices" (fees, contract characteristics, etc.). Crucially, however, state courts in several states have ruled that BDs are fiduciaries within their borders, setting up common law variation in fiduciary standards. We compare behavior of BDs in states in which they have fiduciary duty to states in which they do not, using the difference in behavior of RIAs as a control. To control for differences across states, we restrict to counties along state borders at which there is a change in common law fiduciary standards.

We leverage this variation and the aforementioned product valuations to document in the reduced form that fiduciary duty improves the quality of transacted products in equilibrium. In particular, BDs facing fiduciary duty sell products with risk-adjusted returns that are 25 basis points higher. The increase in returns arises from a change in the set of transacted products. We find a shift towards fixed indexed annuities and away from variable annuities. Within variable annuities, sales shift towards those with more investment options, a larger variety of highly-rated investment options, and options with higher historical returns.

These results are a novel quantification of the causal effect of fiduciary duty on treated markets. However, they are not informative of the effect of fiduciary duty outside the markets under study, or of the effects a federal fiduciary standard—which is likely to be more stringent than a common law standard—would have, as they do not directly inform the mechanisms through which the regulation operates. To quantify these mechanisms, we develop and estimate a model of entry into the provision of financial advice with heterogenous adviser qualities (or types) and differentially regulated firms. To capture the advice channel, the model is flexible regarding the extent to which different adviser types vary their advice when facing fiduciary standards. To capture the fixed cost channel, the model does not restrict the relationship between profitability and firm type, so that changes in fixed costs can drive high or low quality firms out of the market.

Using the model, we show that one can identify the presence of an advice channel by examining how the distribution of advice, rather than simply the mean, changes with the imposition of fiduciary duty. If fiduciary duty were to only increase fixed costs, then the set of advisers in the market as well as the set of observed advice would contract. On the other hand, if the advice channel were substantial, then we might observe the emergence of new, especially high-quality, advice—both because existing advisers adjust their advice and because entry and exit would skew the composition of advisers towards those who do not find it costly to offer higher-quality advice. This implication of the model leads to a nonparametric reduced-form test that we take to the data, proxying advice with risk-adjusted returns, and we find evidence for the presence of an advice channel.

This observation also feeds into the quantification of the two channels through the lens of the structural model. We allow for unobserved types across firms which dictate both their latent propensity to offer high-quality advice and their profitability with and without fiduciary duty. We estimate the model using a two-step procedure. In the first step we recover beliefs about entry probabilities from observed entry decisions in the data à la Sweeting (2009). In the second step, we impose that observed entry must be profitable given these beliefs and recover the remaining parameters. As in the reduced form, we flexibly control for differences across borders and use comparisons across borders to inform the structural parameters. To do so in a tractable manner, we develop a computational Bayes approach.

Model estimates show that fiduciary duty operates both by increasing the cost of offering distorted advice and by increasing fixed costs. Moreover, the increase in fixed costs induced by fiduciary duty drives out high-quality advisers from the market, reducing average returns. On net, however, the advice channel significantly outweighs the fixed cost channel; almost all the observed effect on advice is due to the advice channel. We use the model to simulate increasing the stringency of fiduciary duty while allowing for the composition of advisers to endogenously change. We find that tripling the stringency of fiduciary standards relative to common law does induce exit of broker-dealers, and these broker-dealers tend to offer higher-quality advice. However, this exit is small relative to the full market for financial advice, and it is insufficient to counteract the direct effect of the advice channel substantially. Taking into account both the direct effect through the advice channel and the indirect effect through endogeneous exit, average returns provided by brokers increase by 20 bp relative to common-law fiduciary standards. Taken together, these results suggest that increasing stringency of fiduciary standards may continue to benefit retirees.

Related Literature. This paper contributes to a growing literature on the industrial organization of financial markets. Like this paper, this literature uses structural econometric methods to study market structure and consumer behavior in settings such as car loans (Einav et al., 2012; Grunewald et al., 2019), credit cards (Nelson, 2020; Gavazza and Galenianos, 2020), insurance (Koijen and

Yogo, 2015, 2016, 2018), mortgages (Allen et al., 2014, 2019; Benetton, 2019; Robles-Garcia, 2020; Grigsby et al., 2019), municipal bonds (Brancaccio et al., 2020), pensions (Hastings et al., 2017; Illanes, 2017; Illanes and Padi, 2019), personal loans (Cuesta and Sepúlveda, 2019; Liberman et al., 2019; Xin, 2020), small business lending (Bachas and Liu, 2019), and student loans (Bachas, 2019).

More narrowly, this paper relates to the literature on expert advice in financial decision-making. Theoretical work on financial advice has a long tradition (Inderst and Ottaviani, 2012a,b), and there is a growing body of recent empirical work on this issue. A number of papers have documented advisers responding to commissions and other incentives rather than offering clients appropriate advice (Anagol et al., 2017; Bergstresser et al., 2009; Christoffersen et al., 2013; del Guercio and Reuter, 2014; Guiso et al., 2018; Mullainathan et al., 2012; Robles-Garcia, 2020; Garrett, 2019). Focusing specifically on financial advisers, Egan et al. (2019) study the prevalance and geographic concentration of misconduct in this industry, and Charoenwong et al. (2019) show that the agency in charge of enforcement affects quality, as proxied by complaints. Our contribution to this literature is to study how fiduciary duty, the main policy lever to constrain poor advice, affects adviser behavior.

Despite the policy importance of fiduciary duty, there has been limited empirical analysis of it. Finke and Langdon (2012) identify cross-state common law variation and show that advisers do report that fiduciary duty constrains their advice. Kozora (2013) considers a temporary change in the fiduciary standard for the municipal bond market and finds that stricter standards led to more sales of investment-grade bonds. Finally, Egan (2019) documents a high likelihood of purchase of dominated products in the reverse convertible bond market. Through the lens of a search model, he estimates that extending fiduciary duty would increase risk-adjusted returns by 5–21 bp. We contribute to this literature both by identifying the effect of fiduciary duty in the reduced form and by taking into account the entry margin when considering the counterfactual effect of extending fiduciary duty to all financial advisers. This allows us to simulate the impact of different levels of stringency on returns without assuming that the set of advisers is held fixed. Given that federal fiduciary standards have not been formulated, and several approaches have been proposed, it is critical to build predictions that consider alternative stringency levels in order to inform policy.

2. Institutional Details

In this section, we introduce the institutional setting. Section 2.1 discusses financial advisers in the US and how fiduciary standards have evolved. Section 2.2 discusses details of variable and fixed indexed annuities, the products we study in this paper.

2.1. Financial Advisers and Fiduciary Duty

The United States has two types of financial advisers, which evolved separately for historical reasons but now largely serve similar functions. The first are registered investment advisers (RIAs), who are

regulated at the federal level by the SEC under the Investment Advisers Act of 1940. The second are broker-dealers (BDs), who are subject to the Securities Exchange Act of 1934 and regulated by state law and by FINRA, a private industry regulator. BDs are not regulated under the Investment Advisers Act as they were initially conceived as mere brokers. Since then, however, they have grown into the role of providing financial advice as well. RIAs must be affiliated with a brokerage firm to sell certain products, including annuities, and thus many such advisers are *dually registered* as broker-dealers and investment advisers. They are subject to fiduciary duty at the federal level on their advisory accounts. In our sample, all transacting advisers are either broker-dealers or dual registrants—as they are selling annuities—but we refer to them as BDs and RIAs nevertheless.

All financial advisers perform many of the same functions when working with individuals. Their primary role is to recommend and facilitate the purchase of investment vehicles, which are issued by upstream financial services providers. Broker-dealers are typically paid by commission, receiving a payment from the upstream supplier from every sale while charging nothing directly to clients. Compensation schemes for RIAs tend to be a combination of commissions and a percentage of assets under management. Advisers who are compensated, even in part, on the basis of commissions have a conflict of interest: they have an incentive to recommend high-commission products over ones that may be cheaper for their clients. Moreover, informed advisers with uninformed clients may have no incentive to exert effort to maximize their client's value if clients cannot verify the quality of advice ex post.

The patchwork of federal, state, and private regulation overseeing adviser behavior attempts to combat this conflict of interest by imposing legal duties on advisers. All BDs nationwide have a federal duty to deal fairly with their client and must recommend products that are "suitable." This requirement does not specify that BDs must prioritize the client's best interest over their own, as long as the product they recommend satisfies FINRA's suitability rules. BDs are also required to provide clients with each product's prospectus, which includes all technical details about the investment vehicle but is not easily understood by a layperson. Any dispute that arises over a BD's regulatory compliance is arbitrated through FINRA's private dispute resolution process. Other claims may be brought under state or federal law. Nationwide regulation of RIAs is more stringent. RIAs have fiduciary duty imposed on them by the SEC, which requires that they entirely disregard their own interest and work in the best interest of their client. RIAs may still take commissions, but must disclose the resulting conflict of interest to their client.² If a client has a dispute with an RIA, he may sue in state or federal court, or enter into FINRA arbitration or external private arbitration.³

¹See http://www.finra.org/industry/suitability.

²RIAs that recommend higher commission products must justify that recommendation by using SEC-approved software that validates recommendations and by drafting disclosures to clients, among other costly compliance measures.

³Arbitrability varies across claims and states, although, to our knowledge, not across adviser types. Some states will allow tort claims to be brought that are very similar in nature to arbitrable claims even when there are mandatory

Consumer groups and the SEC have long been troubled by the difference in regulatory standards across BDs and RIAs. Studies by the SEC (SEC, 2011, 2013a,b) have suggested that consumers often do not realize that BDs have an incentive to sell high commission products. They also are unable to tell whether their financial adviser is technically classified as a BD or a RIA, and many assume that all advisers are fiduciaries. Motivated by these concerns, the SEC recommended that standards be harmonized, requiring all advisers dealing with retail investors to offer the best possible contract in the investor's interest. The DOL promulgated a rule in 2016 largely following the SEC recommendation.⁴ The rule would place a fiduciary duty on BDs that handle retirement savings for retail investors and require all advisers to sell clients the best available contract for them. In addition, the DOL rule requires contracts between advisers and consumers that specify the fiduciary duty and allows consumers to bring class action lawsuits to enforce it. The financial adviser industry pushed back on this rule, claiming it would significantly increase compliance costs for BDs and raise the spectre of expensive class action litigation, potentially putting some BDs out of business (Kelly, 2017). Litigation ultimately caused the DOL rule to be delayed indefinitely.⁵ In June 2019, the SEC passed a final rule clarifying the duties placed on both RIAs and BDs, called "Regulation Best Interest". This rule harmonizes the standards to which BDs and RIAs are held, and requires all advisers to act in the best interest of their consumers. Debates continue regarding the effect of this rule, relative to a more traditional fiduciary duty approach (Bernard, 2019; Marsh, 2019).

This project estimates the impact of imposing fiduciary duties on BDs by leveraging cross-state variation in state common law. In some states, court rulings have imposed a common law duty of care that rises to the level of a fiduciary duty—a higher standard than required of BDs at the federal level. Finke and Langdon (2012) classify states into ones with no common law fiduciary duty on advisers and ones with some level of fiduciary duty; Figure 1 plots this classification.⁷ These duties allow clients to sue their financial advisers for low quality advice.⁸ Since all RIAs already comply

For further discussion, see the Joint SEC/NASD Report (https://www.sec.gov/news/studies/secnasdvip.htm).

arbitration clauses in the contract between client and adviser.

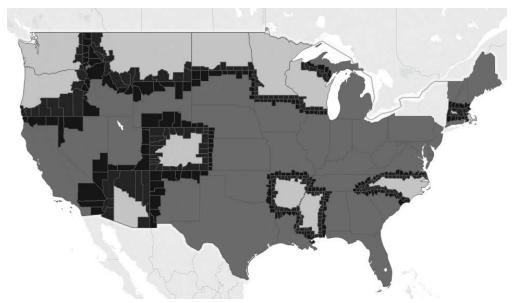
⁴See https://www.dol.gov/agencies/ebsa/laws-and-regulations/rules-and-regulations/completed-rulemaking/1210-AB32-2.

⁵The Fifth Circuit Court of Appeals vacated the DOL Rule in March 2018, stating the DOL had overstepped its authority, and it currently seems unlikely the DOL Rule will be resurrected. States have responded by imposing fiduciary duty through legislation, rather than common law.

⁶Clarifying guidance includes disclosure requirements and other documentation intended to ensure that consumers receive high quality advice. See https://www.sec.gov/rules/final/2019/34-86031.pdf.

⁷Finke and Langdon (2012) develop this classification based on legal research involving careful readings of case law. In Appendix G, we outline the procedure we use to validate their legal research and arrive at the same classification. We also discuss two alternate decisions pertaining to treatment of federal cases and case law for insurance providers that yield a modified classification. We show the main results of this paper are stronger under this alternate classification. Advisers who lie to their clients in a way that causes them material loss can always be sued for fraud or misrepresentation, under standard principles of tort law. Additional duties of care, including fiduciary duty, allow clients to recover losses sustained even when advisers have told clients the truth. This can occur when advisers suggest risky investments, "churn" across assets to increase their commissions, and otherwise do not tailor their advice to the needs of their client.

Figure 1: Common law fiduciary duty on broker-dealers by state



States with some degree of fiduciary duty (dark grey) and none (light grey), per Finke and Langdon (2012). Counties in black are ones at borders between states with different fiduciary standards and consitute our main sample. New York, which does not impose common law fiduciary duty on its broker-dealers, and its surrounding counties are omitted, as New York has different suites of products.

with uniform federal fiduciary duty standards, they provide a control against which to compare treated BDs (facing a fiduciary duty) relative to control BDs (facing only FINRA suitability rules). If fiduciary duty is effective, BDs will modify their behavior and their compliance programs, resulting in changes to their recommendations and to the investments made by their clients. Additionally, competitor behavior and market structure may be affected. Of course, states may not always be able to enforce these duties and common law may be less salient than legislation, suggesting that any estimate obtained by comparing state law regimes will likely be an underestimate of the impact of a federal rule. A benefit of our approach, which combines a reduced form estimate of the effect of fiduciary duty and a structural entry and advice model, is that the model allows us to address this issue by predicting the effect of this legislation under counterfactual stringency levels.

2.2. Fixed and Variable Annuities

We restrict attention to annuities, one of the most common retirement vehicles, with over \$3 trillion in reserves. In addition to the size and importance of the annuity market, the DOL directly mentioned concerns about annuities as the impetus for their 2016 rule. Most annuity contracts sold in the US

⁹Most state law fiduciary duty claims are brought by individual litigants, while statutory fiduciary duty claims could allow for more state enforcement actions and class actions.

¹⁰The DOL stated that "[m]any other products, including various annuity products, among others, involve similar or larger adviser conflicts, and these conflicts are often equally or more opaque." It went on that the "greater

are *deferred annuities*.¹¹ These products involve an accumulation phase, during which money is contributed to an account and invested, and a payout phase, during which payments are made from the account to the annuitant. Fixed indexed (FIA) and variable annuities (VA) are the most popular deferred annuity products. They share the structure of an accumulation and a payout phase, but differ in how the account grows during accumulation, in the ways money can be withdrawn during both phases, in fee structure, and in the *riders*, or options, that can be added to the contract.

Investors in FIAs distribute their funds during the accumulation phase between a series of *crediting strategies*. Crediting strategies include fixed rates of return and the performance of the S&P 500, with a cap and a floor. All crediting strategies fully protect the investor from downside risk. In most cases, fees are not directly charged, so the client does not need to understand any further features of the product.¹² The main exception to this statement are *surrender charges*, which tax withdrawals taken in the first years of the accumulation period if they exceed a free withdrawal amount (typically 10% of contract value). Fixed indexed annuities can be converted into a fixed annuity once investors are sufficiently old, transitioning the contract into the payout phase; alternatively, they can be withdrawn. In the case of death during the accumulation period, beneficiaries receive the contract amount.

Variable annuities replace the small set of crediting strategies in FIAs with a pool of investment funds, with a wide range of asset allocations, risk profiles, and fees. The most basic VA contract resembles an FIA, with contract values accruing interest according to the performance of the set of funds chosen, and investors receiving the option of an annuity upon entering the payout phase. For this contract, investors pay an annual percentage fee, the expense ratios of the funds they invest in, and potentially surrender charges. Often, VAs are sold with *living benefit riders*, which establish a separate account called an *income base*, which for a fixed period of time grows by the maximum of the realizations of the fund return and a fixed rate. During the payout phase, clients choose between drawing down the account value, annuitizing it, or receiving a percentage of the income base in perpetuity. These riders essentially convert the VA into an option (Koijen and Yogo, 2018). This structure incentivizes risk-taking in fund selection. To mitigate this incentive, companies impose restrictions on an annuitant's investment portfolio. Optimal execution of VAs requires choosing appropriately from the pool of investment options, and if the contract is coupled with a living benefits rider, it further requires making correct decisions about when to take withdrawals. As a result, these contracts are more complex and difficult to value than a fixed indexed annuity. They

degrees of complexity, magnif[ies] both investors' need for good advice and their vulnerability to biased advice." See https://www.federalregister.gov/documents/2016/04/08/2016-07924/definition-of-the-term-fiduciary-conflict-of-interest-rule-retirement-investment-advice.

¹¹Fixed immediate annuities, in which investors turn over a lump sum in exchange for fixed periodic payments until death, are a very small fraction of the US annuity market.

¹²The margin comes from the the realized return of the index less the amount accrued.

also expose the annuitant to relatively more risk than FIAs do.

For annuities sold by FSP, there is no difference between BDs and RIAs in terms of the characteristics of the products they can choose to recommend. This implies both types of advisers can offer the same product with the same investment options and fees. A client choosing a particular product would have the same payout stream regardless of the adviser. What differs is how advisers are compensated by FSP.

3. Data

In Section 3.1, we describe the data provided to us by FSP about its transactions and the advisers that sell its products. Section 3.2 discusses data for the individual products in the dataset. Section 3.3 presents our calculations for returns.

3.1. Transactions, Advisers, and Clients

We have transaction-level data from a major financial services provider, FSP, which sells a mix of annuities and insurance products in all fifty states, has household name recognition, and is publicly traded. Our main dataset consists of information about all transactions associated with financial products offered by FSP in the United States between 2008 and 2015. For each transaction, we observe the specific FSP product transacted, the date, the adviser selling the product, and the dollar amount. If a contract involves multiple transactions, such as recurring payments, then they can be grouped together, and we report the sum of the transaction amounts. The only client-level information we have is the client's zipcode and age. Although clients can also be linked across contracts, clients purchasing multiple contracts is rare.

Additionally, FSP has provided us data from Discovery Data for all advisers who could potentially sell annuities or life insurance in 2015, regardless of whether they transact with the company. This dataset allows us to observe basic demographics of the adviser as well as regulatory information such as licensing and whether the adviser is registered as a BD, an RIA, or both. While advisers cannot be matched externally, we are able to match them to FSP transactions. Discovery also includes information about the firms, including the firm footprint (e.g., local or national). A drawback of Discovery is that since we only have a snapshot in 2015, we have to restrict our analysis to a window of time around this period to ensure the accuracy of each adviser's licensing information; we restrict to 2013–2015. Additional sample selection decisions are reported in Appendix F.2.

Table 1 provides summary statistics for FSP contracts sold in the border counties highlighted in Figure 1 and for the advisers associated with them. About 21% of advisers are BDs. BDs and RIAs each sell about 5.7 FSP contracts on average over the sample, with some advisers selling significantly more. Conditional on selling an FSP annuity, BDs and RIAs sell VAs 79% and 90% of

Table 1: Summary statistics for border counties

						Percentil	les	
	N	Mean	Std.	10%	25%	50%	75%	90%
		Adviser-	Level Q	uantitie.	S			
Is Broker-Dealer								
FSP Advisers	3,936	0.207						
Contracts per Advise	r							
BD	814	5.7	9.2	1	1	2	6	14
RIA	3,122	5.7	9	1	1	3	6	14
		Contract	-Level Q	uantitie	?s			
Is Variable Annuity								
BD	4,678	0.793						
RIA	17,794	0.900						
Contract Amounts (\$	K, 2015)							
BD	4,678	119.4	139.8	24.2	42.6	79.9	148.6	251.5
RIA	17,794	153.0	179.7	34.3	54.4	100.9	188.2	304.1
Client Age								
BD	4,678	61.3	10.3	49	55	62	68	74
RIA	17,794	64.5	9.5	54	59	65	71	77

the time, respectively. Contract amounts are about \$34,000 larger for RIAs. Finally, the average client is around retirement age, with a difference of about 3 years between BD and RIA clients. Summary statistics for the entire nation are broadly similar; see Appendix B.1.

3.2. Product Characteristics

We match the transaction dataset to external data sources containing information about the products. Beacon Research has provided historical data about the all fees and investment options available to annuitants; this data is sourced from quarterly prospectuses that VAs are required to file with the SEC. We also hand collected information about restrictions on investments and rider rules from prospectuses stored in EDGAR, the SEC's online database. We match investment options to the Morningstar Investment Research Center to collect information about fund ratings and investment styles, and we match them to the CRSP US Mutual Fund database for historical returns.

Contract characteristics for transacted annuities are summarized in Table 2, separated by whether the adviser is a BD or an RIA. Panel (A) shows historical undiscounted returns (net of expense ratios) of the underlying investment options, assuming either the return-maximizing allocation (subject to investment restrictions) or an equal allocation across funds (Benartzi and Thaler, 2001). Panel (B) shows the minimum and average expense ratio of all potential investments. Panel (C) shows the mortality and expense fee, an annual percentage fee that must be paid on all products, along with the average surrender charge over the surrender schedule—which must be paid only if

Table 2: Summary statistics for annuities sold by BDs and RIAs, border counties

	В	D	RIA	
Characteristic	Mean	Std.	Mean	Std.
(A) Fund Return (%)				
Return-Maximizing	0.152	0.088	0.160	0.087
Equal	0.011	0.011	0.012	0.010
(B) Fund Expense Ratios (%)				
Minimum	0.503	0.022	0.500	0.020
Average	1.270	0.213	1.261	0.198
(C) Fees				
M&E Fee (%)	1.189	0.215	1.064	0.305
Surrender Charge (%)	3.737	1.197	2.963	1.436
(D) # Funds				
All	97.52	37.56	96.65	33.49
High Quality	27.39	12.63	33.12	14.09
Low Quality	34.74	17.24	30.57	19.06
(E) # Equity Styles				
Some High Quality	6.85	2.05	7.30	1.94
Only Low Quality	1.03	1.75	0.83	1.62
(F) # FI Styles				
Some High Quality	4.05	1.05	4.49	1.57
Only Low Quality	3.05	0.30	3.02	0.25
(G) Contract Return (all products)				
Risk-adjusted	0.031	0.012	0.027	0.010
Unadjusted	0.064	0.021	0.064	0.023

Panels (A)–(F) summarize characteristics of transacted VAs. Panel (G) summarizes returns of all transacted annuities. In Panels (E) and (F), "Some High Quality" refers to styles covered at least by one high quality fund, and "Only Low Quality" refers to styles convered only by low quality funds.

money is withdrawn early.¹³

Panels (D)–(F) measure the potential for diversification together with Morningstar's quality metrics for the underlying funds. Morningstar rates each fund on a scale of 1–5 stars based on its historical risk-adjusted return (net of expenses) relative to a peer group of funds. A fund is labeled *high-quality* if it receives at least 4 stars and *low-quality* if it receives 2 or fewer. Second, Morningstar categorizes the *style* of both the equity and fixed-income investment of each fund into nine potential styles. Panel (D) counts the number of distinct investment options available per product, unconditionally and across quality levels. Panels (E) and (F) report the number of equity and fixed-income styles that are covered by at least one high-quality fund, as well as the number only covered by low-quality funds.

Table 2 shows that the variation across BDs and RIAs is small relative to the variation within

¹³The surrender charge varies by year since the purchase of the contract, and it declines to zero within ten years. We average the surrender charges over this period (averaging in zeros if needed).

adviser category. Given this heterogeneity, there is scope for advice to materially affect client outcomes and thus for regulation that shifts advice to have an impact. These characteristics may affect the return of the annuity, which we report in Panel (G). We discuss the procedure to calculate this return in Section 3.3.

While FIAs do not have to file product characteristics with the SEC, we collected archived rate sheets through a series of open records requests to state insurance agencies. Beacon Research provides further information about them. Unfortunately, rates depend on the crediting strategies available in an FIA, so we do not have simple summary characteristics for FIAs like we do for VAs. However, we fold these rates into the return calculations.

3.3. Calculating Net Returns

We aggregate contract characteristics into returns using two methods. Our preferred metric computes risk-adjusted returns, using a stochastic discount factor corresponding to a three-factor model (Cochrane, 2009). We also compute unadjusted returns, as they may align more closely with the information given to retail investors; del Guercio and Reuter (2014) shows that unsophisticated investors are sensitive to unadjusted returns of mutual funds.

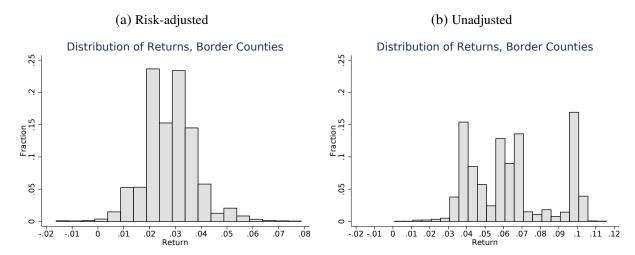
We compute returns of each annuity in an environment where the annual risk-free rate is 3%, for an individual who values money left to heirs equally as her own consumption. Computing the expected net present value of these products requires (i) information about the fees of the basic contract and all riders, (ii) expectations over the distribution of returns for all underlying funds in which the annuitant can invest, (iii) a stance on the discount rates, and (iv) an understanding of portfolio allocations (for a VA) or crediting strategies (for an FIA) and how the annuitant chooses whether and when to take the rider. This information, together with age and contract amount, generates an NPV for each transaction. For interpretation, we present values as the annualized returns necessary in a fixed account to achieve the same NPV by the terminal age of the contract.¹⁴

As discussed above, we have fees and rate sheets, which directly deals with (i). We proxy (ii) using a Fama-French three-factor model for the underlying mutual funds, estimated using the historical distribution of returns from CRSP. We deal with (iii) discounting in two ways: for adjusted returns, we compute the stochastic discount factor that prices the factors and use this quantity to discount various states of the world. Alternatively, we compute returns for an individual who discounts all states of the future at 3%. Finally, given that a limitation of our dataset is that we do not see portfolio allocations of clients or execution of the riders, we tackle (iv) by formulating

$$(1+\beta)^{T-A} \cdot (\text{Net Present Value}) = (1+R)^{T-A} \cdot (\text{Transaction Amount})$$
 .

 $^{^{14} {\}rm If}~A$ is age, $\beta=3\%$ is the discount rate, and T is the contract's terminal age, we find the return R such that

Figure 2: Distribution of returns, border counties



and solving the dynamic programming problem to find optimal execution of portfolio allocation or crediting strategy decisions, withdrawal decisions, and rider execution. Details of the factor model and discounting are in Appendix C, and an exposition of the dynamic program is in Appendix D.

Panel (G) of Table 2 shows that average returns of transacted products are slightly higher for BDs than RIAs. Figure 3 shows the full distribution of returns, which vary highly across products. Risk adjusted returns for VAs and RIAs range largely between 0 and 6%, with long tails in either direction. Products in the mean of the distribution have risk adjusted returns of about 2.5%, meaning that client returns could potentially double if they were advised to invest in a different product. Similar observations apply to the distribution of unadjusted returns.

4. Does Fiduciary Duty Affect Outcomes?

This section presents reduced-form estimates of the effect of fiduciary duty on advice and entry. These effects are the total impact of the advice and the fixed cost channels discussed in the introduction, and the model in Section 5 provides a roadmap for disentangling them.

4.1. Empirical Strategy

The simple comparison of product sales across legal regimes is tainted by the fact that fiduciary standards are not randomly assigned. For example, if preferences for financial instruments have influenced the adoption of fiduciary standards, then differences in product sales across states confounds the effect of fiduciary standards with differences in preferences. Instead, we think of fiduciary duty as an endogenous object that is the result of each state's judicial process. We address this issue in two steps. First, we restrict the analysis to counties on either sides of a border between

states that differ in fiduciary status, since we expect that—and subsequently provide corroborating evidence for the fact that—border counties are similar to each other. Second, we compare the difference across the border for BDs to that for RIAs, leading to a difference-in-differences strategy. In particular, for a variety of outcomes Y_{ist} , we run the regression

```
Y_{ist} = \alpha_0 + \alpha_1 \cdot \mathbb{1}[\text{State has FD for BDs}]_s \cdot \mathbb{1}[\text{Adviser is BD}]_i
+ \alpha_2 \cdot \mathbb{1}[\text{State has FD for BDs}]_s \cdot \mathbb{1}[\text{Adviser is RIA}]_i
+ \alpha_3 \cdot \mathbb{1}[\text{Adviser is BD}]_i + \text{Border FE} + \text{Month FE} + \text{Age FE} + \epsilon_{ist}, \quad (1)
```

where i represents an adviser, s a state, and t a transaction. We include border fixed effects to use only within-border variation, month-of-contract fixed effects to address any changes in product offerings and rates over time, and client age fixed effects.

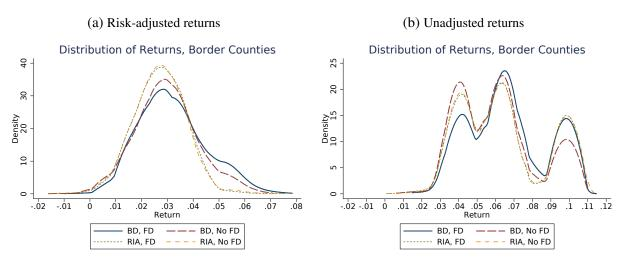
Within (1), there are three objects of interest. First is the straightforward difference-in-differences estimator, $\alpha_1 - \alpha_2$ in this formulation. Under the null hypothesis that fiduciary duty has no equilibrium impact on market outcomes, we should estimate $\alpha_1 - \alpha_2$ to be zero. One may worry that counties on either side of a state border differ from each other, either in the underlying demand for financial products or the supply of financial advice. However, the difference-in-differences estimator should alleviate this concern: as long as market differences across state borders are equal for BDs and RIAs, we would still expect $\alpha_1 - \alpha_2$ to be 0. In the results below, we will reject that $\alpha_1 - \alpha_2 = 0$ for most outcomes of interest, suggesting that fiduciary duty has an equilibrium impact. Under the assumption that there are no spillover effects onto RIAs one can interpret this difference-in-difference estimate as the causal effect of fiduciary duty on BDs.

We also interpret α_1 and α_2 separately. Under the assumption that market conditions do not change sharply across the state border, α_1 alone is the causal impact of fiduciary duty on BDs, and α_2 can be interpreted as the spillover effect of BDs fiduciary duty onto RIAs. That is, interpreting both α_1 and α_2 as separate causal effects requires no shift in underlying market characteristics at the border.

The results show an effect of fiduciary duty on BDs, with α_1 significantly different than zero for a variety of outcomes. However, we find no evidence of spillover effects on RIAs, with α_2 economically and statistically zero for most outcomes. Moreover, we find limited evidence throughout for within-firm changes in the behavior of RIAs and on RIA entry.

We provide four arguments in favor of the assumption that underlying market characteristics do not change sharply at the state border. First, demographic characteristics are balanced across the border (Appendix B.2). Second, even with covariate balance, one may be worried about differential selection of consumers to advisers as a function of the fiduciary status of the state. However, there is extensive survey evidence (SEC, 2011, 2013a,b; Hung et al., 2008) suggesting that consumers

Figure 3: Returns for border counties, by adviser type and fiduciary status



have very little information about which type of adviser they visit. Of course, there can still be selection on observables—certain consumers may choose to visit large companies, which are more likely to have RIAs—but the extent of this selection would have to vary significantly across borders for this to be a legitimate concern. Third, one can test for differential selection by using client and contract characteristics as outcomes in (1). Table B.4 in Appendix B.2 shows no significant effects on transaction amount, client age, or incidence of cross-state shopping (i.e., whether the adviser and client are from the same state), providing more suggestive evidence against differential selection. Finally, if there were significant differences across borders, we would have expected differences in RIA behavior as well.

To understand whether investors are better off from the imposition of fiduciary duty, we look at three sets of outcomes. First, in Section 4.2 we ask whether fiduciary duty increases investor returns. Second, in Section 4.3 we study how the characteristics of transacted products change with fiduciary status. Finally, in Section 4.4 we check whether improvements in returns are negated by a contraction in the size of the market.

4.2. Effects on Returns

Figure 3 shows the distribution of returns, both risk-adjusted and not, of products sold by advisers in border counties, conditional on adviser type and fiduciary status. The distribution of returns for BDs in states with fiduciary duty is shifted rightward relative to states without it, for both risk-adjusted and unadjusted returns. The distributions for RIAs are almost identical for states with and without fiduciary duty, lending credence to our strategy.

The behavior of BDs with fiduciary duty does not mimic that of RIAs. Indeed, we do not expect it to. Broker-dealers and RIAs may work at firms that negotiate different contracts with FSP, may attract different clienteles, or may have different business models. Our identification strategy allows

Table 3: Returns on variable annuity products

	(1) Risk Adjusted Returns	(2) Unadjusted Returns
DID	0.0025** (0.0011)	0.0047* (0.0023)
FD on BD	0.0020** (0.0009)	0.0034 (0.0021)
FD on RIA	-0.0006 (0.0010)	-0.0013* (0.0007)
Mean of Dep. Var N	0.028 22,472	0.064 22,472

Annualized returns for variable annuities sold. Contracts are restricted to borders, specifications include border fixed, contract month, and age fixed effects. Standard errors are clustered at the state. * p < 0.1, ** p < 0.05, *** p < 0.01

for this heterogeneity across types, as long as it is independent of the fiduciary status of the state.

Table 3 reports estimates of (1). Even controlling for compositional differences underlying Figure 3, we find a statistically and economically significant effect of fiduciary status on returns. Risk-adjusted returns increase by about 25 bp, which corresponds to approximately 9% of the base mean. This difference is due almost entirely to the effect on BDs, and—consistent with the figure—the effect on RIAs is negligible. Results are similar for unadjusted returns. The results are robust to heterogeneity in discounting across the population: in Appendix B.3, we let clients be a mix of those evaluating products in a risk-adjusted vs. an unadjusted manner. Over the space of all possible mixtures, we find that fiduciary duty improves returns by at least 18 bp.

4.3. Effects on Product Characteristics

What are the changes in the characteristics of the underlying products transacted that lead to this change in returns?¹⁵ Answering this question not only helps unpack the return effect, but also yields evidence on the behavior of financial advisers under different regulatory regimes. After all, these characteristics are usually salient in prospectuses and brochures. Thus, they may well be the avenue through which steering towards higher-quality products happens: advisers may be more upfront about fees and expenses, or highlight that certain products have more restrictive investment options.

We estimate (1) with the raw properties of annuities mentioned in Section 3 on the left-hand side. The most salient characteristic is the type of annuity: variable or fixed indexed. Given that variable and fixed annuities serve similar purposes, the type of annuity is a salient characteristic of a product that an adviser can influence. Column (1) of Table 4 uses a dummy for whether the annuity is a variable annuity as the outcome variable, and we find a difference-in-differences estimate of a

¹⁵Recall that products characteristics, and thus payout streams, do not vary across states; what varies is the probability they are transacted.

drop in the probability that the annuity is a variable annuity of 11 pp, or 12.5% of the base mean. Once again, the RIA effect is small (2.1 pp) compared to the BD difference (-8.9 pp), consistent with the fact that RIAs face the same regulatory regime and with the assumption that there are no changes in market characteristics at the border.

An adviser with fiduciary duty may be drawn to fixed annuities for a variety of reasons. First, FIAs tend to have higher (risk-adjusted) returns according to our calculations, and advisers may be aware that such annuities tend to be "better deals" and thus less willing to push variable annuities if they have fiduciary duty. Second, FIAs are simpler to explain to clients, because they do not include income and contract bases, or the complex riders that come with variable annuities. A shift to simpler products may limit the likelihood of the adviser being brought to the courtroom or arbitration by a client who claims fees and terms had not been properly explained. It would also be consistent with advisers using complexity as a proxy for (worse) quality; there is evidence that such a correlation exists in other settings (Célérier and Vallée, 2017). Finally, given that FIAs cannot generate negative unadjusted returns while VAs can, the shift to FIAs would also be consistent with a shift towards products that limit complaints from downside realizations. ¹⁶ Column (2) provides evidence of a shift towards products with lower downside risk, using the 10th percentile of the total growth of a product as a measure. ¹⁷ Broker-dealers with fiduciary duty sell products with higher 10th percentile returns.

The remainder of Table 4 studies shifts within the VA market. A salient property of the investment menu is the expense ratio of the funds. Column (3) shows that the minimum expense ratio decreases by about 0.6 bp off the baseline of 50 bp, showing that clients have access to a (slightly) lower fee option. However, Column (4) shows that the average expense ratio increases by about 5.4 bp, which may be relevant if one is concerned about naive allocation methods. Column (5) documents a shift towards VAs that have funds with higher mean returns, net of expense ratio, assuming a return-maximizing allocation; the effect is substantial, amounting to about 13% of the base mean. Column (6) shows a similar result assuming a naive equal allocation rule, which allays concerns about the increase in the average expense ratio.

Columns (7) and (8) documents noisy effects on the two most salient fees associated with the product: the M&E fee and the surrender charge. We find a small and statistically insignificant decrease of 5.5 bp in the M&E fee and a noisy increase of about 21 bp in the surrender charge. We should highlight that unlike M&E ratios and expense ratios, the surrender charge is not necessarily

¹⁶Only the income base of a VA is guaranteed to not have a negative return. The actual account value is not. Since the income base cannot be withdrawn, only annuitized, and the NPV of this annuity is lower than the dollar value of the income base, this implies that individuals with sufficiently low returns will receive lower payments than the value of their investment amount.

 $^{^{17}}$ An outcome where at the terminal age of the product, the client can withdraw K times the initial principal of the contract will be recorded as K. See Appendix D for details.

Table 4: Characteristics of products transacted

			Expense Ratio	e Ratio	Fund Returns	turns	Fees	88
	1 [VA]	10 th Perc	Minimum	Average	Ontimal	Fanal	M&E	Surr Cho
	(1)	(2)	(3)	(4)	(5)	(6)	(7)	(8)
DID	-0.110***	0.704**	-0.006*	0.053**	0.0197*	0.0023**	-0.055	0.213
	(0.039)	(0.342)	(0.003)	(0.023)	(0.0107)	(0.0010)	(0.038)	(0.153)
FD on BD	-0.089**	0.568	-0.007**	0.062***	0.0195*	0.0023**	-0.047	0.123
	(0.035)	(0.354)	(0.003)	(0.020)	(0.0098)	(0.0010)	(0.035)	(0.158)
FD on RIA	0.021	-0.135	-0.001	0.009	-0.0002	-0.0000	0.009	-0.089
	(0.027)	(0.186)	(0.002)	(0.010)	(0.0036)	(0.0006)	(0.020)	(0.078)
Base Mean	0.878	2.609	0.501	1.263	0.159	0.012	1.088	3.109
N	22,472	22,472	19,730	19,730	19,730	19,730	19,730	19,730
		# Funds		# Equi	# Equity Styles	# F	# FI Styles	
	All	≥ 4 Stars	≤ 2 Stars	High Q.	Only Low Q.	High Q.	Only Low Q.	
	(9)	(10)	(11)	(12)	(13)	(14)	(15)	
DID	8.44*	3.84**	1.88	0.748**	-0.501*	0.277	-0.079**	
	(4.28)	(1.89)	(2.01)	(0.330)	(0.251)	(0.186)	(0.034)	
FD on BD	10.87***	3.59**	3.51	0.764***	-0.564**	0.169	-0.092***	
	(3.91)	(1.57)	(2.15)	(0.262)	(0.214)	(0.171)	(0.029)	
FD on RIA	2.43	-0.25	1.63	0.016	-0.063	-0.108	-0.013	
	(2.20)	(0.86)	(1.31)	(0.148)	(0.127)	(0.091)	(0.008)	
Base Mean	96.81	32.04	31.35	7.215	0.865	4.408	3.028	
N	19,730	19,730	19,730	19,730	19,730	19,730	19,730	

Estimates of (1) for various product characteristics. Columns (1) and (2) use the set of all annuities transacted in the border, while the other columns restrict to variable annuities. Standard errors are clustered at the state level. * p < 0.1, ** p < 0.05, *** p < 0.01

paid. Additionally, lower fee FSP products always come with higher surrender charges, so advisers who are unconcerned about their clients needing to withdraw early should steer them towards higher surrender charge products.

Another characteristic of interest is the number of funds available to investors. Column (9) estimates that fiduciary duty leads BDs to sell products with about 8.4 more funds, relative to the difference in RIA sales. Column (10) shows an increase of about 12% in the number of "high-quality" funds, as measured by Morningstar ratings of 4 or 5 stars. However, Column (11) reports a positive but less precisely estimated increase of about 6% in low-quality funds as well—as proxied by 2 or fewer stars. The increase in high-quality (or low-quality) funds is not a mechanical consequence of having a larger set of funds: the set of options offered is an active product design decision by FSP, and when it chooses to offer a product with more options it could only add low-quality funds.

A second relevant metric is the diversity of funds available. Using the categorization into equity and fixed income styles discussed in Section 3, Columns (12) and (13) document an economically and statistically significant increase in the number of equity styles covered by at least one high-quality fund and a decrease in the number of equity styles covered by only low-quality funds. Columns (14) and (15) repeat the analysis for fixed income styles, but the effects are noisier and of smaller magnitude. While many of these characteristics feed into the previously discussed returns, not all are directly tied to them. However, they are salient to clients and advisers, and responsiveness of such observable dimensions provides further credence that fiduciary duty is having an effect. Moreover, these characteristics are interesting since they are tied, at least heuristically, to higher quality. Historical returns of investment options are publicized in prospectuses and marketing brochures, and advisers with fiduciary duty may be hesitant to recommend products with low investment returns—even if risk-adjusted returns are aligned with the market. An adviser and a client who have a more-choice-is-better mindset may find products with a large number and variety of investment options more attractive. In the process of following these quality heuristics, advisers may well steer clients to products that indeed have higher returns on net.

Another reason these characteristics are interesting is that they may be related to recourse. Litigation about fiduciary duty in other settings, including ERISA, has cited higher numbers of investment options, higher quality funds, lower expense ratios, higher returns, and lower fees as supporting the conclusion that fiduciaries are performing their function. FINRA arbitration sometimes also cites similar characteristics as complaints against advisers. We are unable to say whether advisers are operating on heuristics they truly believe to be correlated with higher quality, or whether they are responding to other incentives such as a desire to avoid litigation; nevertheless, regardless of the underlying mechanism, we find evidence that characteristics of transacted products change when fiduciary duty is introduced.

Table 5: Market size and structure

	All Products	FSP Pro	ducts		Entry	
	VA Sales (1)	# of Contracts (2)	Total Sales (3)	Total Firms (4)	BD Firms (5)	RIA Firms (6)
1[FD]	0.001	-0.023	0.043	-0.092	-0.157**	-0.037
	(0.049)	(0.064)	(0.046)	(0.069)	(0.076)	(0.068)
Mean N	\$51.1 M	55.5	\$8.1 M	10.99	3.23	7.75
	411	411	411	411	411	411

Regression of various metrics for total sales and number of firms on the fiduciary status of the county, controlling for log population, log median household income, and median age. Column (1) shows total sales of variable annuities across all firms. Columns (2) and (3) restrict to FSP and show number of annuity contracts (both fixed and variable) and total dollar sales of these contracts. Columns (4)–(6) show regressions of the number of firms of each type. All specifications use the $\log(x+1)$ transformation of the left-hand side, although means are presented without taking logs. Specifications include border fixed effects and standard errors are clustered at the border level. * p < 0.1, ** p < 0.05, *** p < 0.01

4.4. Effects on Market Size and Structure

While the previous sections document increases in returns, conditional on purchasing a financial product, critics of fiduciary standards often claim that the net impact of such standards may be to decrease the number of firms and advisers in the market, thus limiting access to financial products for clients. To analyze this concern in the reduced form, we study whether the market size and the number of firms in the market changes.

First, we regress measures of market size on a fiduciary dummy, county controls, and border fixed-effects. We use three measures of market size: (i) total dollar sales of VAs at the county, which FSP has provided us through its membership in a consortium of annuity providers; (ii) total number of FSP contracts sold; and (iii) total dollar sales of FSP annuities. Table 5 provides results of these regressions. We find no statistically significant effects on market size. We estimate a zero effect of fiduciary status on dollar sales of VAs (across all providers). The standard errors allow us to rule out shifts of 10% in either direction with 95% confidence. We do not have data on sales of FIAs outside FSP, so Columns (2) and (3) focus on total FSP sales. We estimate a negative impact of fiduciary status on the number of annuity contracts sold by FSP and positive impact on total dollar sales of FSP annuities, but these effects are statistically indistinguishable from zero.

Second, we regress the (log of one plus the) total number of firms in a county on fiduciary status, controlling for border fixed effects and county covariates. We say a firm has entered a county if it employs at least one adviser in that county who is marked as actively selling financial products in Discovery, regardless of whether it transacts with FSP. We find evidence of both a level and a compositional effect of fiduciary duty on market structure. Column (4) shows that imposing fiduciary duty reduces the total number of firms in the market by about 9%, although we cannot rule out a zero effect at the 10% level. Columns (5) and (6) suggest that this effect comes primarily

from a drop in the number of BD firms, which are affected by the regulation. The number of such firms drops by 16% in counties with fiduciary duty, a number that is significant at the 5% level. We do not estimate a statistically (or economically) significant effect on the number of RIA firms.¹⁸

These results suggest that the concern the detractors have about fiduciary duty inducing exit of BDs has merit. However, there are some reasons to believe that this effect may have limited import: the effect on the total number of firms is potentially small, and there is limited evidence for a significant drop in the total quantity transacted in the market. On net, an improvement in advice without a large contraction in the size of the market may suggest that fiduciary duty is beneficial for clients. While one may thus conclude that further increases in the stringency of fiduciary duty would continue to benefit clients, we argue in the subsequent sections that this statement depends on the mechanisms by which fiduciary duty induces these patterns. To uncover these mechanisms, we turn our attention to a structural model of the market for financial advice. The shifts in entry and advice documented in this section are also incorporated into the estimation of the parameters.

5. A Model of Fiduciary Duty

The previous sections have estimated the causal effect of extending common law fiduciary duty to BDs. However, they cannot speak to the mechanisms through which fiduciary duty operates. That is, it may be the case that fiduciary duty constrains low-quality advice, but it could also be the case that fiduciary duty solely increases fixed costs and that in the markets under study advisers that provide low-quality advice are also less profitable. Determining which mechanism dominates is critical to understanding whether we can extend these results to speak to the effects of extending fiduciary duty to BDs at the federal level.

To make headway, we build a model of entry and advice provision. We first derive testable implications of the presence of an advice channel that depend only on the underlying economic structure: we can nonparametrically test whether fiduciary duty directly constrains low-quality advice. The model also provides a structure to quantify the channels. In Section 6, we implement both the nonparametric test and the structural quantification.

The intuition for the nonparametric test is simple: say firms earn profits as a function of the advice they give and of competition, and that there is heterogeneity across firms in both their profit-maximizing advice and their actual profits. In equilibrium, firms enter in decreasing order

¹⁸In Appendix B.4, we study whether fiduciary duty induced a compositional shift even within BD firms, and we divide firms into natural categories based on their footprint—e.g., whether they are local or national. We find evidence that local firms are most strongly affected by common law fiduciary status. Moreover, while results are noisy, we do not find any evidence of an increase in the number of firms of any footprint.

¹⁹One cannot assume that the advisers who offer the worst advice are also the most profitable: there is substantial heterogeneity across firms in commission schedules negotiated with FSP, scale, reputational considerations, and exposure to legal liability, among other issues.

of profitability until the marginal firm breaks even. If fiduciary duty only raises the fixed cost of doing business, the marginal firm would have to be more profitable, but the profit ordering would not change. This implies that the set of entering firms is contained by the set of entrants in the baseline. However, if fiduciary duty increases the cost of providing low-quality advice, this will alter the relative profitability of firms, potentially leading to a different set of advice in the market. Moreover, each entering firm may also change their advice. Thus, we might see the emergence of especially high-quality advice.

In this section, we introduce the model, formalize the intuition above, study its robustness to several extensions, and deliver a set of testable implications we can take to the data.

5.1. Elements of the Model

To begin, assume that all firms are BDs; we add RIA firms to the model in Appendix A.2. Suppose there are M categories of firms indexed by m. This is meant to capture that the effect of fiduciary duty can vary across local, regional, and national firms. Each firm j has a type $\theta_j \in [0,1]$ and can choose advice $a \in [0,1]$. We adopt the convention that higher values of a correspond to worse, or more distorted, advice. The distribution of types within category m is $H_m(\cdot)$. We assume $H_m(\cdot)$ is continuous, and we abuse notation by letting $H_m(S)$ denote the mass of types in set S. A firm of type θ and category m has a base profit function $\pi_m(a+g_m(\mu);\theta)$ that we assume is single-peaked. As a normalization, we say that the maximum is attained at $a=\theta$ for some known value $\bar{\mu}$. The actual profit of a firm of category m and type θ who enters and gives advice a when the equilibrium mass of entrants is $\mu = (\mu_1, \dots, \mu_M)$ is

$$f_m(\boldsymbol{\mu}) \cdot \pi_m \left(a + g_m(\boldsymbol{\mu}); \theta \right) - K_m,$$

where $f_m(\cdot)$ is decreasing in every component of μ , $g_m(\cdot)$ is increasing in each component of μ , and both are independent of θ . We conceptualize $f_m(\cdot)$ as the number of clients a firm receives if there are μ entrants, $g_m(\cdot)$ as the direct effect of competition on advice, and K_m as the fixed cost of entry.

In equilibrium, the firms enter if and only if they make positive profits. Denote by $\mathcal{E}_m(\mu, K_m)$ the set of types θ_j of category m who would enter if they believe that a mass μ of firms of each category would enter and the fixed cost of entry is K_m . Then, for a fixed cost vector $\mathbf{K} \equiv (K_1, \dots, K_M)$, an equilibrium consists of a mass $\mu^*(\mathbf{K})$ such that

$$H_m\left(\mathcal{E}_m(\boldsymbol{\mu}^*(\boldsymbol{K}), K_m)\right) = \mu_m^*(\boldsymbol{K}).$$

It is instructive to discuss the elements of this model. First, θ captures the latent propensity to

offer distorted advice. We remain agnostic about the sources of differences in θ . Firms may have negotiated different commission schedules with wholesalers and may also provide different splits of the commissions to individual advisers. They may also place different levels of emphasis on reputational considerations, or have different beliefs about the probability or cost of litigation. A key aspect of θ is that the costs of fiduciary duty—which we will model in detail below—may vary depending on the advice given and on firm category, but do not *directly* depend on θ . This is meant to capture that the effects of regulation can vary as a function of the actual advice given and the firm category (for example, local or national), but not on the latent profitability of giving worse advice.

Second, $f_m(\cdot)$ and $g_m(\cdot)$ capture the two ways in which competition can affect advice: by shifting the quantity of consumers a firm receives $(f_m(\cdot))$ and by directly changing advice $(g_m(\cdot))$. Since $f_m(\cdot)$ changes how total profits scale with competition, it is natural to assume that it decreases with each component of μ . Note that we are excluding a direct effect of θ on $f_m(\cdot)$, essentially ruling out that the mass of consumers received by a firm (conditional on their category) is a function of their advice quality. We find this assumption realistic for a number of reasons. First, given the previous evidence on the lack of consumer information in this market (SEC, 2011, 2013a,b; Egan et al., 2019), it seems unlikely that consumers are sorting to advisers based on unobserved profitability differences that remain after conditioning on firm observables captured by m; sorting that depends on characteristics like whether the firm is nationally recognized are captured through the dependence on m. Second, this assumption is analogous to assuming that θ enters into $f_m(\cdot)$ in a multiplicatively separable fashion, so that we can envelope the effect of θ on $f_m(\cdot)$ into π , which does depend flexibly on θ . Thus, the restriction that $f_m(\cdot)$ is independent of θ is saying that the effect of the type on profits does not differentially change with competition.

Next, consider $g_m(\cdot)$. We introduce this function to allow for competitive effects on advice—in particular, for the possibility that increased competition directly improves advice. Upon entry, a firm will choose advice a to maximize $\pi(a+g_m(\mu);\theta)$. Thus, $g_m(\cdot)$ shifts the location of optimal advice without directly affecting profits. As discussed before, we will assume that $g_m(\mu)$ is increases in each component of μ , so that increasing competition improves advice by shifting the optimal advice $a^*(\theta;\mu) \equiv \arg\max_a \pi(a+g_m(\mu);\theta)$ to the left. We believe that this monotonicity assumption is justifiable for a number of reasons. Tougher competition makes it easier for consumers to visit multiple financial advisers and identify questionable advice, as in some credence goods models (Dulleck and Kerschbamer, 2006). Furthermore, evidence from Egan et al. (2019) suggests that financial advisers with misconduct records are more likely to survive in markets with lower competition. Third, given that the "price" of the product is the same regardless of which adviser the client visits, concerns like showrooming effects—in which competition decreases the incentive to provide effort in advising clients—are not present in this market. Finally, firm strategies that depend on the distribution of θ likely also rely on consumers' knowledge of θ for each firm, which

is unlikely in this setting. As with $f_m(\cdot)$, we still let $g_m(\cdot)$ depend directly on m so that consumers can be influenced by more salient aspects, like whether the firm is national.

Finally, we do not let $f_m(\cdot)$ or $g_m(\cdot)$ depend directly on whether the market has fiduciary duty. Arguing that $f_m(\cdot)$ and $g_m(\cdot)$ changes due to demand side factors induced by fiduciary standards suggests that imposing common law fiduciary duty changes how many people go to various firms, what type of firms they go to, or what sort of products they ask for when they arrive at these firms. Given the substantial survey evidence cited above that clients are not even aware of the fiduciary status of their advisers, we find it a priori implausible that consumers are making decisions about which advisers to talk to based on the common law fiduciary status of the state.

To illustrate the model, consider the case with M=1 category and $g(\cdot)=0$. Define $\pi^*(\cdot)\equiv\max_a\pi(a;\theta)$. Given that we do not take a stance on the source of heterogeneity, we also cannot take a stance on the behavior of $\pi(\cdot;\theta)$, and thus $\pi^*(\theta)$, with θ . Figure 4(a)–(c) illustrates three possibilities for $\pi^*(\cdot)$ and sample graphs of $\pi(\cdot;\cdot)$. Panel (a) illustrates the case where worse advice corresponds to highest profits. As discussed above, however, higher θ firms may in fact have lower profits so that cases such as (b) and (c) are also possible. Below, we develop predictions that hold over any shape of $\pi^*(\cdot)$.

5.2. The Fixed Cost Channel

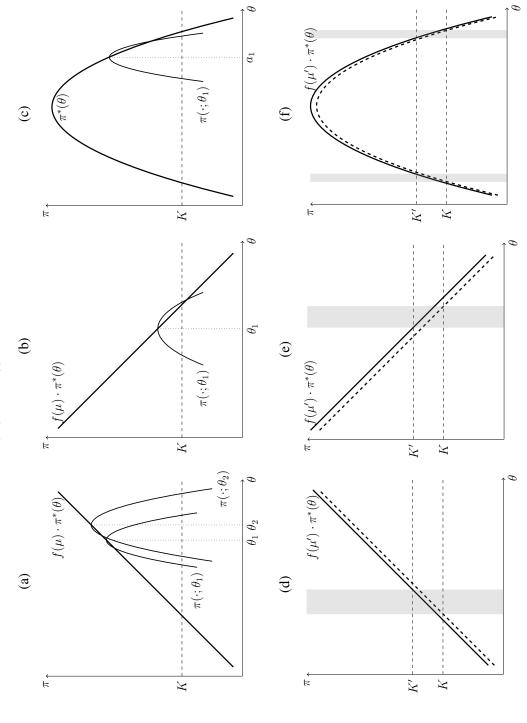
We return to the general model. We say that fiduciary duty operates through a *pure fixed cost* channel if imposing fiduciary duty on a market increases fixed costs of entry from K_m to $K'_m \geq K_m$ for all θ but does not alter $\pi(\cdot;\cdot)$ or the distribution $H_m(\cdot)$ of types in any way. This increase in fixed costs could correspond to compliance software or insurance, increased paperwork, increased overhead time required to deal with regulation, increased effort dedicated to oversight, etc.²⁰ In Appendix A.1.2, we prove the following.

Proposition 1. Suppose $K'_m \geq K_m$ and that $\mu_m^*(\mathbf{K}') \leq \mu_m^*(\mathbf{K})$. Define $\mathcal{E}_m \equiv \mathcal{E}_m(\boldsymbol{\mu}^*(\mathbf{K}), K_m)$ and \mathcal{E}'_m analogously. Then, $\mathcal{E}'_m \subseteq \mathcal{E}_m$.

Proposition 1 states that if only the fixed cost increases, and if this leads to weak decreases in the mass of each category of firm, then the new set of firms who enters is a subset of the original set of firms. The assumption that $\mu_m^*(\mathbf{K}') \leq \mu_m^*(\mathbf{K})$ is a not one on primitives. However, it is natural to expect that an increase in fixed costs leads to a decrease in entry is a natural one. To formalize this intuition, Lemmas 1 and 2 in Appendix A.1.1 consider the simpler model with M=1

²⁰In this section, we write the change in fixed costs as a change to the fixed costs of entry. We can instead have a constant fixed cost of entry and say that the effect of the fixed cost channel is to change the base profit function from $\pi(\cdot;\cdot,\cdot)$ to $\pi(\cdot;\cdot,\cdot)-c$. This would correspond to an increased per-transaction cost due to fiduciary duty. The key similarity, as discussed later, is that c is independent of advice and the ordering of profitability of types does not change with the imposition of fiduciary duty. Essentially, one should think of the "fixed" cost as fixed across types.





Different possible profit envelopes $\pi^*(\cdot)$, along with plots of the underlying $\pi_i(\cdot;a)$ that generate them. The fixed cost K is presented, and the fixed cost channel involves increasing this value. Panels (d)–(f) illustrate the effects of a pure fixed cost channel, by increasing the fixed cost from K to K'. The shaded types are the ones who exit the market. Note that types map directly to advice (in the same way) in each panel, but we do not show the underlying density $H(\cdot)$ of types.

and verify that the equilibrium is unique and the comparative statics with fixed costs imply that the number of entrants decreases with fixed cost increases. We impose this assumption for two reasons. With M>1 categories it is in principle possible to have the mass of one category increase due to decreased competition from another. Furthermore, given a partition of firms into categories, the mass of firms that enters is observable. Thus, this condition is testable and empirically useful.

Note also that the type θ can be multidimensional, to incorporate effects like provision of different advice to different groups of clients. Appendix A.1.3 provides some examples and argues that the testable predictions below do not change. The key connection between these generalizations—as discussed at the start of this section—is that the above inclusion holds as long as fiduciary duty does not change the relative profitability of different types of firms. Thus, it simply shrinks the set of types who enter rather than rearranging them.

Since θ is not observable to the econometrician, to take Proposition 1 to the data we look for predictions on advice. In the following observation, we denote by $\underline{a}(\mathbf{K})$ and $\bar{a}(\mathbf{K})$ the least and most distorted advice observed among any entrants of any category in the market, as a function of the fixed costs.

Proposition 2. Suppose $K'_m \geq K_m$ and that $\mu_m^*(\mathbf{K}') \leq \mu_m^*(\mathbf{K})$. If $g_m(\boldsymbol{\mu}) = 0$ for all m, then $\underline{a}(\mathbf{K}') \geq \underline{a}(\mathbf{K})$ and $\bar{a}(\mathbf{K}') \leq \bar{a}(\mathbf{K})$. If $g_m(\boldsymbol{\mu})$ is increasing in every component of its argument, $\underline{a}(\mathbf{K}') \geq \underline{a}(\mathbf{K})$.

We prove this proposition in Appendix A.1.2. Under the pure fixed cost channel, the set of types that enter the market under fiduciary duty is a subset of the set that enters without. If competition does not have a direct impact on advice, then it must be that the advice we observe is also a subset. This would imply that the best advice in the market must (weakly) worsen and the worst advice should (weakly) improve. If competition improves advice, exit induced by the fixed cost increase would worsen all advice; thus, the prediction on best advice remains while the prediction on worse advice is now ambiguous. Thus, one testable prediction is that under the fixed cost channel the best observed advice does not improve when imposing fiduciary duty.

Importantly, there are no analogous predictions for how fiduciary duty affects moments such as the mean of the advice distribution, even if it operates purely through a fixed cost channel. This is because we are not taking any stance on the shape of $\pi^*(\cdot)$ or $H(\cdot)$. Panels (d)–(f) of Figure 4 illustrate the effects of increasing the fixed cost in panels (a) through (c), restricting to M=1 and $g(\cdot)=0$. In each situation, K increases to K', but the effective profit function $f(\mu)\cdot\pi^*(\cdot)$ also increases slightly due to exit of firms, from the dashed to the solid lines. On net, however, firms exit, as denoted by the shaded areas. In panel (d), fiduciary duty operating through a fixed cost channel

²¹We can in fact go further and say that even if there are firms who are not directly impacted by fiduciary duty, as long as competition between different firm categories is "not too strong"—in a manner that can be formalized—then the aforementioned comparative statics hold.

increases the mean a since $\pi^*(\cdot)$ increases in θ and increasing the fixed cost simply excludes low- θ firms from the market. In panel (e), the argument is reversed. In panel (f), the effect on the mean depends on $H(\cdot)$. In all three panels, however, the extremes of advice (weakly) decrease.

A second prediction relates to how a particular firm changes the advice it provides as a function of fiduciary duty. Suppose first that competition does not directly impact advice. Then, if a firm is able to cover the fixed cost of entry, the advice it provides does *not* depend on the fixed cost. If instead competition directly improves advice, then if the imposition of fiduciary duty increases fixed costs, the advice a firm provides will (weakly) worsen. We formalize these observations in the following.

Proposition 3. Suppose $K'_m \geq K_m$ and that $\mu_m^*(\mathbf{K}') \leq \mu_m^*(\mathbf{K})$. Let $a_m^*(\theta; \mathbf{K})$ be the advice provided by a type θ firm of category m who enters when costs of entry are \mathbf{K} . Then $a_m^*(\theta; \mathbf{K}) \leq a_m^*(\theta; \mathbf{K}')$, with equality if $g_m(\cdot) = 0$.

The proof, which we omit, notes that $a_m^*(\theta; \mathbf{K}) \equiv \arg\max_a \pi_m(a + g_m(\boldsymbol{\mu}); \theta)$ does not depend on \mathbf{K} directly, and the direct effect of competition simply shifts the location of the maximum of the profit function. The testable implication is that under a pure fixed cost channel we should not see the advice of a firm improving upon imposition of fiduciary duty.

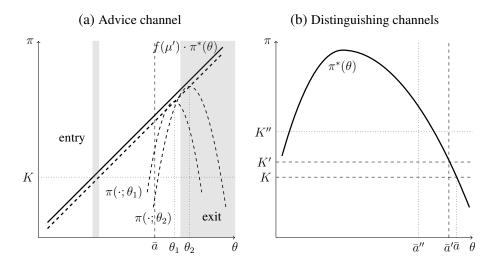
5.3. The Advice Channel

Alternatively, fiduciary duty could make it differentially more costly to offer low-quality advice. We call this effect the *advice channel*. To model this channel, we say that the imposition of fiduciary duty introduces a cost function c(a) with c'(a) > 0. The profit to type θ from giving advice a is then $\pi_m(a + g_m(\mu); \theta) - c(a)$. In this section, we will show that the predictions outlined in the previous section need not hold under an advice channel.

As an illustration, set $g_m(\cdot)=0$ and suppose $c(\cdot)$ is such that fiduciary duty places a cap on advice: c(a)=0 for $a\leq \bar{a}$ and c(a) is infinite for $a>\bar{a}$. This leads to two effects not present in a fixed cost channel. First, Figure 5(a) illustrates that firms with especially high values of θ , such as θ_2 , cannot profitably offer any level of advice, and will be forced to exit. If there is exit of high θ firms, this makes it profitable for very low- θ firms to now enter, leading to the appearance of previously unprofitable high-quality advice. That is, the lowest type $\underline{\theta}$ that enters decreases, and thus the highest-quality advice observed improves as well. Second, a firm that remains in the market after the imposition of fiduciary duty can actually improve its advice. Firms with moderately high values of θ , such as θ_1 , will still profitably operate but will adjust their advice to $\bar{a}<\theta_1$. Neither of these observations could be rationalized through a pure fixed cost channel.

These observations are robust to any increasing $c(\cdot)$ and not a consequence of the stark assumption that fiduciary duty places a cap on advice. If $c(\cdot)$ is increasing, then it effectively acts as a

Figure 5: Further illustration of the model



(a) Moving from the baseline (thick, dashed lines) to a fiduciary standard in which advice can be no larger than \bar{a} . The shaded area to the right illustrates types who exit due to the regulation since they cannot profitably adjust their advice. The shaded area to the left illustrates types offering previously unprofitably good advice who enter since the effective profit function increases due to the aforementioned exit. (b) A profit envelope under which strengthening fiduciary standards will lead to different results under a pure fixed cost channel and an advice channel (proxied by a cap)

handicap for higher- θ firms and can induce them to exit the market, leading to entry of lower- θ firms. Also, it is not necessarily the case that only high θ firms will improve their advice. Indeed, in the absence of a competitive effect on advice, all firms will have an incentive to improve their advice. This also implies that in general, the emergence of high quality advice upon imposing fiduciary duty can come both from firms who only enter under fiduciary duty and from firms who enter in both regulatory regimes improving their advice.

One should not interpret the previous observations as necessary conditions for an advice channel. It is still possible for both extremes of the advice distribution to contract and for firms who enter both with and without fiduciary duty to offer worse advice under the more stringent standard, just like in a pure fixed cost channel. For example, if competition improves advice, then exit of low quality firms might lead surviving firms to worsen the advice they give. This would happen if the effect of competition is stronger than the effect of the cost of providing distorted advice, and could lead to a contraction of the best observed advice. Moreover, note that if an advice channel is present, then the worst advice could also worsen upon imposing fiduciary duty: in the case where firm types are multidimensional (see Appendix A.1.2), it is possible for the advice channel to induce entry of firms who give low a to most types of consumers but especially high a to a small set of them. The key observation, however, is that in an advice channel—unlike in a fixed cost channel—it is not necessary that both extremes of the advice distribution contract or for within-firm advice to worsen.

²²See Appendix A.1.4 for a simple argument with monotone comparative statics.

5.4. The Importance of Distinguishing These Channels

We have argued that distinguishing whether common law fiduciary duty operates through the advice channel or through the fixed cost channel offers insights into the effects of extending fiduciary duty at the federal level, and that quantifying the effect of fiduciary duty on the mean of observed advice is not sufficient to identify the channel through which it operates. We can now use the model to formalize these statements. First, consider the situation in Figure 5(b), and suppose that in the baseline market without any fiduciary standards, the worst observed advice is \bar{a} , and that imposing fiduciary standards moves the worst observed advice to \bar{a}' . This shift could be rationalized by either fixed costs moving to K' or a cap of \bar{a}' being imposed through fiduciary standards. Second, assume that the regulator is considering making the policy more stringent.²³ In an advice channel, tightening the cap to $\bar{a}'' < \bar{a}'$ would push low-quality advice out of the market. However, tightening a fixed cost channel to K'' > K' would induce exit of both high and low quality advice.

This figure also highlights that the external validity of the causal effect depends critically on whether fiduciary duty operates through the advice channel or the fixed cost channel. In the former, every surviving firm will distort their advice weakly less, leading to an overall improvement of average advice. In the latter, whether average advice increases or decreases depends on whether more low-quality or high-quality advice firms are displaced.

These two channels are neither mutually exclusive nor exhaustive: fiduciary duty could both increase fixed costs and constrain advice, and it could be the case that it affects neither. In what follows, we first test the hypothesis that there is no advice channel. We then make decompose the effect of fiduciary duty into its effect on advice and its effect on fixed costs by leveraging the full structure of the model as well as parametric assumptions for estimation.

6. Quantifying Mechanisms and Effects of Counterfactual Regulation

In this section, we decompose the effect of fiduciary duty observed in Section 4 into a part that is due to the advice channel and one that is due to an increase in fixed costs. Beyond the inherent interest in understanding the mechanisms through which this regulation operates, doing so also allows us to study the effect of more stringent versions of fiduciary standards. To begin, in Section 6.1 we implement the nonparametric tests proposed in Section 5. This allows us to establish the presence of an advice channel before imposing further structure. Section 6.2 introduces a parameterization that allows us to take the full model to the data. Importantly, the parameterization we impose is based directly off the quasi-experimental variation explored in Section 4. Section 6.3 discusses

²³Stringency of fiduciary duty regulations is a matter of current policy debate. Advocates of the defunct DOL Rule argue that the SEC's Best Interest Regulation does not live up the same standards. Proposed state legislation (rather than common law) is also anecdotally of different stringencies, especially since enforcement methods will be different.

identification and estimation of this model, and Section 6.4 presents estimation results. Using these results, Section 6.5 unpacks the roles of the advice channel and the fixed cost channel in changing observed advice, and Section 6.6 simulates the effects of counterfactual stringency levels for fiduciary standards.

6.1. Nonparametric Tests for the Presence of an Advice Channel

Consider two identical markets, but where only one imposes fiduciary duty on BDs. We aim to test whether an advice channel exists, i.e., whether fiduciary duty engenders a direct constraint on low-quality advice. The primary test derived in Section 5 is at the market level. Under a pure fixed cost channel, the highest quality advice offered by any BD in the market with fiduciary duty is weakly worse than the highest quality advice offered in the market without. Under the advice channel, this highest quality advice can improve.²⁴

We use our preferred metric of risk-adjusted returns as the measure of the quality of advice, partialling out border, contract month, and age fixed effects, to arrive at a "normalized" risk-adjusted return that is comparable across all transactions. The test is based on the support of the distribution of this advice across adviser types, and we proxy for the support with the mass in the tails, i.e., the proportion of normalized returns that are above x for large values of x.

The row marked "BD Proportion" of Table 6 shows the proportion of normalized returns above various cutoffs for BDs without fiduciary duty; "BD Difference" shows the change in this proportion when moving to border counties with fiduciary duty. For extreme cases, we find an economically and statistically significant increase in this proportion, consistent with an expansion of high-quality advice when imposing fiduciary duty. For RIAs, we find that changes in the shares in the tails are economically and statistically zero, which lends further credence to the fact that the changes in the distribution for BDs are not spurious. Again, the expansion in high-quality advice cannot be explained by a pure fixed cost channel but is consistent with the presence of an advice channel.

The model also provides a firm-level test. In a pure fixed cost channel, if a BD firm enters both markets, it offers weakly worse advice in the market with fiduciary duty. Under an advice channel, this firm may improve its advice under fiduciary duty. This test, however, is likely to be underpowered: if fiduciary duty does not greatly affect the cost of providing high-quality advice,

²⁴The tests in this section are predicated on a decrease in the number of BD firms in the market, which Section 4.4 supports. Moreover, Appendix B.4 suggests that there is no evidence of increases in the number of BD firms of any geographic footprint—a proxy for "categories."

²⁵Suppose we have two distributions A and B (with continuous and strictly increasing cdfs on their support) with the maximum M_A of the support of A strictly less than the maximum M_B of the support of B. We know that $F_A(M_A) = 1$ and $F_B(M_A) < F_B(M_B) = 1$, where $F_T(\cdot)$ is the cdf of T. Thus, $F_A(M_A) > F_B(M_A)$, so for x sufficiently close to M_A , $1 - F_A(x) < 1 - F_B(x)$ as well. For similar reasons, we could look at the effect on extreme quantiles; results are similar and available upon request. Mass in tails or quantiles are less sensitive to single observations than estimates for the support.

Table 6: Effects on tails of risk-adjusted return distribution

Cutoff	0.010 (1)	0.015 (2)	0.020 (3)	0.025 (4)	0.030 (5)
BD Proportion	0.063	0.008	0.006	0.003	0.003
	(0.008)	(0.002)	(0.002)	(0.002)	(0.002)
BD Difference	0.003	0.012***	0.010***	0.010***	0.006**
	(0.011)	(0.004)	(0.004)	(0.004)	(0.003)
RIA Proportion	0.116	0.048	0.030	0.015	0.009
	(0.004)	(0.002)	(0.002)	(0.001)	(0.001)
RIA Difference	-0.002	0.002	0.002	-0.001	-0.002
	(0.005)	(0.003)	(0.002)	(0.001)	(0.001)

Proportion of normalized risk-adjusted returns above various cutoffs as a function of adviser type and fiduciary duty. "BD Proportion" refers to the mass of advice above each cutoff for BDs in states without fiduciary duty. "BD Difference" is the difference in this quantity for BDs with and without fiduciary duty. The rows for RIAs are analogous. Standard errors are computed through the bootstrap. *p < 0.1, **p < 0.05, *** p < 0.01

then most firms entering both markets will not shift their recommendations. Nevertheless, we estimate (1) for all outcomes considered in this paper but also add firm fixed effects. Table B.6 in Appendix B.5 shows results of this analysis. While the results are noisy, as expected, the sign of the within-firm effect is broadly consistent with an increase in quality. This would not happen under a pure fixed cost channel.

6.2. Parameterization of the Model

We now leverage the structure of the model to not just test for the presence of an advice channel but to quantify the relative contribution of the fixed cost and advice channels. In doing so, we mirror the decisions made in the reduced-form analysis as closely as possible.

We follow the model presented in Section 5 but add a parsimonious but flexible parametric structure to the elements to take the model to data. In particular, we parameterize the profit of a firm f of status $T \in \{BD, RIA\}$ with type θ_f that operates in market m as:

$$\pi_{fm}^{T}(\theta_f) \equiv \max_{a} f^{T}(N_{BD}, N_{RIA}) \cdot \pi^{T}(\theta_f, a) - K_{mf}. \tag{2}$$

Let -T denote the opposite of T. We let $f^T(N_{BD}, N_{RIA}) \equiv [(N_T + 1)^{\gamma} + \alpha \cdot (N_{-T} + 1)^{\gamma}]^{-1}$ parameterize the effect of competition. This functional form allows the entry of firms to expand the total market (if $\gamma < 1$), and it allows for the number of broker-dealer and RIA firms to both affect profits and to enter asymmetrically. The other two terms in the max operator are parameterized as

$$\pi^T(\theta_f, a) \equiv \delta_0^T - \delta_1^T \cdot \left(\theta_f - \bar{\theta}^T\right)^2 - \tilde{\lambda} \cdot (\theta_f - a)^2 - \tilde{c} \cdot a^2 \cdot \mathbb{1}[FD]_m \cdot \mathbb{1}[T = BD]. \tag{3}$$

The function $\pi^T(\cdot)$ parameterizes the profits that a type receives for offering advice a. The functional form is deliberately parsimonious, but it is such that base profits can be increasing, decreasing, or non-monotone in the firm's type θ_f , as δ_1 and $\bar{\theta}$ flexibly govern which of the cases in Figure 4 are empirically relevant. The final terms of (3) govern the advice channel. In markets without fiduciary duty, firms set $a=\theta_f$. In markets with fiduciary duty for BDs, we impose an additional cost of distorting advice, which we parameterize as $\tilde{c}\cdot a^2$. To maximize profits the firm will set $a=\theta_f/(1+\tilde{c}/\tilde{\lambda})\equiv\theta_f/(1+c)$. When c is positive, this induces a deviation from the firm's optimal advice, which lowers profits. Substituting into (3) and defining λ appropriately, we find that at the optimal advice level

$$\pi^{T*}(\theta_f) = \delta_0^T - \delta_1^T \cdot (\theta_f - \bar{\theta}^T)^2 - \lambda \cdot \theta_f^2 \cdot \mathbb{1}[FD]_m \cdot \mathbb{1}[T = BD].$$

Thus, the advice channel is parameterized by c, which governs how much distortion is affected by fiduciary duty, and λ , which governs how much distortion affects profits.²⁶

The final term K_{mf} of (2) is the fixed cost of entry, which we parameterize as

$$K_{mf} = \kappa_0 \cdot \mathbb{1}[FD]_m + \kappa_1 \cdot \mathbb{1}[BD]_f + \mathbb{1}[FD]_m \cdot \mathbb{1}[BD]_f \cdot \left(\kappa_{2L} \cdot \mathbb{1}[Local]_f + \kappa_{2R} \cdot \mathbb{1}[Regional]_f + \kappa_{2N} \cdot \mathbb{1}[National]_f\right) + X_{mf}\beta + \xi_{b(m)} + \epsilon_{mf}.$$
(4)

The first three terms allow for fixed cost differences across markets with and without fiduciary duty, differences between BDs and RIAs, and an interaction in these differences as well. The coefficients $\kappa_{2\times}$ parameterizes the magnitude of the fixed cost channel for local, regional, and national firms, as categorized by Discovery. We allow this to vary by firm footprint, since one may believe that for firms with larger footprints any changes in fixed costs may be concentrated at the central level rather than spread out over branches. We also control for firm- and county-level covariates: log population, log median household income, and log median home price. Interactions of these county covariates with BD status and footprints are all encapsulated in X_{mf} for notational compactness.²⁷ Importantly, we include a full set of border fixed effects $\xi_{b(m)}$, allowing for the possibility that fixed costs vary arbitrarily at the border level, and estimate this model on the same sample of border counties as in previous sections. Finally, we include an unobserved firm-market-specific profit shifter $\epsilon_{fm} \sim N(0,1)$, which also provides the scale normalization in this model.

When making its entry decision, the firm knows its own θ_f and ϵ_{fm} draw. We assume that it does

²⁶Note that $\tilde{c} = c = 0$ for RIAs, consistent with the fact that they do not face differential fiduciary standards across markets. The extent to which their national fiduciary standard does penalize distortion would be captured by a different type distribution and profit function for RIAs.

²⁷For instance, we include terms such as $\mathbb{I}[BD]_f$ interacted with log population and whether the firm is regional. The main effects for national and regional, as well as the interactions with fiduciary status and broker-dealer status are also all in X_{mf} and omitted from the notation.

not know the realizations of θ_f of other potential entrants, but it does know the distribution from which they are drawn. A firm enters if and only if it expects to make positive profits conditional on entry, given its beliefs over the entry probabilities of all other potential entrants in the market. An equilibrium is such that beliefs are consistent with true entry probabilities. For instance, in an equilibrium where each firm f has a probability p_f^* of entry when integrating out over the realizations θ_f and ϵ_f , it must be for a BD firm f that

$$\int \Pr\left(\mathbb{E}_{p_{-f}^*}\left[f(N_{BD}+1, N_{RIA})\right] \cdot \pi^{BD}(\theta_i) - K_{mf} + \epsilon_f \ge 0\right) dH^{BD}(\theta_i) = p_f^*, \tag{5}$$

where the $\Pr(\cdot)$ is taken over realizations of ϵ_f and the inner expectations is taken over realizations of N_{BD} and N_{RIA} given the equilibrium entry probabilities p_{-f}^* of all other firms. The system specified by (5) and analogous equations for DRs define an equilibrium.²⁸

Since in this model a firm would always issue the same advice were it not for fiduciary duty, we incoporate a degree of "measurement error" into the framework. In particular, when a firm gives advice a_{ft} on a transaction t, we observe $\tilde{a}_{ft} \equiv a_{ft} + \epsilon_{ft}^a$ where $\epsilon_t^a \sim N(0, \sigma_a^2)$.²⁹ In the data, we take our preferred quality metric—the risk-adjusted returns of the product sold—as the backbone of our measure of \tilde{a} . We say that $\tilde{a}_t = \bar{r} - r_t$, where r_t is the residualized risk-adjusted return—after partialling out border, contract-month, and client age fixed effects—and \bar{r} is the 99.5th percentile of this distribution. In line with the convention in Section 5, larger values of a_t correspond to more distorted advice. We parameterize the distribution $H^T(\cdot)$ from which firms' types are drawn as normal with mean μ_{θ}^T and standard deviation σ_{θ} . This distribution does not depend on the market, as we assume that all cross-market differences in advice are controlled by the fixed effects.

To take the model to the data, we need to take a stance on the set of potential entrants. We follow a common approach in this literature of using "nearby" firms as potential entrants.³⁰ In particular, we assume that (i) national firms are potential entrants in all markets, (ii) any regional firm operating at a border is a potential entrant everywhere at that border, and (iii) the number of local potential entrants in every county equals one more than the maximum number of local entrants in any county within that border. When we generate local potential entrants, we assume their types

²⁸Lemma 4 in Appendix A.2 shows that in a simpler case with two types (BD and RIA, say), and no unobserved shocks, the equilibrium is unique as long as cross-type competitive effects are not too strong. We do not have a proof that equilibria are unique in our richer empirical model. This is not an issue for estimation of the model, as we follow a two-step approach and recover beliefs regarding entry probabilities before estimating the model. For counterfactuals, we follow one common approach in the literature (e.g., Seim (2006)) and look for multiplicity by testing different starting points. Across the board, starting our solver from different initial guesses results in the same fixed point.

²⁹We can interpret ϵ^a as the result of tailoring advice to different clients, as long as this tailoring is not relevant to the cost of distortion.

³⁰Berry (1992) uses airlines operating at both points of a route as potential entrants. Roberts and Sweeting (2013) use nearby bidders as potential bidders in an auction. Jia (2008) uses (essentially) the maximum the number of small entrants in similar markets, which is similar to our choice for local potential entrants.

 θ_f are independent of other firms, but national and regional potential entrants retain their identity and thus their θ_f .

The decisions in this parameterization mirror the ones made in the reduced-form section as closely as possible. Counties at the same border share a fixed effect that affects entry profitability (and advice through the normalization). We allow the entry cost to depend on a full interaction of BD status and fiduciary duty, which mirrors the difference-in-difference specification throughout the reduced-form analysis and allows the entry pattern of RIAs to serve as a control for BDs. The distribution of types of potential entrants is common on both sides of the border, allowing the model to exploit an implicit comparison between counties. Finally, we force θ_f to be fixed within firm, which causes the model to use within-firm comparisons to inform the advice channel, like the fixed-effects regressions from Section 6.1.

This model is reminiscent of entry models with heterogeneous competitors. Unlike these models, we do not allow the type of a competitor (quality in Mazzeo (2002), location in Seim (2006), and θ with BD/RIA status in this paper) to be a choice. We believe this is a realistic assumption in this setting: a firm will likely not change its licensing status or any internal policies that cause it to distort advice more or less than competitors for every market that it enters. However, we still allow for the types that choose to enter to be a selected subset of the latent distribution. Our model also incorporates firm-level unobserved heterogeneity in ϵ_{fm} and market-level unobserved heterogeneity in ξ_m , like Berry (1992) or Seim (2006). A difference is that other papers incorporate market-level heterogeneity as a random effect; instead, we continue with the reduced-form strategy of comparing similar markets along a border and incorporate a fixed effect common to a subset of markets.

6.3. Identification and Estimation

Before discussing the estimation procedure, we provide some intuition for how the parameters are identified. While the tests in Section 6.1 are implemented only to test for the presence of an advice channel, the magnitudes of these effects—the prevalence of especially high-quality advice in markets with fiduciary standards relative to other similar markets as well as the extent of within-firm changes in advice—are informative of the magnitude of c. A stronger advice channel reduces profits and thus reduces entry in markets with fiduciary duty, but the magnitude of the fixed cost channel $\kappa_{2\times}$ can move to match the entry rate by footprints in these markets. As in canonical entry models, variation in the number of potential entrants informs the competitive effect. In our setting, however, we also have quasi-exogenous policy variation that can help pin down cross-type competitive effects: since fiduciary duty differentially affects the profits of BDs without directly affect those of RIAs, the responsiveness of RIA entry to fiduciary duty will inform how strongly the two types of advisers compete with each other. Finally, fixed cost shifters (such as fiduciary duty but also variation in covariates) will change the distribution of advice in the market differently depending on the shape

of the profit function, which is governed by $\bar{\theta}$. For instance, as illustrated in Figure 4, if changes in market covariates that lead to increases in fixed costs lead to a more contracted distribution of advice, this is evidence that the profit function may be an inverted-U (like in panel (c) of Figure 4).

The intuition behind identification suggests that the distribution of advice, rather than just its mean, provides important information about the parameters. As such, we employ a likelihood approach that can leverage the full distribution we observe. If θ_f were observed for each f, estimation would amount to a probit. Since θ_f is unobserved, the standard option would be to compute the likelihood of observing the (i) entry decisions and the (ii) advice provided by each firm, integrating out over θ_f . Optimizing this likelihood is cumbersome, especially with a moderately large number of border fixed effects. We instead take a computational Bayesian approach of a Metropolis-in-Gibbs sampler with data augmentation, built off the Gibbs sampler developed by McCulloch and Rossi (1994) for a probit.

An ingredient into the Gibbs sampler is the equilibrium beliefs that firms have over their opponents' entry probabilities. Instead of computing an equilibrium for each candidate set of parameters in the estimation procedure, we use a two-step approach, as in Sweeting (2009). In the first stage, we use the observed probabilities of entry across markets to predict an empirical probability of entry.³¹ At the market-potential entrant level, we estimate a linear probability model of whether a firm enters on the same set of covariates as in our fixed cost parameterization in (4). From this regression, we arrive at an estimated probability of entry \hat{p}_{fm} for each potential entrant, from which we derive beliefs that a firm has over the distribution of competitor BDs and RIAs conditional on entry. This allows us to compute $\mathbb{E}[f^T(\cdot)]$ for each firm, conditional on entry and given γ and α . A benefit of this approach is that it is robust to multiplicity of equilibria. In the second stage of estimation, we follow the steps below.

- 0. Initialize. Pick a guess for all parameters. Augment the parameters with a guess for $\theta_f^{(0)}$ for all firms and draws $\epsilon_{fm}^{(0)}$ for each firm f in each market m such that with these shocks, f makes positive profits in m if and only if it enters in the data. Set i=0.
- 1. Metropolis Step for θ_f . For each f, draw a θ_f' for each $\theta_f^{(i)}$ from a proposal distribution $Q_{\theta}(\cdot|\theta_f^{(i)})$. If given all other parameters and the maintained draws for $\epsilon_{fm}^{(i)}$, the implied entry decisions are consistent with observed ones, then compute

$$L_f(\theta;c) \equiv \prod_m \phi \left(\tilde{a}_{ft} - \frac{\theta_f}{1 + c \cdot \mathbb{1}[BD]_f \cdot \mathbb{1}[FD]_m}; 0, \sigma_a^2 \right),$$

³¹While Sweeting (2009) uses multiple observations of entry into the same market, we use observations of entry into similar markets. We can use this procedure since we omit market-level random effects from the model in favor of fixed effects at the border level, which groups together multiple markets.

where $\phi(\cdot; \mu, \sigma^2)$ is the pdf of $N(\mu, \sigma^2)$. We set $\theta_f^{(i+1)} = \theta_f'$ with probability $\min \left[L_f(\theta_f') / L_f(\theta_f^{(i)}), 1 \right]$ and to $\theta_f^{(i)}$ otherwise.

- 2. Update μ_{θ} , σ_{θ} , and σ_{a} . We draw $\mu_{\theta}^{(i+1)}$ and $\sigma_{\theta}^{(i+1)}$ from a Bayesian OLS of $\theta_{f}^{(i+1)}$ on dummies for BD and RIA.³² We draw $\sigma_{a}^{(i+1)}$ by using the observations $a_{ft} \theta_{f}/(1 + c_{t})$ (where c_{t} is shorthand for c if fiduciary duty is relevant for that transaction) to update the standard deviation of a normal with mean 0.
- 3. Metropolis Step for c. Draw $c' \sim Q_c\left(\cdot|c^{(i)}\right)$. Since this changes expected profits conditional on entry, we first check whether all entry decisions are consistent with observed ones given this new draw of the strength of the advice channel. If so, we compute $L(c) \equiv \psi_c(c) \prod_f L_f\left(\theta_f^{(i+1)};c\right)$, where $\psi_c(\cdot)$ is the prior on c, and update $c^{(i+1)}$ to c' with probability $\min\left[L(c')/L(c^{(i)}),1\right]$.
- 4. Metropolis Step for (γ, α) . Draw $(\gamma', \alpha') \sim Q(\cdot | \gamma, \alpha)$ and thus new beliefs over the competitive effect $\mathbb{E}[f^T(\cdot, \cdot)]$. If all entry conditions are satisifed with this draw, we update $(\gamma^{(i+1)}, \alpha^{(i+1)})$ to this new draw with probability $\min \left[\psi_{\gamma,\alpha}(\gamma', \alpha') / \psi_{\gamma,\alpha}(\gamma^{(i)}, \alpha^{(i)}), 1 \right]$.
- 5. Gibbs Sampler for the Probit. Given the draws of θ_f and (c, γ, α) , we can update all other parameters in (2) via the Gibbs sampler for the probit in McCulloch and Rossi (1994). This involves a Bayesian OLS of profits on covariates with the current draw of $\epsilon^{(i)}$ followed by a new draw of $\epsilon^{(i+1)}$. We increment i and then loop to Step 1.

We place diffuse normal inverse-gamma priors on all quantities that are updated by Bayesian OLS, to take advantage of conjugacy. We place "uninformative" uniform priors on (c, γ, α) so that $\psi_{\times}(\cdot)$ is cancelled from all expressions. While sufficiently long chains are guaranteed to sample from the posterior distribution, convergence may be slow, especially if the chain is not initalized well. To guard against this concern, we run a Sequential Monte Carlo proposed by del Moral et al. (2006) and used by Chen et al. (2019). This runs a large number of chains in parallel and mixes them based on their likelihood—allowing for exploration while eventually killing off chains that are in suboptimal regions. Details are in Appendix E.

6.4. Parameter Estimates

Table 7 shows results from this estimation procedure.³³ Panel (A) shows the latent distribution of types. The mean type for BDs corresponds to a distortion of approximately 3.3, and the distribution has standard deviation 0.54. This number can be compared to the parameters of the profit function

³²See Section 2.8 of Rossi et al. (2005) for details.

³³See Appendix B.6 for a discussion of model fit.

Table 7: Parameter estimates from structural model

Parameter	Mean	Standard Error	95% Credible Interval
(A) Distribution of Types			
Mean Type for BD (μ_{θ}^{BD})	3.257	0.045	[3.169, 3.345]
Mean Type for RIA (μ_{θ}^{RIA})	3.935	0.042	[3.853, 4.019]
Standard Deviation of Types (σ_{θ})	0.537	0.018	[0.502, 0.574]
(B) Profit Function			
Minimizing Type for BD $(\bar{\theta}^{BD})$	2.098	0.060	[1.981, 2.216]
Minimizing Type for RIA $(\bar{\theta}^{RIA})$	2.706	0.014	[2.680, 2.735]
(C) Competition			
Strength of Competition (γ)	0.0965	0.001	[0.0949, 0.0987]
Cross-Type Competition (α)	0.292	0.004	[0.284, 0.298]
(D) Advice Channel			
Effect on Advice (c)	0.0312	0.0062	[0.020, 0.0451]
Effect on Profits ($\lambda \times 10$)	0.0402	0.0337	[0.0013, 0.1247]
(E) Fixed Cost Channel			
Effect for Local Firms (κ_{2L})	0.144	0.105	[0.006, 0.393]
Effect for Regional Firms (κ_{2R})	0.078	0.060	[0.003, 0.223]
Effect for National Firms (κ_{2N})	0.060	0.041	[0.003, 0.155]

shown in panel (B). For the estimated parameters, $\bar{\theta}$ corresponds to a profit minimizing type since $\delta_1^T < 0$. Given $\bar{\theta}^{BD}$ is slightly more than two standard deviations lower than the mean type for BDs, we can think of the profit function as increasing over the relevant range of types, as in panel (a) of Figure 4. The solid black line in Figure 6 illustrates this profit function for a representative market at the observed level of competition, with zero normalized to be the fixed cost of entry without fiduciary duty.³⁴

Panel (C) shows the effect of competition. We estimate γ to be especially low: the point estimate suggests that doubling the number of competitors corresponds to a reduction in variable profits by about 7%. We also find a low value of α , suggesting that cross-type competition is not too strong. This is consistent with the observation that the number of RIAs does not respond noticeably to fiduciary duty, which is a quasi-random policy change that would affect the number of BDs. Given the parameterization of the fixed costs, this policy change is encapsulated in the model and informs the estimate of α .

Panel (D) shows the parameters most relevant for the advice channel. We estimate c to be 0.031, suggesting that the advice channel leads to reductions in distortion by about 3%. The estimate of $\lambda=0.0097$ governs the effect this distortion has on profits. To put this number into perspective, we can compare it to the numbers in panel (E), which show the parameters related to the fixed cost channel. The increase in fixed cost for local BDs (κ_{2L}) due to fiduciary duty is slightly more than twice the reduction in profits due to an advice channel for a firm whose optimal distortion θ is 4.

 $[\]overline{^{34}}$ Recall that the normalization for profits is that the variance of the firm-level idiosyncratic shock to entry is 1.

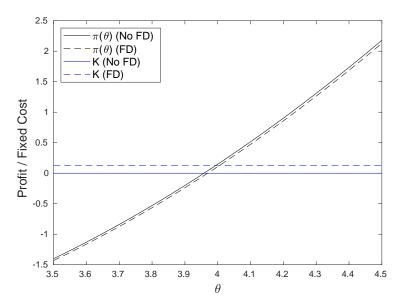


Figure 6: Profit function and fixed costs for BDs in a typical market

Regional and national firms have smaller increases in fixed costs: local firms bear the brunt of the fixed cost channel of fiduciary duty.

Figure 6 illustrates the advice and fixed costs channels in the representative market as well. Upon imposition of the advice channel, the profit function drops to the dashed black line. While this effect is in fact larger for higher θ , the graph illustrates that the effect on profits is smaller (across values of θ) than the average effect of the fixed cost channel—illustrated by moving from the solid blue line to the dashed blue line. Given the slope of the profit function, an increase in this fixed cost actually harms lower-distortion firms, and it would by itself lead to an increase in distortion. That is, concerns about fiduciary duty driving out high-quality advisers from the market through an increase in fixed costs are warranted. However, the advice channel outweighs this effect so that on net fiduciary duty improves observed advice. We quantify these underlying forces in the subsequent section, and then discuss their role under counterfactual stringency levels.

6.5. Quantifying the Advice Channel and Fixed Cost Channels

With the estimated parameters in hand, we can compute the counterfactual effect of fiduciary duty had it simply operated through an advice channel and compare how it relates to the total effect of fiduciary duty. We loop through all markets and compute the expected distortion $\mathbb{E}[a_m^N]$ provided by a BD conditional on entry—using that market's covariates and potential entrant distribution—assuming there is no fiduciary duty. That is, we set $\lambda=c=0$ and $\kappa_{2\times}=0$ as well as all interactions with regional and national dummies to 0 but keep all other parameters at their estimated values. We then allow fiduciary duty to operate only through the advice channel, setting λ and c to their

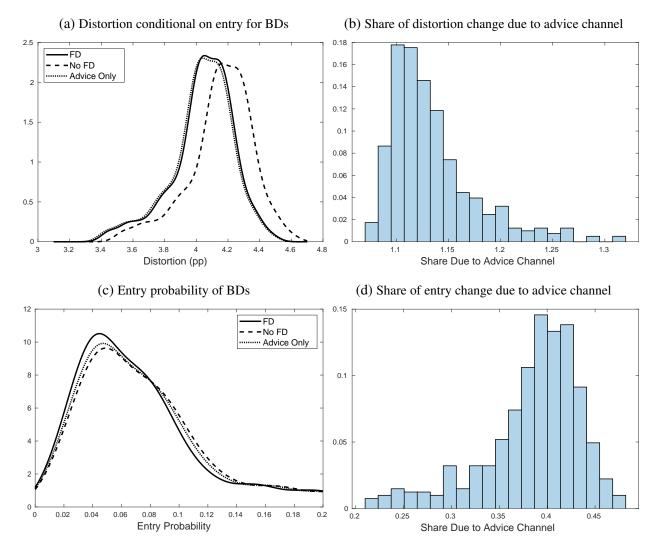


Figure 7: Decomposition of the total effect of fiduciary duty

estimated values but keeping $\kappa_{2\times}$ at 0 and computing expected advice. This gives us the expected distortion $\mathbb{E}[a_m^A]$. Finally, we set λ , c, and $\kappa_{2\times}$ to their estimated values, simulating the total effect of fiduciary duty $\mathbb{E}[a_m^{FD}]$. We do this exercise for 100 draws of parameters selected uniformly at random from the chain post burn-in, and all outputs are averaged within market across draws.

Figure 7(a) shows the distribution of expected distortion conditional on entry for BDs for the three cases: no fiduciary duty, simply the advice channel, and full fiduciary duty. Fiduciary duty improves advice, seen as a leftward shift in the distribution in this normalization. Notably, however, the distribution induced by simply the advice channel (dotted line) is rather close to the distribution with full fiduciary duty—and in fact slightly farther to the left of the distribution with full fiduciary duty. Distortion is in general lower under the pure advice channel than under the full effect of fiduciary duty. This observation ties back to the parameter estimates in Section 6.4: since the profit function increases in distortion, the increase in fixed costs from the fixed cost channel

harms lower-distortion firms. Panel (b) computes the number at the heart of this quantification. For each market, we compute the share of the effect of fiduciary duty due to the advice channel: $(\mathbb{E}[a_m^A] - \mathbb{E}[a_m^N])/(\mathbb{E}[a_m^{FD}] - \mathbb{E}[a_m^N])$. As before, we average within market across draws of parameter estimates and and arrive at the distribution in Figure 7(b). The average of this distribution is 1.13, suggesting that were fiduciary duty to act purely through the advice channel, the effect on distortion would be 13% larger than with both the advice and fixed cost channels.

Panels (c) and (d) repeat this exercise with the entry probability of BDs (averaged across local, regional, and national ones) as the outcome. Panel (c) shows that imposing fiduciary duty reduces entry probabilities. However, unlike with distortion, the distribution when simply imposing the advice channel is between the ones with and without fiduciary duty: the advice channel reduces entry, and the fixed cost channel reduces it further. Panel (d) shows that the advice channel accounts for between 1/4 and 1/2 of the total effect of fiduciary duty on entry, with a mean of 0.39.

The takeaway from this decomposition is that both proponents and detractors of expanding fiduciary duty to all financial advisers have identified empirically relevant mechanisms through which fiduciary duty affects advice. Like proponents argue, fiduciary duty does increase the cost of offering distorted advice, so that extending it would improve advice quality. However, like detractors argue, fiduciary duty also increases the fixed cost of offering advice, and this fixed cost increase drives out high-quality advisers from the market. On net, the advice mechanism is stronger than the fixed cost mechanism, so that fiduciary duty improves advice quality.

6.6. Changing the Stringency of Fiduciary Duty

Does increasing stringency continue to improve advice? The previous results leverage variation across common-law fiduciary standards, but a federal standard may be significantly stronger. That is, it could be the case that expanding fiduciary duty at the federal level yields a larger increase in the cost of offering distorted advice and in fixed costs than what we observe in our data. This could shift entry and it is therefore important to understand how market equilibria would shift under more stringent regimes.

Given the parameter estimates, it is not a foregone conclusion that increasing the stringency of fiduciary standards would continue to improve advice. In particular, if we conceptualize an increase in stringency as an increase in both the advice and the fixed cost channels, then we have two competing effects. While the advice channel induces a reduction in distortion, both the advice channel and the fixed cost channels induce exit.³⁵ Given the shape of the profit function shown in Figure 6, would lead to exit of low-distortion firms. Thus, the exit effect could counteract any improvement in advice, and the model provides a way to quantify this tradeoff.

³⁵The advice channel has a larger effect on profits for high-distortion firms, although this dimension of heterogeneity is estimated to be small.

(a) Advice (b) Probability of entry 0.15 BD BD RIA RIA Distortion Relative to Baseline Pr(Entry) Relative to Baseline -0.01 -0.1 -0.02 -0.15 -0.03 -0.2 -0.04 -0.25 -0.05 0.5 2.5 0.5 Stringency Stringency (c) Total number of entrants 1.5 Total Entrants Relative to Baseline

Figure 8: Effect of stringency

Effect of stringency on advice, probability of entry, and total number of entrants, relative a baseline that corresponds to stringency of 1. The solid lines show the mean effect across markets and the dotted lines show the middle 90% of effects across markets. Larger values of advice correspond to more distorted advice.

1.5

Stringency

2.5

-2

0.5

To simulate counterfactual stringencies, we keep the ratio of the advice and fixed cost channels fixed. We scale c and $\kappa_{2\times}$ by k, for $k\in[0,3].^{36}$ Note that k=0 corresponds to no fiduciary duty and k=1 corresponds to the common law standard. One may expect that national fiduciary standards enforced by the SEC could correspond to k>1.

We draw 100 parameter estimates at random from the chains. For each market and parameter estimate, we simulate outcomes for a wide range of k. We then subtract the value at k=1 to show changes relative to the baseline common law fiduciary standard—so that the value is mechanically 0 at k=1—and average the results within-market. Figure 8 shows the results of these computations.

 $[\]overline{^{36}}$ In doing so, we multiply λ by [kc/(1+kc)]/[c/(1+c)] as well. In principle, our methodology corresponds to scaling \tilde{c} by k, using the original notation in (3).

Panel (a) shows that as fiduciary standards become more stringent, advice keeps improving. Recall that this result is not mechanical, as the set of entrants varies with stringency. At k=3, advice improves over baseline by about 20 bp on average, off a baseline distortion at k=1 of 4.05.³⁷ For comparison, moving from common-law duty at k=1 to the stringent standard at k=3 without changing entry at all improves advice by 23.2 bp, so that not accounting for endogenous entry in the counterfactual simulations overpredicts the improvement in advice by about 16%. The dashed lines in the figure show the heterogeneity in this effect across markets in our sample, and they indicate that the qualitative result that stringency improves advice holds market-by-market. While we hesitate to draw conclusions about markets outside our sample, to the extent that firms have similar profit functions in such markets, we may expect that stringent fiduciary standards would improve advice across the US.

We show the effect of advice on RIAs in red: fiduciary duty on BDs may have a spillover competitive effect on RIAs, thus adjusting the advice they provide. In panel (a), we see no evidence that advice by RIAs is affected appreciably. These results are consistent with low estimates of γ and α in the model and also with the reduced-form results from Section 4 that behavior of RIAs is not appreciably different across the border.

A natural concern is that this is accompanied by a reduction in the number of entering firms. Panel (b) repeats this exercise for the probability of entry. We do see a noticeable decrease in the probability of entry: at k=3, the probability of entry decreases by about 1.4 pp for BDs relative to a baseline of about 9 pp at k=1. That is, advice continues to improve despite the reduction in entry and thus the shift towards higher- θ firms: that the net effect still improves advice is an empirical result. The effect on RIAs is again minimal: we see a very small increase in the number of RIAs operating in the market (since γ and α , while small, are nevertheless positive), but the quantitative magnitude is economically insignificant. Panel (c) puts these observations together and reports the effect on the total number of entrants, off a baseline of 13.1 firms at k=1. Since RIA firms are more common, and the empirical estimates suggest they are not affected much by the imposition of fiduciary duty, even the effect of tripling stringency on total number of firms in the market is a drop is 0.5 firms, which is somewhat small relative to the baseline.

This exercise indicates that further increases to stringency of fiduciary duty beyond common law, such as a federal standard, will continue to have a significant positive impact on advice provided by BDs. While we do predict the negative impact on the entry of BDs that detractors highlight, the

³⁷In this analysis we maintain the assumption that the relative contribution of the two channels will be the same in any fiduciary duty regulation, but the magnitude will be influenced by stringency. One may wonder, however, how robust this result of improved advice is with respect to this maintained assumption. To investigate, we scale the advice channel by k=3 and scale the fixed cost channel by as much as k=10, thus instead assuming that stringent fiduciary duty has a much stronger effect on the fixed cost channel. As expected, this does increase distortion relative to the equal scaling case. However, even at k=10 it does so by less than 10 bp, suggesting that at least half the effect of increased stringency on advice survives this robustness check.

total effect on entry is somewhat small in comparison to the entire market for financial advice. This may alleviate concerns that clients may not longer have access to financial products, and together the results suggest that strengthening fiduciary standards may continue to benefit clients.

7. Conclusion

This paper evaluates the effects of extending fiduciary duty to broker-dealers on returns, market structure, and observable characteristics of the the set of products consumers purchase. This question is motivated by recent regulatory discussion around expanding fiduciary duty to all broker-dealers. Supporters of the expansion argue that imposing fiduciary duty on all advisers will alleviate the conflict of interest and ensure that retirees choose products that are better suited to their needs. Opponents argue that fiduciary duty does not have a noticeable impact on product choice—perhaps because competition already disciplines financial advisers or perhaps because the conflict-of-interest was overblown to begin with—but will instead simply increase the cost of doing business, which will lead to fewer advisers in the market and fewer retirees purchasing beneficial products.

We evaluate these claims empirically by leveraging transactions-level data from a major financial services provider and a comprehensive dataset on the set of practicing financial advisers. We find that in the market for annuities, fiduciary duty increases risk-adjusted returns by 25 bp and induces an reduction of 16% in the number of BD firms without a change in the total sales of annuities. Unpacking this change in risk-adjusted returns we find that BDs with fiduciary duty are less likely to sell variable annuities; when selling a variable annuity, they are more likely to steer clients towards products with more and higher-quality investment options. These results offer a extensive picture of the different effects of fiduciary duty in the market for financial advice.

These results on the mean causal impact of fiduciary duty present credible reduced-form evidence that common-law fiduciary duty improves financial advice in the markets under study. However, they are silent about its effects in other markets or about the effects of stronger fiduciary standards. This last point is especially important, as federal fiduciary standards may be significantly more stringent than those imposed by common law. We show that to understand how fiduciary duty would operate in these counterfactual settings, one needs to unpack how much of its effects operate by increasing fixed costs and how much of its effects operate by constraining low-quality advice. We then develop a model of firms entering a market and selecting their advice that identifies properties of the distribution of advice that allow us to unpack these mechanisms. We find evidence in favor of the presence of a constraint on low-quality advice; that is, fiduciary duty does not simply increase fixed costs. Moreover, taking the model to the data, we find that not only is the advice channel present, but it is also an especially dominant force underlying the observed effect. Even though fiduciary duty increases fixed costs and drives out high quality advisers from the market, as

detractors of extending fiduciary duty argue, its effect on low-quality advice more than compensates. The counterfactual analysis guided by our model suggests that implementing a federal standard that is more stringent than common law fiduciary duty would deliver increased returns for retirees.

References

- ALLEN, J., R. CLARK, AND J.-F. HOUDE (2014): "The Effect of Mergers in Search Markets: Evidence from the Canadian Mortgage Industry," *American Economic Review*, 104, 3365–96.
- ——— (2019): "Search Frictions and Market Power in Negotiated-Price Markets," *Journal of Political Economy*, 127, 1550–1598.
- ANAGOL, S., S. COLE, AND S. SANKAR (2017): "Understanding the Advice of Commissions-Motivated Agents: Evidence from the Indian Life Insurance Market," *Review of Economics and Statistics*, 99, 1–15.
- BACHAS, N. (2019): "The Impact of Risk-Based Pricing and Refinancing on the Student Loan Market," Working Paper. BACHAS, N. AND E. LIU (2019): "Market Power in Small Business Lending: A Two Dimensional Bunching Approach," Working Paper.
- BENARTZI, S. AND R. H. THALER (2001): "Naive Diversification Strategies in Defined Contribution Saving Plans," *American Economic Review*, 91, 79–98.
- BENETTON, M. (2019): "Leverage Regulation and Market Structure: A Structural Model of the UK Mortgage Market," Working Paper.
- BERGSTRESSER, D., J. M. R. CHALMERS, AND P. TUFANO (2009): "Assessing the Costs and Benefits of Brokers in the Mutual Fund Industry," *Review of Financial Studies*, 22, 4129–4156.
- BERNARD, T. S. (2019): "S.E.C. Adopts New Broker Rules That Consumer Advocates Say Are Toothless," New York Times.
- BERRY, S. T. (1992): "Estimation of a Model of Entry in the Airline Industry," *Econometrica*, 889–917.
- BRANCACCIO, G., D. LI, AND N. SCHÜROFF (2020): "Learning by Trading: The Case of the US Market for Municipal Bonds," Working Paper.
- BULOW, J. I., J. D. GEANAKOPLOS, AND P. D. KLEMPERER (1985): "Multimarket Oligopoly: Strategic Substitutes and Complements," *Journal of Political Economy*, 93, 488–511.
- CÉLÉRIER, C. AND B. VALLÉE (2017): "Catering to Investors Through Security Design: Headline Rate and Complexity," *Quarterly Journal of Economics*, 132, 1469–1508.
- CHAROENWONG, B., A. KWAN, AND T. UMAR (2019): "Does Regulatory Jurisdiction Affect the Quality of Investment-Adviser Regulation?" *American Economic Review*, 109, 3681–3712.
- CHEN, X., T. CHRISTENSEN, AND E. TAMER (2019): "Monte Carlo Confidence Sets for Identified Sets," *Econometrica*, 86, 1965–2018.
- CHRISTOFFERSEN, S. E. K., R. EVANS, AND D. K. MUSTO (2013): "What Do Consumers' Fund Flows Maximize? Evidence from Their Brokers' Incentives," *Journal of Finance*, 68, 201–235.
- COCHRANE, J. H. (2009): Asset Pricing, Princeton University Press.
- CUESTA, I. AND A. SEPÚLVEDA (2019): "Price Regulation in Credit Markets: A Trade-off between Consumer Protection and Credit Access," Working Paper.
- DEL GUERCIO, D. AND J. REUTER (2014): "Mutual Fund Performance and the Incentive to Generate Alpha," *Journal of Finance*, 69, 1673–1704.
- DEL MORAL, P., A. DOUCET, AND A. JASRA (2006): "Sequential Monte Carlo Samplers," *Journal of the Royal Statistical Society B*, 68, 411–436.
- DULLECK, U. AND R. KERSCHBAMER (2006): "On Doctors, Mechanics, and Computer Specialists: The Economics of Credence Goods," *Journal of Economic Literature*, 44, 5–42.
- EGAN, M. (2019): "Brokers vs. Retail Investors: Conflicting Interests and Dominated Products," *Journal of Finance*, 74, 1217–60.
- EGAN, M., G. MATVOS, AND A. SERU (2019): "The Market for Financial Adviser Misconduct," *Journal of Political Economy*, 127, 233–295.
- EINAV, L., M. JENKINS, AND J. LEVIN (2012): "Contract Pricing in Consumer Credit Markets," *Econometrica*, 80, 1387–1432.

- FINKE, M. AND T. LANGDON (2012): "The Impact of the Broker-Dealer Fiduciary Standard on Financial Advice," Working Paper.
- GARRETT, D. (2019): "Conflicts of Interest in Municipal Bond Advising and Underwriting," Working Paper.
- GAVAZZA, A. AND M. GALENIANOS (2020): "Regulatory Interventions in Consumer Financial Markets: The Case of Credit Cards," Working Paper.
- GRIGSBY, J., A. HORTACSU, A. SERU, AND V. YAO (2019): "Searching for Approvals," Working Paper.
- GRUNEWALD, A., J. LANNING, D. LOW, AND T. SALZ (2019): "Auto Dealer Loan Intermediation: Consumer Behavior and Competitive Effects," Working Paper.
- GUISO, L., A. POZZI, A. TSOY, L. GAMBACORTA, AND P. E. MISTRULLI (2018): "The Cost of Steering in Financial Markets: Evidence from the Mortgage Market," *Working Paper*.
- HASTINGS, J., A. HORTASU, AND C. SYVERSON (2017): "Sales Force and Competition in Financial Product Markets: The Case of Mexico's Social Security Privatization," *Econometrica*, 85, 1723–1761.
- HUNG, A. A., N. CLANCY, J. DOMINITZ, E. TALLEY, C. BERREBI, AND F. SUVANKULOV (2008): "Investor and Industry Perspectives on Investment Advisers and Broker-Dealers,".
- ILLANES, G. (2017): "Switching Costs in Pension Plan Choice," Working Paper.
- ILLANES, G. AND M. PADI (2019): "Retirement Policy and Annuity Market Equilibria: Evidence from Chile," Working Paper.
- INDERST, R. AND M. OTTAVIANI (2012a): "Competition Through Commissions and Kickbacks," *American Economic Review*, 102, 780–809.
- ——— (2012b): "Financial Advice," Journal of Economic Literature, 50, 494–512.
- JIA, P. (2008): "What Happens When Wal-Mart Comes to Town: An Empirical Analysis of the Discount Retailing Industry," *Econometrica*, 76, 1263–1316.
- KELLY, B. (2017): "DOL fiduciary rule compliance costs exceed 4.7 billion: SIFMA study," *InvestmentNews*.
- KOIJEN, R. AND M. YOGO (2018): "The Fragility of Market Risk Insurance," Working Paper.
- KOIJEN, R. S. J. AND M. YOGO (2015): "The Cost of Financial Frictions for Life Insurers," *American Economic Review*, 105, 445–75.
- ——— (2016): "Shadow Insurance," *Econometrica*, 84, 1265–1287.
- KOZORA, M. L. (2013): "The Effect of Regulatory Regimes on the Provision of Retail Investment Advice," *Working Paper*.
- LIBERMAN, A., C. NEILSON, L. OPAZO, AND S. ZIMMERMAN (2019): "The Equilibrium Eects of Information Deletion: Evidence from Consumer Credit Markets," Working Paper.
- MARSH, A. (2019): "SEC guts RIA industry with a footnote, degrading fiduciary duty," Financial Planning.
- MAZZEO, M. J. (2002): "Product Choice and Oligopoly Market Structure," RAND Journal of Economics, 221-242.
- MCCULLOCH, R. AND P. E. ROSSI (1994): "An Exact Likelihood Analysis of the Multinomial Probit," *Journal of Econometrics*, 64, 207–240.
- MULLAINATHAN, S., M. NOETH, AND A. SCHOAR (2012): "The Market for Financial Advice: An Audit Study," Working Paper.
- NELSON, S. (2020): "Private Information and Price Regulation in the US Credit Card Market," Working Paper.
- ROBERTS, J. W. AND A. SWEETING (2013): "When Should Sellers Use Auctions?" *American Economic Review*, 103, 1830–61.
- ROBLES-GARCIA, C. (2020): "Competition and Incentives in Mortgage Markets: The Role of Brokers," Working Paper.
- ROSSI, P. E., G. M. ALLENBY, AND R. MCCULLOCH (2005): Bayesian Statistics and Marketing, Wiley.
- SEC (2011): "Study on Investment Advisers and Broker-Dealers," Tech. rep., US Securities and Exchange Commission.
- ——— (2013a): "Duties of Brokers, Dealers, and Investment Advisers," Tech. rep., US Securities and Exchange Commission.
- ——— (2013b): "Study Regarding Financial Literacy Among Investors," Tech. rep., US Securities and Exchange Commission.
- SEIM, K. (2006): "An Empirical Model of Firm Entry with Endogenous Product-Type Choices," *RAND Journal of Economics*, 619–640.
- SWEETING, A. (2009): "The Strategic Timing Incentives of Commercial Radio Stations: An Empirical Analysis Using Multiple Equilibria," *RAND Journal of Economics*, 40, 710–742.
- XIN, Y. (2020): "Asymmetric Information, Reputation, and Welfare in Online Credit Markets," Working Paper.