## NBER WORKING PAPER SERIES

# FORBIDDEN FRUITS: THE POLITICAL ECONOMY OF SCIENCE, RELIGION, AND GROWTH

Roland Bénabou Davide Ticchi Andrea Vindigni

Working Paper 21105 http://www.nber.org/papers/w21105

# NATIONAL BUREAU OF ECONOMIC RESEARCH 1050 Massachusetts Avenue Cambridge, MA 02138 April 2015

We are grateful for valuable discussions and suggestions to Alberto Alesina, Eric Chaney, Will Dobbie, Massimo Firpo, Luigi Guiso, John Klopfer, Rachel Kranton, Gilat Levy, Marco Marini, Joel Mokyr, Alireza Naghavi, Ronny Razin, Paul Romer, Julio Rotemberg, Mohamed Saleh, Moses Shayo, Ken Scheve, Simone Scotti, Andrei Shleifer, Guido Tabellini and Joachim Voth; and for helpful comments to seminar and conference participants at Bocconi University, CalTech, CIFAR, Columbia University, EIEF (Rome), Universitat Pompeu Fabra, Sciences Po., Stanford University, Chicago Booth, the University of Zurich, the Workshop on Political Economy, Economic History, and Religion at WZB (Berlin), the Berlekey-HAAS Conference on Political Economy, the NBER Political Economy Meeting, the NBER Economic Growth and Fluctuations Meeting and the Wallis Conference on Political Economy at Rochester University. Alessandro Belmonte, Carlo Dal Maso and Doron Ravid provided outstanding research assistance. Bénabou gratefully acknowledges financial support from CIFAR, Ticchi from the MIUR (PRIN 2009) and Vindigni from CRISIS LAB and Collegio Carlo Alberto, as well as hospitality from MIT and EIEF. The views expressed herein are those of the authors and do not necessarily reflect the views of the National Bureau of Economic Research.

NBER working papers are circulated for discussion and comment purposes. They have not been peerreviewed or been subject to the review by the NBER Board of Directors that accompanies official NBER publications.

© 2015 by Roland Bénabou, Davide Ticchi, and Andrea Vindigni. All rights reserved. Short sections of text, not to exceed two paragraphs, may be quoted without explicit permission provided that full credit, including © notice, is given to the source.

Forbidden Fruits: The Political Economy of Science, Religion, and Growth Roland Bénabou, Davide Ticchi, and Andrea Vindigni NBER Working Paper No. 21105 April 2015 JEL No. E02,H11,H41,N0,O3,O43,P16,Z1,Z12

# ABSTRACT

We analyze the joint dynamics of religious beliefs, scientific progress and coalitional politics along both religious and economic lines. History offers many examples of the recurring tensions between science and organized religion, but as part of the paper's motivating evidence we also uncover a new fact: in both international and cross-state U.S. data, there is a significant and robust negative relationship between religiosity and patents per capita. The political-economy model we develop has three main features: (i) the recurrent arrival of scientific discoveries that generate productivity gains but sometimes erode religious beliefs; (ii) a government, endogenously in power, that can allow such innovations to spread or instead censor them; (iii) a religious organization or sector that may invest in adapting the doctrine to new knowledge. Three long-term outcomes emerge. First, a "Secularization" or "Western-European" regime with declining religiosity, unimpeded science, a passive Church and high levels of taxes and transfers. Second, a "Theocratic" regime with knowledge stagnation, extreme religiosity with no modernization effort, and high public spending on religious public goods. In-between is a third, "American" regime that generally (not always) combines scientific progress and stable religiosity within a range where religious institutions engage in doctrinal adaptation. It features low overall taxes, together with fiscal advantages or societal laws benefiting religious citizens. Rising income inequality can, however, lead some of the rich to form a successful Religious-Right alliance with the religious poor and start blocking belief-eroding discoveries and ideas.

Roland Bénabou Department of Economics and Woodrow Wilson School Princeton University Princeton, NJ 08544 and NBER rbenabou@princeton.edu

Davide Ticchi IMT Institute for Advanced Studies Lucca Piazza San Ponziano, 6 55100 Lucca-Italy davide.ticchi@imtlucca.it Andrea Vindigni IMT Institute for Advanced Studies Lucca Piazza San Ponziano, 6 55100 Lucca-Italy andrea.vindigni@imtlucca.it

# 1 Introduction

"For an economy to create the technical advances that enabled it to make the huge leap of modern growth, it needed a culture of innovation, one in which new and sometimes radical ideas were respected and encouraged, heterodoxy and contestability were valued, and novelty tested, compared, and diffused if found to be superior by some criteria to what was there before." (Mokyr, 2012, p. 39).

"To keep ourselves right in all things, we ought to hold fast to this principle: What I see as white I will believe to be black if the hierarchical church thus determines it." (Ignatius de Loyola, founder of the Jesuit order – Spiritual Exercises (1522-1524), 13th Rule).

Throughout history there have been periodic clashes between scientific discoveries and religious doctrines, and even today such conflicts remain important in a number of countries. In such cases the arbiter is often the state, which can allow the diffusion of the new knowledge, or on the contrary try to repress and contain it in order to protect religious beliefs. Its choice depends in particular on whether its power base and class interests lie more with the secular or religious segments of the population, and thus on the general level of religiosity as well as the distribution of productive abilities among agents. There is therefore a two-way interaction between the dynamics of scientific knowledge and those of religious beliefs, which evidence suggests can lead to very different long-term outcomes across countries.

History and contemporary events offer many examples of the recurring tensions between science and organized religion, and we discuss a number of them. As further motivating evidence for the economic importance of the issue we also carry out a simple empirical exercise, with rather striking results: across countries as well as across U.S. states, there is a clear negative relationship between religiosity and innovation (patents per capita). This finding is quite robust, and in particular unaffected by controlling for the standard variables used in the literature to explain patenting and technological innovation.

The aim of this paper is to shed light on the workings of the science-religion-politics nexus, as well as its growth and distributional implications. To this end, we develop a model with three key features: (i) the recurrent arrival of scientific discoveries which, if widely diffused and implemented, generate productivity gains but sometimes also erode existing religious beliefs (a significant source of utility for some agents) by contradicting important aspects of the doctrine; (ii) a government that can allow such ideas and innovations to spread, or spend resources to censor them and impede their diffusion. Through fiscal policy or laws regulating conduct, it also arbitrates between secular public goods and religious (belief-complementary) ones. (iii) a religious organization (Church) or sector that can, at a cost, undertake an adaptation of the doctrine –new interpretation, reformation, entry of new cults, etc.– that renders it more compatible with the new knowledge, thereby also alleviating the need for ex-ante blocking by the state. The game then unfolds as follows. Each generation of agents, living for two periods, is composed of (up to) four social classes, corresponding to the religious/secular and rich/poor divides. At both stages of life they compete for power, which may involve forming strategic (coalition-proof) alliances with others. The candidate or leader of the group that emerges victorious from the political competition governs the state, implementing his preferred policy. In the first period (youth), policy choice is over the control of knowledge, namely whether or not to set up a repressive and propaganda apparatus that will block belief-eroding discoveries or innovations emanating from the sciences. This decision is forward-looking, taking into account the Church's optimal repairing behavior as well as how an erosion of religious agents' beliefs would affect subsequent political outcomes. In the second period (old age), more short-run policies are chosen: these may be fiscal, such as the level of public spending and its allocation between secular public goods (or transfers) and subsidies (or tax exemptions) for religious activities, or purely social, such as the conformity of society's laws to religious precepts and proscriptions. After each generation dies, a new one inherits its predecessor's final stocks of scientific and (for non-secular agents) religious capital.

We characterize the outcome of these strategic interactions and the resulting dynamics of scientific knowledge, TFP, and religious beliefs. We show in particular the emergence of three basins of attraction: (i) a "Western-European" or "Secularization" regime, with unimpeded scientific progress, declining religiosity, a passive Church and high levels of taxes and secular spending; (ii) a "Theocratic" regime with knowledge stagnation, persistently extreme religiosity, a Church that makes no effort to adapt since beliefs are protected by the state, and also high taxes but now used to subsidize the religious sector; (iii) in-between these two, an "American" regime that generally (not always) combines unimpeded scientific progress with stable religiosity within an intermediate range, where the state does not block new knowledge and religious institutions find it worthwhile to invest in doctrinal repair. This regime features lower taxes than the other two, but with tax exemptions or societal laws benefiting religious activities.

We finally examine how income inequality interacts, through coalition formation, with the religious/secular divide, and how this in turn affects equilibrium dynamics. We show in particular how, in the "American" regime, a rise in *income inequality* can lead the religious rich to form a *Religious-Right alliance* with the religious poor and start blocking belief-eroding discoveries and ideas. Inequality can thus be harmful to knowledge and growth, by inducing obscurantist, anti-science attitudes and polices.

As the above should make clear, our paper's point is *not* that religion necessarily impedes economic growth, or vice-versa. We focus on *one* key determinant of growth –science and innovation– but religion also ties into many others: general literacy, thrift, social norms, civil peace or strife, etc. Moreover, our model highlights how conflicts between new scientific knowledge and prevailing religious beliefs can lead not only to repression of the former or erosion of the latter, but also to their coexistence through endogenous doctrinal adaptations.

### 1.1 Related Literature

Our paper relates to three lines of work. First, within the large literature on the political economy of growth, the most closely related papers are those in which governments sometime resist the adoption of productivity-enhancing technological innovations, due to pressure by vested economic interests that would lose from them (Krusell and Ríos-Rull (1996), Parente and Prescott (1999), Restuccia (2004), Bellettini and Ottaviano (2005), Acemoglu and Robinson (2006) and Bridgman et al. (2007)). Through the "adaptation" work of the Church, the paper also relates to those in which new technologies diffuse only slowly because they require costly learning (e.g., Chari and Hopenhayn (1991), Caselli (1999)). Unlike previous models we focus on fundamental science rather than specific technological devices, and on religious beliefs as a coevolving form of (social) capital occasionally threatened by new discoveries. Such conflicts, moreover, can lead here to either blocking by the state or to doctrinal revisions by the Church. Our study thereby relates to and draws on historical work on scientific-economic progress and religion, such as Koyré (1957), Mokyr (1992, 1998, 2004), Landes (1998), Greif (2005), Chaney (2008, 2011, 2013), Deming (2010) and Saleh (2012).

Second, our paper contributes to the literature on the persistence of power, policies and institutions in a context of distributional conflict (e.g., Bénabou (1996, 2000), Acemoglu and Robinson (2008), Persson and Tabellini (2009), Acemoglu et al. (2011)). We focus on a very different source of persistence, however, namely the (endogenous) religiosity of the population. In this respect, the paper also relates to work on the dynamics of political beliefs and culture (e.g., North (1990), Greif (1994), Piketty (1995), Bisin and Verdier (2000), Alesina and Angeletos (2005), Bénabou and Tirole (2006), Tabellini (2008, 2010), Bénabou (2008), Saint-Paul (2010), Gorodnichenko and Roland (2011), Aghion et al. (2011), Ticchi et al. (2013), Guiso et al. (2013), Alesina and Giuliano (2013)).

Finally, the paper contributes to the literature on the economic determinants and consequences of religiosity pioneered by Weber (1905). Modern contributions include Barro and McCleary (2003, 2005) and Guiso et al. (2003), both linking religious beliefs to grow-enhancing attitudes, at the country and individual levels respectively; on the theoretical side, see also Levy and Razin (2012, 2014). Cavalcanti et al. (2007), Glaeser and Sacerdote (2008), Becker and Woessmann (2009), Kuran (2011) and Botticini and Eckstein (2012) examine the relationships between religion and human or physical capital accumulation. Swatos and Christiano (1999) focus on the "secularization hypothesis", while Roemer (1998), Scheve and Stasavage (2006) and Huber and Stanig (2011) emphasize the interplay of religiosity and redistribution. The paper is organized as follows. Sections 2 and 3 present motivating evidence, including our empirical findings. Section 4 develops a basic model of religion, science and politics, which is solved in Section 5 for equilibrium policies and the resulting coevolution of religiosity and knowledge. Section 6 brings in the interplay of belief and income differences, studying how inequality shapes political coalitions and their science policies. Section 7 concludes with directions for further work, including applications to other forms of ideology. Appendix A makes the second-period policy issue the conformity of society's laws to religious views. Main proofs are gathered in Appendix B, additional ones in online Appendix C.

# 2 Historical and Contemporary Examples

This section discusses important instances, from the Middle Ages to modern times, of conflicts between religion and scientific discoveries, initially arbitrated (often in favor of dogma) by the ruling powers, and sometimes later resolved through doctrinal revisions and adaptations.<sup>1</sup>

### 2.1 Science and Religion in the Muslim World

The Muslim expansion in the Middle East, North Africa and Southern Europe occurred during the period 632-732 C.E. The resulting confrontation with the "rational sciences" such as philosophy, mathematics and astronomy cultivated in the newly conquered areas posed a difficult challenge for Muslim religious authorities. On the one hand, they viewed "foreign" or "rational" science as an "unnecessary addition to the Islamic and 'Arab' science and a potential danger to their faith" (Chaney (2008), p. 3). On the other hand, being discouraged by the Koran and early teachings of Muhammad from implementing forceful conversions, they felt compelled to engaged in "logical" debates with non-Muslims in the process of proselytizing Islam.<sup>2</sup> Scientific progress flourished in this environment of religious and intellectual pluralism and confrontation, with major developments in algebra, trigonometry, the introduction of Indian numerals and the essentials of decimal reckoning. Progress also occurred in chemistry and medicine, as the use of the experimental method became widespread.<sup>3</sup>

The initial willingness of Muslim rulers to engage with logic and rational sciences rapidly declined between the  $11^{th}$  and the  $12^{th}$  centuries, however, and was followed by centuries of

<sup>&</sup>lt;sup>1</sup>The persecution of scientists and philosophers who challenged prevailing religious views, for instance on astronomy and cosmology, dates back much further. Thus, Anaxagoras (c. 500-428 B.C.), who gave the first correct accounts of eclipses and hail, was tried and forced into exile (where he eventually committed suicide) for claiming that the sun was a mass of fiery material, rather than a divine being. (Grant (2004), pp. 15-16).

<sup>&</sup>lt;sup>2</sup>According to Lewis (2003, p. 33-34), the degree of tolerance for non-Muslim populations at that time was "without precedent or parallel in Christian Europe."

<sup>&</sup>lt;sup>3</sup>Other important innovations include the double-acting action pump and many navigational instruments. In addition, translations of Greek and Indian works in philosophy and science were financed by the Caliphs, who also created libraries, observatories and other centers of learning, especially in Baghdad.

active opposition to the generation and diffusion of new knowledge.<sup>4</sup> "In the eleventh century A.D., Hellenistic studies in the Islamic civilization were on the wane, and by the end of the twelfth century A.D. they were essentially extinct." (Deming (2010), p. 105). Greek science and philosophy were excluded from the subjects taught in the madrasas, and "any private institution that might teach the 'foreign' sciences was starved out of existence by the laws governing waqfs [charitable endowments]". Remarkably, this follows the very same path taken by the Roman Church in the late 4<sup>th</sup> century: as Christianity became the official and dominant religion of the late Empire, the tolerant Greek scientific and philosophical traditions were increasingly repressed, and reason made subservient to faith (Freeman (2005)).

The most striking and long-lasting case of knowledge blocking in the Muslim world is undoubtedly that of the printing press. The high quality and relatively low price of Johannes Gutenberg's first printed Bible (1455) established the superiority of his movable-type technique, and printing presses spread very rapidly across Europe.<sup>5</sup> Little opposition initially came from the Catholic Church (at that time still largely hegemonic as a spiritual authority), which saw it printing as a useful device to standardize, reproduce and disseminate at low cost the Holy Scriptures and religious manuals, as well as profit from the sale of letters of indulgence (Childress (2008), ch. 6). Ironically, half a century later printing also proved to be a decisive factor in the rapid diffusion of the Protestant Reformation that radically undermined the Church's hegemony and power in much of Europe.<sup>6</sup> Later on, printing also played a key role in spreading the ideas that flourished during the Scientific Revolution and the Enlightenment (e.g., Diderot and d'Alembert's *Encyclopedie* of 1751) and which set the West on a widely different path from the rest of the world.

In Muslim lands, by contrast, printing –especially in Arabic and Turkish– was strongly opposed throughout the early-modern and modern periods. In 1515, Sultan Selim I issued a decree under which the practice of printing would be punishable by death. Printing only started in the Islamic World at the beginning of the  $19^{th}$  century, partly due to the need for defensive modernization against the West.

<sup>&</sup>lt;sup>4</sup>According to Chaney (2008), as most people in the conquered lands eventually converted to Islam, science and rational debate lost their religious-competition purpose, leaving no need for authorities to tolerate them. McClellan III and Dorn (2006, p. 114) write that, "Islam began as a colonial power, and especially at the edges of the Islamic imperium multicultural societies flourished at the outset, mingling diverse cultures and religions—Persian, Indian, Arab, African, Greek, Chinese, Jewish, and Christian. As time went on, conversions increased, and Islam became religiously more rigid and culturally less heterogeneous."

<sup>&</sup>lt;sup>5</sup> "By 1500, more than 1,000 printing shops had sprung up in Europe. Printers were turning out an average of 500 books per week" (Vander Hook, 2010, p. 12). It is estimated that just during 1436-1500 approximately 15,000 different texts were printed in 20 million copies, and over the  $16^{th}$  century 150,000 to 200,000 different books and book editions, totaling more than 200 million copies (Kertcher and Margalit, 2005).

<sup>&</sup>lt;sup>6</sup>Martin Luther, whose 95 Theses (1517) were widely reprinted and circulated, called printing "God's highest and most extreme gift, by which the business of the Gospel is driven forward" (Childress, 2008, ch. 6). The use of ecclesiastical censure against printers, purchasers and readers of heretical books was first authorized by Pope Sixtus IV in 1479, but its reach geographically limited due to Europe's political fragmentation.

What accounts for the divergent paths of diffusion of printing in Europe and the Muslim world? In Catholic Europe, where various minor schisms and heretical movements had been fairly easily suppressed, there was –overoptimistically– little fear that innovations such as printed books could undermine religious unity. In contrast, as suggested by McClellan III and Dorn (2006) and by Chaney (2008), starting in the  $12^{th}$  century Muslim authorities became increasingly suspicious of innovations, perceiving them as potential threats to their relatively recent success at converting the conquered populations. By this time Muslims were also already split between Sunni, Shi'ite and Sufi branches, whereas Catholics were still essentially united. Printing was also less profitable in the Ottoman Empire, due to lower wages and literacy rates that reduced the demand for books.<sup>7</sup>

The persistence and legacy of the anti-printing, anti-scientific attitudes and policies that took hold in the Muslim world eight centuries ago are still easily discernible today. The United Nations' 2002 Arab Human Development Report (see, e.g., Diner (2009), p. 19) thus found that during the 1970's, the total number of books translated into Arabic was about one-fifth of the equivalent figure for books translated into modern Greek. In the 1980's, over a five-year period, only 4.4 books per million inhabitants were translated in the Arab world, versus 519 for Hungary and 920 for Spain. Focusing on science, the Pakistani nuclear physicist Pervez Hoodbhoy (2007) reports that the top 46 Muslim countries combined produced 1.17% of world scientific literature, versus 1.48% for Spain; half of the 28 lowest producers of scientific articles in 2008 were members of the Organization of Islamic States. At the major University in Islamabad where he taught at the time, there were three mosques and a fourth one planned, but no bookstore.<sup>8</sup>

# 2.2 The Discovery of Aristotle's Natural Philosophy in 12<sup>th</sup> Century

Part of Aristotle's (384-322 B.C.) works, namely two books of the Organon: Categories and Interpretation, were first translated into Latin in the early  $6^{th}$  century and became widely read in Europe. In particular, these works "had been regularly taught in the Church's schools since the time of Charles the Great [742-818]" (Deming, ch. 4, p. 135). When the other books of the Organon (Prior Analytics, Posterior Analytics, Topics, Sophistical Refutations) were later translated into Latin, they were also readily incorporated into the Church's school curriculum and become known as the New Logic.

<sup>&</sup>lt;sup>7</sup>Al-Khalili (2010, p. 235) also reports that potential misspelling in the printing of the Koran was regarded as sacrilegious by the Muslim religious authorities, as was "compressing" the word of God.

<sup>&</sup>lt;sup>8</sup>More recently, *The Economist* (2013) reports that "The 57 countries in the Organization of the Islamic Conference spend a puny 0.81% of GDP on research and development, about a third of the world average. Investment in areas at the interface between pure and applied science is about 5% of GDP in developed countries, versus a very meager 0.2% in the Arab world". The article also points to recent prospects for a possible comeback of science in certain (mostly oil-rich) parts of the Islamic world.

During the  $12^{th}$  century, Aristotle's previously lost works in "natural philosophy" such as Physics, On the Soul, On Generation and Corruption, Metaphysics, Meteorology, and On the Heavens, were rediscovered and translated. Unlike the books on logic, which dealt with abstract principles and rules of thought, these contained doctrines regarding the physical world, human life and the universe, many of which seemed incompatible with crucial statements in the Bible. For instance, in *Meteorology* it is written that "there will be no end to time and the world is eternal," a conclusion that follows out of logical necessity from Aristotle's system but directly contradicts the description of Creation in the book of *Genesis*. Similarly, in Onthe Heavens, Aristotle declared that "the world must be unique." In Aristotelian physics, this follows from the principle that all natural motions of elements are directed toward the center of the universe, corresponding with the center of the Earth. However, "limiting the possible worlds to one was seen as heretical, because it implied that God was not omnipotent" (Deming (2010), pp. 138-139). Aristotle's writings also denied other fundamental pillars of the Christian faith, such as the possibility of salvation and the immortality of the soul. He further claimed that it was possible to know God on rational grounds only, whereas the Christian faith rested upon the principle of divine revelation.

The diffusion of these "heretical" writings was quickly opposed by the Church; in 1210 the Synod of Paris (the main center of learning of Aristotle's philosophy at the time) issued a declaration that "nor shall the books of Aristotle on natural philosophy, and the commentaries [of Averroes] be read in Paris in public or secret; and this we enjoin under pain of excommunication," (Deming (2010), p. 137). In 1277 the Bishop of Paris issued a list of 219 heretical propositions, also backed by threat of excommunication. His influence waned over time and his decree was overturned in 1325, thanks to the work of Thomas Aquinas, whose *Summa Theologica* successfully merged Aristotelianism with the doctrine of the Church. Aquinas' ingenuous intellectual construction represents a perfect example of theological "repair and adaptation" following a belief-eroding discovery (or re-rediscovery), namely that of Aristotelian natural philosophy.<sup>9</sup> It allowed the Aristotelian *corpus* to be accepted and taught by the Church, temporarily ending the conflict that had emerged between science and religion.<sup>10</sup> The conflict resurfaced three centuries later, however, when Copernicus' (1473-1543) work upended the whole Aquinian synthesis, which the Church had by then become heavily vested in.

<sup>&</sup>lt;sup>9</sup>Aquinas introduced a fundamental distinction between the domain of reason and the domain of faith. All ultimate truths are elements of faith, but human reason can play an ancillary role. For instance, the doctrine of Divine Revelation is not acceptable unless it is preceded by a demonstration of the existence of God, an accomplishment of human reason.

<sup>&</sup>lt;sup>10</sup>According to Freeman (2005), Aquinas' work marks the end of the West's "long sleep of reason" that begun in the 4<sup>th</sup> century, when Christianity was established as the official religion of the Roman Empire by Theodosius I. His Edict of Thessalonica (380) was soon followed by persecutions of both pagan (Greek and Roman) religions and "heretical" (non-Catholic) Christian sects.

### 2.3 Copernicus, Galilei, Newton and the Roman Inquisition

"The indivisible atoms could be imagined as moving in a continuum with knowable trajectories. In the seventeenth century, in the worlds celestial and terrestrial, everything seemed up for grabs; none of the old certainties about the land masses of our planet, or about the way space and bodies should be described, could be taken as given." (Jacob and Stewart, 2004, pp. 2-3).

"We consider this proposition [that a line is composed of indivisible, infinitesimal points] to be not only repugnant to the common doctrine of Aristotle, but that it is by itself improbable, and... is disapproved and forbidden in our Society" (Revisors General of the Collegio Romano, 1632).<sup>11</sup>

Nicolaus Copernicus' On the Revolution of Celestial Spheres (1543) was important not only in its own sake, but also because it provided one of the pillars for the forthcoming Scientific Revolution of the  $17^{th}$  century. While Copernicus (prudently) presented his heliocentric model of the universe as a pure mathematical hypothesis, for which he "could provide no empirical support", it stood in sharp contrast with the Aristotelian-Ptolemaic cosmological model endorsed by the Church as a cornerstone of its own world view. Due to its mathematical simplicity and power, Copernicanism quickly attracted the attention of many astronomers, among them Galileo Galilei (1564-1642).

In 1632 Galilei published the Dialogue on the Two Chief World Systems, which "made the clearest, fullest and most persuasive yet of arguments in favor of Copernicanism and against traditional Aristotelian-Ptolemaic astronomy and natural philosophy." (McClellan III and Dorn (2006), p. 230). On April 12, 1633, he was forced to stand trial before the Holy Inquisition in Rome, which found him guilty of "vehemently suspected heresy," forced him to "abjure, curse and detest" his opinions and placed all his works, past and future, in the Index of Prohibited Books. The trials of Galileo and other "heretical" scientists like the mathematician and astronomer Giordano Bruno, burnt at the stake in 1600, and the Church's lasting prohibitions of fundamental concepts such as atomism and infinitesimals (Alexander, 2014), had wide-ranging consequences. While scientific inquiry did not entirely die in 1633, the Inquisition and -more generally, the Counter-Reformation- was an important cause of the waning of innovation in Italy and the displacement of the center of the Scientific Revolution toward Central and Northern Europe –Holland, France and, most importantly, England (Trevor-Roper (1967), Gusdorf (1969), Landes (1998), Young (2009)). For Spain, in particular, Vidal-Robert (2011) provides region- and municipality-level evidence consistent with this argument (and our model), showing that the Inquisition had significant and long-lasting negative effects on local economic development, through the delayed adoption of new technologies.<sup>12</sup>

<sup>&</sup>lt;sup>11</sup>Cited by Alexander (2014). The Collegio Romano was the Jesuits' supreme teaching and doctrinal body.

<sup>&</sup>lt;sup>12</sup>Inquisition tribunals persisted in Spain until 1834 (in Portugal, until 1821) The last execution took place in 1826, in Valenzia; it was that of a *school teacher*, Cayetano Ripoll, hanged for teaching Deism in his classes.

In England, by contrast, The Royal Society of London for Improving Natural Knowledge accepted Galileo's work with enthusiasm, not long after his condemnation by the Inquisition (Boas Hall, 1982). As Goldstone (2000, p. 184) writes, "Only in Protestant Europe was the entire corpus of classical thinking called into question; Catholic regions under the Counter-Reformations preferred to hold to the mix of Aristotelian and Christian cosmologies received from Augustine, Ptolemy, and Aquinas. And only in England, for at least a generation ahead of any other nation in Europe, did a Newtonian culture –featuring a mechanistic world-view, belief in fundamental, discoverable laws of nature, and the ability of man to reshape his world by using those laws– take hold. The spread of such set of beliefs to a wide variety of engineers, merchants, ministers, and craftsmen reshaped the entire nation's approach to knowledge and technology."

Newton's Mathematical Principles of Natural Philosophy first appeared in 1687. By demonstrating that the same universal laws of gravitation could explain the elliptical motion of the celestial bodies and those of falling bodies on the earth, it again completely subverted the Aristotelian-Ptolemaic cosmology. Newton's theories were nonetheless quickly adopted in Britain, and the Church of England eventually accepted his scientific world-view as compatible with the "spirit" of the Biblical account of the origin and workings of the universe. In 1727 Newton was given a state funeral and buried at Westminster Abbey among great statesmen and poets. Newton's work was also very well received in most areas of Europe outside the reach of the Inquisition (Jacob and Stewart (2004), pp. 14-15).

There are two complementary explanations why the new scientific ideas encountered much less opposition in England than in countries such as Italy and Spain. First, England already experienced significant economic growth during the  $16^{th}$  century, due to the expansion of trade and industry, while these other countries stagnated under the Inquisition. The opportunity costs (foregone income) as well as the direct costs (censorship, repression, etc.) of limiting the circulation of new productivity-enhancing ideas are naturally higher in a more dynamic and mobile economy; this will also be a key feature of our model.<sup>13</sup> Second, as argued by Merton (1938), Protestant values encouraged scientific inquiry by allowing scientists to identify and celebrate the influence of God on the world.<sup>14</sup> The use of Newtonian laws of mechanics and other scientific principles in many craftwork industries, which until then had relied on ruleof-thumb formulas and trial-and-error methods, allowed England to become the world's first industrialized nation (Jacob and Stewart (2004), p. 15).

<sup>&</sup>lt;sup>13</sup>On the role of the Atlantic trade in shaping the institutions of European powers, see Acemoglu et al. (2005).
<sup>14</sup>Merton (1938, p. 495) thus writes: "The formal organization of values constituted by Puritanism led to the largely unwitting furtherance of modern science. The Puritan complex of a scarcely disguished utilitarianism; of intramundane interests; methodical, unremitting action; thoroughgoing empiricism; of the right and even the duty of *libre examen*; of anti-traditionalism –all this was congenial to the same values in science."

### 2.4 Creationism, Stem Cell Research and the Politics of Science in the U.S.

"All that stuff I was taught about evolution and embryology and the big bang theory, all that is lies straight from the pit of Hell... It's lies to try to keep me and all the folks who were taught that from understanding that they need a savior... You see, there are a lot of scientific data that I've found out as a scientist that actually show that this is really a young Earth. I don't believe that the earth's but about 9,000 years old. I believe it was created in six days as we know them. That's what the Bible says." Rep. Paul Broun (R-Ga.), also an M.D., June 2012.<sup>15</sup>

Charles Darwin's On the Origin of Species (1859) initially met some opposition, but within a few decades became widely accepted by the scientific community and in many Western countries, especially more secularized ones where a literal reading of Genesis had already been undermined by developments in geology and natural sciences. In more religious parts of the world, human evolution was and remains highly controversial, and a minority view. A recent survey (Hameed (2008)) found that fewer than 20% of adults in Indonesia, Malaysia and Pakistan believed Darwin's theory to be "true or possibly true", and only 8% in Egypt. In Europe, the Vatican kept silent on the issue for nearly a century, until Pope Pius XII's 1950 encyclical Humani Generis. While still not accepting evolution as an established fact, it allowed important doctrinal adaptation (in our model, "repair") by introducing a distinction between the possibly material origins of the human body and the necessarily divine and immediate imparting of the soul.<sup>16</sup>

The United States is a striking case of a rich and technologically highly advanced country in which significant opposition to evolution still persists, and interacts importantly with politics. Less than 90 years ago, Tennessee's Butler Act (1925) prohibited the teaching in schools of any theory of the origins of humans contradicting the teachings of the Bible, and John Scopes was tried and convicted for violating it. The law remained on the books until 1967. As noted by Ruse (2006, p. 249) "A 2001 Gallup poll reported that 45% of Americans thought that God created humans as they are now, 37% let some kind of guided evolution do the job, and 12% put us down to unguided natural forces... A 2001 National Science Foundation survey on science literacy similarly found that 47% of Americans think that humans were created instantaneously, and 52% believe that humans and dinosaurs coexisted." A well organized and well-funded movement has successfully pushed for the teaching and dissemination of "creation science", and today creationism is taught in 15 to 20% of American schools.<sup>17</sup>

<sup>&</sup>lt;sup>15</sup>Representative Broun is a member of the House Committee on Science, Space, and Technology.

<sup>&</sup>lt;sup>16</sup> "The Teaching Authority of the Church does not forbid that... research and discussions, on the part of men experienced in both [human sciences and sacred theology], take place with regard to the doctrine of evolution, in as far as it inquires into the origin of the human body as coming from pre-existent and living matter –for the Catholic faith [only] obliges us to hold that souls are immediately created by God."

<sup>&</sup>lt;sup>17</sup>The 2006 General Social Survey included a 13-item test of basic scientific knowledge and reasoning. Con-

Does this matter in practice? Indeed it does, through the political process –the coalitions it gives rise to and their consequences for science policy, innovation and informed decision-making. Over the last few decades, a powerful coalition of religious conservatives and antigovernment activists –the "Religious Right" – has arisen and exerted considerable power in American politics, both at the local and at the national levels, imposing constraints on education and research in certain areas of the life sciences, biotechnology and climatology. Its influence can be seen, for instance, in the science policies of President George W. Bush, whose election and reelection relied in great part on this constituency. Almost immediately after coming to office, President Bush severely restricted federal funding for research on embryonic stem cells, invoking in explicitly religious terms the sacrality and inviolability of all human life. During his second term, in July 2006, he used his first Presidential veto on the Stem Cell Research Enhancement Act. Only after eight years –a long time given the pace of modern research– were most of these restrictions lifted, as President Barack Obama came to power.

It is worth noting that the rise of the Religious Right coalition between religious conservatives and small-government, anti-tax interests groups (starting with President Reagan but really culminating with the 2000 election of President Bush) coincided with a sharp and lasting rise in US income inequality, especially since the 90's. Explaining this "coincidence" is another motivation of our paper. The model will indeed show that greater inequality can cause some of the richer classes, whose productive interests normally lead them to favor technical progress, to form a science-unfriendly alliance with the religious poor in order to prevent a secular-left coalition from gaining power and implementing substantial redistribution.<sup>18</sup>

Religion-politics-science dynamics are perhaps most powerful at the local level. Eight states (Arkansas, Iowa, Louisiana, Michigan, Nebraska, North Dakota, South Dakota and Virginia) still ban or limit human stem-cell research; all but Michigan are so-called "red states," voting reliably for conservative Republicans. In 2011 Kentucky allocated over \$40 million in tax incentives for an expansion of the Creation Museum, which will add a theme park designed to demonstrate the literal truth of the story of Noah's ark. Following evolution and biotechnology, the latest front in the push-back against science by religious-conservative alliances is climate change. In 2012, for instance, North Carolina passed a law banning its state agencies from basing coastal policies on the latest scientific predictions concerning the rise in sea level. The next section will show that such policies, or more precisely the high levels of religiosity that bring them about, are systematically associated with lower innovation.

trolling for all standard sociodemographic variables, Sherkat (2011) found greater religiosity to be significantly associated with lower scientific literacy.

<sup>&</sup>lt;sup>18</sup>On the rise and influence on American politic of the alliance between religious-fundamentalist and antigovernment forces, see Mooney (2005) Phillips (2006), Gelman (2008) and Wuthnow (2012).

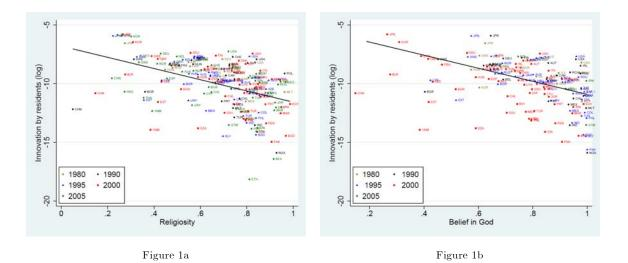
# 3 Innovation and Religiosity Across Countries and States

### 3.1 Cross-Country Patterns

We use international data to analyze the relationship between religiosity and innovativeness, both in raw form and controlling for the standard determinants of technological innovation used in the literature. To our knowledge, these are entirely new analyses and findings.

We use two main measures of religiosity, corresponding respectively to the answers to the World Values Survey (WVS) questions: (i) "Independently of whether you go to church or not, would you say you are: a religious person, not a religious person, a convinced atheist, don't know", and: (ii) "Do you believe in God? – Yes, No, Don't Know". These variables are scaled to [0,1], corresponding to the shares of people who consider themselves religious, or believe in God; their sample correlation is 0.8.<sup>19</sup>

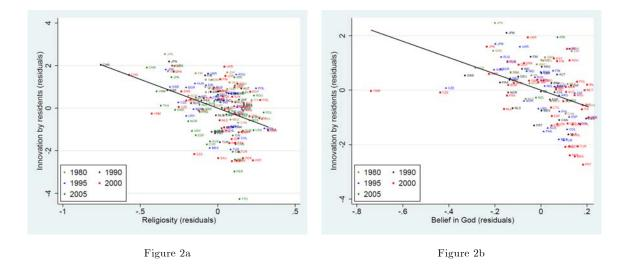
To measure innovation, we use (log-) patents per capita. The patent counts, taken from the World Intellectual Policy Organization (WIPO), are total patent applications filed in a country by its residents. They are measured in the same years as the religion data, corresponding to all five available waves of the WVS (1980, 1990, 1995, 2000 and 2005), and so are the control variables described further below.<sup>20</sup>



Figures 1a and 1b display the basic scatterplot between national measures of religiosity and innovation: a *strong negative relationship* is clearly apparent in both cases. Columns 1 and 2 of Table 1 report the regression estimates of these relationships.

<sup>&</sup>lt;sup>19</sup>Using as alternative measures the WVS questions "Importance of religion in your life", "Importance of God in your life" and "Church attendance" leads to essentially identical results.

<sup>&</sup>lt;sup>20</sup> For some countries, the WVS religion data for 1980, 1990 and 2000 are integrated with the European Values Survey data.



We next include as controls a religious-freedom index (Norris and Inglehart (2011)) as well as the main variables typically used in empirical work on innovation: (i) the level of economic development, measured by (log) GDP per capita, from the World Development Indicators (WDI); (ii) log-population (also from the WDI), to take into account possible scale effects in the process of innovation; (iii) the protection of intellectual property, as measured by Park's (2008) index of patent rights; (iv) years of tertiary schooling, from Barro and Lee (2013); (v) the net inflow of foreign direct investment as a percentage of GDP, taken from the WDI. Columns 3 and 4 of Table 1 report the regressions and Figures 2a-2b visually display the main results, by plotting the residuals of innovation versus religiosity from regressions of each one on all the control variables. The strong negative relationship found in the raw data is clearly confirmed.<sup>21</sup>

Columns 5-6 add in year fixed effects and Columns 7-8 dummy variables for a country's predominant religion, namely that (if any) professed by more than half of the religious population. A number of further robustness checks also leave the key findings unchanged, such as: (i) using alternative measures of religiosity from the WVS, namely the country averages of Importance of Religion, Importance of God, and Church Attendance; (ii) controlling for the population shares of major religions, rather than which one is dominant; (iii) using total patents per capita, namely those filed in a country by both residents and foreigners.<sup>22</sup> In all cases, religiosity is significantly and negatively associated with innovation per capita.

 $<sup>^{21}</sup>$ The control variables have the expected sign and most of them are generally significant. GDP per capita, tertiary education and intellectual property protection are all negatively correlated with religiosity, explaining why its coefficient falls (though remaining highly significant) when they are included. These effects can also be seen as intervening mechanisms fully consistent with our model: high religiosity and the associated restrictions on free inquiry and knowledge flows discourage investment in both human and physical inputs into innovation.

<sup>&</sup>lt;sup>22</sup>These additional results are not reported here due to space constraints but are available upon request.

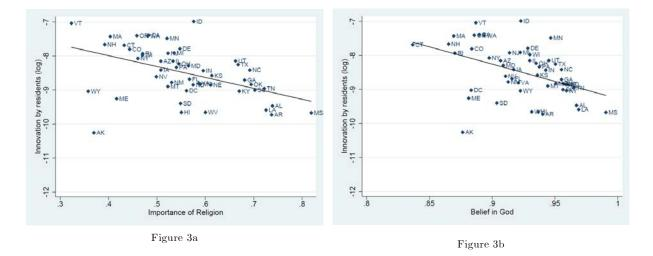
Dep. var.: Residents' patents per capita (log)	(1)	(2)	(3)	(4)	(5)	(6)	(7)	(8)
Religiosity	-4.771*** (1.321)		-2.702*** (0.571)		-2.487*** (0.623)		-1.973*** (0.720)	
Belief in God		-5.564*** (1.839)		-2.988*** (1.000)		-2.636** (1.009)		-1.849** (0.822)
Religious freedom			0.008 (0.009)	0.015 (0.009)	-0.005 (0.010)	0.004 (0.009)	-0.004 (0.012)	0.006 (0.012)
GDP per capita (log)			1.366*** (0.211)	1.470*** (0.213)	1.019*** (0.239)	1.172 <b>***</b> (0.245)	1.173*** (0.241)	1.331*** (0.249)
Population (log)			0.073 (0.082)	0.035 (0.075)	0.063 (0.085)	0.021 (0.083)	0.080 (0.089)	0.031 (0.067)
Protection intellectual property			0.209 (0.127)	0.212 (0.144)	0.593*** (0.179)	0.479** (0.182)	0.481*** (0.173)	0.375** (0.154)
Tertiary education (years)			0.891* (0.464)	0.872** (0.431)	1.307*** (0.460)	1.073** (0.458)	0.895* (0.451)	0.460 (0.356)
Foreign direct investment			-0.025 (0.021)	-0.043* (0.022)	0.013 (0.020)	-0.000 (0.023)	0.014 (0.020)	0.007 (0.025)
Protestant (pred.)							-0.116 (0.421)	-0.212 (0.485)
Catholic (pred.)							-0.702* (0.393)	-0.834** (0.384)
Muslism (pred.)							-0.567 (0.650)	-0.733 (0.715)
Orthodox (pred.)							0.286 (0.567)	0.558 (0.655)
Years fixed effects					YES	YES	YES	YES
Constant	-6.805*** (0.945)	-5.351*** (1.561)	-23.946*** (2.709)	-24.015*** (2.810)	-19.982*** (3.082)	-20.595*** (3.201)	-21.402*** (3.310)	-22.241*** (3.577)
Observations	202	152	163	120	163	120	162	119
<i>R</i> -squared	0.186	0.202	0.712	0.771	0.759	0.794	0.780	0.822

Table 1: Religiosity and Innovation: Cross-Country Estimates

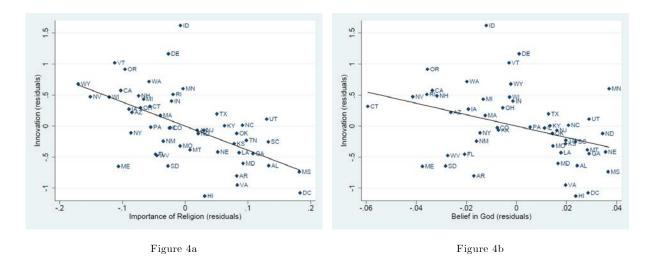
Notes: OLS estimates. Standard errors (in parentheses) are clustered by country. \*Significant at 10%; \*\*significant at 5%; \*\*\*significant at 1%.

# 3.2 The United States

We now carry out a similar investigation across U.S. states. This is instructive for several reasons. First, it keeps constant a host of political, historical and institutional factors that vary significantly across countries. Second, the United States is a scientific leader in many domains, but also the advanced country with a recurrent history of clashes between politicized religious interests and science. We mentioned earlier several important cases of "blocking" affecting scientific education, research and public policy at the national and, especially, local levels. It is therefore important to understand whether and how religiosity and innovation covary across the major political decision units within the country, namely the States. Finally, like the cross-country patterns identified above, this question and the findings it leads to are novel to both the innovation and religion literatures.



The measures of religiosity are constructed from the 2008 Religious Landscape Survey, conducted by the Pew Forum on Religion and Public Life.<sup>23</sup> The questions asked were: (i) "How important is religion in your life –very important, somewhat important, not too important, or not at all important?"; (ii) "Do you believe in God or a universal spirit –yes, no, other, don't know/refused?" Our first index, which we call *Importance of Religion*, is the share of individuals who answered "very important" to question (i). Our second measure, *Belief in God*, is the share who answered "Yes" to question (ii). The correlation between them is 0.82. Innovation is again measured by (log) patents per capita, defined as the ratio between the total number of patents submitted by State residents to the U.S. Patent and Trademark Office and the State's population, both taken in 2007.



 $<sup>^{23}</sup>$ A representative sample of 35,556 adults living in the continental states was surveyed in the summer of 2007, and supplemental samples of 200 adults living in Alaska and 201 living in Hawaii in the spring of 2008.

Dep. var.: Patents per capita (log)	(1)	(2)	(3)	(4)	(5)	(6)
Importance of religion	-3.207*** (1.062)		-2.874*** (0.831)		-3.889*** (0.626)	
Belief in God		-10.167*** (2.999)		-7.119** (3.407)		-9.210*** (3.076)
GSP per capita (log)			-1.023* (0.601)	-1.058 (0.659)	-0.386 (0.486)	-0.570 (0.666)
Population (log)			0.250*** (0.078)	0.210** (0.084)	0.211** (0.079)	0.169* (0.089)
Tertiary education			0.073*** (0.026)	0.076** (0.031)	0.032 (0.020)	0.044 (0.030)
Foreign direct investment					-29.614*** (5.552)	-23.143*** (7.067)
Constant	-6.706*** (0.645)	0.897 (2.810)	-1.632 (5.947)	4.237 (7.582)	-5.914 (5.189)	2.628 (8.085)
Observations <i>R</i> -squared	51 0.197	51 0.174	51 0.444	51 0.375	51 0.567	51 0.449

Table 2: Religiosity and Innovation in the US: Cross-State Estimates

Notes: OLS estimates. Robust standard errors in parentheses. \*Significant at 10%; \*\*significant at 5%; \*\*\*significant at 1%.

A strong negative relationship between religiosity and innovation is again evident on Figures 3a-3b, as well as from the estimates reported in Columns 1 and 2 of Table 2.

As in the cross-country analysis, we next control for: (i) the (log) Gross State Product per capita; (ii) the (log) population of the State; (iii) the level of tertiary education, measured here by the share of population over 25 with at least a Bachelor's degree; (iv) FDI inflows as a share of GSP. All variables refer to 2007 and are taken from the Indiana Business Research Center, except for population (from the Census Bureau) and FDI (from the BEA). The regressions results are reported in Columns 3 to 6 of Table 2, with the main findings illustrated in Figures 4a-4b by scatterplots of the components of innovation and religiosity that are orthogonal to all four control variables. In both cases, the strong negative relationship displayed in the raw data is confirmed. Innovation, unconditional or conditional, is especially low in the "Bible Belt" states, but the negative association holds *throughout the sample*.

Naturally, neither the cross-country nor the cross-state regressions allow definite causal inferences to be drawn. The controls used eliminate some first-order sources of potential misspecification, but only instrumental variables or natural experiments would allow for proper identification. While this may be a route worth pursuing in future work, the purpose of the empirical exercises carried out here is different: to bring to light a striking "new" fact that makes even clearer the need for a formal analysis of the coevolution of science and religiosity. In the framework we develop, causality actually goes both ways, leading societies to different long-term regimes (depending on initial conditions and historical accidents), which is consistent with the stable cross-sectional patterns found in the data.

# 4 The Model

#### 4.1 Agents

• Preferences and endowments. We consider an economy in discrete time, populated by nonoverlapping generations of agents living for two periods: youth (t even) and old age (t + 1 odd). There is no population growth. Each generation is formed by a continuum of riskneutral individuals  $i \in [0, 1]$  with preferences

$$U_t^i = \mathbb{E}_t [c_t^i + c_{t+1}^i + \beta^i b_{t+1} G_{t+1}], \tag{1}$$

where  $(c_t^i, c_{t+1}^i)$  denote agent *i*'s post-tax-and-transfer consumption levels while  $\beta^i b_{t+1} G_{t+1}$ is the utility which he derives (in old age only, for simplicity) from organized religion, as follows. A fraction 1 - r of agents are non-religious or "secular" and thus have  $\beta^i = 0$ , whereas  $\beta^i = 1$  for "religious" individuals, who are in the majority: r > 1/2. While the distribution of types is fixed, the *intensity* of religious agents' beliefs during their lifetimes,  $(b_t, b_{t+1})$ , will be endogenous. In old age, beliefs are complementary with a "religious public good"  $G_{t+1}$  such as sanctuaries (churches, temples, mosques) and priests who perform rituals, offer spiritual help, etc. The uncertainty at date t concerns next period's levels of TFP and religiosity, which will depend on the occurrence, nature and implementation of scientific discoveries.

For both simplicity and realism, we shall model faith not as a probability distribution over some state of the (after)world that is updated in a Bayesian manner, but as a durable stock of "religious capital"  $b_t$  that may be eroded by certain shocks –especially, scientific news– and augmented by others, as detailed in the next subsection.<sup>24</sup>

For the moment we take agents to differ only in their attitudes or propensities toward religion,  $\beta^i = 0, 1$ . Thus all have the same income, normalized to the economy's total factor productivity, denoted  $(a_t, a_{t+1})$  in each period of their life. All real magnitudes such as  $c_t^i, c_{t+1}^i, G_{t+1}$ , etc., will be measured in units of contemporary TFP.

• Taxes and public expenditures. Given a linear income tax rate  $\tau$ , government revenues (per unit of TFP) are equal to  $R(\tau)$ , with the following properties:

Assumption 1  $R(\tau)$  is  $C^3$  and strictly concave, with R(0) = 0, R'(0) = 1 and  $R'(\hat{\tau}) = 0$ , where  $\hat{\tau} < 1$  is the revenue-maximizing tax rate. Furthermore  $R'''(\tau) \le 0$  for all  $\tau \in [0, \hat{\tau}]$ .

Religious agents are the most numerous and thus always control the state (whether through the sword or the ballot box), choosing the tax rates  $(\tau_t, \tau_{t+1})$  levied on agents' incomes as well

<sup>&</sup>lt;sup>24</sup>For explicit models of religious beliefs as subjective probability distributions responding (or not) to new information, see Bénabou and Tirole (2006, 2011) and Levy and Razin (2012, 2014).

as how to allocate spending.<sup>25</sup> In the second period of life, agents potentially value two types of public expenditures. The first one is the religious public good  $G_{t+1}$ , which can be provided either directly (state religion) or through tax exemptions, subsidies and other advantages conceded to the religious sector to help sustain its activities. For expositional clarity we shall treat  $G_{t+1}$  as directly financed from government revenues, but other channels of subsidization are equivalent. It may even be, as we show in Appendix A, that the policy issue is not a fiscal one but the conformity of *society's laws* to religious precepts: mandatory prayers and rituals, restrictions on working on a certain day of the week or on women's activities, on contraception, prohibited types of behaviors and consumptions, etc.<sup>26</sup> By contrast, the second type of public good, denoted  $T_{t+1}$ , is valued equally by those with  $\beta^i = 1$  and  $\beta^i = 0$ . These are standard public goods and services such as infrastructure, safety, basic education, etc. Alternatively,  $T_{t+1}$  may correspond to lump-sum transfers, and we shall also refer to it as such in anticipation of Section 6, where it will be demanded by the poor but not by the rich, thus introducing a second dimension of political conflict. A unit of  $T_{t+1}$  is worth  $\nu > 1$  units of numeraire-good consumption to old agents, so that the net consumption levels of generation t are

$$c_t^i = 1 - \tau_t$$
 and  $c_{t+1}^i = 1 - \tau_{t+1} + \nu T_{t+1}$ 

During youth (period t) there is no public-goods consumption. Instead, the state's only decision,  $\chi_t \in \{0, 1\}$ , is whether or not to invest resources in a control and repression apparatus designed to block the diffusion of any new ideas deemed sacrilegious or dangerous to the faith. The technology and incentives for blocking are described below; denoting by  $\varphi_t$ the direct resource cost required to set up a repressive apparatus, we can already write the (TFP-normalized) government's budget constraints as

$$\chi_t \varphi_t \le R\left(\tau_t\right) \quad \text{and} \quad T_{t+1} + G_{t+1} \le R\left(\tau_{t+1}\right). \tag{2}$$

### 4.2 Discoveries, Productivity Growth, and Blocking

• Innovations. Scientific discoveries occur, with some exogenous Poisson arrival rate  $\lambda$ , during the first subperiod in the life-cycle of each generation.<sup>27</sup> If allowed to diffuse widely they will

 $<sup>^{25}</sup>$  This will no longer be the case when there are also income differences between agents. Note also that the political system *need not be democratic:* group sizes are to be understood as power-weighted, and outcomes may be determined through violent conflict (e.g., the larger military force wins) rather than voting.

<sup>&</sup>lt;sup>26</sup> All that matters is that secular and religious agents have divergent preferences over  $G_{t+1}$ . Religious behaviors (e.g.,  $G_{t+1}$  or  $G_{t+1} \int b_{t+1}^i di$ ) could even generate positive spillovers for everyone, as long as there are net losers and gainers. On intergroup conflict over the mix of public goods see Alesina et al. (1999), Luttmer (2001) and Alesina and La Ferrara (2005); on religious restrictions to individual choices, see Esteban et al. (2014).

<sup>&</sup>lt;sup>27</sup>It would be easy to endogenize  $\lambda$ . The risk of having their discoveries blocked would then reduce scientists' and innovators' incentives for research, reinforcing the adverse impact of blocking on knowledge and TFP growth.

produce, at the start of the second subperiod, advances in practical knowledge and technology that raise TFP from  $a_t$  to  $a_{t+1} = (1+\gamma)a_t$ . Besides shifting out the production possibility frontier, scientific advances can also have major effects on religious beliefs, as discussed earlier. In particular, new scientific findings that contradict the professed doctrine and sacred texts' statements about the natural world (from the origins of the universe or mankind to the determinants of moral behavior or the cognitive abilities of women) tend to shake and weaken the faith of religious agents. Not all discoveries have such effects, of course, and we accordingly distinguish between two main types:

- A fraction  $p_N$  of them are *belief-neutral* (BN), meaning that they have no impact on b.

- A fraction  $p_R = 1 - p_N$  are *belief-eroding* (*BR*): if they diffuse widely in the population, they reduce the stock of religious capital from  $b_t$  to  $b_{t+1} = (1 - \delta)b_t$ .

While religiosity occasionally benefits from certain technological innovations (e.g., televised evangelism, videotapes), one is hard-pressed to think of cases where a discovery in basic science had such an effect. Increases in religiosity generally arise instead from very different sources: immigration, colonization and, especially, major disasters: Great Plague, earthquakes, floods, famines, wars, etc.<sup>28</sup> We shall therefore introduce belief-enhancing shocks only later on, as events raising *b* that may occur *between* rather than *within* generations, independently of scientific discoveries and political developments.<sup>29</sup> For the moment, we abstract from them.

• Blocking. If allowed to disseminate, a BR discovery will reduce the utility  $b_{t+1}G_{t+1}$  of religious agents, through both its direct erosion of their faith and the ensuing reduction in  $G_{t+1}$ . If this loss more than offsets the gains to be reaped from higher TFP, the government, representing here the religious majority, may want to block –censor, deny, restrict access to, etc.– the new knowledge. We assume that blocking can be targeted at BR innovations and that it is then fully effective, so that the beliefs of religious citizens (and of the government representing them) remain unchanged, as does TFP:  $a_{t+1} = a_t$  and  $b_{t+1} = b_t$ .<sup>30</sup>

Censoring "dangerous ideas" emanating from scientific inquiry and methodology involves two types of costs. First are the foregone TFP gains that could be reaped from applications of that knowledge. Second is the direct cost required to set up, *in advance*, a repressive apparatus

<sup>&</sup>lt;sup>28</sup>Chaney (2013) documents how, in ancient Egypt, exceptionally low or high Nile floods led to an increased demand for religious goods and services provided by the priesthood, with a concomitant strengthening of their political power. In a study covering 900 subnational districts across the world, Sinding Bentzen (2014) shows that religiosity increases significantly with the frequency, proximity, and recency of earthquakes and other natural disasters –both in cross-section and in event studies with district fixed effects.

<sup>&</sup>lt;sup>29</sup>This also serves to rule out the case of a secular government blocking religiosity-enhancing ideas. While this clearly occurred under Communism (and could be incorporated), it lies outside our main focus.

 $<sup>^{30}</sup>$  This also means that innovations that are blocked at date t are lost forever, unless independently rediscovered or reinvented at some future date. In practice there will be some "leakage", so that blocking only slows down diffusion –but possibly for a long time, as with the Inquisition, the printing press and stem cell research.

that will stand ready to quash such ideas, or more generally impede their diffusion. Examples include functionaries devoted to monitoring and repressing "heretical" or "blasphemous" notions and their proponents (Inquisition, religious police); enforcing the censorship of school lessons and textbooks, if not banning printing outright; and subsidizing an official or parallel doctrine-friendly "science" (creationism, climate change denial, etc.).<sup>31</sup>

Since resources must be committed before knowing what type of discovery (if any) will occur, setting up or maintaining a repressive apparatus is a form of investment under uncertainty, paying off (for religious agents) with probability  $\lambda p_R$ . The normalized resource cost  $\varphi_t$  required is assumed to depend only on society's current level of knowledge and TFP,  $a_t$ :

$$\varphi_t = \varphi\left(a_t\right),\tag{3}$$

where  $\varphi : \mathbb{R}_+ \to \mathbb{R}_+$  is a smooth and strictly increasing function with  $\overline{\varphi} \equiv \lim_{a \to +\infty} \varphi(a) < R(\hat{\tau})$ . The fact that  $a\varphi(a)$  rises more than proportionately with a captures the idea that new knowledge is, on net, more difficult to contain, repress or counteract in a society that is intellectually and technologically more sophisticated. For instance, the dissemination of information becomes faster and less controllable with the availability of media such as the printing press, radio, TV, fax, the internet, etc. The upper bound on  $\varphi$  ensures that repression nonetheless remains a feasible strategy for the government at any level of a.

In contrast to the role of the stock of knowledge a,  $\varphi_t$  is independent of the stock of religious capital, b. Indeed the costs (per unit of GDP) of impeding the flow of free information –censoring, threatening scientists, controlling the press, etc.– seem fairly independent of the content of that information and of the strength of the beliefs it might impact.<sup>32</sup>

#### 4.3 The Church or Religious Sector

In addition to regular citizens and the government, there is also a small (zero-measure) set of agents, drawn from among the religious, who produce no income in either period but may engage in another type of work. Whenever a BR scientific discovery occurs and is allowed to diffuse through society, this player, referred to as the Church or religious sector, can attempt to "repair" the damage done to the faith by the new knowledge that invalidates or conflicts with its doctrine. This may occur through internal reform, such as working out and proclaiming a

 $<sup>^{31}</sup>$ We assume that the repressive apparatus (or the privately operated but state-subsidized informationgarbling, pseudo-science sector) insulates not only religious citizens, but also the government in office, from learning or properly assimilating *BR* discoveries. There is thus never any divergence of interest between the religious majority and the government representing them.

 $<sup>^{32}</sup>$  More generally, the assumption serves as a neutral benchmark in which two offsetting effects cancel out: (i) more "explosive" and belief-damaging information may be harder to block *per se;* (ii) more intensely religious citizens and functionaries may be more willing to believe and cooperate with politico-religious authorities.

reinterpretation of the sacred texts more compatible with scientific facts. It could also take the form of a major schism or conflictual Reformation, or even the creation of new sects and religions by competing faith entrepreneurs. For simplicity we shall treat organized religion as a single actor, with preferences given by

$$\mathbb{E}_t \left[ b_{t+1} G_{t+1} - \rho_t \eta b_t \right]. \tag{4}$$

The Church thus cares primarily about the strength of beliefs  $b_{t+1}$  in the religious population and the provision of complementary goods and services,  $G_{t+1}$ , which together generate benefits  $b_{t+1}G_{t+1}$  for the faithful.<sup>33</sup> The second term in (4) reflects the effort costs involved if, following the diffusion of a *BR* innovation, it undertakes the work required to prevent religious capital from eroding. This decision is denoted by  $\rho_t \in \{0,1\}$ , and the cost (per unit of TFP) of attempting repair is  $\eta b_t$ , where  $\eta$  is a constant parameter and  $b_t$  reflects the fact that a larger stock of religious capital (e.g., more devout beliefs) is more expensive to adapt and reform.<sup>34</sup> Consistent with the empirical results of Section 3.1, a key determinant of  $\eta$  is religious freedom, namely the ease with which heterodox interpretations, new sects or cults are allowed to develop, and people allowed to switch affiliation. A strictly enforced state religion thus corresponds to high  $\eta$ , a vibrantly competitive religious sector to a low one.<sup>35</sup>

Repairing can only be attempted after the new discovery diffuses, as the revision in the doctrine must be appropriately tailored to it. It succeeds with probability  $q \in [0, 1]$ , in which case the damage done by the innovation to the beliefs of the faithful is completely undone (for simplicity), so that  $b_{t+1} = b_t$ . If repairing fails, on the other hand, religious capital is eroded as much as if there had been no attempt to preserve it:  $b_{t+1} = (1 - \delta)b_t$ . The expectation in (4) reflects the uncertain effectiveness of theological repair work.

#### 4.4 Timeline

The timing of events and moves in each generation is illustrated in Figure 5:

- First period (t even):
  - 1. The (religious) majority decides whether or not to invest in the capacity to block possible BR innovations:  $\chi_t \in \{0, 1\}$ , with corresponding cost  $\chi_t \varphi(a_t)$ , requiring taxes to be set at the level  $\tau_t$  such that  $R(\tau_t) = \chi_t \varphi(a_t)$ .

<sup>&</sup>lt;sup>33</sup>For our purposes, it does not matter whether the Church altruistically internalizes the spiritual welfare of its brethren or selfishly *appropriates rents* from it, e.g. by being the main conduit for the delivery of  $G_{t+1}$ .

 $<sup>^{34}</sup>$  The cost is borne only by the Church in the form of costly effort (by priests, monks, etc.). Thus, unlike the cost of blocking, it does not enter into the government's budget constraint.

<sup>&</sup>lt;sup>35</sup>Other factors include specific "adaptability" features of the dominant religion: whether there are multiple sacred texts or a single one, whether it is / they are said to be written by men or dictated *verbatim* by God, how specific are the statements they make about the natural world, etc.

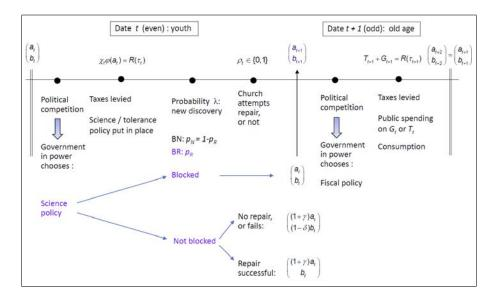


Figure 5: timing of events in each generation

- 2. With probability  $\lambda$ , a new discovery is made. If it is belief-neutral or if there is no blocking of belief-eroding ideas, it diffuses and becomes embodied in new technologies, so that  $a_{t+1} = (1 + \gamma)a_t$ . If it is repressed,  $a_{t+1} = a_t$ .
- 3. If a *BR* discovery occurred and the state allowed it to diffuse, the Church decides whether to repair the resulting damage to religious capital. Such attempts involve a cost of  $\eta b_t$ and succeed with probability q, in which case  $b_{t+1} = b_t$ . If there is no attempt or if it fails, beliefs erode to  $b_{t+1} = (1 - \delta)b_t$ .
- Second period (t+1 odd):
  - 1. Given the realized values of  $(a_{t+1}, b_{t+1})$ , the religious majority chooses fiscal and publicspending policy,  $(\tau_{t+1}, T_{t+1}, G_{t+1})$ , subject to the government budget constraint.
  - 2. The political stage game ends, a new generation is born at the beginning of (even) period t + 2 and the same game is played again with the inherited stocks of knowledge and religiosity  $(a_{t+2}, b_{t+2}) = (a_{t+1}, b_{t+1})$ .

• Equilibrium. We focus on pure strategy subgame-perfect equilibria (SPE). Because there are no individual-level links across generations such as altruism or asset values, each cohort's timehorizon is limited to its two-period lifespan. The SPE's of the whole dynamic game therefore correspond to sequences of SPE's of the basic three-stage game played within each generation, linked through the evolution of the aggregate state variables  $(a_t, b_t)$ .

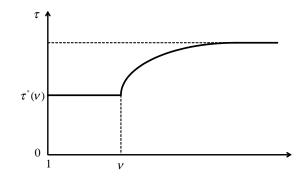


Figure 6: equilibrium tax rate as a function of religiosity

# 5 Political Equilibrium

#### 5.1 Fiscal Policy (Second Subperiod)

The religious majority sets taxes and spending as follows:

$$\max_{\tau \le \hat{\tau}} \{1 - \tau + \nu \left[ R(\tau) - G \right] + bG \mid 0 \le \tau \le \hat{\tau}, \ G \le R(\tau) ].$$
(5)

When beliefs are weak,  $b < \nu$ , secular public goods are valued more than religious ones, so G = 0 and all revenue is spent on T. Furthermore, given the properties of  $R(\cdot)$ , the first-order condition uniquely yields  $\tau = \tau^*(\nu)$ , where

$$\tau^*(x) \equiv (R')^{-1}(1/x) \tag{6}$$

defines a strictly increasing function  $\tau^* : \mathbb{R}_+ \longmapsto [0, \hat{\tau}]$ . When beliefs are strong enough,  $b \ge \nu$ , all revenues are spent instead on G : T = 0 and  $\tau = \tau^*(b)$ ; see Figure 6.<sup>36</sup>

**Proposition 1** The fiscal policy implemented in the second period is the following: (1) If  $b < \nu$ , then  $(\tau, T, G) = (\tau^*(\nu), R(\tau^*(\nu)), 0)$ , with  $\tau^*(\nu)$  and  $R(\tau^*(\nu))$  increasing in  $\nu$ . (2) If  $b \ge \nu$ , then  $(\tau, T, G) = (\tau^*(b), 0, R(\tau^*(b)))$ , with  $\tau^*(b)$  and  $R(\tau^*(b))$  increasing in b until  $\tau^*(b)$  reaches  $\hat{\tau}$ , then constant afterwards.

For any b and  $\nu$ , we shall denote second-period equilibrium provision of G as

$$G(b,\nu) \equiv \begin{cases} 0 & \text{if } b < \nu \\ R(\tau^*(b)) & \text{if } b \ge \nu \end{cases}$$
(7)

<sup>&</sup>lt;sup>36</sup>When  $b = \nu$  we break the indifference in favor of G, without loss of generality. Note also that when  $\nu < b$  religious agents are indistinguishable from secular ones, so one can interpret b as affecting both the extensive and intensive margins of (effective) religiosity.

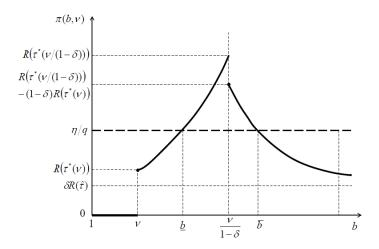


Figure 7: Church's expected value of repairing beliefs

### 5.2 Church's Belief-Repairing Strategy

Since working to repair the damage done to b by a BR innovation succeeds with probability q, the Church attempts it if and only if

$$qbG(b,\nu) + (1-q)(1-\delta)bG((1-\delta)b,\nu) - \eta b \ge (1-\delta)bG((1-\delta)b,\nu).$$

or equivalently  $\pi(b,\nu) \geq \eta/q$ , where

$$\pi(b,\nu) \equiv G(b,\nu) - (1-\delta) G((1-\delta) b,\nu)$$
(8)

denotes the payoff from successful repair, normalized by *both* TFP *a* and religiosity *b*. It is clear from Figure 6 that the value of repairing religious capital is highest in the *intermediate range* where *b* strongly affects public policy. In contrast, it is zero for  $b \leq \nu$ , and small when *b* is high enough that some depreciation can occur without much impact on *G*. Formally, we show in Appendix B (Lemma 3) that  $\pi(\cdot, \nu)$  is single-peaked and varies as depicted in Figure 7. The following condition then ensures that the repairing region is non-empty.

Assumption 2  $\delta R(\hat{\tau}) < \eta/q < R(\tau^*(\nu/(1-\delta))) - (1-\delta)R(\tau^*(\nu)).^{37}$ 

We can now fully characterize the optimal (best-response) behavior of the religious sector.

<sup>&</sup>lt;sup>37</sup>The interval in which  $\eta/q$  must lie is always nonempty, as the function  $R(\tau^*(b)) - (1 - \delta)R(\tau^*((1 - \delta)b))$  is decreasing (see Lemma 3 in Appendix B). Although q will be constrained (see Assumption 3),  $\eta$  is not, and therefore  $\eta/q$  is unconstrained.

**Proposition 2** There exist a unique  $\underline{b}$  and  $\overline{b}$ , with

$$\nu \le \underline{b} < \frac{\nu}{1-\delta} < \overline{b},\tag{9}$$

such that the Church attempts to repair belief-eroding innovations (not blocked by the state) if and only if b lies in  $[\underline{b}, \overline{b}]$ .

#### 5.3 State Policy Toward Science (First Subperiod)

The only decision taken during period t is whether to invest in blocking potential BR discoveries, trading off the option value of preserving religious capital against the foregone TFP gains and the cost of setting up a repressive apparatus.

There are two cases in which the government clearly does not find it optimal to invest in blocking. First, when  $b < \nu$  even religious agents prefer secular public goods (or transfers) to religious ones: they set G = 0 and derive no utility from organized religion (bG = 0), so nothing will change if b falls to  $(1 - \delta)b$ . Second, if the state expects the Church to engage in doctrinal adaptation, and if it has *sufficient confidence* that it will succeed, it prefers to strategically "take a pass" on blocking and let the religious sector do the work.

# **Assumption 3** : $q \ge 1/(1+\gamma)$ .

This condition, in which both q and the opportunity cost of blocking (foregone productivity gains) enter in an intuitive manner, ensures that the government never finds it optimal to block when b lies in  $[\underline{b}, \overline{b}]$  (see Lemma 4 in Appendix B).

We now analyze knowledge policy in the remaining two *no-repair regions*,  $b > \bar{b}$  and  $\nu \leq b < \bar{b}$ . As illustrated in Figure 8, in each case blocking will occur when  $(a_t, b_t)$  lies above an upward-sloping locus in the state space, meaning that society is *sufficiently religious*, *relative to its state of scientific and technical development*. It will be useful to define, for all  $u \geq 0$ ,

$$V(u) \equiv 1 - \tau^{*}(u) + uR(\tau^{*}(u)), \qquad (10)$$

corresponding to religious agents' old-age utility when the government provides a public good which they value at u per unit relative to the numeraire, and does so by setting the tax rate at the corresponding optimal level  $\tau^*(u)$ . In equilibrium,  $u = \max\{b, \nu\}$  by Proposition 1.

# 5.3.1 Region 1: $b > \overline{b}$ . No repairing, continued provision of religious public goods

Recall that blocking BR discoveries requires an ex-ante investment of  $\varphi(a)$ , which must be financed by a tax rate of  $\tau = R^{-1}(\varphi(a))$  on first-period consumption. Beliefs are then fully protected from erosion, so the expected intertemporal utility of the religious majority is

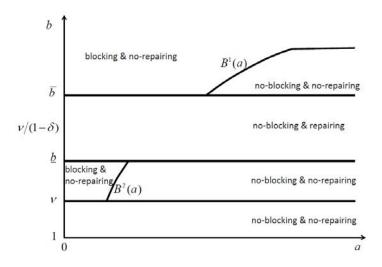


Figure 8: the repairing and blocking regions.

$$V^{B}(a,b) = 1 - R^{-1}(\varphi(a)) + [1 - \lambda + \lambda p_{R} + \lambda (1 - p_{R})(1 + \gamma)]V(b), \qquad (11)$$

where V(b) is their second-period utility when no new idea is implemented, either because none occurred (probability  $1-\lambda$ ) or it was of the *BR* type and thus blocked (probability  $\lambda p_R$ ). If a *BN* innovation occurs, however, it is implemented, raising second-period TFP and utility by a factor of  $1 + \gamma$ , as reflected in (11).

Suppose now that the government foregoes blocking; BR innovations will then also diffuse and raise standards of living, but at the same time erode religious beliefs to  $b' \equiv (1 - \delta) b$ , and in this range Church does not repair. Since  $b > \overline{b} > \nu/(1 - \delta)$ , religious capital nonetheless remains high enough that G(b') > 0 is chosen over secular spending, so the intertemporal expected utility of religious agents is

$$V^{NB}(a,b) = 1 + [1 - \lambda + \lambda (1 - p_R) (1 + \gamma)] V(b) + \lambda p_R (1 + \gamma) V(b').$$
(12)

The government opts for blocking when  $V^B \ge V^{NB}$ , namely

$$R^{-1}(\varphi(a)) \le \lambda p_R \left[ V(b) - (1+\gamma) V(b') \right] \equiv \Delta^1(b).$$
(13)

The left-hand side is the direct cost of the repressive investment, which is increasing in current TFP a. The right-hand side is the net expected return: with probability  $\lambda p_R$  a BR innovation occurs, in which case beliefs are protected from erosion but the productivity gains are foregone. Using (10), this expected return can be rewritten as

$$\Delta^{1}(b) = \lambda p_{R} \left\{ 1 - \tau^{*}(b) + bR(\tau^{*}(b)) - (1 + \gamma) \left[ 1 - \tau^{*}(b') + b'R(\tau^{*}(b')) \right] \right\}.$$
 (14)

In Appendix B we show that where  $\Delta^{1}(b) \geq 0$ , it is strictly increasing in b. Defining the function  $B^{1} \equiv (\Delta^{1})^{-1} \circ R^{-1} \circ \varphi$ , it follows that:

**Proposition 3** For  $b > \overline{b}$ , the state implements the blocking of BR discoveries if and only if (a, b) lies above the upward-sloping locus  $b = B^1(a)$ .

The assumption that  $\varphi \leq \overline{\varphi}$  implies that  $B^1(a)$  reaches an upper bound and subsequently becomes flat at a finite level of a, as illustrated in Figure 8.

#### 5.3.2 Region 2: $\nu \leq b \langle \underline{b} \rangle$ . No repairing, no provision of religious public goods

In this case  $b' = (1 - \delta)b < \nu$  so an unblocked, unrepaired *BR* discovery damages beliefs sufficiently that religious agents now prefer secular public spending: G = 0 and  $T = R(\tau^*(\nu))$ . Thus, while the value of blocking remains given by (11), the value of not blocking is

$$V^{NB}(a,b) = 1 + [1 - \lambda + \lambda (1 - p_R) (1 + \gamma)] V(b) + \lambda p_R (1 + \gamma) V(\nu).$$
(15)

The condition  $V^{NB} \leq V^B$  therefore becomes

$$R^{-1}(\varphi(a)) \le \lambda p_R[V(b) - (1+\gamma)V(\nu)] \equiv \Delta^2(b).$$
(16)

Using (10), the right-hand side can be rewritten as

$$\Delta^{2}(b) = \lambda p_{R} \left\{ 1 - \tau^{*}(b) + bR\left(\tau^{*}(b)\right) - (1 + \gamma)\left[1 - \tau^{*}(\nu) + \nu R\left(\tau^{*}(\nu)\right)\right] \right\}.$$
 (17)

In Appendix B we show that where  $\Delta^{2}(b) \geq 0$  it is increasing, hence so is  $B^{2} \equiv (\Delta^{2})^{-1} \circ R^{-1} \circ \varphi$ .

**Proposition 4** For  $\nu \leq b < \underline{b}$ , the state implements the blocking of BR discoveries if and only if (a, b) lies above the upward-sloping locus  $b = B^2(a)$ .

Figure 8 illustrates the two blocking loci,  $B^{i}(a)$  for i = 1, 2, as well as the repairing and non-repairing regions.

#### 5.4 Dynamics of Scientific Progress and Religiosity

We have now fully characterized the law of motion of  $(a_t, b_t)$  within a generation. Between generations, the simplest case is where the young inherit, without change, the finals stocks of knowledge and religiosity of the old:  $(a_{t+2}, b_{t+2}) = (a_{t+1}, b_{t+1})$ , as shown in Figure 5. In this benchmark case, religiosity can only decrease or, at best, remain constant. In practice there are also periodic events than *enhance* religiosity, as discussed earlier: natural disasters, migrations, etc. Because they are unrelated to scientific discoveries, we shall take them as exogenous: at the start of each new generation  $a_{t+2} = a_{t+1}$ , but  $b_{t+2} = b_{t+1}$  with probability  $1 - p_E$  and  $b_{t+2} = (1 + \mu)b_{t+1}$  with probability  $p_E$ , where  $\mu > 0$ .

Figures 9a-9b show the model's phase dynamics of  $(a_t, b_t)$  without and with belief-enhancing shocks, in each of the key regions identified by the within-generation equilibrium analysis. While the underlying system of switching stochastic difference equations is too complicated to solve analytically, its key qualitative features are apparent from the graphs and from computing, inside each region, the *expected trajectory* of the state variables, which is governed by a simple linear difference equation. We focus on the three main regions of interest.

1. Non-blocking, non-repair "secularization" region: Western Europe, or the United States when  $b_t/a_t$  is relatively low:

$$\mathbf{E}_t \left( a_{t+1} \right) / a_t = 1 + \lambda \gamma, \tag{18}$$

$$\mathbb{E}_{t}(b_{t+1})/b_{t} = (1 - \lambda p_{R}\delta)(1 + p_{E}\mu).$$
(19)

2. Non-blocking with repair region: United States when  $b_t/a_t$  is moderately high:

$$\mathbb{E}_t \left( a_{t+1} \right) / a_t = 1 + \lambda \gamma, \tag{20}$$

$$\mathbb{E}_{t}(b_{t+1})/b_{t} = [1 - \lambda p_{R}(1 - q)\delta](1 + p_{E}\mu).$$
(21)

3. Blocking region: Theocratic regimes (Medieval Europe, Ottoman Empire, Ancient China, Pakistan), United States when or where  $b_t/a_t$  is very high:<sup>38</sup>

$$\mathbb{E}_t \left( a_{t+1} \right) / a_t = 1 + \lambda \left( 1 - p_R \right) \gamma, \tag{22}$$

$$\mathbb{E}_t \left( b_{t+1} \right) / b_t = 1 + p_E \mu. \tag{23}$$

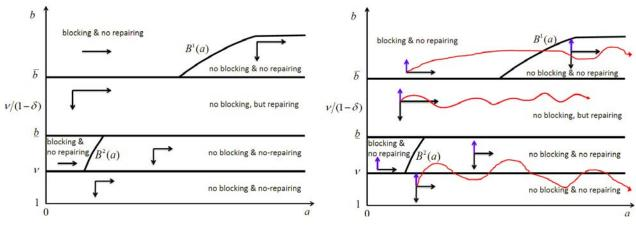
• The Secularization Hypothesis. Consider the case where

$$g_R^{EU} \equiv (1 - \lambda p_R \delta)(1 + p_E \mu) < 1 \approx [1 - \lambda p_R (1 - q) \delta](1 + p_E \mu) \equiv g_R^{US}.$$

"Western Europe" and the "United States" then grow at the same rate  $1 + \lambda \gamma$  (neither blocks), but in the former there is a downward trend in religiosity (with periodic upward shocks preventing a degenerate long-distribution), whereas in the latter it is mostly offset by the adaptation of the religious sector, resulting in trendless fluctuations or very slow-moving shifts in religiosity (if  $g_R^{US} \neq 1$ ). Provided a society is not excessively religious ( $b < \bar{b}$ ), economic growth can thus occur both with and without secularization, as a result of (endogenously) different responses of the religious sector. In the "theocratic" region  $b > \bar{b}$ , meanwhile, religiosity trends up while

 $<sup>^{38}</sup>$  There is also a blocking region where b is relatively low but a is even lower, corresponding to a poor society with relatively little *organized* religion. This state is transient, as the system will always escape it, evolving into either the "modern-European" or the "American" regime.

knowledge and *TFP* stagnate, particularly if  $p_R \approx 1$ .



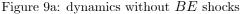


Figure 9b: dynamics with BE shocks

For societies that are close to a boundary between two regimes, finally, a variety of economic and political shocks can precipitate a phase transition, with changes in both fiscal and science policy. We investigate below a particularly important channel for such shifts.

# 6 Inequality, Religion and the Politics of Science

We now enrich the model to study the interplay of religious and class differences. In each generation, n < 1/2 agents are rich, while the majority 1 - n > 1/2 are poor: their respective pretax incomes are  $\theta_H$  and  $\theta_L$  in both youth and old age (per unit of contemporary TFP).

**Assumption 4** : Let  $\theta_L < \nu < \theta_H$ , with  $n\theta_H + (1-n)\theta_L \equiv 1$ .

Income and religiosity are distributed independently, so the four social groups in the economy and their respective sizes are: secular poor, SP = (1 - n)(1 - r); religious poor, RP = (1 - n)r; secular rich, SR = n(1 - r); and religious rich, RR = nr. To limit the number of cases to be considered, we assume:

Assumption 5 : Let 1/3 < n < 1/2 < r and 2r(1-n) < 1 < r(1+n).

Thus no group constitutes a majority on its own, but all religious agents, as well as all poor agents, do. Furthermore, the different groups can be ranked in size as follows:<sup>39</sup>

$$SR < SP < SR + SP < RR < RP < 1/2 < 1 - n < r.$$
 (24)

<sup>&</sup>lt;sup>39</sup>Recall that group sizes should be seen as adjusted by strength (military force, political influence, wealth).

By Assumption 4 the rich, whether secular or religious, have zero demand for public spending on T, as its value  $\nu$  is less than the tax price  $\theta_H$  they face. We can thus equivalently interpret T as *pure transfers*, to which only the poor, secular or religious, attach a positive net value.

### 6.1 The Political Process

At both t and t + 1 there are now four groups vying for power, and furthermore the policy space in the latter period is two-dimensional (level and nature of public spending). Standard majority voting is thus not applicable. Instead, in each period political competition takes place –at the ballot box or as open conflict– according to the following sequential game:

- In each group, one member is randomly selected as leader. The four leaders then simultaneously decide whether to make a bid for power, at no personal cost, or to stay out. Their choices are fully strategic and forward-looking, both within and across periods.<sup>40</sup>
- 2. Citizens independently choose which of the contenders for power to support –e.g., whom to vote or fight for. Since no individual has a measurable impact on the overall outcome each one just chooses, sincerely, his preferred candidate.
- 3. If a leader gains support from more than half of the population, he wins (is victorious in battle, elected, etc.). If not, a second round of competition takes place between the two candidates who received the most support in the first round; the one who receives support from a majority of citizens wins.<sup>41</sup>
- 4. The victorious leader implements the policy that maximizes his own utility: as in the citizen-candidate models on which we build (Osborne and Slivinsky (1996), Besley and Coate (1997)), there is no way for politicians to credibly commit ex ante to following a given course of action once in power. Importantly, the leader's choices coincide here exactly with what his core constituency (socioreligious group of origin) wants him to do: their interests and his, summarized by b and  $\theta$ , are aligned at both t and t + 1.<sup>42</sup>

As before, in any even period t the government in power only chooses a blocking policy  $\chi_t \in \{0,1\}$  and the implied level of taxes  $\tau_t = R^{-1}(\chi_t \varphi(a_t))$ . In any odd period t+1 the

 $<sup>^{40}</sup>$  As there are neither personal entry costs nor private benefits from holding power, simple coordination among members suffices to ensure that a single leader is chosen. We thus abstract from potential free-rider problems within each group, in order to focus on conflict and coalitions across groups.

<sup>&</sup>lt;sup>41</sup>When indifferent between several candidates, a group's members split their support equally. The assumptions of sincere voting (or allegiance) and a runoff stage are similar to those in Osborne and Slivinsky (1996).

 $<sup>^{42}</sup>$  At date t, the leader clearly has the same information on the empirical (in)adequacy of religious dogma as his own constituency, and the same preferences. This remains true at t + 1, because when a *BR* innovation is blocked by the state's repressive apparatus, no citizen, including the leader, learns of it. There is also no asymmetry of beliefs between groups and their leader in any other state of the world. It would be easy to allow for office rents, in which case religiously-backed leaders' incentive to block would be even greater.

(possibly different) government holding office chooses the nature and level of public spending, together with the required taxes:  $\{T_{t+1}, G_{t+1}, \tau_{t+1} = R^{-1}(T_{t+1} + G_{t+1})\}$ .

• Equilibrium concept. With no single group a majority, coalitions will need to form in order to gain power. Because citizen-candidate-type models typically feature multiple Nash equilibria in which different coalitions arise to support different entry profiles, we impose a stronger requirement. We thus look, in the two-period (t and t + 1) stage game played by each generation, for a pure-strategy *Perfectly Coalition-Proof Nash Equilibrium* (PCPNE, Bernheim et al. (1987)). Unlike the standard Nash concept, CPNE for normal-form games takes into account joint deviations by coalitions; however, only self-enforcing deviations are considered to be credible threats.<sup>43</sup> In extensive-form games, the additional subgame-perfection requirement further restricts admissible coalitional agreements and deviations to be dynamically consistent.

### 6.2 Equilibrium Fiscal Policy (Second Subperiod)

Given state variables (a, b) at t + 1, we first characterize the preferred fiscal policies of each of the four groups, then the equilibrium outcome that emerges from their competition.

An agent with (normalized) income  $\theta^i \in \{\theta_L, \theta_H\}$  and religiosity index  $\beta^i \in \{0, 1\}$  solves

$$\max_{\tau, G} \{ (1-\tau)\theta^i + \nu \left[ R(\tau) - G \right] + \beta^i bG \mid \tau \le \hat{\tau} \text{ and } G \le R(\tau) \}.$$

$$(25)$$

Recalling that  $\theta_L < \nu < \theta_H$  and that  $\tau^*(x)$  denotes the solution to  $xR'(\tau) = 1$ , this yields:

**Lemma 1** (1) The ideal policy of the secular poor is  $(\tau, T, G) = (\tau_L(\nu), R(\tau_L(\nu)), 0)$ , where  $\tau_L(\nu) \equiv \tau^*(\nu/\theta_L)$ . That of the religious poor is the same for  $b < \nu$ , whereas for  $b \ge \nu$  it is  $(\tau, T, G) = (\tau_L(b), 0, R(\tau_L(b)))$ , where  $\tau_L(b) \equiv \tau^*(b/\theta_L)$  increases with  $b/\theta_L$ .

(2) The ideal policy of the secular rich is  $(\tau, T, G) = (0, 0, 0)$ . That of the religious rich is the same for  $b < \theta_H$ , whereas for  $b \ge \theta_H$  it is  $(\tau, T, G) = (\tau_H(b), 0, R(\tau_H(b)))$ , where  $\tau_H(b) \equiv \tau^*(b/\theta_H) < \tau_L(b)$  increases with  $b/\theta_H$ .

• Whom do the religious poor side with? When in power, the secular poor provide a lot of T and no G, the religious rich no T and a positive G, but (due to their distaste for taxes) less than what the religious poor desire. The first policy is thus preferred by the RP when beliefs b, which are complements to G, are relatively low compared to the value  $\nu$  of secular spending or transfers. Formally, using the above properties of the four groups' preferences, we establish the existence and uniqueness of a CPNE in the political subgame of period t + 1.

<sup>&</sup>lt;sup>43</sup>The definition is recursive: a deviation by n players is self-enforcing if no subcoalition of size n' < n has a strict incentive to initiate a new deviation from it that is itself self-enforcing.

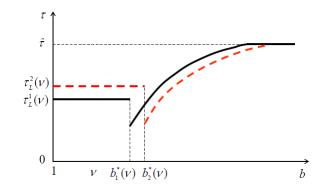


Figure 10: effects of greater income inequality on the equilibrium tax rate

**Proposition 5** The equilibrium fiscal policy in the second period is unique and characterized by a religiosity threshold  $b^*(\nu; \theta_H, \theta_L) > \theta_H > \nu$ , or  $b^*(\nu)$  for short, such that:

(1) If  $b < b^*(\nu)$ , the religious poor back the secular poor, who thus come to power and implement their preferred policy  $(\tau, T, G) = (\tau_L(\nu), R(\tau_L(\nu)), 0).^{44}$ 

(2) If  $b \ge b^*(\nu)$ , the religious poor back the religious rich, who thus come to power and implement their preferred policy,  $(\tau, T, G) = (\tau_H(b), 0, R(\tau_H(b)))$ .

(3) The threshold  $b^*$  is strictly increasing in  $\nu$  and  $\theta_H$ , and strictly decreasing in  $\theta_L$ .

• Religion as a "wedge" issue. The equilibrium tax rate is illustrated in Figure 10. In countries with low religiosity, secular governments come to power and implement welfare-state-like policies that (mostly) benefit the poor. Such countries tax more and have a larger public sector than somewhat more religious ones, which provide not only a different set of public goods but also at a lower level. In those latter countries, such as the United States, religion *splits* the standard pro-redistribution coalition of the poor; the decisive class is then not only more religious, but also richer. This result echoes that in Roemer (1998), although the political mechanism involved is quite different.<sup>45</sup>

• *Effects of rising income inequality.* The above results also imply (see again the figure) that greater income inequality leads to the usual effect of *higher* taxes and government spending in

<sup>&</sup>lt;sup>44</sup>For  $b < \nu$  the preferred policy of the *SP* and *RP* coincide, so there is also an equilibrium in which it is the latter who enter, supported by the former. As both yield the same outcome this multiplicity is inconsequential, so without loss of generality, we select the one with the *SP* in power. This seems most natural, as it is their policy that is implemented in all cases, and it is also the unique equilibrium for  $b < \nu < b^*(\nu)$ .

<sup>&</sup>lt;sup>45</sup> In Roemer's model of intra-party competition (with two parties), strong enough religious preferences in the population force the otherwise pro-redistribution "Labour" party to adopt a binding electoral platform that caters to voters with (close to) median religious preferences. If median-religiosity voters have above-average wealth, this means that even Labour will commit to a low tax rate. In our case there are four parties, no credible commitment, and the median-religiosity voter is *poor* rather than rich (as income is uncorrelated with religiosity). High religiosity leads the religious poor to support the religious rich, who gain power as a result.

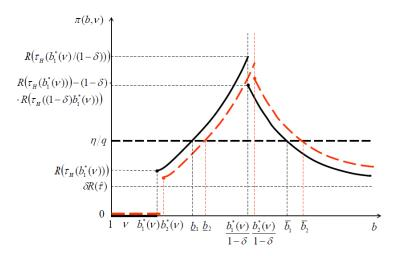


Figure 11: value of doctrinal adaptation (solid) and impact of increasing inequality (dashed)

low-religiosity countries such as those of Western Europe, but to *lower* levels of both (as well as a different mix of public goods) in more religious countries, such as the United States.

### 6.3 Equilibrium Behavior of the Religious Sector

The Church's problem is similar to that in Section 5.2, except that it takes into account that allowing religious beliefs to erode below  $b^*(\nu)$  will now lead to a drastic *reallocation of power* towards secular (poor) agents. The latter will then cut G not just in relation to the decline in b, but all the way to zero. The decision to repair the doctrine is thus still given by  $\pi(b,\nu) \equiv G(b,\nu) - (1-\delta) G((1-\delta) b,\nu) \geq \eta/q$ , but now with

$$G(b,\nu) \equiv \begin{cases} 0 & \text{if } b < b^*(\nu) \\ R(\tau_H(b)) & \text{if } b \ge b^*(\nu) \end{cases}$$
(26)

The properties of the function  $\pi(\cdot, \nu)$  also remain unchanged, except that  $b^*(\nu)$  replaces  $\nu$  and  $\tau_H(b)$  replaces  $\tau^*(b)$ . This is illustrated by the solid black curve in Figure 11, while the dashed red curve shows how small to moderate increases in  $\theta_H$  or decreases in  $\theta_L$  shift  $\pi(\cdot, \nu)$  to the right.<sup>46</sup> Similarly, the relevant version of Assumption 2 is now:

**Assumption 6** :  $\delta R(\hat{\tau}) < \eta/q < R(\tau_H(b^*(\nu)/(1-\delta))) - (1-\delta)R(\tau_H(b^*(\nu)))$ .

We can now fully characterize the behavior of the religious sector (thus generalizing Proposition 2), including how it responds to income inequality.

<sup>&</sup>lt;sup>46</sup>See Lemmas 7 and 8 in Appendix B for formal statements and proofs.

**Proposition 6** (1) There exist a unique  $\underline{b}$  and  $\overline{b}$ , with

$$b^*(\nu) \le \underline{b} < \frac{b^*(\nu)}{1-\delta} < \overline{b},\tag{27}$$

such that the Church attempts repair of a belief-eroding innovation (not blocked by the government) if and only if b lies in  $[\underline{b}, \overline{b}]$ 

(2) Both <u>b</u> and  $\bar{b}$  are increasing in  $\theta_H$  and weakly decreasing in  $\theta_L$ , hence strictly increasing with income inequality (a marginal or moderate mean-preserving change in  $\theta$ ).

The results embody clear intuitions. At  $\bar{b}$ , power reallocation is not an issue: the RR will be in control at t + 1 no matter what, but if their faith erodes they will provide a lower level of  $G_{t+1}$ . As they become richer and thus face a higher tax price for G this effect is amplified, so the Church, which cares about  $b_{t+1}G_{t+1}$ , has a greater incentive to preserve  $b_{t+1}$ . At  $\underline{b}$ , on the other hand, repairing or not determines whether the RR or the SP come to power at t+1. The SP always set G = 0, while the level provided by the RR declines with their relative income, reducing the Church's incentive to preserve  $b_{t+1}$  in order to ensure their victory.

### 6.4 State's Policy Toward Science (First Subperiod)

While the aggregate costs of blocking are the same as before (lower consumption at t to finance the repressive apparatus and foregone TFP gains at t+1), their *incidence* is different for rich and poor. As to the benefits, they now differ not only between secular and religious but also by *income*, since an erosion of beliefs can trigger a reallocation of political power from (religious) rich to (secular) poor agents at t + 1.

We start with three intuitive points, formally proved in Appendix B.6. First, the SP are always against blocking. Not only does a BR innovation raise productivity, but the erosion of beliefs it generates is always beneficial for them, for two reasons: (i) it reduces taxation and spending on G (which they do not care about) if the RR are in power at t + 1, namely if  $b_{t+1}$  remains above  $b^*(\nu)$ ; (ii) it (weakly) increases the chance that the SP themselves will gain power at t + 1, which occurs if  $b_{t+1}$  falls below  $b^*(\nu)$ . Second, we impose a simplifying assumption, ensuring that the SR also never want to block.

# Assumption 7 : $(1 + \gamma) [1 - \tau_L(\nu)] \ge 1 - \tau_H(b^*(\nu)).$

In words, the productivity gains from implementing new (BR) discoveries are large enough that, even if the erosion of beliefs brings the secular poor to power, *aftertax* incomes at t + 1are higher than if blocking had occurred and the (lower-taxing) religious rich held power as a result. A simple sufficient condition for this to be the case is  $(1 + \gamma) [1 - \tau_L(\nu)] \ge 1$ . Third, as before there are two regions in which even a religious government never blocks. When  $b < b^*(\nu)$  the *SP* will be in power at t + 1 and set  $G_{t+1} = 0$ , so there is no point in blocking. When  $b \in [\underline{b}, \overline{b}]$ , the Church will attempt to repair unblocked *BR* discoveries; provided it is likely enough to succeed (Assumption 3), any first-period government will let repair be attempted rather than make a costly investment in blocking.

We therefore now concentrate on the two remaining no-repairing regions,  $b > \overline{b}$  and  $b^*(\nu) \le b < \underline{b}$ , in which we characterize the *ideal blocking policy of the RR*—who, as we shall see, always end up being pivotal at date t. Those of the RP and SR classes are then obtained through simple parameter substitutions.

# 6.4.1 Region 1: $b > \bar{b} > b^*(\nu)/(1-\delta)$ . No repairing nor power reallocation

Since  $(1 - \delta) b \ge b^*(\nu)$ , the religious rich will be in power at t + 1 even if beliefs are eroded by a new discovery. Their expected value at date t of setting up a blocking apparatus is therefore

$$V_{RR}^{B}(a,b) = \left[1 - R^{-1}\left(\varphi\left(a\right)\right)\right]\theta_{H} + \left[1 - \lambda + \lambda p_{R} + \lambda\left(1 - p_{R}\right)\left(1 + \gamma\right)\right]V_{RR}\left(RR|b\right), \quad (28)$$

where, for all b,  $V_{RR}(RR|b) \equiv [1 - \tau_H(b)]\theta_H + bR(\tau_H(b))$  represents their utility in old age. As to their expected value of not blocking, it is

$$V_{RR}^{NB} = \theta_H + [1 - \lambda + \lambda (1 - p_R) (1 + \gamma)] V_{RR} (RR|b) + \lambda p_R (1 + \gamma) V_{RR} (RR|b'),$$
(29)

where  $b' \equiv (1 - \delta) b$ . The *RR*'s blocking condition,  $V_{RR}^{NB} \leq V_{RR}^{B}$ , thus takes the form

$$R^{-1}(\varphi(a))\theta_H \le \lambda p_R[V_{RR}(RR|b) - (1+\gamma)V_{RR}(RR|b')] \equiv \Delta_{RR}^1(b).$$
(30)

Substituting in old-age utilities, the right-hand side can be rewritten as

$$\Delta_{RR}^{1}(b) = \lambda p_{R} \left\{ \left[ 1 - \tau_{H}(b) \right] \theta_{H} + bR \left( \tau_{H}(b) \right) - (1 + \gamma) \left[ (1 - \tau_{H}(b')) \theta_{H} + b'R(\tau_{H}(b')) \right] \right\}.$$
(31)

# 6.4.2 Region 2: $\mathbf{b}^*(\boldsymbol{\nu}) \leq \mathbf{b} < \mathbf{b} < \mathbf{b}^*(\boldsymbol{\nu})/(1-\boldsymbol{\delta})$ . No repairing, power reallocation

The *RR* hold power at t + 1 if beliefs remain intact, while the *SP* take over if a *BR* innovation occurs and is not blocked, as there is no repairing in this range. Replacing  $V_{RR}(RR|b')$  in (29)-(30) by  $V_{RR}(SP) \equiv [1 - \tau_L(\nu)]\theta_H + \nu R(\tau_L(\nu))$ , the blocking condition becomes

$$R^{-1}(\varphi(a))\theta_{H} \le \lambda p_{R}\left\{V_{RR}(RR|b) - (1+\gamma)V_{RR}(SP)\right\} \equiv \Delta_{RR}^{2}(b),$$
(32)

where the right-hand side can be rewritten as

$$\Delta_{RR}^{2}(b) = \lambda p_{R} \left\{ \left[ 1 - \tau_{H}(b) \right] \theta_{H} + bR \left( \tau_{H}(b) \right) - \left( 1 + \gamma \right) \left[ \left( 1 - \tau_{L}(\nu) \right) \theta_{H} + \nu R \left( \tau_{L}(\nu) \right) \right] \right\}.$$
(33)

#### 6.4.3 Equilibrium Blocking Policy

The blocking preferences of the religious poor are obtained, in each region, by simply replacing  $\theta_H$  with  $\theta_L$ , and those of secular agents by replacing  $bR(\tau_H(b))$  and  $bR(\tau_H(b))$  with zero. The resulting analogues to (31) and (33) are given in Appendix B (preceding Lemma 9). Studying the four groups' blocking loci, we then show that they are all increasing and that their relative rankings remain invariant throughout the state space:

- (i) The SR never want to block, as is the case for the SP.
- (ii) Whenever the RR block, then so do the RP.

These properties imply that the RR are always pivotal in the date-t political competition that determines science policy. Intuitively, when they are against blocking the SP and the SRagree with them, resulting in an absolute majority by (24). When the RR do want to block, the RP agree with them, again adding up to an absolute majority. Formally, we prove the following results, illustrated by the solid lines in Figure 12.

**Proposition 7** The unique Perfectly Coalition-Proof Nash Equilibrium (PCPNE) of the twoperiod game always implements the preferred science policy of the religious rich. The corresponding blocking boundary is an upward-sloping line b = B(a) in the state space.

The resulting phase diagram for the evolution of  $(a_t, b_t)$  is qualitatively identical to that in Figure 9, so we do not replicate the laws of motion and sample paths on Figure 12.

#### 6.4.4 Income Inequality, Science Policy and the Religious Right

Keeping the sizes (n, 1 - n) of the rich and poor classes constant, consider a relatively small mean-preserving change in their income levels:  $(d\theta_H, d\theta_L)$ , with  $nd\theta_H + (1 - n)d\theta_L = 0$ . We assume that, initially, there is already a certain degree of inequality in society (recall that average income is normalized to 1):

Assumption 8  $\theta_H - 1 \ge \nu \frac{(1-n)^2}{n} \left[ -R''(\hat{\tau}) \right] \left( 1 + \frac{R^{-1}(\bar{\varphi})}{\lambda p_R(1+\gamma)} \right).$ 

**Proposition 8** A marginal increase in income inequality (mean-preserving spread) causes the equilibrium blocking locus to:

- 1. Shift up in the high-religiosity region  $b > \overline{b}$ , where there is neither repairing nor power reallocation.
- 2. Shift down in the moderate-religiosity region  $b^*(\nu) \leq b < \underline{b}$ , where there is no repairing and BR discoveries potentially trigger a reallocation of power toward the secular poor.

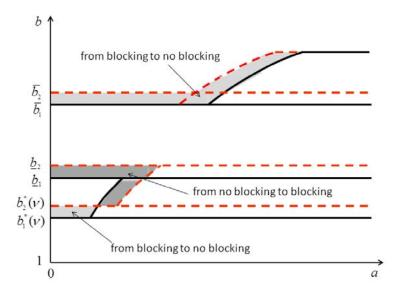


Figure 12: blocking and repairing loci (solid), with the shifts resulting from higher inequality (dashed)

3. These shifts lead, ceteris paribus (i.e., if there is no simultaneous change in the Church's repairing behavior), to less blocking in the first case and more the second.

Figure 12 summarizes, as a shift from solid to dashed lines, the *combined effects* of an increase in income inequality on *science policy* by the state, *doctrinal repairing* by the Church and *public spending*, leading in turn lead to Proposition 9 below. We see that:

(i) The second-period fiscal-policy threshold  $b^*(\nu)$  shifts up. When their income rises, the RR face a higher tax price for provision of the religious public good G and consequently want to reduce its supply. The RP, on the other hand, want to increase redistributive transfers, T. For the RP to still prefer allying themselves with the RR rather than the SP therefore requires a higher level of religiosity; their indifference threshold  $b^*(\nu)$  thus increases.

(ii) The Church's repairing region shifts up. The lower demand for G by the RR as they become relatively richer gives the Church, which cares about  $b_{t+1}G_{t+1}$ , a greater incentive to preserve beliefs near  $\bar{b}$  (where the RR will be in power no matter what), but a lower one near  $\underline{b}$ , where the purpose of repairing is to prevent the SP from gaining power and setting G = 0.

(iii) The State's blocking locus B(a) shifts upwards at high levels of religiosity  $(b > \overline{b})$  and downward at low levels of b  $(b < \underline{b})$ . Blocking is most costly to the rich as they must forego more income, but it can also prevent a shift of power to the SP at t+1. When the RR become richer, the first effect dominates at high levels of b, as even with eroded beliefs the RP will not switch allegiance (Region 1). The second effect prevails when religiosity is intermediate, as power is now at stake if beliefs come to be eroded (Region 2). **Proposition 9** In the "American" regime, corresponding to intermediate values of b/a, greater income inequality leads to more blocking of "threatening" scientific findings, and to (weakly) greater doctrinal rigidity (less adaptation) of the religious sector. At high enough levels of religiosity, corresponding to "theocratic" regimes, it has the opposite ("Arab Spring") effects.

• Rising inequality and the Religious Right. While each potential coalition at t must envision all possible coalitions at t + 1 that its actions can empower or defeat, the main intuition for how greater inequality leads to the formation of an anti-redistribution and anti-science alliance in (the appropriate region of) the "American" regime is simple. At t + 1, if the RP's faith has eroded they will ally themselves with the SP and implement a high level of redistribution – clearly the worst possible outcome for the RR. If they remain sufficiently pious, on the other hand, they will support instead the RR's "compromise" policy of moderate taxes but religion-favoring spending (or laws), which then wins. Looking forward at t, the RR realize that in order to hold power at date t + 1 they must preserve the religiosity of the RP, which may require blocking certain economically valuable innovations. When the stakes of who will control taxes at t + 1 are high enough –i.e., when there is a lot of inequality– this concern dominates over the fact that rich agents benefit most from productivity gains. Consequently, the RR strategically give priority to religion over science, and in so doing they have the support of the RP, who are always those with the greatest incentive to block. The dynamic outcome is that the RR gain power at date t, and thanks to blocking they keep it at date t + 1.

# 7 Concluding Comments

Several extensions of our framework can be envisioned. Besides being a source utility for some agents, religiosity could also have a direct effect on growth, e.g. by promoting greater trust and trustworthiness among individuals (up to the point where it may become a source of civil strife), or by legitimizing the authority of the ruler and state, thereby reducing agency problems. The key tradeoff with allowing belief-eroding ideas to diffuse would then remain, and a hill-shaped relationship between religiosity and growth would likely emerge. Interstate conflict offers another interesting direction for research: an intensely religious population and strong state-church links are valuable assets in the short to medium run (increasing people's willingness to fight and die for the cause), but in the long run the associated drag on scientific knowledge and technological innovation leads to military backwardness –as was the case for the Ottoman Empire.

The leading examples of "forbidden fruits" discussed in the paper involved the hard sciences on the one hand, religion *stricto sensu* (belief in gods and spirits, creation, afterlife, etc.) on the other. It should be clear from the model, however, that both concepts should be taken in a much more general sense. Two concrete cases perhaps best demonstrate this point.

The first is that of *Lysenkoism* in the Soviet Union between 1935 and 1964. During three decades, Inquisition-like methods (forced denunciations, imprisonments, executions) were used to repress "bourgeois" scientific knowledge and methodology in evolutionary biology and agronomy, with adverse spillovers onto many other areas. Meanwhile, the Stalinist regime also promoted and enforced a pseudoscience which it saw as more compatible with its dogma of Man's and society's malleability to rapid social change.

The second case is modern contraception, a very applied innovation though directly derived from fundamental advances in human biology. Here again we find the four key characteristics of BR innovations in our model: (i) a large positive impact on long-term productivity, by allowing greater participation of women in the labor force and increasing their return to human capital investment; (ii) a conflict with several of the world's major religious doctrines and their teachings about the divinely ordered role of women, purpose of sexuality and sacrality of the human body; (iii) as a result, its condemnation by religious authorities and initial proscription by the state; (iv) over time (and not in all places), as society becomes more secular or/and religious doctrine is "modernized", the innovation is allowed to diffuse, affecting both productivity and mentalities.

Other examples could be drawn from medicine or the social sciences. As much as individual discoveries and ideas, it is to a large extent *the scientific method* itself, with its emphasis on systematic *doubt*, contradictory *debate* and empirical *falsifiability*, that inevitably runs afoul of preestablished dogmas. The model could thus also be used to study the interactions between many types of new ideas (scientific, social, political) and other vested beliefs such as cultural, corporate or ideological ones.

On the empirical side, the robust inverse relationship between religiosity and innovation uncovered by our simple analysis, across both countries and US states, deserves further investigation. One obvious but challenging direction is to find plausible instruments or natural experiments to assess causality –potentially in both directions, as emphasized in the model. A complementary one is individual-level analysis. In Bénabou et al. (2014) we use again the World Values Survey to relate eleven indicators of personal *openness to innovation*, broadly defined (e.g., attitudes toward science and technology, new versus old ideas, general change, risk-taking, agency versus fate, imagination and independence in children) and five different measures of religiosity, covering both beliefs and attendance. A clear and robust negative relationship emerges in nearly all cases.

# Appendix A: Religious Conformity of Societal Laws

We extend here our framework to the case where the policies that religious agents value are not fiscal ones (subsidies, tax exemptions) but the conformity of society's laws to religious precepts and proscriptions. Let  $\tilde{\tau} \leq 1$  measure how strictly these are enforced, resulting in an income loss of  $\tilde{\tau}\theta$  for any individual with productivity  $\theta$  (per unit of contemporary TFP). These losses may reflect the reduced time and talent available for production, the costs of unplanned pregnancies, the resources consumed by rituals or spent on circumventing the restrictions (black market, bribes, trips abroad, etc.), or all of the above. For religious agents and the Church, these societal strictures also represent a public good which they value at bG, where G is now equal to  $G = \tilde{R}(\tilde{\tau})$  and the technology  $\tilde{R}$  for producing it has the following properties.

Assumption 9 The function  $\tilde{R}$  is  $C^3$ , strictly increasing and strictly concave, with  $\tilde{R}(0) = 0$ ,  $\tilde{R}'(0) = 1$  and  $\tilde{R}'(1) > 0$ . Furthermore,  $\tilde{R}'''(\tilde{\tau}) \leq 0$  for all  $\tilde{\tau} \in [0, 1]$ .

These properties are very similar to those of the tax revenue function  $R(\tau)$ , except that the latter is maximized at  $\hat{\tau} < 1$  whereas  $\tilde{R}(\tilde{\tau})$  is maximized above 1. The only fiscal public good provided by the government during agents' old age is now T, and the budget constraint (2) is replaced by  $T = (1 - \tilde{\tau})R(\tau)$ . The preferred policy of an agent with relative productivity  $\theta$  and religious type  $\beta \in \{0, 1\}$  is consequently given by

$$\max_{\tau,\tilde{\tau}} \left\{ (1-\tilde{\tau}) \left[ (1-\tau)\theta + \nu R(\tau) \right] + \beta b \tilde{R}(\tilde{\tau}) \right\}.$$
(A.1)

Clearly, secular agents always want  $\tilde{\tau} = 0$  and their fiscal preferences are unchanged. Religious agents are examined below.

### A.1 Economy without income differences

• Second-period policy outcome. The unique distinction is between secular and religious agents so the latter, being in the majority, maximize (A.1) with  $\theta = \beta = 1$ , leading to:

$$\tau^*(\nu) = (R')^{-1}(1/\nu), \tag{A.2}$$

$$\tilde{\tau}^{*}(b) = \begin{cases} 0 & \text{for} \quad b < \tilde{\nu} \\ (\tilde{R}')^{-1} (\tilde{\nu}/b) & \text{for} \quad \tilde{\nu} \le b \le 1/\tilde{R}' (1) \\ 1 & \text{for} \quad 1/\tilde{R}' (1) < b, \end{cases}$$
(A.3)

where we define

$$\tilde{\nu} \equiv 1 - \tau^*(\nu) + \nu R(\tau^*(\nu)).$$
 (A.4)

There are three differences with respect to the baseline model. First, G is now provided for all

 $b \ge \tilde{\nu}$  rather than for  $b \ge \nu$ . Second, T is always provided (funded by the same tax rate  $\tau^*(\nu)$  as before), whereas before it was equal to zero for  $b < \nu$ . Third, agents' lower incomes due to the religious restrictions  $\tilde{\tau} > 0$  imposed when  $b \ge \tilde{\nu}$  reduce the tax base, so that for any given value of  $\tau$ , T is also lower. Proposition 1 thus becomes:

#### **Proposition 10** The fiscal and legal policies implemented in the second period are:

(1) If  $b < \tilde{\nu}$ , then  $(\tau, \tilde{\tau}, T, G) = (\tau^*(\nu), 0, R(\tau^*(\nu)), 0); \tau^*(\nu))$ , so that  $\tau$  and T increase in  $\nu$ . (2) If  $b \ge \tilde{\nu}$ , then  $(\tau, \tilde{\tau}, T, G) = (\tau^*(\nu), \tilde{\tau}^*(b), (1 - \tilde{\tau}^*(b))R(\tau^*(\nu)), \tilde{R}(\tilde{\tau}^*(b)))$ , so that so that  $\tilde{\tau}$  and G increase in b.

For any b and  $\nu$ , we denote again the second-period equilibrium level of G as

$$G(b,\nu) \equiv \begin{cases} 0 & \text{if } b < \tilde{\nu} \\ \tilde{R}\left(\tilde{\tau}^*(b)\right) & \text{if } b \ge \tilde{\nu}. \end{cases}$$
(A.5)

• Doctrinal repair. With similar substitutions, the analysis is unchanged from that of Section 5.2. Indeed, the value of repairing,  $\tilde{\pi}(b,\nu)$ , has the same single-peaked shape as  $\pi(b,\nu)$ , due to the fact that  $\tilde{R}$  has similar properties to those of R (see Lemma 10 in online Appendix C.2.3). The analogue to Assumption 2 is obtained similarly:

Assumption 10  $\delta \tilde{R}(1) < \eta/q < \tilde{R} \left( \tilde{\tau}^* \left( \tilde{\nu} / (1 - \delta) \right) \right) - (1 - \delta) \tilde{R} \left( \tilde{\tau}^* \left( \tilde{\nu} \right) \right).$ 

We thus obtain a parallel to Proposition 2, with  $\nu$  simply replaced by  $\tilde{\nu}$  in (9).

• Science policy. The analysis in Section 5.3 is also essentially unchanged: the blocking loci remain  $R^{-1}(\varphi(a)) \leq \Delta^1(b)$  in Region 1  $(b > \overline{b} > \widetilde{\nu}/(1-\delta))$ , and  $R^{-1}(\varphi(a)) \leq \Delta^2(b)$  in Region 2  $(\widetilde{\nu} \leq b < \underline{b})$ , but now with

$$\Delta^{1}(b) = \lambda p_{R} \left\{ [1 - \tilde{\tau}^{*}(b)]\tilde{\nu} + b\tilde{R}(\tilde{\tau}^{*}(b)) - (1 + \gamma) \left[ (1 - \tilde{\tau}^{*}(b'))\tilde{\nu} + b'\tilde{R}(\tilde{\tau}^{*}(b')) \right] \right\} (A.6)$$
  

$$\Delta^{2}(b) = \lambda p_{R} \left\{ [1 - \tilde{\tau}^{*}(b)]\tilde{\nu} + b\tilde{R}(\tilde{\tau}^{*}(b)) - (1 + \gamma)\tilde{\nu} \right\}.$$
(A.7)

Both functions are again increasing wherever they are non-negative (see online Appendix C.2.3), therefore Propositions 3-4 still apply.

### A.2 Economy with unequal incomes

### A.2.1 Preferred societal and fiscal policies

As observed earlier, the fiscal preferences of secular agents remain unchanged. For the religious poor, maximizing (A.1) yields  $\tau = \tau_L(\nu/\theta_L)$  as in the original specification, while  $\tilde{\tau} = \tilde{\tau}_L(b) \equiv \tilde{\tau}^*(b/\tilde{\theta}_L)$ , where  $\tilde{\tau}^*(\cdot)$  is given by (A.2) and we define

$$\hat{\theta}_L \equiv [1 - \tau_L(\nu)]\theta_L + \nu R(\tau_L(\nu)). \tag{A.8}$$

The problem for the religious rich is similar, except that  $\tau_H(\nu) \equiv 0$ , hence  $\theta_H \equiv \theta_H$  and  $\tilde{\tau}_H(b) = \tilde{\tau}^*(b/\theta_H)$ . The reason why  $\tilde{\theta}_L$  exceeds  $\theta_L$ , and increases in  $\nu$ , is that the *RP* face an additional tradeoff: the tax-base losses generated by religious restrictions imply that the same optimal tax rate  $\tau_L(\nu)$  yields a lower level of *T*, leading them to choose positive levels of *G* and  $\tilde{\tau}$  only when  $b \geq \tilde{\theta}_L > \theta_L$ . For further reference, let us also define

$$\check{b}_j \equiv \tilde{\theta}_j / \tilde{R}'(1), \text{ for } j = L, H.$$
 (A.9)

Thus  $\tilde{\tau}_j(b) = 0$  for  $b \leq \tilde{\theta}_j$ , solves  $b\tilde{R}'(\tilde{\tau}) = \tilde{\theta}_j$  for  $\tilde{\theta}_L < b \leq \check{b}_j$ , and  $\tilde{\tau}_j(b) = 1$  for  $b > \check{b}_j$ .

**Lemma 2** (1) The ideal policies of the SP and the SR are the same as in Proposition 1. (2) The ideal policy of the RR coincides with that of the SR (i.e., T = G = 0) for  $b < \theta_H$ , while for  $b \ge \theta_H$  it is  $(\tau, \tilde{\tau}, T, G) = (0, \tilde{\tau}_H(b), 0, \tilde{R}(\tilde{\tau}_H(b)))$ , where  $\tilde{\tau}_H(b) \equiv \tilde{\tau}^*(b/\theta_H) > 0$ . (3) The ideal policy of the RP is  $(\tau, \tilde{\tau}, T, G) = (\tau_L(\nu), \tilde{\tau}_L(b), (1 - \tilde{\tau}_L(b))R(\tau_L(\nu)), \tilde{R}(\tilde{\tau}_L(b)))$ . They always tax income at the same rate  $\tau_L(\nu)$  as the SP, but legislate the religious public good G only when  $b \ge \tilde{\theta}_L$ , setting  $\tau_L(b) \equiv \tilde{\tau}^*(b/\tilde{\theta}_L) > 0$ .

## A.2.2 Political coalitions at t+1

In the benchmark model, Lemma 1 showed the existence of a belief threshold  $b^*$  above which the religious poor abandoned their "class interests", siding with the religious rich rather than the secular poor. It also showed  $b^*(\nu; \theta_H, \theta_L)$  to be increasing in  $\nu$  and  $\theta_H$ , and decreasing in  $\theta_L$ . The very same intuition and results obtain here provided that  $\tilde{R}$  is everywhere less concave than R', or more generally has the following property.

# **Assumption 11** For any $s \leq 1$ , $\tilde{R}'(s) \geq R'(s)$ . Consequently, $\tau^*(x) \leq \tilde{\tau}^*(x)$ , for all x.

The (redefined)  $b^*(\nu)$  tells us how the RP rank the RR versus the SP, but a CPNE at date t + 1 involves more than that: all possible coalitions, deviating subcoalitions, etc., must be checked for deviation-proofness. In particular, since the RP now implement redistribution T > 0 even when they impose G > 0, the SP might prefer such a policy to that of the RR (who set a lower G, but T = 0). This, in turn, could lead to winning coalitions different from those of the baseline model, with the RP emerging as victor. To rule out this case and ensure that the political outcome remains unchanged, additional assumptions are required.

### Assumption 12

$$\frac{-\tilde{R}''(1)}{\tilde{R}'(1)} \le \min\left\{\frac{(1-\hat{\tau})\left(\theta_H - \theta_L\right)}{\theta_L + \nu R(\hat{\tau})}\frac{\tilde{R}'(1)}{\tilde{R}(1)}, \ \frac{\tilde{\theta}_L}{\theta_L}\left[-\tilde{R}''(0)\right]\right\}.$$

This is of the same nature as Assumption 8, in that it requires the presence of enough income inequality in society, as both terms on the right-hand side are easily seen to increase with  $\theta_H$  and decrease with  $\theta_L$ .

#### Assumption 13

$$\frac{R(1)}{\tilde{R}'(1)} < (1 - \tau_L(\nu)) + \frac{\nu R(\tau_L(\nu))}{\theta_H}$$

A smaller value of  $\tilde{R}(1)/\tilde{R}'(1)$  makes Assumptions 12 and 13 both more likely to hold.<sup>47</sup>

The unique CPNE outcome at date t + 1, paralleling that in Proposition 5, is then characterized below (see Online Appendix C for proofs).

**Proposition 11** Under Assumptions 11-12, and if  $\tilde{\tau}_L(b^*(\nu))$  is relatively high, the equilibrium societal and fiscal policy in the second period is unique and characterized by a religiosity threshold  $b^*(\nu; \theta_H, \theta_L) > \theta_H > \nu$ , or  $b^*(\nu)$  for short, such that:

(1) If  $b < b^*(\nu)$ , the religious poor back the secular poor, who thus come to power and implement their preferred policy,  $(\tau, \tilde{\tau}, T, G) = (\tau_L(\nu), 0, R(\tau_L(\nu)), 0)$ .

(2) If  $b \ge b^*(\nu)$ , the religious poor back the religious rich, who thus come to power and implement their preferred policy,  $(\tau, \tilde{\tau}, T, G) = (0, \tilde{\tau}^*_H(b), 0, \tilde{R}(\tilde{\tau}^*_H(b))).$ 

(3) The threshold  $b^*$  is strictly increasing in  $\nu$  and  $\theta_H$ , and strictly decreasing in  $\theta_L$ .

#### A.2.3 Church's Behavior, Blocking Equilibrium, and Comparative Statics

The remaining analysis is essentially unchanged from that of the benchmark model, since:

(i) The policy outcome at t+1 hinges in the same manner on whether the SP or the RR are in power, namely on b being below or above (the redefined)  $b^*(\nu; \theta_H, \theta_L)$ .

(ii) The SP and the RR's policies are the same as in the baseline, except that for the latter  $\tau_H(b)$  and  $R(\tau_H(b))$  are replaced by the similarly-behaved  $\tilde{\tau}_H^*(b)$  and  $\tilde{R}(\tilde{\tau}_H^*(b))$ .

(iii) The same is therefore true for the Church's repairing decision, with Assumption 6 becoming:

# Assumption 14 : $\delta \tilde{R}(1) < \eta/q < \tilde{R} (\tilde{\tau}_H(b^*(\nu)/(1-\delta))) - (1-\delta)\tilde{R} (\tilde{\tau}_H(b^*(\nu))).$

(iv) Continuing the backward induction, the four groups' preferences with respect to blocking (value functions and resulting coalition formation) are also unchanged, up to the same substitutions, resulting in the same monotonicities and comparative statics. ■

<sup>&</sup>lt;sup>47</sup>Since the right-hand side of Assumption 13 is bounded below by  $1 - \hat{\tau}$ , sufficient (and simpler) conditions for both assumptions to hold are that  $\frac{\tilde{R}(1)}{\tilde{R}'(1)} \leq 1 - \hat{\tau}$  and  $\frac{-\tilde{R}''(1)}{\tilde{R}'(1)} \leq \min\left\{\frac{\theta_H - \theta_L}{\theta_L + \nu R(\hat{\tau})}, \frac{\tilde{\theta}_L}{\theta_L} \left[-\tilde{R}''(0)\right]\right\}$ .

# Appendix B: Main Proofs

### **B.1** Proof of Proposition 2

**Lemma 3** The function  $\pi(b,\nu)$  equals 0 for  $b < \nu$ , then jumps up to  $\pi(\nu,\nu) = R(\tau^*(\nu))$ . It is continuous and strictly increasing on  $[\nu,\nu/(1-\delta))$ , then jumps down to  $\pi(\nu/(1-\delta),\nu) = R(\tau^*(\nu/(1-\delta))) - (1-\delta) R(\tau^*(\nu))$ . Finally, it is continuous and strictly decreasing on  $[\nu/(1-\delta),+\infty)$ , with  $\lim_{b\to+\infty} \pi(b,\nu) = \delta R(\hat{\tau}) > 0$ .

**Proof.** (1) For  $b < \nu$ ,  $G(b,\nu) = G((1-\delta)b,\nu) = 0$ , hence  $\pi(b,\nu) = 0$ . For  $\nu \le b < \nu/(1-\delta)$ , the religious switch to the provision of the secular public good when religiosity is eroded from b to  $b' \equiv (1-\delta)b$ . Therefore, over this range  $\pi(b,\nu) = R(\tau^*(b))$ , which is strictly increasing and continuous in b; at  $b = \nu$ , the function  $\pi(b,\nu)$  thus has an upward jump of  $R(\tau^*(\nu))$ .

(2) For  $\nu/(1-\delta) \leq b$ , the religious provide G even when b falls to  $(1-\delta)b$ , so

$$\pi(b,\nu) = R(\tau^*(b)) - (1-\delta) R(\tau^*((1-\delta)b)).$$
(B.1)

From the first-order condition  $bR'(\tau^*(b)) = 1$  follows that  $\tau^{*'}(b) = -1/[b^2 R''(\tau^*(b))] > 0$ , so

$$\frac{\partial \pi (b, \nu)}{\partial b} = R'(\tau^*(b))\tau^{*'}(b) - (1-\delta)^2 R'(\tau^*((1-\delta)b))\tau^{*'}((1-\delta)b) 
= \frac{1}{b^2} \left[ \frac{R'(\tau^*(b))}{-R''(\tau^*(b))} - \frac{R'(\tau^*(b'))}{-R''(\tau^*(b'))} \right].$$
(B.2)

This expression is negative if  $-R'(\tau)/R''(\tau)$  is decreasing (as  $\tau^*(b)$  is increasing), which is implied by Assumption 1. The function  $\pi(b,\nu)$  in (B.1) is therefore decreasing on  $[\nu/(1-\delta), +\infty)$ ; at  $b = \nu/(1-\delta)$  it has a downward jump of  $-(1-\delta)R(\tau^*(\nu))$ . As b tends to  $+\infty$ , finally, both  $\tau^*(b)$  and  $\tau^*((1-\delta)b)$  tend to  $\hat{\tau}$ , so by (B.1)  $\pi(b,\nu)$  tends to  $\delta R(\hat{\tau}) > 0$ .

Lemma 3 implies that, for all y in  $(\delta R(\hat{\tau}), \pi(\nu/(1-\delta), \nu))$ , the set of b's where  $\pi(b, \nu) \ge y$ is an interval  $[b^-(\nu; y), b^+(\nu; y)]$ , with  $\nu \le b^-(\nu; y) < \nu/(1-\delta) < b^+(\nu; y)$ . Given Assumption 2, setting  $\underline{b} \equiv b^-(\nu; \eta/q)$  and  $\overline{b} \equiv b^+(\nu; \eta/q)$  concludes.

# **B.2** Proof of No Blocking When Repairing, i.e. When $b \in [\underline{b}, \overline{b}]$

(1) When  $b \in [\nu/(1-\delta), \bar{b}]$ , the Church's attempts at doctrinal repairing following a *BR* innovation are successful with probability q, in which case b and G remain unchanged. With probability 1-q repairing fails and b drops to  $b' \ge \nu$ , so that the religious public good is still provided but at a lower level. The value of not blocking is therefore

$$V^{NB} = 1 + [1 - \lambda + \lambda (1 - p_R) (1 + \gamma) + \lambda p_R q (1 + \gamma)] V (b) + \lambda p_R (1 - q) (1 + \gamma) V (b'), \quad (B.3)$$

where V(b') is given by (10). Combining (B.3) and (11),  $V^{NB} < V^B$  takes the form:

$$R^{-1}(\varphi(a)) \le \lambda p_R \left\{ \left[ 1 - q \left( 1 + \gamma \right) \right] V(b) - (1 - q) \left( 1 + \gamma \right) V(b') \right\} \equiv \Delta^{3I}(b) \,. \tag{B.4}$$

(2) When  $b \in [\underline{b}, \nu/(1-\delta))$  and repair fails, religiosity falls to  $b' < \nu$ , so  $G_{t+1} = 0$  and the value of not blocking becomes

$$V^{NB} = 1 + [1 - \lambda + \lambda (1 - p_R) (1 + \gamma) + \lambda p_R q (1 + \gamma)] V (b) + \lambda p_R (1 - q) (1 + \gamma) V (\nu),$$
 (B.5)

which is equivalent to (B.3) with  $V(\nu)$  replacing V(b'). Hence, the blocking condition becomes

$$R^{-1}(\varphi(a)) \le \lambda p_R \{ [1 - q(1 + \gamma)] V(b) - (1 - q)(1 + \gamma) V(\nu) \} \equiv \Delta^{3II}(b).$$
(B.6)

**Lemma 4** There exists  $a q = q^* < 1/(1 + \gamma)$  such that, for any  $q > q^*$ , the religious majority prefers not to block  $(V^{NB} > V^B)$  for any  $(a, b) \in \mathbb{R}_+ \times [\underline{b}, \overline{b}]$ . Consequently, under Assumption 3, the State does not block in this region.

**Proof.** Consider (B.4) and note that  $\Delta^{3I}(b) < 0$  for all  $q \ge 1/(1+\gamma)$ . Moreover V(b) is increasing in b, so  $\partial \Delta^{3I}(b)/\partial q = -\lambda p_R(1+\gamma) [V(b) - V(b')] < 0$ . Hence, there exists a  $q_I^* < 1/(1+\gamma)$  such that  $\Delta^{3I}(b)$  has the sign of  $q_I^* - q$ . Similarly, (B.6) implies, for all  $b > \nu$ ,  $\partial \Delta^{3I}(b)/\partial q = -\lambda p_R(1+\gamma) [V(b) - V(\nu)] < 0$ , so there exists a  $q_{II}^* < 1/(1+\gamma)$  such that  $\Delta^{3II}(b)$  has the sign of  $q_{II}^* - q$ . Under Assumption 3,  $q > \max\{q_I^*, q_{II}^*\} \equiv q^*$ , so there is no blocking for  $b \in [\underline{b}, \overline{b}]$ .

# **B.3** Proof that the $\Delta^{i}(b)$ , i = 1, 2, Are Increasing in b

Differentiating (14) and using the envelope theorem (note that  $\Delta^{1}(b)$  is the difference between two maximized functions) yields

$$\frac{\partial \Delta^{1}(b)}{\partial b} = \lambda p_{R} \left[ R\left(\tau^{*}(b)\right) - (1+\gamma)\left(1-\delta\right) R\left(\tau^{*}(b')\right) \right].$$
(B.7)

Any blocking of *BR* innovations requires that  $\Delta^{1}(b) \geq 0$ , which by (14) takes the form

$$R(\tau^*(b)) - (1+\gamma)(1-\delta)R(\tau^*(b')) \ge (1/b)\left[(1+\gamma)(1-\tau^*(b')) - (1-\tau^*(b))\right].$$
(B.8)

Since  $\tau^*(b)$  is nondecreasing and  $b' \equiv (1 - \delta) b$ , the right-hand side of (B.8) is strictly positive. Therefore,  $\Delta^1(b) \ge 0$  implies that  $\partial \Delta^1(b) / \partial b > 0$  in (B.7). Similarly, from (17) we obtain  $\partial \Delta^2(b) / \partial b = \lambda p_R R(\tau^*(b))$ , which is always positive.

### **B.4** Proof of Proposition 5

We first establish the existence and properties of the religiosity threshold  $b^*(\nu, \theta_H, \theta_L)$  above which the *RP* prefer the ideal policy of the *RR* to that of the secular poor. We them use them to show the existence and uniqueness of the CPNE outcome.

### B.4.1 Preferred alliance of the religious poor

**Lemma 5** (1) For any  $\nu$  there exists a unique  $b^*(\nu; \theta_H, \theta_L) > \theta_H > \nu$ , or  $b^*(\nu)$  for short, such that the religious poor prefer the ideal policy of the secular poor (defined by  $\tau_L(\nu)$ ) to that of the religious rich (defined by  $\tau_H(b)$ ) if and only if  $b \leq b^*(\nu)$ .

- (2) The function  $b^*$  is strictly decreasing in  $\theta_L$  and strictly increasing in  $\theta_H$ .
- (3) The function  $b^*$  is strictly increasing in  $\nu$ .

**Proof.** (1) The utility of the religious poor under the ideal policy of the religious rich is

$$f(b) \equiv [1 - \tau_H(b)] \theta_L + bR(\tau_H(b)) \quad \text{for} \quad b \ge \theta_H, \quad f(b) \equiv \theta_L \quad \text{otherwise}, \tag{B.9}$$

whereas under that of the secular poor it equals

$$g(\nu) \equiv [1 - \tau_L(\nu)] \theta_L + \nu R(\tau_L(\nu)).$$
(B.10)

For  $b \leq \theta_H$ ,  $f(b) < g(\nu)$ . For  $b \geq \theta_H$ , f(b) is an increasing function, since

$$f'(b) = R(\tau_H(b)) + [bR'(\tau_H(b)) - \theta_L] \tau'_H(b) = R(\tau_H(b)) + [\theta_H - \theta_L] \tau'_H(b) > 0.$$

Finally, as b tends to  $+\infty$ ,  $\tau_H(b) = \tau^*(b/\theta_H)$  tends to  $\hat{\tau}$ , so f(b) tends to  $+\infty$ . This shows the existence of a unique indifference point,  $b^*(\nu) > \theta_H > \nu$ . Before studying its variations, we prove two simple properties linking the preferred tax rates of poor and rich agents.

**Lemma 6** For any  $\nu \in (\theta_L, \theta_H)$ , let  $\tilde{b}(\nu) \equiv \nu (\theta_H/\theta_L) > \theta_H$ . Then  $\tau_L(\nu) = \tau_H(\tilde{b}(\nu)) > \tau_H(b^*(\nu))$ .

**Proof.** The equality follows from  $\tau_L(\nu) = \tau^*(\nu/\theta_L)$  and  $\tau_H(b) = \tau^*(b/\theta_H)$  for  $b \ge \theta_H$ . The inequality then holds if  $\tilde{b}(\nu) > b^*(\nu)$  or, by monotonicity of f,  $f(\tilde{b}(\nu)) > f(b^*(\nu))$ . We have

$$f(\tilde{b}(\nu)) = [1 - \tau_H(\tilde{b}(\nu))]\theta_L + \tilde{b}(\nu)R(\tau_H(\tilde{b}(\nu))) = [1 - \tau_L(\nu)]\theta_L + \tilde{b}(\nu)R(\tau_L(\nu))$$
  
>  $[1 - \tau_L(\nu)]\theta_L + \nu R(\tau_L(\nu)) = g(\nu) \equiv f(b^*(\nu)),$ 

using the definition of  $b^*(\nu)$ , hence the result.

(2) For the comparative statics, we make the dependence of f and g on  $(\theta_L, \theta_H)$  explicit. Thus

$$\frac{\partial f\left(b;\theta_{L},\theta_{H}\right)}{\partial\theta_{L}} = 1 - \tau_{H}\left(b\right), 
\frac{\partial g\left(\nu;\theta_{L}\right)}{\partial\theta_{L}} = 1 - \tau_{L}\left(\nu\right) + \left[-\theta_{L} + \nu R'\left(\tau_{L}\left(\nu\right)\right)\right] \frac{\partial\tau_{L}\left(b\right)}{\partial\theta_{L}} = 1 - \tau_{L}\left(\nu\right),$$

by the first-order condition of the SP. Therefore,

$$\frac{\partial f\left(b;\theta_{L},\theta_{H}\right)}{\partial \theta_{L}} - \frac{\partial g\left(\nu;\theta_{L}\right)}{\partial \theta_{L}} = \tau_{L}\left(\nu\right) - \tau_{H}\left(b\right)$$

which is always positive at  $b = b^*$  since  $\tau_H(b^*(\nu)) < \tau_L(\nu)$ , by Lemma 6.(2) above. Since  $f(b) - g(\nu)$  is also increasing in b, its unique zero,  $b^*(\nu)$ , is therefore strictly decreasing in  $\theta_L$ . Similarly,  $\partial b^*/\partial \theta_H > 0$  follows from the fact that

$$\frac{\partial f\left(b;\theta_{L},\theta_{H}\right)}{\partial\theta_{H}} - \frac{\partial g\left(\nu;\theta_{L}\right)}{\partial\theta_{H}} = \left[-\theta_{L} + bR'\left(\tau_{H}\left(b\right)\right)\right] \frac{\partial\tau_{H}\left(b\right)}{\partial\theta_{H}} = \left(\theta_{H} - \theta_{L}\right) \frac{\partial\tau_{H}\left(b\right)}{\partial\theta_{H}} < 0,$$

where we used first-order condition  $bR'(\tau_H(b)) = \theta_H$ , which implies

$$\frac{\partial \tau_H(b)}{\partial \theta_H} = \frac{1}{bR''(\tau_H(b))} < 0 < \frac{\theta_H}{-b^2 R''(\tau_H(b))} = \tau'_H(b).$$
(B.11)

(3) Recall that  $b^*(\nu)$  is uniquely defined by the indifference condition

$$[1 - \tau_H (b^* (\nu))] \theta_L + b^* (\nu) R (\tau_H (b^* (\nu))) = [1 - \tau_L (\nu)] \theta_L + \nu R (\tau_L (\nu)).$$
(B.12)

Differentiating in  $\nu$  then using  $\nu R'(\tau_L(\nu)) = \theta$  and  $bR'(\tau_H(b)) = \theta_H$  yields

$$b^{*'}(\nu) = \frac{R(\tau_L(\nu))}{(\theta_H - \theta_L) \,\tau'_H(b^*(\nu)) + R(\tau_H(b^*(\nu)))},\tag{B.13}$$

From the second part of (B.11), it then follows that  $b^{*'}(\nu) > 0$ .

### B.4.2 Political equilibrium in the second period

Using the key properties of the different groups' preferences established in Lemma 5, we now prove the existence and uniqueness of a CPNE in the political subgame played at t + 1.

# A - Region $\nu < b < b^*(\nu)$

**Case 1:**  $\theta_H \leq b < b^*(\nu)$ . In this case, the optimal tax rate of the RR is  $\tau_H(b) > 0$ . This implies that the SP strictly prefer the SR to the RR, and the RP strictly prefer the RR to the SR. The Table B.1 displays the rankings of each group *i* over the ideal fiscal policies of

the four groups $j$ ; naturally, its own policy is always ranked first	the f	our g	groups	j;	naturally,	its	own	policy	is	always	ranked	first
--	-------	-------	--------	----	------------	-----	-----	--------	----	--------	--------	-------

	SP	RP	RR	SR
SP	1	4	3	2
RP	2	1	3	4
RR	x	y	1	z
SR	x'	4	y'	1

where (x, y, z) = (3, 4, 2) [subcase(a)], or (4,2,3) or (4,3,2) [subcase b]; (x', y') = (2, 3) or (3,2). Table B.1. Fiscal preferences of each group when  $\theta_H \le b < b^*(\nu)$ .

The first two rows are self-explanatory. In the third, subcase (a) occurs when the RR prefer the SP to the RP (they will then also prefer the SR to the SP), and subcase (b) when they prefer the RP to the SP; we then do not know a priori how the SR are ranked relative to the RP. The last row shows that the SR's least preferred policy is that of the RP and that they may rank that of the SP ahead of that of the RR, or vice versa.

We now show that the SP winning –implementing their preferred fiscal policy– in the second period of the political game (a generation's old age) is a CPNE outcome (Claim 1), and then that this equilibrium is unique (see Claims 2–4).

**Claim 1:** The SP winning at t + 1 is a CPNE outcome.

**Proof:** Consider the case where only the SP and the RR candidates enter, so that the strategy profile is (SP = E, RP = N, RR = E, SR = N) where E and N denote respectively the entry and non-entry of the candidate. The SP are the winner, as they get the support of the RP and the poor add up to a majority. This is clearly a Nash Equilibrium (NE), as no player has an incentive to deviate; we next show that there is no self-enforcing coalitional deviation.

Note first that any winning deviating coalition must contain the RP and that the SP must be their  $2^{nd}$  choice. The coalition (RP, RR) gets (2, x) when the SP wins. The only available vector that could Pareto-dominate (2, x) is (1, y), achieved in subcase (b) by (RP = E, RR = N), with the RP winning, since  $(x, y, z) \in \{(4, 2, 3), (4, 3, 2)\}$ . This coalition is not self-enforcing, however. If the RR stays in, no one gets a majority in the first round (where there are at least three candidates—SP, RP and RR). By (24), the SP (and eventually the SR) drop out, and the RR win against the RP in the second round; hence it is optimal for the RR to deviate by playing E rather than N. The only possible coalitional deviation is thus not self-enforcing, so the NE with the SP winning is coalition-proof.

Claim 2: The RR winning at t + 1 cannot be a CPNE outcome.

**Proof:** Assume that there is a NE with the RR winning, and consider the deviating coalition (SP = E, RP = N). The SP win with the support of the RP and are better off, since (1, 2)

< (3,3); see Table B.1. The deviation is also self-enforcing. Indeed, if the RP deviate and stay in, there are at least three candidates in the first round, none with an absolute majority. By (24), the SP (and then the SR) drop out, so that in the second round the RP lose to the RR, ending up with their  $3^{rd}$  rather than  $2^{nd}$  choice; it was therefore not optimal to deviate.

**Claim 3:** The RP winning at t + 1 cannot be a CPNE outcome.

**Proof:** Assume there is a NE with the RP winning. The deviation (SP = N, RR = E) brings the RR to power <sup>48</sup> and is profitable, as (3,1) < (4, y) since  $y \ge 2$ . This coalition is also self-enforcing. If the SP deviate and stay in, there will be at least three candidates in the first round. By (24), the RR and the RP will go to the second round, where the RR win anyway.

Claim 4: The SR winning at t + 1 cannot be a CPNE outcome.

**Proof:** We again show that if there is a NE with the SR winning, it cannot be coalition-proof. Subcase (a). The deviation (SP = E, RP = N) leads the SP to power (supported by the RP) and it is profitable, since (1, 2) < (2, 4). To establish that it is also self-enforcing, note in Table B.1 that, since y = 4, the RP are ranked last by every other group and consequently can never win, in either round. Therefore, it is not profitable for them to deviate and enter against the SP; conversely, it is not optimal for the SP to let them enter alone.

Subcase (b). A profitable deviation is (RP = N, RR = E), since it brings the RR to power and (3,1) < (4,z), as  $z \ge 2$ . The deviating coalition is also self-enforcing: if the RP deviate from it, the SP (and eventually the SR) drop out in round 1 by (24), and the RR win anyway against the RP in round 2.

**Case 2:**  $\nu < b < \theta_H$ . The preference structure, reported in Table B.2, differs from the previous one because the RR and the SR now have the same ideal policy (zero tax rate). This implies that the SP and the RP are both indifferent between RR and SR. Moreover, the SR will always rank the RR's policy  $2^{nd}$ , and vice-versa. It is easily verified that the analysis of Case 1 applies here as well (with now only subcase (a) relevant in Claim 4).

	SP	RP	RR	SR
SP	1	3	2	2
RP	2	1	3	3
RR	x	y	1	2
SR	3	4	2	1

where (x, y) = (3, 4) [subcase (a)], or (4, 3) [subcase (b)].

Table B.2. Fiscal preferences of each group when  $\nu < b < \theta_H$  .

<sup>&</sup>lt;sup>48</sup>When the SR do not enter, all groups but the RP support the RR, who win in round 1. When SR = E and the sum of RR and SP is less than 50%, the RR and the RP go to round 2, and the RR wins.

	SP	RP	RR	SR
SP	1	4	3	2
RP	3	1	2	4
RR	x	y	1	z
SR	x'	4	y'	1

**B** - Region  $b^*(\nu) < b$ . Table B.3 reports the preference structure for this case.

where (x, y, z) = (3, 4, 2) [subcase (a)], or (4, 2, 3) or (4, 3, 2) [subcase (b)]; (x', y') = (2, 3) or (3, 2). Table B.3. Fiscal preferences of each group when  $b^*(\nu) < b$ .

Claim 1: The RR winning at t+1 is the unique Nash equilibrium outcome.

**Proof:** We show that if the RR enter they always win, independently of all other groups' strategies; the result will immediately follow. Let the RR enter (either on or off the equilibrium path), and suppose first that RP stay out. They will then back the RR, whom they rank them second and who thus win in the first round. If the RP do enter, there are two possible subcases:

(a) If neither the SP nor the SR enter, both support the RR (whom they always prefer to the RP), who thus again win immediately.

(b) If either or both of these groups enter, no one has a majority in the first round. The RP and the RR, being the two largest contestants, make it to the second round, and here again win with the support of both the SP and the SR.

Claim 2: The RR winning at t + 1 is a (unique) CPNE outcome.

**Proof:** Let the RR enter alone: (SP = N, RP = N, RR = E, SR = N). By Claim 1 no group would gain from deviating, since the RR will win anyway. To show that it is coalition-proof, note that the minimal winning coalition is (SP, RP), which obtains (3, 2) when the RR win. As there is no policy vector that Pareto-dominates (3, 2), there is no profitable deviating coalition, hence the result. Uniqueness follows from Claim 1.

**C** - Locus  $b = b^*(\nu)$ . The only difference with the previous case is that the *RP* are now indifferent between *SP* and *RR*: the preference structure is still that of Table B.3, except that the second row is now (2 1 2 4). The preceding reasoning remains unchanged since, whenever the *RP* have a (first- or second-round) choice between *RR* and *SP*, it is enough that they split their vote equally to ensure the latter's victory: by Assumption 5, RR + RP/2 = r(1+n)/2 > 1/2. The *RR* winning is thus again the only NE and CPNE outcome.

**D** - Region  $b < \nu$ . The *SP* and *RP* have the same preferred policy, so either one entering, backed by the other, wins a majority. Moreover, the *RR* winning cannot be a CPNE outcome, as that same majority of *SP* plus *RP* could deviate (e.g., (RP = E, SP = N)) and win.

### B.5 Proofs for Church's Repair Policy with Income Heterogeneity

We first show that the set of b's where  $\pi(b,\nu) \ge y$  is an interval  $[b^{-}(\nu;y), b^{+}(\nu;y)]$ , then study its comparative statics with respect to inequality.

**Lemma 7** (1) The function  $\pi(b,\nu)$  equals 0 for  $b < b^*(\nu)$ , then jumps up to  $\pi(b^*(\nu),\nu) = R(\tau_H(b^*(\nu)))$ . It is continuous and strictly increasing on  $[b^*(\nu), b^*(\nu)/(1-\delta))$ , then jumps down to  $\pi(b^*(\nu)/(1-\delta),\nu) = R(\tau_H(b^*(\nu)/(1-\delta))) - (1-\delta)R(\tau_H(b^*(\nu)))$ . Finally, it is continuous and strictly decreasing on  $[b^*(\nu)/(1-\delta), +\infty)$ , with  $\lim_{b\to+\infty} \pi(b,\nu) = \delta R(\hat{\tau}) > 0$ .

**Proof.** The proof is the same as for Lemma 3, except that for  $b^*(\nu)/(1-\delta) \le b$ ,

$$\pi(b,\nu) = R(\tau_H(b)) - (1-\delta)R(\tau_H((1-\delta)b)) \equiv \rho(b;\theta_H),$$
(B.14)

$$\frac{\partial \rho(b;\theta_H)}{\partial b} = R'(\tau_H(b))\tau'_H(b) - (1-\delta)^2 R'(\tau_H((1-\delta)b))\tau'_H((1-\delta)b)$$
(B.15)

$$= \frac{\theta^{H}}{b^{2}} \left[ \frac{R'(\tau_{H}(b))}{-R''(\tau_{H}(b))} - \frac{R'(\tau_{H}(b'))}{-R''(\tau_{H}(b'))} \right],$$
(B.16)

now replace (B.1) and (B.15) respectively, with  $\tau'_H(b) = \theta_H / \left[ -b^2 R''(\tau_H(b)) \right] > 0.$ 

In what follows, we make explicit the dependence of  $\pi$  (via  $\tau_H(b)$  and  $b^*(\nu)$ ) on  $\theta_L$  and  $\theta_H$ .

**Lemma 8** (1) As  $\theta_L$  rises, the graph of  $\pi(b,\nu;\theta_L,\theta_H)$  shifts (weakly) to the left, so that  $b^-(\nu;y)$  and  $b^+(\nu;y)$  both (weakly) decrease.

(2) As  $\theta_H$  rises, the graph of  $\pi(b,\nu;\theta_L,\theta_H)$  shifts (weakly) to the right, so that  $b^-(\nu;y)$  and  $b^+(\nu;y)$  both (weakly) increase.

**Proof.** (1) (i) The function  $\pi(b,\nu;\theta_L,\theta_H)$  depends on  $\theta_L$  only trough the cutoffs  $b^*(\nu)$  and  $b^*(\nu)/(1-\delta)$  at which  $\pi(b)$  jumps, respectively from 0 up to  $(R \circ \tau_H)(b^*(\nu))$  and from  $(R \circ \tau_H)(b^*(\nu)/(1-\delta))$  down to  $(R \circ \tau_H)(b^*(\nu)) - (R \circ \tau_H)((1-\delta)b^*(\nu))$ ; note that these four values are independent of  $\theta_L$ . Consider now an increase in  $\theta_L$  to  $\hat{\theta}_L \in (\theta_L, \theta_H)$ ; by Lemma 5.(2), the two cutoffs  $b^*(\nu)$  and  $b^*(\nu)/(1-\delta)$  decrease, to values which we shall denote  $\hat{b}^*(\nu)$  and  $\hat{b}^*(\nu)/(1-\delta)$ , with

$$\hat{b}^*(\nu) < b^*(\nu) < \hat{b}^*(\nu) / (1-\delta) < b^*(\nu) / (1-\delta),$$

provided the change in  $\theta_L$  is not too large. Moreover, by the property just noted, the new function  $\hat{\pi}(b) \equiv \pi(b,\nu;\hat{\theta}_L,\theta_H)$  coincides with the old  $\pi(b) \equiv \pi(b,\nu;\theta_L,\theta_H)$  on  $[0,\hat{b}^*(\nu))$ , on  $[b^*(\nu),\hat{b}^*(\nu)/(1-\delta)]$  and on  $[b^*(\nu)/(1-\delta),+\infty)$ . They differ only on  $[\hat{b}^*(\nu),b^*(\nu))$ , where  $\hat{\pi}(b) = R(\tau_H(b)) > 0 = \pi(b)$  and on  $[\hat{b}^*(\nu)/(1-\delta),b^*(\nu)/(1-\delta))$ , where  $\hat{\pi}(b) = R(\tau_H(b)) - (1-\delta)R(\tau_H((1-\delta)b)) < R(\tau_H(b)) = \pi(b)$ .

(ii) Omitting the dependence on y to simplify the notation, let now  $b^{-}(\nu)$  and  $b^{+}(\nu)$  denote the two points where, by Property (1)(i) just shown, the graph of  $\pi(b)$  intersects the horizontal  $\pi = y$  (we shall denote  $b^{-}(\nu) = b^{*}(\nu)$  when  $\pi(b^{*}(\nu)) = R(\tau_{H}(b^{*}(\nu))) > y)$ . Let  $\hat{b}^{-}(\nu)$ and  $\hat{b}^{+}(\nu)$  similarly denote those intersections for the graph of  $\hat{\pi}$  (with  $\hat{b}^{-}(\nu) = \hat{b}^{*}(\nu)$  when  $\hat{\pi}(\hat{b}^{*}(\nu)) = R(\tau_{H}(\hat{b}^{*}(\nu))) > y)$ . By construction,  $b^{-}(\nu)$  lies in the range where  $\pi(b)$  is increasing (including the upward discontinuity), and by Property (1)(i) the graph of  $\hat{\pi}$  is above that of  $\pi$ in that range –strictly when  $b \in [\hat{b}^{*}(\nu), b^{*}(\nu))$ . This implies that  $\hat{b}^{-}(\nu)$  must lie to the left of  $b^{-}(\nu)$ . Similarly,  $\hat{b}^{+}(\nu)$  lies in the range where  $\hat{\pi}(b)$  is decreasing; by Property (1)(i), in that range the graph of  $\pi$  is either above that of  $\hat{\pi}$  (for all  $b \in [\hat{b}^{*}(\nu)/(1-\delta), b^{*}(\nu)/(1-\delta))$ ) or equal to it (for all  $b \ge b^{*}(\nu)/(1-\delta)$ ), so it must be that  $\hat{b}^{+}(\nu)$  lies to the left of  $b^{+}(\nu)$ .

(2) (i) To show that an increase in  $\theta_H$  shifts (weakly) the graph of  $\pi(\cdot, \nu; \theta_L, \theta_H)$  to the right, note the following three features of this function.

First, over the range  $[b^*(\nu), b^*(\nu)/(1-\delta))$ , the function  $\pi(b, \nu; \theta_L, \theta_H) = R(\tau_H(b))$  is strictly increasing and continuous in b and is strictly decreasing in  $\theta_H$ , as

$$\frac{\partial \pi \left( b, \nu; \theta_L, \theta_H \right)}{\partial \theta_H} = R' \left( \tau_H \left( b \right) \right) \frac{\partial \tau_H \left( b \right)}{\partial \theta_H} < 0,$$

given that  $\partial \tau_H(b) / \partial \theta_H < 0$ , by (B.11).

Second, over the range  $[b^*(\nu)/(1-\delta), +\infty)$ , the function  $\pi(b,\nu;\theta_L,\theta_H)$  is given by (B.14), which is decreasing and continuous in b and strictly increasing in  $\theta_H$ . Indeed,

$$\frac{\partial \rho\left(b;\theta_{H}\right)}{\partial \theta_{H}} = R'\left(\tau_{H}\left(b\right)\right)\frac{\partial \tau_{H}\left(b\right)}{\partial \theta_{H}} - (1-\delta)R'\left(\tau_{H}\left((1-\delta)b\right)\right)\frac{\partial \tau_{H}\left(b\right)}{\partial \theta_{H}}$$
$$= \frac{1}{b}\left[\frac{R'\left(\tau_{H}\left(b'\right)\right)}{-R''\left(\tau_{H}\left(b'\right)\right)} - \frac{R'\left(\tau_{H}\left(b\right)\right)}{-R''\left(\tau_{H}\left(b\right)\right)}\right],$$

where we have used (B.11) and  $b' \equiv (1 - \delta)b$ . This expression is positive, since  $\tau_H(b)$  is increasing in b and Assumption 1 ensures that  $-R'(\tau)/R''(\tau)$  is decreasing in  $\tau$ .

Third, by Lemma 5.(2), the two cutoffs  $b^*(\nu)$  and  $b^*(\nu)/(1-\delta)$  are increasing in  $\theta_H$ . Therefore, if we consider an increase in  $\theta_H$  to  $\hat{\theta}_H$ , the two cutoffs  $b^*(\nu)$  and  $b^*(\nu)/(1-\delta)$  increase to values which we shall denote  $\hat{b}^*(\nu)$  and  $\hat{b}^*(\nu)/(1-\delta)$ , with

$$b^*(\nu) < \hat{b}^*(\nu) < \frac{b^*(\nu)}{1-\delta} < \frac{\hat{b}^*(\nu)}{1-\delta},$$

provided the change in  $\theta_H$  is not too large. The above three properties of  $\pi(b, \nu; \theta_L, \theta_H)$  imply that an increase in  $\theta_H$  shifts the graph of this function (weakly) to the right.

Summarizing, the new function  $\hat{\pi}(b) \equiv \pi(b,\nu;\theta_L,\hat{\theta}_H)$  has the following shape. Over the range  $[0,b^*(\nu))$ , it equals zero and coincides with the old  $\pi(b) \equiv \pi(b,\nu;\theta_L,\theta_H)$ . Over the range  $[b^*(\nu),\hat{b}^*(\nu)), \pi(b) = R(\tau_H(b)) > 0 = \hat{\pi}(b)$ ; and over  $[\hat{b}^*(\nu),b^*(\nu)/(1-\delta)), \pi(b) = R(\tau_H(b)) > 0$ 

 $R(\hat{\tau}_{H}(b)) = \hat{\pi}(b), \text{ where } \hat{\tau}_{H}(b) \text{ denotes the optimal tax rate of the religious rich when their income is } \hat{\theta}_{H}.$  The function  $\hat{\pi}(b) = R(\hat{\tau}_{H}(b))$  is continuous and increasing over the range  $[b^{*}(\nu)/(1-\delta), \hat{b}^{*}(\nu)/(1-\delta)), \text{ while the function } \pi(b) = R(\tau_{H}(b)) - (1-\delta)R(\tau_{H}((1-\delta)b))$  is decreasing over this range and has a downward jump at  $b^{*}(\nu)/(1-\delta)$ . The function  $\hat{\pi}(b) = R(\hat{\tau}_{H}(b)) - (1-\delta)R(\hat{\tau}_{H}((1-\delta)b))$  has a downward discontinuity at  $\hat{b}^{*}(\nu)/(1-\delta)$ , and it is decreasing over the range  $[\hat{b}^{*}(\nu)/(1-\delta), +\infty)$  with  $\hat{\pi}(b) = R(\hat{\tau}_{H}(b)) - (1-\delta)R(\hat{\tau}_{H}((1-\delta)b)) > R(\tau_{H}(b)) - (1-\delta)R(\hat{\tau}_{H}((1-\delta)b)) = \pi(b).$ 

(ii) By construction,  $b^-(\nu)$  lies in the range where  $\pi(b)$  is increasing (including the upward discontinuity), i.e.  $b^-(\nu) \in [b^*(\nu), b^*(\nu)/(1-\delta))$ , and by Property (2)(i) above the graph of  $\hat{\pi}$  is below that of  $\pi$  in that range (strictly where  $\hat{b}^* > 0$ ). This implies that  $\hat{b}^-(\nu)$  must lie to the right of  $b^-(\nu)$ . Similarly,  $b^+(\nu)$  lies in the range where  $\pi(b)$  is decreasing, i.e.  $b^+(\nu) \in [b^*(\nu)/(1-\delta), +\infty)$ . By Property (i) above, on that range the graph of  $\hat{\pi}$  is either increasing or decreasing and above that  $\pi$ . It can thus never be that  $\hat{b}^+(\nu)$  lies in the range where  $\hat{\pi}$  is increasing but, eventually,  $\hat{b}^-(\nu)$  can be in this range. This means that  $\hat{b}^+(\nu)$  belongs to the range where  $\hat{\pi}$  is decreasing and above  $\pi$ , i.e.  $\hat{b}^+(\nu) \in [\hat{b}^*(\nu)/(1-\delta), +\infty)$ , which in turn implies that  $\hat{b}^+(\nu)$  lies to the right of  $b^+(\nu)$ .

### **B.6** Proof of Proposition 7

Given any values of the state variables at the start of date t + 1, the ensuing Church decision and political competition lead to the unique CPNE outcome described in Proposition 5. The intertemporal expected utilities for each type of agent that result under blocking and no blocking thus define the payoffs of the date-t political game, which we now show also has a unique CPNE outcome. Together with its unique continuation, it will constitute the unique PCPNE of generation t's two-period, three-stage game.

(1) We first show, in Lemma 9 below, that: (i) the RR are always the *pivotal group* at date t: they want to block (weakly) less than the RP, while neither the SP nor the SR ever want to; (ii) for  $q \ge 1/(1+\gamma)$ , even the RP prefer not to block in the repairing region,  $b \in [\underline{b}, \overline{b}]$ .

Recall that the RR block,  $V_{RR}^{NB} \leq V_{RR}^{B}$ , if and only if (31) and (33) exceed  $R^{-1}(\varphi(a))\theta_{H}$ , in Regions 1 and 2 respectively. We now derive more general conditions for all four types, then rank them. If all BR innovations are blocked, the RR will be in power at t+1, so the expected utility of any agent with income  $\theta \in [\theta_L, \theta_H]$  and religiousness  $\beta \in \{0, 1\}$  is

$$[1 - R^{-1}(\varphi(a))]\theta + [1 - \lambda + \lambda(1 - p_R)(1 + \gamma)] [(1 - \tau_H(b))\theta + \beta bR(\tau_H(b))].$$
(B.17)

Suppose now that BR innovations are not blocked, but that their damage to beliefs gets repaired with probability  $\tilde{q} \in [0, 1]$ . While the optimal strategy of the Church implies  $\tilde{q} =$   $\mathbf{1}_{\{b\in[\underline{b},\overline{b}]\}}\cdot q,$  for now we treat  $\tilde{q}$  as a parameter. There are two cases to consider.

**Case I:**  $\mathbf{b} \ge \mathbf{b}^*(\boldsymbol{\nu})/(1-\boldsymbol{\delta})$ . The *RR* will be in power at t+1 even repair fails, so the expected utility of agents in group( $\theta, \beta$ ) is now

$$\theta + [1 - \lambda + \lambda (1 - p_R(1 - \tilde{q})) (1 + \gamma)] [(1 - \tau_H (b)) \theta + \beta b R (\tau_H (b))] + \lambda p_R (1 - \tilde{q}) (1 + \gamma) [(1 - \tau_H (b')) \theta + \beta b' R (\tau_H (b'))], \qquad (B.18)$$

with  $b' \equiv (1 - \delta)b$ . The group of  $(\theta, \beta)$ -types therefore wants to block if and only if

$$R^{-1}(\varphi(a))\theta \leq \lambda p_R\{[1 - \tilde{q}(1 + \gamma)] [(1 - \tau_H(b))\theta + \beta bR(\tau_H(b))] - (1 - \tilde{q})(1 + \gamma) [(1 - \tau_H(b'))\theta + \beta b'R(\tau_H(b'))]\} \equiv \Delta_I(b;\theta,\beta,\tilde{q}).$$
(B.19)

**Case II:**  $\mathbf{b} \in [\mathbf{b}^*(\boldsymbol{\nu}), \mathbf{b}^*(\boldsymbol{\nu})/(1-\boldsymbol{\delta}))$ . When repair fails, it is now the *SP* who come to power at t+1, implementing  $(T, G) = (R(\tau_L(\boldsymbol{\nu})), 0)$ . The expected utility of any group  $(\theta, \beta)$  is thus obtained by simply replacing  $\beta b'$  by  $\boldsymbol{\nu}$  and  $\tau_H(b')$  by  $\tau_L(\boldsymbol{\nu})$  in (B.19). Its utility under blocking is unchanged from (B.17), so the blocking condition is given by similar substitutions in (B.19):

$$R^{-1}(\varphi(a)\theta \leq \lambda p_R [1 - \tilde{q} (1 + \gamma)] (1 - \tau_H (b)) \theta + \beta bR (\tau_H (b)) - (1 - \tilde{q}) (1 + \gamma) [(1 - \tau_L (\nu)) \theta + \nu R (\tau_L (\nu))] \equiv \Delta_{II}(b, \nu; \theta, \beta, \tilde{q}).$$
(B.20)

**Lemma 9** Let  $b \ge b^*(\nu)$ . Then:

- 1. For all  $b \ge b^*(\nu)/(1-\delta)$  where  $\Delta_I(b;\theta,1,\tilde{q}) \ge 0$ , the function  $\Delta_I(b;\theta,1,\tilde{q})/\theta$  is strictly decreasing in  $\theta$ . Similarly, for all  $b < b^*(\nu)/(1-\delta)$  where  $\Delta_{II}(b;\theta,1,\tilde{q}) \ge 0$ ,  $\Delta_{II}(b,\nu;\theta,1,\tilde{q})/\theta$  is strictly decreasing in  $\theta$ . Therefore, whenever the RR want to block, so do the RP.
- 2. For all  $b \ge b^*(\nu)/(1-\delta)$ ,  $\Delta_I(b;\theta;0,\tilde{q}) < 0$ , while for all  $b < b^*(\nu)/(1-\delta)$ , Assumption 7 implies that  $\Delta_{II}(b,\nu;\theta_H;0,\tilde{q}) < 0$ . In both cases, no secular agent wants to block.
- 3. For all  $q \ge 1/(1+\gamma)$ ,  $\Delta_I(b;\theta,\beta,q) < 0$  and  $\Delta_{II}(b,\nu;\theta,\beta,q) < 0$ . Therefore, under Assumption 3, no group finds it optimal to block in the repairing region,  $b \in [\underline{b}, \overline{b}]$ .

**Proof.** The last claim is immediate. For the other two, note that  $\Delta_I(b;\theta;1,\tilde{q})/\lambda p_R$  is affine in  $\theta$ , of the form  $\beta b A_I + B_I \theta$ , where

$$A_{I} \equiv [1 - \tilde{q} (1 + \gamma)] R (\tau_{H} (b)) - (1 - \tilde{q}) (1 + \gamma) (1 - \delta) R (\tau_{H} (b')),$$
  

$$B_{I} \equiv [1 - \tilde{q} (1 + \gamma)] [1 - \tau_{H} (b)] - (1 - \tilde{q}) (1 + \gamma) [1 - \tau_{H} (b')] < 0,$$

since  $\tau_H$  is weakly increasing and  $\gamma > 0$ . By (B.19), a minimal condition for  $(\theta, \beta)$  types to want to block is  $\Delta_I \ge 0$ , which implies that  $\beta b A_I \ge -B_I \theta > 0$ . For  $\beta = 0$  (the secular) this cannot be, while for  $\beta = 1$  (the religious) this implies that  $\Delta_I/\theta = bA_I/\theta + B_I$  is decreasing in  $\theta$ . Similarly,  $\Delta_{II}/\lambda p_R$  is of the form  $A_{II}(\beta) + B_{II}\theta$ , where

$$A_{II}(\beta) \equiv \beta \cdot [1 - \tilde{q} (1 + \gamma)] bR (\tau_H (b)) - (1 - \tilde{q}) (1 + \gamma) \nu R (\tau_L (\nu)),$$
  

$$B_{II} \equiv [1 - \tilde{q} (1 + \gamma)] [1 - \tau_H (b)] - (1 - \tilde{q}) (1 + \gamma) [1 - \tau_L (\nu)] < 0.$$

Moreover,  $A_{II}(0) < [1 - \tilde{q}(1 + \gamma)][1 - \tau_H(b)] - (1 - \tilde{q})(1 + \gamma)(1 - \tau_L(\nu))]$  by (B.20) and  $b \ge b^*(\nu)$ ; the rest of the proof proceeds as in the other case.  $\parallel$ 

Having proved Lemma 9, we now show that the only CPNE outcome always involves implementing the preferred policy of RR.

(a) Consider first the case where they want to block. Then so do the RP, whereas the SP and SR never want to. At least one (or both) of RR or RP then finds optimal to enter: indeed, if only one of them does it is supported by the other and thus wins in the first round; if both do and it leads to anything else than their common preferred outcome, i.e., blocking, it is optimal for one of them to deviate and back the other. Thus, in any Nash equilibrium, blocking must occur. Furthermore, the profiles (SP = N, RP = N, RR = E, SR = N)(SP = N, RP = E, RR = N, SR = N) are both CPNE's (with the same outcome): for a deviation to be profitable it would need to result in a different outcome, and this can occur only if the RR or RP, or both, deviate(s); they could only lose, however, and so never will.

(b) Suppose now that the RR do not want to block. The RP is the only group that might want to. They will never win, however, as it would be optimal for at least one the other three groups to enter, beating the RP with the support of the other two. Thus, in any Nash equilibrium, blocking cannot occur. Finally, it is easy to verify that (SP = N, RP = E, RR = N, SR = N) is again a CPNE.

This concludes the proof of Part (1) of Proposition 7.

(2) In each Region k = 1, 2, the blocking boundary is defined by  $R^{-1}(\varphi(a)) \theta_H = \Delta_{RR}^k(b)$ , with the left-hand side increasing in a. We show in each case  $\partial \Delta_{RR}^k(b) / \partial b > 0$ , implying that  $B(a) \equiv (R \circ \Delta_{RR}^k)^{-1}(\varphi(a)) \theta_H$  is well-defined and increasing in a. Indeed, setting  $\beta = 1$  and  $\theta = \theta_H$  in (B.19) and (B.20), the envelope theorem implies that

$$\frac{1}{\lambda p_R} \cdot \frac{\partial \Delta_I}{\partial b} (b; \theta_H, 1, \tilde{q}) = [1 - \tilde{q} (1 + \gamma)] R (\tau_H (b))] - (1 - \tilde{q}) (1 + \gamma) (1 - \delta) R (\tau_H (b')) = A_I,$$
  
$$\frac{1}{\lambda p_R} \cdot \frac{\partial \Delta_{II}}{\partial b} (b, \nu; \theta_H, 1, \tilde{q}) = [1 - \tilde{q} (1 + \gamma)] R (\tau_H (b)) > 0,$$

with  $A_I > 0$  whenever  $\Delta_I \ge 0$ , as shown earlier. Setting  $\tilde{q} = 0$  proves the desired results.

### **B.7** Proof of Proposition 8

**Region 1:**  $\mathbf{b} > \bar{\mathbf{b}} > \mathbf{b}^*(\boldsymbol{\nu})/(1-\boldsymbol{\delta})$ . No repairing and no power reallocation.

The blocking condition is here  $\Delta_{RR}^{1}(b) - R^{-1}(\varphi(a))\theta_{H} \ge 0$ ; see (30). Differentiating the left-hand side with respect to  $\theta_{H}$  and using the envelope theorem yields

$$\frac{\partial \Delta_{RR}^{1}\left(b\right)}{\partial \theta_{H}} - R^{-1}\left(\varphi\left(a\right)\right) = \lambda p_{R}\left[1 - \tau_{H}\left(b\right) - (1 + \gamma)\left(1 - \tau_{H}\left(b'\right)\right)\right] - R^{-1}\left(\varphi\left(a\right)\right) < 0, \quad (B.21)$$

since  $\tau_H(b') < \tau_H(b)$ .

**Region 2.**  $\mathbf{b}^*(\nu) \leq \mathbf{b} < \mathbf{b}$ . No repairing, leading to a power reallocation.

The blocking condition is now  $\Delta_{RR}^2(b) - R^{-1}(\varphi(a)) \theta_H \ge 0$ ; see (32). A similar differentiation, using the first-order condition  $\nu R'(\tau_L(\nu)) = \theta_L$ , yields

$$\frac{\partial \Delta_{RR}^{2}(b)}{\partial \theta_{H}} - R^{-1}(\varphi(a))$$

$$= \lambda p_{R} \left\{ 1 - \tau_{H}(b) - (1 + \gamma) \left[ 1 - \tau_{L}(\nu) \right] + (1 + \gamma) \left( \theta_{H} - \theta_{L} \right) \frac{\partial \tau_{L}(\nu)}{\partial \theta_{H}} \right\} - R^{-1}(\varphi(a)).$$

Greater inequality thus leads to more blocking if

$$1 - \tau_H(b) - (1 + \gamma) \left(1 - \tau_L(\nu)\right) + (1 + \gamma) \left(\theta_H - \theta_L\right) \frac{\partial \tau_L(\nu)}{\partial \theta_H} > \frac{R^{-1}(\varphi(a))}{\lambda p_R}.$$
 (B.22)

Since  $\max\{\tau_H(b), \tau_L(\nu)\} < 1$ , a sufficient condition for (B.22) to hold is

$$\left(\theta_H - \theta_L\right) \frac{\partial \tau_L\left(\nu\right)}{\partial \theta_H} > 1 + \frac{R^{-1}\left(\varphi\left(a\right)\right)}{\lambda p_R\left(1 + \gamma\right)}.$$
(B.23)

Differentiating implicitly the first order condition  $\nu R'(\tau_L(\nu)) = \theta_L$  with respect to  $\theta_L$ , and taking into account that  $\partial \theta_L / \partial \theta_H = -n/(1-n)$ , we have

$$\frac{\partial \tau_L(\nu)}{\partial \theta_H} = \left(\frac{n}{1-n}\right) \frac{1}{\nu \left[-R''(\tau_L(\nu))\right]} > 0.$$
(B.24)

Substituting (B.24) into (B.23), the latter can be rewritten as

$$\theta_H > 1 + \frac{(1-n)^2}{n} \nu \left[ -R''(\tau_L(\nu)) \right] \left( 1 + \frac{R^{-1}(\varphi(a))}{\lambda p_R(1+\gamma)} \right).$$
(B.25)

Since  $R(\tau_L(\nu))$  is  $\mathcal{C}^3$  and  $R''(\tau_L(\nu))$  is nonincreasing (by Assumption 1,  $R''' \leq 0$ ),  $-R''(\tau_L(\nu))$  is positive, nondecreasing and bounded above by  $-R''(\hat{\tau})$ , while  $\varphi(a)$  has an upper bound at  $\bar{\varphi}$ . Therefore, condition (B.25) holds under Assumption 8. In this region, greater income inequality thus leads, ceteris paribus, to more blocking.

#### REFERENCES

Acemoglu, Daron, Simon Johnson and James A. Robinson (2005) "The Rise of Europe: Atlantic Trade, Institutional Change and Economic Growth," *American Economic Review*, 95(3), 546-579.

Acemoglu, Daron and James A. Robinson (2006) "Economic Backwardness in Political Perspective," *American Political Science Review* 100, 115-131.

Acemoglu, Daron and James A. Robinson (2008) "Persistence of Power, Elites and Institutions," *American Economic Review*, 98(1), 267-93.

Acemoglu, Daron, Davide Ticchi and Andrea Vindigni (2011) "Emergence and Persistence of Inefficient States," *Journal of the European Economic Association*, 9(2), 177-208.

Aghion, Philippe, Cahuc, Pierre and Yann Algan (2011) "Civil Society And The State: The Interplay Between Cooperation And Minimum Wage Regulation," *Journal of the European Economic Association*, 9(1), 3-42.

Alesina, Alberto and Marios Angeletos (2005) "Fairness and Redistribution," *American Economic Review*, 95(4), 960-80.

Alesina, Alberto, Reza Baqir and William Easterly (1999). "Public Goods and Ethnic Divisions," *Quarterly Journal of Economics*, 114(4), 1243-84.

Alesina, Alberto and Eliana La Ferrara (2005) "Preferences for Redistribution in the Land of Opportunities," *Journal of Public Economics*, 89(5-6), 897-931.

Alesina, Alberto and Paola Giuliano (2013) "Culture and Institutions," NBER Working Paper 19750, December.

Alexander, Amir (2014) Infinitesimal: How a Dangerous Mathematical Theory Shaped the Modern World. New York, NY: Scientific American / Farrar, Strauss and Giroux.

Barro, Robert J. and Jong-Wha Lee (2013) "A New Data Set of Educational Attainment in the World, 1950-2010," *Journal of Development Economics*, 104, 184-198.

Barro, Robert J. and Rachel M. McCleary (2003) "Religion and Economic Growth Across Countries," *American Sociological Review*, 68(5), 760-781.

Barro, Robert J. and Rachel M. McCleary (2005) "Which Countries Have State Religions?", *Quarterly Journal of Economics*, 120, 1331-1370.

Becker, Sascha O. and Ludger Woessmann (2009) Was Weber Wrong? A Human Capital Theory Of Protestant Economic History," *Quarterly Journal of Economics*, 128(4), 531-596.

Bellettini, Giorgio and Gianmarco I.P. Ottaviano, (2005) "Special Interests and Technological Change," *Review of Economic Studies*, 72, 43-56.

Bénabou, Roland (1996) "Inequality and Growth," *NBER Macroeconomics Annual*, B. Bernanke and J. Rotemberg eds., 11-74.

Bénabou, Roland (2000) "Unequal Societies: Income Distribution and the Social Contract," American Economic Review, 90(1), 96-129. Bénabou, Roland (2008) "Ideology," Journal of the European Economic Association, 6(2-3), 321-352.

Bénabou, Roland, Ticchi, Davide and Andrea Vindigni (2014) "Religion and Innovation," Princeton University mimeo, December. Forthcoming in *American Economic Review*, *Papers* and *Proceedings* (2015).

Bénabou, Roland and Jean Tirole (2006) "Belief in a Just World and Redistributive Politics," *Quarterly Journal of Economics*, 121(2), 699-746.

Bénabou, Roland and Jean Tirole (2011) "Identity, Morals and Taboos: Beliefs as Assets," *Quarterly Journal of Economics*, 126, (2011), 805-855.

Bernheim, B. Douglas, Bezalel Peleg, and Michael D. Whinston (1987) "Coalition-Proof Nash Equilibria I: Concepts," *Journal of Economic Theory*, 42(1), 1-12.

Besley, Timothy and Stephen Coate (1997) "An Economic Model of Representative Democracy," *Quarterly Journal of Economics*, 112(1), 85-11.

Bisin, Alberto and Thierry Verdier (2000) "Beyond the Melting Pot: Cultural Transmission, Marriage, and the Evolution of Ethnic and Religious Traits," *Quarterly Journal of Economics*, 115, 955-988.

Botticini, Maristella and Zvi Eckstein (2012) The Chosen Few: How Education Shaped Jewish History, 70-1492. Princeton, NJ: Princeton University Press.

Bridgman, Benjamin R., Igor D. Livshits and James C. MacGee (2007) "Vested Interests and Technology Adoption," *Journal of Monetary Economics*, 54, 649-666.

Bureau of Economic Analysis (2008). International Economic Accounts. (link).

Caselli, Francesco (1999) "Technological Revolutions," *American Economic Review*, 89(1), 78-102.

Cavalcanti, Tiago V., Stephen L. Parente and Rui Zhao (2007) "Religion in Macroeconomics: A Quantitative Analysis of Weber's Thesis," *Economic Theory, Symposium in Honor of Edward C. Prescott*, 32(1), 105-123.

Chaney, Eric (2008) "Tolerance, Religious Competition and the Rise and Fall of Muslim Science," mimeo, Harvard University. (link)

Chaney, Eric (2011) "Islam and Human Capital Formation: Evidence from Premodern Muslim Science," in *The Oxford Handbook of the Economics of Religion*, edited by Rachel M. McCleary, ch. 4, 81-92.

Chaney, Eric (2013) "Revolt on the Nile: Economic Shocks, Religion and Political Power," *Econometrica*, 81(5), 2033-2053.

Chari, V. V. and Hugo Hopenhayn (1991) "Vintage Human Capital, Growth, and the Diffusion of New Technology," *Journal of Political Economy*, 99(6), 1142-65.

Childress, Diana (2008) Johannes Gutenberg and the Printing Press, Minneapolis, MN: Twenty-First Century Books. Deming, David (2010) Science and Technology in World History: Early Christianity, the Rise of Islam and the Middle Ages: 2, Jefferson, NC: McFarland.

Diner, Dan (2009) Lost In The Sacred: Why the Muslim World Stood Still, Princeton, NJ: Princeton University Press.

Esteban, Joan, Levy, Gilat and Laura Mayoral (2014) "Liberty, Equality, Religiosity," LSE working paper, September.

Freeman, Charles (2005) The Closing of the Western Mind: The Rise of Faith and the Fall of Reason. New York, NY: Vintage.

Gelman, Andrew (2009) Red State, Blue State, Rich State, Poor State: Why Americans Vote the Way They Do, Princeton NJ: Princeton University Press.

Glaeser, Edward L. and Bruce I. Sacerdote (2008) "Education and Religion," *Journal of Human Capital*, 2(2), 188-215.

Goldstone, Jack A. (2000) "The Rise of the West-Or Not? A Revision to Socio-Economic History," *Sociological Theory*, 18(2), 175-194.

Gorodnichenko, Yuriy and Gerard Roland (2011) "Which Dimensions of Culture Matter for Long-Run Growth?" *American Economic Review*, 101(3), 492-98.

Grant, Edward (2004) Science And Religion, 400 B.C. To A.D. 1550: From Aristotle To Copernicus, Westport, CT: Greenwood Press.

Greif, Avner (1994) "Cultural Beliefs and the Organization of Society: A Historical and Theoretical Reflection on Collectivist and Individualist Societies," *Journal of Political Economy*, 102(5), 912-950.

Greif, Avner (2005) Institutions and the Path to the Modern Economy: Lessons from Medieval Trade, Cambridge: Cambridge University Press.

Guiso, Luigi, Sapienza, Paola and Luigi Zingales (2003) "People's Opium? Religion and Economic Attitudes," *Journal of Monetary Economics* 50(1), 225-282.

Guiso, Luigi, Sapienza, Paola and Luigi Zingales (2013) "Long-term Persistence," Einaudi Institute for Economics and Finance mimeo, July.

Gusdorf, Georges (1969) La Révolution Galiléenne, Paris: Payot.

Hameed, Salam (2008) "Bracing for Islamic Creationism," *Science*, December 12, 322(5908), 1637-1638.

Hoodboy, Pervez Amirali (2007) "Science and the Islamic World - The Quest for Rapprochement," *Physics Today*, 49-55.

Indiana Business Research Center, Kelley School of Business, Indiana University. *States in Profile.* (link)

Jacob, Margaret C. and Larry Stewart (2004) Practical Matter: Newton's Science in the Service of Industry and Empire, 1687-1851, Cambridge, MA: Harvard University Press.

Kertcher, Zack and Ainat N. Margalit (2005) "Challenges to Authority, Burden of Legitimisation: The Printing Press and the Internet," *International Journal of Communications Law & Policy*, 10, 1-30.

Koyré, Alexandre (1957) From the Closed World to the Infinite Universe, Baltimore, MD: The Johns Hopkins Press.

Krusell, Per and José-Víctor Ríos-Rull (1996) "Vested Interests in a Positive Theory of Stagnation and Growth," *Review of Economic Studies*, 63(2), 301-329.

Kuran, T. (2011) *The Long Divergence: How Islamic Law Held Back the Middle East.* Princeton, NJ: Princeton University Press.

Huber, John and Piero Stanig (2011) "Church-State Separation and Redistribution," *Journal of Public Economics*, 95 (7-8), 828-836.

Landes, David (1998) The Wealth and Poverty of Nations: Why Some are So Rich and Some So Poor. New York, NY: W.W. Norton.

Levy, Gilat and Ronny Razin (2012) "Religious Beliefs, Religious Participation, and Cooperation," *American Economic Journal: Microeconomics*, 2012, 4(3), 121-151.

Levy, Gilat and Ronny Razin (2014) "Rituals or Good Works: Social Signalling in Religious Organizations," *Journal of the European Economic Association*, 12(5), 1317-1360.

Luttmer, Erzo (2001) "Group Loyalty and the Taste for Redistribution," *Journal of Political Economy*, 109(3), 500-528.

Maddison, Angus (2007) Contours of the World Economy, 1-2030 AD. Essays in Macro-Economic History, Oxford, UK: Oxford University Press.

Lewis, B. (2003) What Went Wrong? The Clash Between Islam and Modernity in the Middle East. Oxford, UK: Oxford University Press.

McLennan III, James E. and Harold Dorn (2006) *Science and Technology in World History*, Baltimore PA: The Johns Hopkins University Press.

Merton, Robert K. (1938) "Science, Technology and Society in Seventeenth-Century England," *Osiris*, 4, 360-632.

Mokyr, Joel (1992) The Lever of Riches: Technological Creativity and Economic Progress, Oxford, UK: Oxford University Press.

Mokyr, Joel (1998) "The Political Economy of Technological Change: Resistance and Innovation in Economic history," in Maxine Bergand and Kristin Bruland eds., *Technological Revolutions in Europe*, Cheltenham: Edward Elgar Publishers, 39-64.

Mokyr, Joel (2004) The Gifts of Athena: Historical Origins of the Knowledge Economy, Princeton, NJ: Princeton University Press.

Mokyr, Joel (2012) "Culture, Institutions, and Modern Growth," Prepared for the Conference: Understanding Institutions and Development Economics: the Legacy and Work of Douglas C. North, St. Louis, Nov. 4-6, 2010. Mooney, Chris (2005) The Republican War on Science. Cambridge, MA: Perseus Books.

Norris, Pippa and Ronald Inglehart (2011) Sacred and Secular: Religion and Politics Worldwide. Cambridge Studies in Social Theory, Religion and Politics. Cambridge, UK: Cambridge University Press.

North, Douglass (1990) Institutions, Institutional Change and Economic Performance. Cambridge, UK: Cambridge University Press.

Osborne, Martin J. and Al. Slivinsky (1996) "A Model of Political Competition with Citizen-Candidates," *Quarterly Journal of Economics*, 111(1), 65-96.

Parente, Stephen L. and Edward C. Prescott (1999) "Monopoly Rights: A Barrier to Riches," *American Economic Review*, 89(5), 1216-1233.

Pew Research Center (2008) Pew Forum on Religion and Public Life, *Religion Landscape Survey*. (link)

Persson, Torsten and Guido Tabellini (2009) "Democratic Capital: The Nexus of Political and Economic Change," *American Economic Journal: Macroeconomics*, 1(2), 88-126.

Phillips, Kevin (2006) American Theocracy: The Perils and Politics of Radical Religion, Oil, and Borrowed Money in the 21st Century. New York, NY: Viking Press.

Piketty, Thomas (1995) "Social Mobility and Redistributive Politics," *Quarterly Journal of Economics*, 110(3), 551-584.

Restuccia, Diego (2004) "Barriers to Capital Accumulation and Aggregate Total Factor Productivity," *International Economic Review*, 45(1), 225-238.

Roemer, John (1998), "Why the Poor Do Not Expropriate the Rich in Democracies: An Old Argument in New Garb," *Journal of Public Economics*, 70, 399-426.

Ruse, Michael (2005) *The Evolution-Creation Struggle*, Cambridge, MA: Harvard University Press.

Saint-Paul, Gilles (2010) "Endogenous Indoctrination: Occupational Choices, the Evolution of Beliefs and the Political Economy of Reforms," *Economic Journal*, 120(544), 325-353.

Saleh, Mohammed (2012) "From Kuttabs to Schools: Educational Modernization, Religion, and Human Capital in Twentieth Century Egypt," TSE Working Paper, 12-366, September.

Sherkat, Darren (2011) "Religion and Scientific Literacy in the United States," *Social Science Quarterly*, 92(5), 1-17.

Sinding Bentzen, Janet (2014) "Acts of God: Religiosity and Natural Disasters," University of Copenhagen mimeo.

Scheve, Kenneth and David Stasavage (2006) "Religion and Preferences for Social Insurance," *Quarterly Journal of Political Science*, 1(3), 255-286.

Swatos, William H. Jr. and Kevin J. Christiano (1999) "Secularization Theory: The Course of a Concept," *Sociology of Religion*, 60(3), 209-228.

Tabellini, Guido (2008) "The Scope of Cooperation: Values and Incentives," *Quarterly Journal* of Economics, 123(3), 905-950.

Tabellini, Guido (2010) "Culture and Institutions: Economic Development in the Regions of Europe," *Journal of the European Economic Association*, 8(4), 677-716.

Ticchi, Davide, Thierry Verdier and Andrea Vindigni (2013) "Democracy, Dictatorship and the Cultural Transmission of Political Values," IZA Discussion Papers No. 7441, June.

Trevor-Roper, Hugh (1967) The Crisis of the Seventeenth Century, New York, NY: Harper & Row.

U.S. Patent And Trademark Office (2007). Patent Counts by Patent Type and by State and Country of Origin. (link)

Vander Hook, Sue (2010) Johannes Gutenberg: Printing Press Innovator. Minnesota, MN: ABDO Publishing Company.

Vidal-Robert, Jordi (2011) "An Economic Analysis of the Spanish Inquisition's Motivations and Consequences," mimeo, Boston University. (link)

Weber, Max [1905] (2002) The Protestant Ethic and the Spirit of Capitalism, Los Angeles, LA: Roxbury Company.

World Intellectual Policy Organization (WIPO): IP Statistics Data Center, *Total Patent Applications (Direct and PCT National-Phase Entries)*. (link)

Wuthnow, Robert (2011) *Red State Religion: Faith and Politics in America's Heartland*, Princeton, NJ: Princeton University Press.

Young, Cristobal (2009) "Religion and Economic Growth in Western Europe: 1500-2000," mimeo, Stanford University. (link)

# **Online Appendix C: Additional Proofs**

### C.1 Economy without income differences

The only result not proved in Appendix A concerns the behavior of the religious sector.

**Lemma 10** The function  $\pi(b,\nu)$  equals 0 for  $b < \tilde{\nu}$ , then jumps up to  $\pi(\tilde{\nu},\nu) = \tilde{R}(\tilde{\tau}^*(\tilde{\nu}))$ . It is continuous and increasing on  $[\tilde{\nu}, \tilde{\nu}/(1-\delta))$ , then jumps down to  $\pi(\tilde{\nu}/(1-\delta), \nu) = \tilde{R}(\tilde{\tau}^*(\tilde{\nu}/(1-\delta))) - (1-\delta)\tilde{R}(\tilde{\tau}^*(\tilde{\nu}))$ . Finally, it is continuous and strictly decreasing on  $[\tilde{\nu}/(1-\delta), +\infty)$ , with  $\lim_{b\to+\infty} \pi(b,\nu) = \delta\tilde{R}(1) > 0$ .

**Proof.** The proof is identical to that of Lemma 3, as  $\hat{R}$  has similar properties to those of R. Together with Assumption 10, this yields the optimal-repairing interval.

Let us now turn to the state's blocking loci. In Region 1, differentiating (A.6) and using the envelope theorem gives

$$\frac{\partial \Delta^{1}(b)}{\partial b} = \lambda p_{R} \left[ \tilde{R} \left( \tilde{\tau}^{*}(b) \right) - (1+\gamma) \left( 1-\delta \right) \tilde{R} \left( \tilde{\tau}^{*}(b') \right) \right].$$
(C.1)

Blocking *BR* innovations requires that  $\Delta^{1}(b) \geq 0$ , which by (A.6) takes the form

$$\tilde{R}\left(\tilde{\tau}^{*}\left(b\right)\right) - \left(1+\gamma\right)\left(1-\delta\right)\tilde{R}\left(\tilde{\tau}^{*}\left(b'\right)\right) \ge \left(\tilde{\nu}/b\right)\left[\left(1+\gamma\right)\left(1-\tilde{\tau}^{*}\left(b'\right)\right) - \left(1-\tilde{\tau}^{*}\left(b\right)\right)\right].$$
(C.2)

Since  $\tilde{\tau}^*(b)$  is nondecreasing and  $b' \equiv (1 - \delta) b$ , the right-hand side of (C.2) is strictly positive. Therefore,  $\Delta^1(b) \ge 0$  implies that  $\partial \Delta^1(b) / \partial b > 0$  in (C.1). Similarly, from (A.7) we obtain  $\partial \Delta^2(b) / \partial b = \lambda p_R \tilde{R}(\tilde{\tau}^*(b))$ , which is always positive. Finally, we omit the proof that there is no blocking when  $b \in [\underline{b}, \overline{b}]$  as it closely follows the one in Appendix B.2.

## C.2 Economy with Unequal Incomes

Once again, we solve the game backwards from t + 1.

#### C.2.1 Political preferences at t+1: proof of Proposition 11

Recall the definitions of  $\tilde{\tau}_L(b)$  and  $\tilde{\tau}_H(b)$  from Appendix A.2.1. The proofs establishing the existence and uniqueness of  $b^*(\nu)$  in Lemma 5 of Appendix B go through unchanged, by simply replacing everywhere  $\tau_H(b)$  and  $R(\tau_H(b))$  with  $\tilde{\tau}_H(b)$  and  $\tilde{R}(\tilde{\tau}_H(b))$ . In particular, the *RP*'s indifference condition (between *SP* and *RR*) defining  $b^*(\nu)$  is now

$$[1 - \tilde{\tau}_H(b^*(\nu))] \theta_L + b^*(\nu) \tilde{R}(\tilde{\tau}_H(b^*(\nu))) = [1 - \tau_L(\nu)] \theta_L + \nu R(\tau_L(\nu)).$$
(C.3)

For any  $b \geq \check{b}_H > \check{b}_L$  defined by (A.9), we have  $\tilde{\tau}_H(b) = \tilde{\tau}_L(b) = 1$ : the *RR* and *RP*'s ideal policies coincide ( $\tilde{\tau} = 1$ , making  $\tau$  irrelevant), so the *RP* must prefer the *RR* to the *SP*. By definition of  $b^*$  this means that  $b^*(\nu) < \check{b}_H$ , therefore

$$\forall b \le b^*(\nu), \ \tilde{\tau}_H(b) < 1 \text{ and } b\tilde{R}'(\tilde{\tau}_H(b)) = \theta_H.$$
(C.4)

The proofs for the comparative statics of  $b^*(\nu)$  with respect to  $\nu$  and  $\theta_H$  also remain unchanged. For monotonicity in  $\theta_L$ , however, under the benchmark specification we made use of the fact that  $\tau_L(\nu) > \tau_H(b^*(\nu))$ ; see Lemma 6 in Appendix B. In the present case, we show a similar inequality, which in turns makes the same proof of monotonicity go through.

**Lemma 11** Under Assumption 11,  $\tau_L(\nu) > \tilde{\tau}_H(b^*(\nu))$ .

**Proof.** Suppose, by contradiction, that  $\tau_L(\nu) \leq \tilde{\tau}_H(b^*(\nu))$ . Let us rewrite (C.3) as

$$\tilde{\tau}_{H}(b^{*}(\nu)) - \tau_{L}(\nu) = \frac{b^{*}(\nu)\tilde{R}(\tilde{\tau}_{H}(b^{*}(\nu)))}{\theta_{L}} - \frac{\nu R(\tau_{L}(\nu))}{\theta_{L}}$$

$$= \frac{b^{*}(\nu)}{\theta_{L}} \left[\tilde{R}(\tilde{\tau}_{H}(b^{*}(\nu))) - \tilde{R}(\tau_{L}(\nu))\right]$$

$$+ \frac{b^{*}(\nu)}{\theta_{L}} \left[\tilde{R}(\tau_{L}(\nu)) - R(\tau_{L}(\nu))\right] + \frac{b^{*}(\nu) - \nu}{\theta_{L}} R(\tau_{L}(\nu)). \quad (C.5)$$

Since  $R(0) = \hat{R}(0) = 0$  and  $\hat{R}'(x) \ge R'(x)$  for all x,  $\hat{R}$  lies everywhere above R. Together with  $b^*(\nu) > \nu$ , this implies that the last line in (C.5) is strictly positive. Turning to the second line, the Mean-Value Theorem implies that

$$\tilde{R}(\tilde{\tau}_H(b^*(\nu)) - \tilde{R}(\tau_L(\nu))) = [\tilde{\tau}_H(b^*(\nu)) - \tau_L(\nu)] \cdot \tilde{R}'(c),$$

for some  $c \in [\tau_L(\nu), \ \tilde{\tau}_H(b^*(\nu))]$ . We can then rewrite (C.5) as

$$\left[\tilde{\tau}_{H}(b^{*}(\nu)) - \tau_{L}(\nu)\right] \left[1 - \frac{b^{*}(\nu)}{\theta_{L}}\tilde{R}'(c)\right]$$
$$= \frac{b^{*}(\nu)}{\theta_{L}} \left[\tilde{R}(\tau_{L}(\nu)) - R(\tau_{L}(\nu))\right] + \frac{b^{*}(\nu) - \nu}{\theta_{L}}R(\tau_{L}(\nu)) > 0.$$
(C.6)

This clearly rules out  $\tilde{\tau}_H(b^*(\nu)) = \tau_L(\nu)$ , but also  $\tilde{\tau}_H(b^*(\nu)) > \tau_L(\nu)$ , which would imply  $b^*(\nu)\tilde{R}'(c) < \theta_L$ , hence  $b^*(\nu)\tilde{R}'(\tilde{\tau}_H(b^*(\nu))) < \theta_L$ , by concavity of  $\tilde{R}'$ . Recall, however, that by (C.4) we have  $b\tilde{R}'(\tilde{\tau}_H(b)) = \theta_L$ , implying a contradiction for  $b = b^*(\nu)$ .

### C.2.2 Coalition formation and CPNE at t+1

A - Region  $b < b^*(\nu)$ 

**Case 1:**  $b < \tilde{\theta}_L \equiv (1 - \tau_L(\nu))\theta_L + \nu R(\tau_L(\nu))$ . The *RP*'s ideal policy coincides with that of the *SP*, which is therefore always implemented.

**Case 2:**  $\theta_L \leq b < \theta_H$ . In this case the *RP* desire G > 0, but the *RR* do not. Table C.1 reports the corresponding preference structure.

	SP	RP	RR	SR
SP	1	y	x	x
RP	2	1	3	3
RR	3	4	1	2
SR	3	4	2	1

where (x, y) = (2, 3) [subcase (a)], or (3, 2) [subcase (b)].

Table C.1. Fiscal preferences of each group when  $(1 - \tau_L(\nu))\theta_L + \nu R(\tau_L(\nu)) \le b < \theta_H$ .

The RR have the same ideal policy as the SR (G = T = 0), so the SP and RP are indifferent between them (as in Region A, Case 2 of the baseline model, where  $\nu < b < \theta_H$ ; see Table B.2). The RR and SR prefer the SP to the RP, because both these groups redistribute income at the rate  $\tau_L(\nu)$  but latter also impose positive levels of G.

The *RP* rank the *SP* in 2<sup>nd</sup> place, by Lemma 5.(1) and the fact that  $b < b^*(\nu)$ . The *SP*, in turn, rank the *RP* as 2<sup>nd</sup> for values of *b* close to  $\theta_L$ , as the latter then impose only a low level of *G* (subcase (b)). As *b* increases (and eventually approaches  $\theta_H$ ), it is possible that the *SP* switch to preferring the ideal policy of the *SR* (and *RR*) to that the *RP*, because the losses generated by  $\tilde{\tau}_L(b)$  more than compensate their gains from redistribution. The *RP* will then be ranked last (subcase (a)).

In either subcase, the SP winning is the unique CPNE, as they are preferred to the RR by both the SP and the RP. Formally, subcase (a) in Table C.1 is identical to that in Table B.2; that the equilibrium is also unchanged in subcase (b) is immediate to verify.<sup>49</sup>

**Case 3:**  $\theta_H \leq b < b^*(\nu)$ . Table C.2 reports the preference structure for this case.

<sup>&</sup>lt;sup>49</sup> First note that the *RP* winning is not a CPNE. Indeed, assume that RP = E is a NE. A profitable deviation is (RR = N, SP = E) since it brings the *SP* to power and (3, 1) < (4, z) as  $z \in \{2, 3\}$ . The deviation is also self-enforcing: if the *RR* deviate and enter, they go to round 2 with the *RP* and lose. Similarly, it is immediate to show that the *SP* winning is a CPNE.

	SP	RP	RR	SR
SP	1	y	x	z
RP	2	1	3	4
RR	3	4	1	2
SR	x'	4	y'	1

where (x, y, z) = (3, 4, 2) or (4, 3, 2) [subcase (a)], or (4, 2, 3) [subcase (b)]; (x', y') = (2, 3) or (3, 2). Table C.2. Fiscal preferences of each group when  $\theta_H \leq b < b^*(\nu)$ .

This case differs from the previous one, since the RR now choose G > 0. The SP, however, may still prefer the RP to the SR because of the income redistribution which the former provide, but not the latter. In this case the SP rank the RR last, as they are a just as source of losses, by imposing G > 0 (subcase (b)). Alternatively, the SP may rank the SR as  $2^{nd}$ ; they could then prefer the RR to the RP, or vice versa (subcase (a)).<sup>50</sup> By definition of  $b^*(\nu)$ , the RP still continue to prefer the SP to the RR, and always rank the SR last. The preferences of the SR are the same as in Region A, Case 1 of the baseline framework (see Table B.1).

Consider, finally, the RR. A priori, they could now prefer (when b is high relative to  $\theta_H$ ) prefer the RP's policy to that of the SP, and this in turn may prevent the SP from winning. The reason is that, in this case, the SP may rank  $2^{nd}$  the RP's ideal policy (this was not the case in the baseline framework). And if both the SP and the RR rank the RP in second place, they will be the winner. The first part of Assumption 12 serves to rule out this scenario and ensure that the preferences of the RR remain the same as in subcase (a) of Table B.1. Indeed, the RR prefer the SP to the RP if:<sup>51</sup>

$$[1 - \tau_L(\nu)] \theta_H + \nu R(\tau_L(\nu)) > [1 - \tilde{\tau}_L(b)] [(1 - \tau_L(\nu))\theta_H + \nu R(\tau_L(\nu))] + b\tilde{R}(\tilde{\tau}_L(b)).$$

This expression simplifies to

$$\Gamma(b) \equiv -\tilde{\tau}_L(b) \left[ (1 - \tau_L(\nu))\theta_H + \nu R(\tau_L(\nu)) \right] + b\tilde{R}(\tilde{\tau}_L(b)) < 0.$$
(C.7)

This condition always holds for b equal or close to  $\theta_H$ , since in this case the RR's preferred societal policy is  $\tilde{\tau}_H(\theta_H) \approx 0$ , whereas the RP impose on them not only the same redistribution  $\tau_L(\nu)$  as the SP, but also a strictly positive  $\tilde{\tau}_L(B)$ . Hence, (C.7) is always satisfied if  $\partial\Gamma/\partial b \leq 0$ for all  $\theta_H \leq b < b^*(\nu)$ . Differentiating (C.7), we obtain

<sup>&</sup>lt;sup>50</sup>The religious component of the *RR*'s policy package imposes lower losses (a lower  $\tilde{\tau}$ ) on the *SP* than that of the *RP*. However, the *RP* provide some income redistribution that may compensate for such losses.

<sup>&</sup>lt;sup>51</sup>Both SP and RP tax and redistribute income at the same rate  $\tau_L(\nu)$ , but transfers T under the SP are higher, as there are no income losses from a positive  $\tilde{\tau}$ .

$$\frac{\partial \Gamma}{\partial b} = -\frac{\partial \tilde{\tau}_L(b)}{\partial b} \left[ (1 - \tau_L(\nu))\theta_H + \nu R(\tau_L(\nu)) \right] + b\tilde{R}'(\tilde{\tau}_L(b)) \frac{\partial \tilde{\tau}_L(b)}{\partial b} + \tilde{R}(\tilde{\tau}_L(b)).$$
(C.8)

• Interior solution for  $\tilde{\tau}_L(b)$ . Suppose first that  $b^*(\nu) \leq \check{b}_L$ , so that for all  $b \leq b^*(\nu)$ ,  $\tilde{\tau}_L(b)$  is defined by the first-order condition  $b\tilde{R}'(\tilde{\tau}_L(b)) = \tilde{\theta}_L$ . This also implies that  $\partial \tilde{\tau}_L(b)/\partial b = \tilde{\theta}_L/[-b^2\tilde{R}''(\tilde{\tau}_L(b))] > 0$ , therefore  $\partial \Gamma/\partial b \leq 0$  if and only if

$$\frac{(\tilde{\theta}_L)^2}{-b^2 \tilde{R}''(\tilde{\tau}_L(b))} + \tilde{R}(\tilde{\tau}_L(b)) \leq \frac{\tilde{\theta}_L}{-b^2 \tilde{R}''(\tilde{\tau}_L(b))} [\tilde{\theta}_L + (1 - \tau_L(\nu)) (\theta_H - \theta_L)] \iff -\frac{\tilde{R}''(\tilde{\tau}_L(b))}{[\tilde{R}'(\tilde{\tau}_L(b))]^2} \tilde{R}(\tilde{\tau}_L(b)) \leq \frac{(1 - \tau_L(\nu)) (\theta_H - \theta_L)}{(1 - \tau_L(\nu)) \theta_L + \nu R(\tau_L(\nu))}.$$
(C.9)

The left-hand-side is increasing in  $\tilde{\tau}_L(b)$ , and therefore reaches its maximum at  $-\tilde{R}''(1)\tilde{R}(1)/[\tilde{R}'(1)]^{2.52}$ On the right-hand side, the numerator is minimized when  $\tau_L(\nu) = \hat{\tau}$ , while the denominator is always less than  $\theta_L + \nu R(\hat{\tau})$ . Therefore, (C.9) will hold provided that

$$-\frac{R''(1)R(1)}{[\tilde{R}'(1)]^2} \le \frac{(1-\hat{\tau})(\theta_H - \theta_L)}{\theta_L + \nu R(\hat{\tau})}.$$

Rearranging terms, this is exactly the first part of Assumption 12. Thus  $\Gamma(b) < 0$ , meaning that the *RR* prefer the *SP* to the *RP*, holds for all  $b \leq \check{b}_L$ .

• Corner solution for  $\tilde{\tau}_L(b)$ . Suppose now that  $b^*(\nu) > \check{b}_L$  meaning that  $\tilde{\tau}_L(b) = 1$  for all  $b \in [\check{b}_L, b^*(\nu)]$ ; for  $\tilde{\tau}_H(b)$ , in contrast, we have (C.4). Over that range, (C.8) now yields  $\partial \Gamma / \partial b = \tilde{R}(1) > 0$ , so (C.7) will hold if it is satisfied at  $b = b^*(\nu)$ , i.e.

$$b^{*}(\nu)R(1) < (1 - \tau_{L}(\nu)) \theta_{H} + \nu R(\tau_{L}(\nu)).$$
(C.10)

Since  $\tilde{\tau}_L(b) = 1$ , it follows from  $b^*(\nu) < \check{b}_H$  and the definition of  $\check{b}_H \equiv \theta_H / \tilde{R}'(1)$  in (A.9) that  $b^*(\nu) < \theta_H / \tilde{R}'(1)$ . Therefore, a sufficient condition is

$$\frac{\tilde{R}(1)}{\tilde{R}'(1)} \le \frac{\left(1 - \tau_L\left(\nu\right)\right)\theta_H + \nu R(\tau_L\left(\nu\right))}{\theta_H},\tag{C.11}$$

which is Assumption 13. Thus  $\Gamma(b) < 0$  for  $b \in [b_L, b^*(\nu)]$  as well, and again the *RR* prefer the *SP* to the *RP*.

Clearly, the RR also always prefer the SR to the SP (who tax). The rest of the proof that the SP winning is the unique CPNE is then similar to that of the baseline model.

 $<sup>\</sup>overline{\int_{0}^{52} \text{Indeed, } S(x) \equiv -\tilde{R}''(x) \tilde{R}(x) / [\tilde{R}'(x)]^2} \text{ is increasing in } x \text{ (hence maximized at } x = 1\text{), since } S'(x) \left[\tilde{R}'(x)\right]^2 = -[\tilde{R}'''(x) \tilde{R}(x) + \tilde{R}''(x) \tilde{R}'(x)]\tilde{R}'(x) - [\tilde{R}''(x)]^2 \tilde{R}(x) > 0.$ 

### **B** - Region $b^*(\nu) < b$ .

The RP now prefer the RR to the SP. If the SP prefer the RR to the RP, the entire structure of preferences is the same as in the baseline's Table B.3, leading to the RR winning as the unique CPNE. The SP indeed prefer the RR's policy package to that of the RP if

$$[1 - \tilde{\tau}_{H}(b)]\theta_{L} > [1 - \tilde{\tau}_{L}(b)] [(1 - \tau_{L}(\nu))\theta_{L} + \nu R(\tau_{L}(\nu))] \equiv [1 - \tilde{\tau}_{L}(b)]\tilde{\theta}_{L}.$$
(C.12)

As b increases,  $\tilde{\tau}_L(b)$  and  $\tilde{\tau}_H(b)$  reach 1 at finite levels  $\check{b}_L$  and  $\check{b}_H$  defined in (A.9); since there is no income to left redistribute, the fiscal component of the RP's policy becomes irrelevant. When  $b \in [\check{b}_L, \check{b}_H)$ , the SP prefer the RR to the RP, and when  $b \geq \check{b}_H$  they are indifferent between them. We now need to check that (C.12) is satisfied for all  $b \in [b^*(\nu), \check{b}_L)$ , when this interval is nonempty. At  $b = b^*(\nu)$ , by definition,

$$[1 - \tau_L(\nu)] \theta_L + \nu R(\tau_L(\nu)) = [1 - \tilde{\tau}_H(b^*(\nu))] \theta_L + b^*(\nu) \tilde{R}(\tilde{\tau}_H(b^*(\nu))).$$
(C.13)

Substituting (C.13) into (C.12) evaluated at  $b^*(\nu)$ , the latter can be rewritten as

$$\tilde{\tau}_L(b^*(\nu))[1 - \tilde{\tau}_H(b^*(\nu))]\theta_L - [1 - \tilde{\tau}_L(b^*(\nu))]b^*(\nu)\tilde{R}(\tilde{\tau}_H(b^*(\nu))) > 0.$$
(C.14)

**Lemma 12** Condition (C.14) is satisfied when  $\tilde{\tau}_L(b^*(\nu))$  is high enough, namely

$$\tilde{\tau}_L(b^*(\nu)) > \frac{\Phi\theta_L + \nu R(\tau_L(\nu))}{[1 - \tau_L(\nu)]\,\theta_L + \nu R(\tau_L(\nu))},\tag{C.15}$$

where  $\Phi \equiv (\theta_H - \theta_L)^{-1} \left\{ \theta_H \left[ \tilde{R}(\tau_L(\nu)) - R(\tau_L(\nu)) \right] + (\theta_H - \nu) R(\tau_L(\nu)) \right\}.$ 

**Proof.** The proof proceeds in three steps.

Step 1. From the definition of  $b^*(\nu)$  in (C.13), we obtain

$$b^{*}(\nu) \tilde{R}(\tilde{\tau}_{H}(b^{*}(\nu))) = [\tilde{\tau}_{H}(b^{*}(\nu)) - \tau_{L}(\nu)] \theta_{L} + \nu R(\tau_{L}(\nu)).$$
(C.16)

Substituting (C.16) into equation (C.14) yields

$$0 < \tilde{\tau}_L(b^*(\nu)) \left[1 - \tilde{\tau}_H(b^*(\nu))\right] \theta_L - \left[1 - \tilde{\tau}_L(b^*(\nu))\right] \left\{ \left[\tilde{\tau}_H(b^*(\nu)) - \tau_L(\nu)\right] \theta_L + \nu R(\tau_L(\nu)) \right\}$$

or, after some simple manipulations,

$$\tilde{\tau}_L(b^*(\nu))\theta_L - \{ [\tilde{\tau}_H(b^*(\nu)) - \tau_L(\nu)] \theta_L + \nu R(\tau_L(\nu)) \} + \tilde{\tau}_L(b^*(\nu)) [-\tau_L(\nu)\theta_L + \nu R(\tau_L(\nu))] > 0.$$

Isolating the terms in  $\tilde{\tau}_L(b^*(\nu))$ , this is equivalent to

$$\tilde{\tau}_{L}(b^{*}(\nu)) \left\{ [1 - \tau_{L}(\nu)] \theta_{L} + \nu R(\tau_{L}(\nu)) \right\} > [\tilde{\tau}_{H}(b^{*}(\nu)) - \tau_{L}(\nu)] \theta_{L} + \nu R(\tau_{L}(\nu)).$$

Since the term in curly brackets is strictly positive, (C.14) becomes

$$\tilde{\tau}_L(b^*(\nu)) > \frac{\left[\tilde{\tau}_H(b^*(\nu)) - \tau_L(\nu)\right]\theta_L + \nu R(\tau_L(\nu))}{\left[1 - \tau_L(\nu)\right]\theta_L + \nu R(\tau_L(\nu))}.$$
(C.17)

Step 2. In the remaining part of the proof, we look for a lower bound on  $\tilde{\tau}_H(b^*(\nu)) - \tau_L(\nu)$  that does not depend on  $b^*(\nu)$ . Recalling the definition of  $b^*(\nu)$  as rewritten in (C.6), we have

$$\tilde{\tau}_{H}(b^{*}(\nu)) - \tau_{L}(\nu) = -\frac{\frac{b^{*}(\nu)}{\theta_{L}} \left[\tilde{R}(\tau_{L}(\nu)) - R(\tau_{L}(\nu))\right] + \frac{b^{*}(\nu) - \nu}{\theta_{L}} R(\tau_{L}(\nu))}{\frac{b^{*}(\nu)}{\theta_{L}} \tilde{R}'(c) - 1},$$

for some  $c \in (\tilde{\tau}_H(b^*(\nu)), \tau_L(\nu))$ . Since R' is decreasing, this implies

$$\tilde{\tau}_{H}(b^{*}(\nu)) - \tau_{L}(\nu) < -\frac{\frac{b^{*}(\nu)}{\theta_{L}} \left[\tilde{R}(\tau_{L}(\nu)) - R(\tau_{L}(\nu))\right] + \frac{b^{*}(\nu) - \nu}{\theta_{L}} R(\tau_{L}(\nu))}{\frac{b^{*}(\nu)}{\theta_{L}} \tilde{R}'(\tilde{\tau}_{H}(b^{*}(\nu))) - 1}.$$
(C.18)

Recalling next that  $b^*(\nu)\tilde{R}'(\tilde{\tau}_H(b^*(\nu))) \equiv \theta_H < b^*(\nu)$ , (C.18) in turn implies

$$\tilde{\tau}_{H}(b^{*}(\nu)) - \tau_{L}(\nu) < -\frac{\theta_{H}\left[\tilde{R}(\tau_{L}(\nu)) - R(\tau_{L}(\nu))\right] + (\theta_{H} - \nu)R(\tau_{L}(\nu))}{\theta_{H} - \theta_{L}} \equiv \Phi.$$
(C.19)

Step 3. Condition (C.17) provides an upper bound,  $\Phi$ , which does not depend on  $b^*(\nu)$ , for the term  $\tilde{\tau}_H(b^*(\nu)) - \tau_L(\nu)$ . Together with (C.17), this implies a fortiori:

$$\tilde{\tau}_L(b^*(\nu)) > \frac{\Phi\theta_L + \nu R(\tau_L(\nu))}{[1 - \tau_L(\nu)]\,\theta_L + \nu R(\tau_L(\nu))}$$

which is exactly (C.15). Finally, since the right-hand-side does not depend on  $b^*(\nu)$ , it provides a lower bound for  $\tilde{\tau}_L(b^*(\nu))$  above which (C.14) holds.

From here on we shall assume that  $\tilde{\tau}_L(b^*(\nu) \text{ satisfies (C.15)})$ , so that (C.12) holds at  $b = b^*(\nu)$ . To show that it also holds for  $b > b^*(\nu)$ , we rewrite it as

$$[1 - \tilde{\tau}_H(b)] \theta_L - [1 - \tilde{\tau}_L(b)] \tilde{\theta}_L > 0.$$
(C.20)

Under (C.14), a sufficient condition for (C.12) to hold for  $b > b^*(\nu)$  is that the left-hand side of (C.20) be nondecreasing in b. From the first order conditions of the RR's and RP's, we have

$$\frac{\partial \tilde{\tau}_H(b)}{\partial b} = -\frac{\dot{R}'(\tilde{\tau}_H(b))}{b\tilde{R}''(\tilde{\tau}_H(b))}, \quad \frac{\partial \tilde{\tau}_L(b)}{\partial b} = -\frac{\dot{R}'(\tilde{\tau}_L(b))}{b\tilde{R}''(\tilde{\tau}_L(b))}.$$

Using these expressions,  $[1 - \tilde{\tau}_H(b)] \theta_L - [1 - \tilde{\tau}_L(b)] \tilde{\theta}_L$  weakly increases in b if

$$\frac{\tilde{\theta}_L}{\theta_L} \ge \frac{\tilde{R}'(\tilde{\tau}_H(b))}{-\tilde{R}''(\tilde{\tau}_H(b))} \cdot \frac{-\tilde{R}''(\tilde{\tau}_L(b))}{\tilde{R}'(\tilde{\tau}_L(b))},\tag{C.21}$$

By Assumption 9, we have: (i)  $\tilde{R}'(\tilde{\tau}_H) < 1$ , since  $\tilde{R}'(0) = 1 \ge \tilde{R}'(x)$  for any x as  $\tilde{R}''(x) < 0$ ; (ii)  $-\tilde{R}''(\tilde{\tau}_L(b))/\tilde{R}'(\tilde{\tau}_L(b)) \le -\tilde{R}''(1)/\tilde{R}'(1)$ , since  $-\tilde{R}''(x)/\tilde{R}'(x)$  is increasing in x and  $\tilde{R}'(1) > 0$ ; (iii)  $-\tilde{R}''(\tilde{\tau}_H(b)) \ge -\tilde{R}''(0)$ , since  $\tilde{R}'''(x) \le 0$  and  $\tilde{R}''(x) < 0$ . These three facts imply that

$$\frac{1}{-\tilde{R}''(0)}\frac{-\dot{R}''(1)}{\tilde{R}'(1)} \ge \frac{\dot{R}'\left(\tilde{\tau}_{H}(b)\right)}{-\tilde{R}''\left(\tilde{\tau}_{H}(b)\right)}\frac{-\dot{R}''\left(\tilde{\tau}_{L}(b)\right)}{\tilde{R}'\left(\tilde{\tau}_{L}(b)\right)},$$

so that (C.21) is always satisfied under Assumption (12), the second part of which is  $\tilde{\theta}_L/\theta_L \geq \tilde{R}''(1)/[\tilde{R}''(0)\tilde{R}'(1)]$ . This completes the proof that (C.12) is satisfied for all  $b \in [b^*(\nu), \check{b}_L)$  and, therefore, that the *SP* prefer the ideal policy of the *RR* to that of the *RP* in this range.

Table C.3 reports the preference structure for this case.

	SP	RP	RR	SR
SP	1	4	3	2
RP	3	1	2	4
RR	x	y	1	z
SR	x'	4	y'	1

where (x, y, z) = (3, 4, 2) [subcase(a)], or (4, 2, 3) or (4, 3, 2) [subcase b]; (x', y') = (2, 3) or (3, 2).


Table C.3. Fiscal preferences of each group when  $b^*(\nu) < b$ .

It is the same as in the baseline's Table B.3, so the RR winning is the unique CPNE.

# C.2.3 Behavior of the Religious Sector and Science Policy

Replacing  $\tau_H(b)$  and  $R(\tau_H(b))$  by  $\tilde{\tau}_H^*(b)$  and  $\tilde{R}(\tilde{\tau}_H^*(b))$  in Lemma 7 and Assumption 6 (which then becomes Assumption 14), the same proofs lead to the same characterization and comparative statics of the Church's repairing policy.

As stated at the end of Appendix A, with these same substitutions the four groups' blocking preferences (value functions at t) inherit, from the later stages of the game, the same properties as in the core model, and therefore does the equilibrium coalition formation (PCPNE) and its comparative statics.



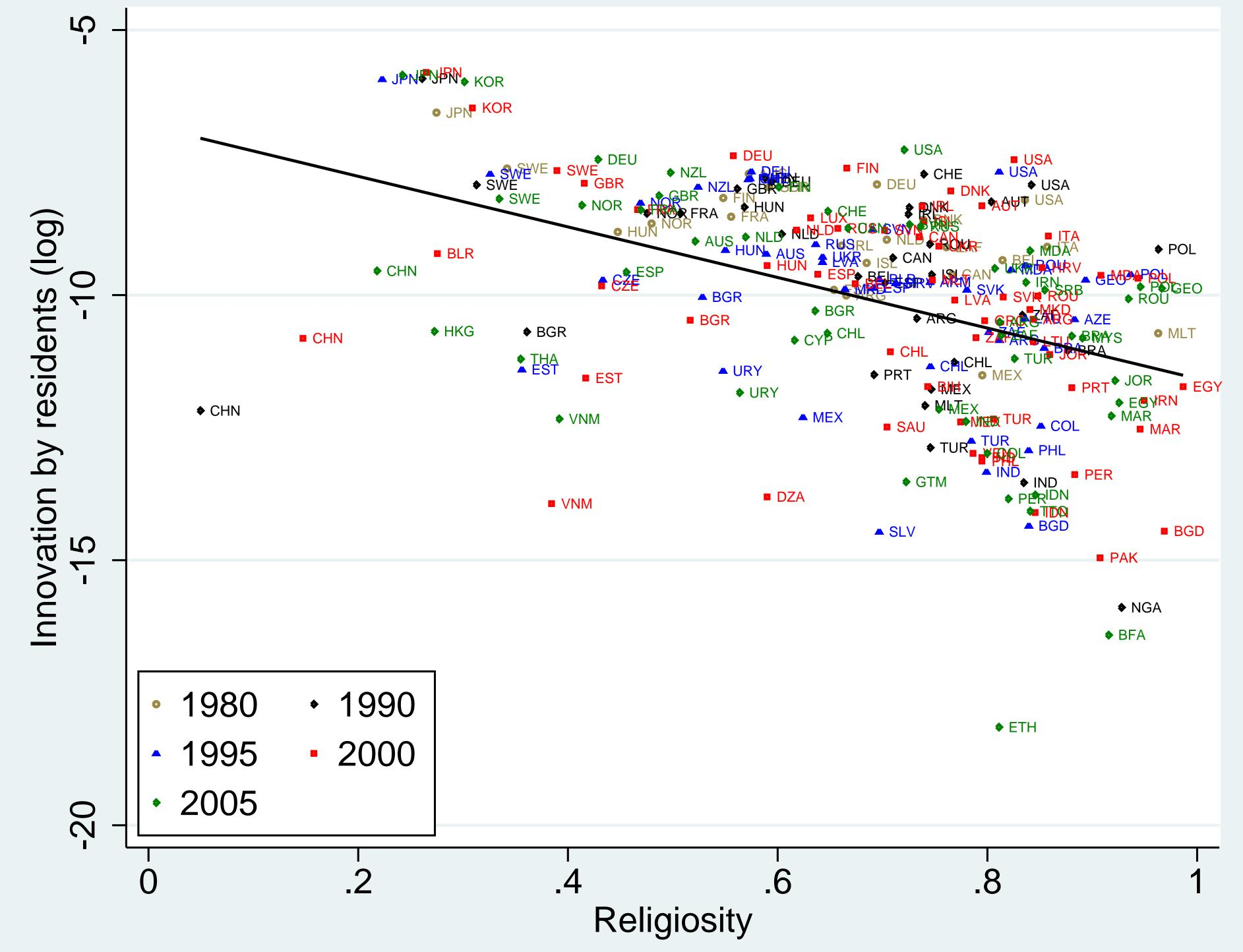
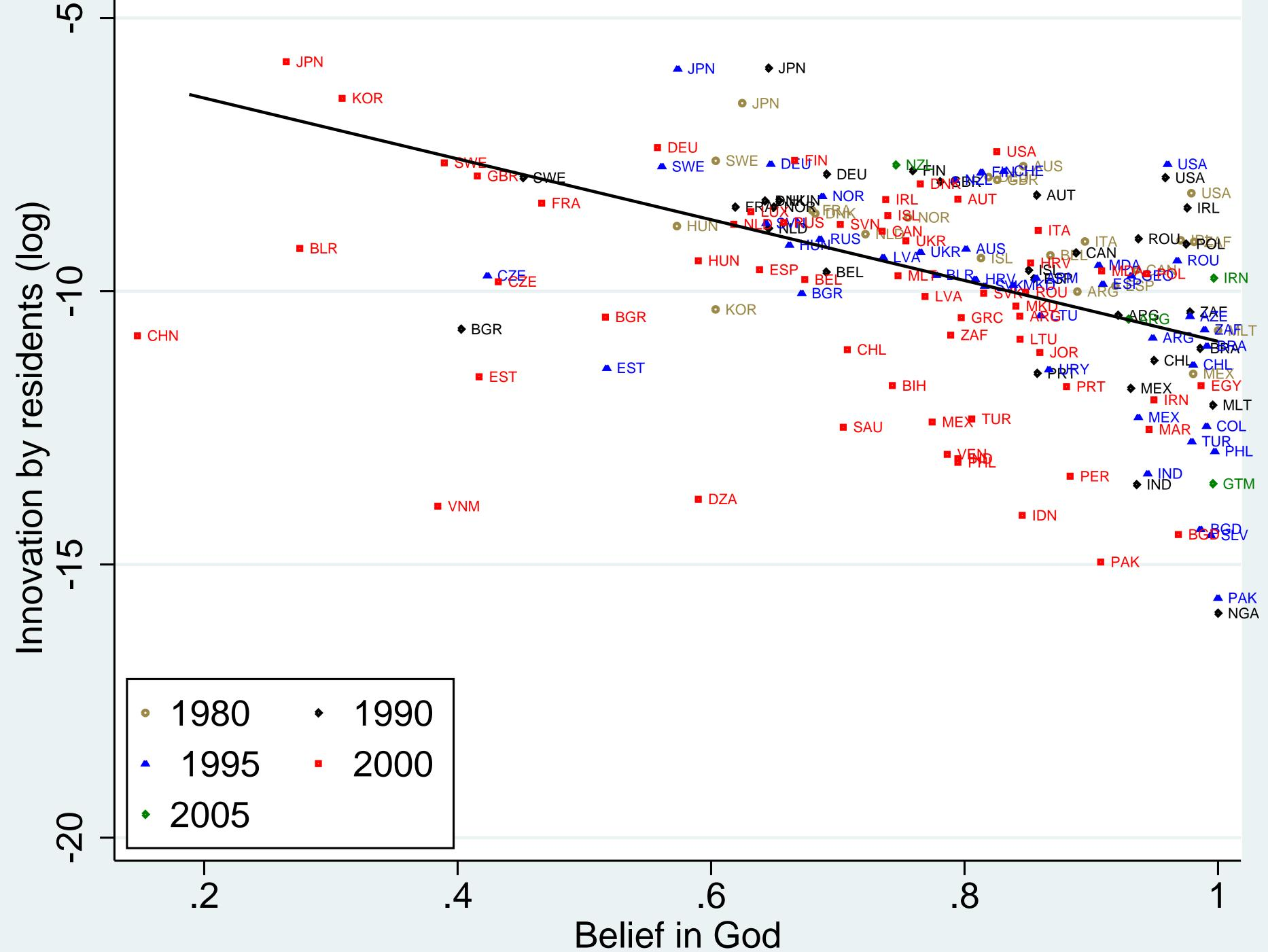


Figure 1b



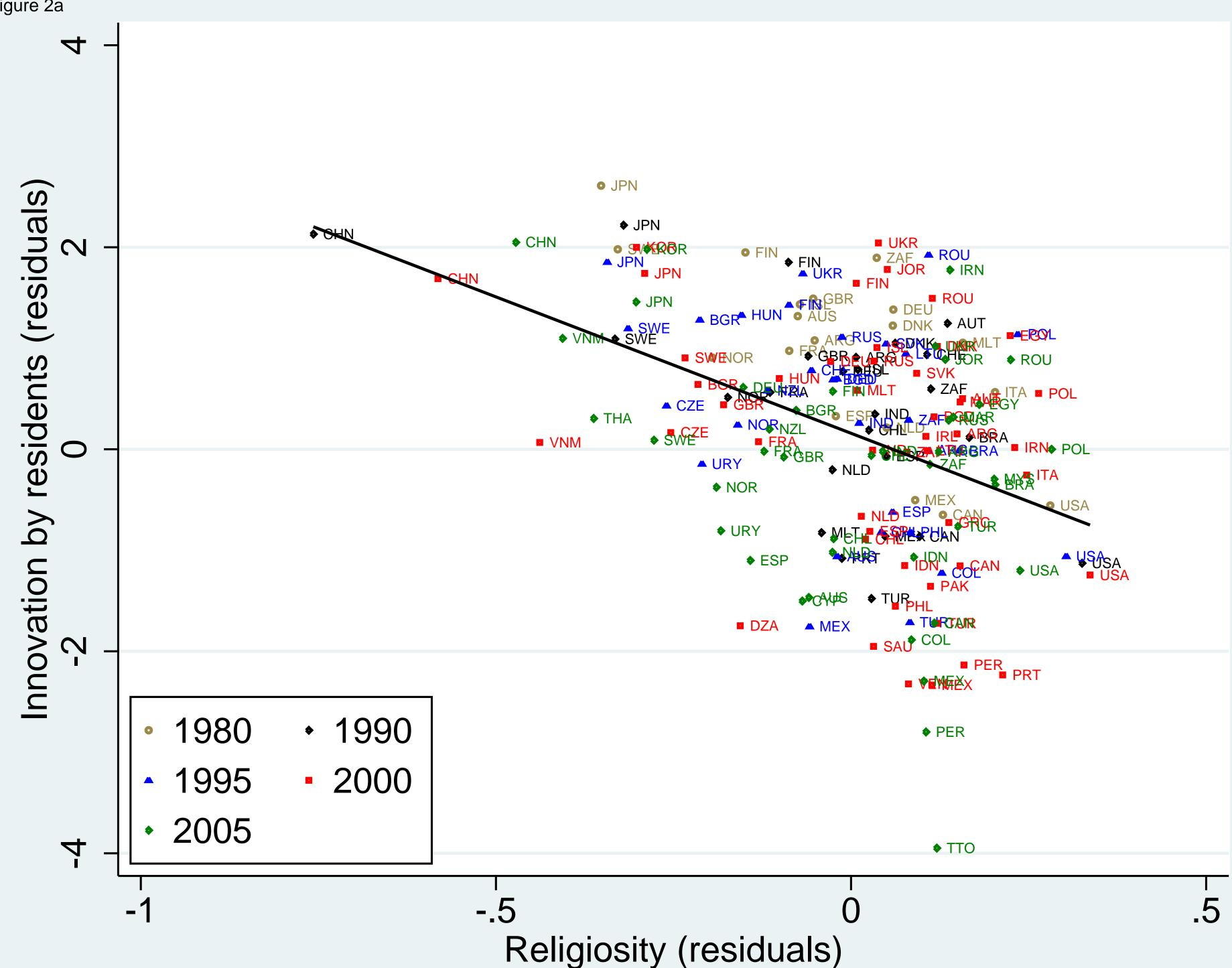


Figure 2a

