



DOT HS 811 352 August 2010

FARS Analytic Reference Guide 1975 to 2009

DISCLAIMER

This publication is distributed by the U.S. Department of Transportation, National Highway Traffic Safety Administration, in the interest of information exchange. The opinions, findings, and conclusions expressed in this publication are those of the authors and not necessarily those of the Department of Transportation or the National Highway Traffic Safety Administration. The United States Government assumes no liability for its contents or use thereof. If trade names, manufacturers' names, or specific products are mentioned, it is because they are considered essential to the object of the publication and should not be construed as an endorsement. The United States Government does not endorse products or manufacturers.

Preface

The purpose of this reference guide is to introduce the historical coding rules of the Fatality Analysis Reporting System (FARS) from 1975 to 2009. In other words, this guide presents the evolution of FARS coding regulations up to the year 2009.

FARS, formally referred to as the Fatal Accident Reporting System, is a particular crash census system. In this system, a set of files have been built documenting all qualifying fatal crashes that occurred within the 50 States, the District of Columbia, and Puerto Rico since 1975. To be included in the file set, a crash had to involve a motor vehicle traveling on a traffic way customarily open to the public, and must have resulted in the death of a motorist or a non-motorist within 30 days of the crash.

A comprehensive coding manual has been produced each year and undergone several changes since 1975. The coding manual provides a set of written instructions to people on how to transfer the information from a police accident/crash report (PAR) to the FARS data. To augment the coding manual, classes are held each year to train the coders, and a system wide FARS meeting is held to encourage uniform coding for later analysis.

By default the coding manual has taken on an additional role: to aid the analyst. In order to ensure accuracy, each variable of interest must be checked in each year's coding manual when doing analysis across years. An unsuspecting analyst might assume that if one had a complete set of coding manuals and sufficient diligence, one could produce the desired results. Unfortunately, the data in the current files available for analysis did not correspond with the historical coding manuals. This is especially true for the early years of the program. Anyone who wants to review FARS data already made may try other references, such as the 1975-2009 FARS Data User Manual.

A complete set of consistent coding manuals, unfortunately, does not organize the data for the purpose of analysis. A data analyst may needs the FARS data functionally organized. Within any functional category, one needs to know what data are available and how to access them. There is a serious question of organization. Should the functional categories be organized across the three major files, Accident, Vehicle, and Person? Or should the functional categories be organized for each of the three files? There are advantages to both. Experience suggests that most analysts prefer to work with a single file if possible; thus, the second approach has been adopted.

The compilation of FARS data for over 34 years has been an outstanding accomplishment. These data store valuable information that is available for present and future use. This analytic reference guide should help improve the usefulness and accessibility of the data. However, this document is an ongoing process with room for improvement.

The information contained in this analytic reference guide is not complete. For example, only a brief section on the Vehicle Identification Number (VIN) has been included. The information reported seems to be consistent for all automobile VINs across years, but it does not address other types of vehicles. Full VIN interpretation requires an additional manual and is beyond the scope of this text.

Several SAS computer programs were developed to analyze the variables to check for inconsistency across years. The programs worked well, but were not automatic and may not have identified all inconsistencies.

Many useful points of cross-reference have been included. However, they are far from complete. It would be an error to assume that all instances of a heading are included in the cross-reference. It is rather a suggestion on topics that one should consider when starting to conduct analysis.

The author would like to express gratitude to those who have pointed out errors in previous editions of this reference guide. Corrections have been made, and your help is requested to identify problems within the current publication. With the exception of personal notes, there is no reason to keep older versions of this reference guide. All information in earlier editions has been retained.

The last version of FARS analytic reference guide is the foundation of this latest version. In this new version, three heading names have been changed. "Extent of Deformation" is now called "Extent of Damage"; "Manner of Leaving Scene" is now "Vehicle Removal"; and "Construction/Maintenance Zone" is now "Work Zone". Moreover, three variable names have been changed, seven new variables have been added, and the variable HIT_RUN moved from crash level to vehicle level. No other major editing changes have been made in this edition.

Thank you for your interest in highway traffic safety.

Dow Chang, Ph.D. and P.E.
U.S. Department of Transportation
National Highway Traffic Safety Administration
National Center for Statistics and Analysis
NHTSA, NVS-424
1200 New Jersey Avenue SE.
Washington, DC 20590

Phone: 202-366-4128

E-mail: Dow.Chang@dot.gov

Instructions

The FARS Analytic Reference Guide has seven sections. Three of these sections address each of the three principle files, namely the Accident, Vehicle, and Person files. Each of these three sections is divided into three subsections. The first subsection is a cross-tabulation or index of the variables and key words/topics for the file. The variables and key words are in alphabetical order in the first column. The names of the variables are in upper case, while the key words are in lower case. The second subsection lists all the variables by year for the file. The third subsection contains detailed information on each of the variables.

In the first subsection, for a given file, to the right of the FARS variables and key words are one or more headings of the segments and corresponding page numbers, which provides the information about the variable, key words, or associated variables to be considered. The third subsection is arranged alphabetically by heading. Each of the variables in a segment are addressed in reverse chronological order (i.e., most recent items first). The dates for which the variables are defined appear along with the allowable values for each time period. Often similar variables will appear in the same segment. This is particularly true of variables that have had a name change over time. For example, the variable to examine roadway function, that is interstate versus local road, etc., has been ROAD_FNC since 1981. However, from 1975 to 1980 the variable CL_TWAY was used. In this document they are in the same segment, Roadway Function Class, and CL_TWAY directly follows ROAD_FNC.

There are a total of seven sections in this reference guide, namely the preface/instructions, list of variables, Accident file, Vehicle file (Vehnit file since 2005), Person file, compact disk comments, and references. The page numbers for the preface/instructions start with "F-" followed by a lowercase roman numeral. The list of variables is numbered with "B-" followed by an arabic numeral. The three file sections start with "A-", "V-", and "P-", respectively, followed by either a lowercase roman numeral or an arabic numeral. Roman numerals are used for the first and second subsections, the list of variables/cross tabulations and the list of variables by year, at the beginning of each file section. Arabic numerals number the files' third subsection. The section on the compact disk is numbered with "C-" followed by an arabic numeral. The final section is the references, where each page is numbered with an "R-" followed by an arabic numeral.

This guide has documentation on variables that appear in more than one file (i.e., at least two of the Accident, Vehicle, or Person files). This reflects the SAS data structure at the National Center for Statistics and Analysis (NCSA) and may not correspond to the structure of the data at any other site. The exception is the data on the vehicle model which is in both the Vehicle and Person files. The vehicle model data requires 49 pages of this document and, for the sake of brevity, only appears once in the Vehicle file. The popular ASCII sets of data, on CDs, do not repeat variables. If the ASCII data sets are converted to SAS using the supplied conversion software, the data sets will have the data structure of the National Center for Statistics and Analysis.

When appropriate, notes, often suggested by users, are included in the documentation to guide researchers in the use of this data. The notes often highlight peculiarity of the data, which have been uncovered during analysis, and may prevent unprofitable avenues of research.

For any variable critical to the analysis being conducted, it is good practice to examine the variable by State.



2009 FARS/NASS GES Standardization



or over 30 years, the Fatality Analysis Reporting System (FARS) has been the most referenced source for U.S. fatal crash data. Since 1988, the National Automotive Sampling System General Estimates System (NASS GES) has been an essential source for non-fatal injury crash data. Both systems have used fairly similar sets of data elements (variables) to describe crashes, but the differences in the systems' coding details have required separate software, documentation, coding, and analysis.

In 2009, the National Highway Traffic Safety Administration (NHTSA) took a big step toward the goal of unifying the FARS and NASS GES data definitions and coding, simplifying crash data entry and analysis while also reducing costs and errors. The Data Standardization Work Group, consisting of representatives from NHTSA, the Federal Motor Carrier Safety Administration (FMCSA) and the Federal Highway Administration (FHWA), was chartered in 2006. The mission of the work group was to improve the compatibility of FARS and NASS GES and to bring both systems into alignment with the Model Minimum Uniform Crash Criteria (MMUCC), the guideline now used by nearly all States in the development and revision of their crash report forms and databases. After a thorough review of the data elements and attributes (variable values) in FARS and NASS GES and comparison to the recommended MMUCC data elements and attributes, the first phase of identified standardization changes were implemented in 2009, involving 45 common data elements, to include:

- ✓ Hit and Run
- Rollover / Location of Rollover
- ✓ Vehicle Removal
- Cargo Body Type
- Driver Presence
- Violations Charged

- ✓ Speed-Related
- Driver Vision Obscured by
- Air Bag Deployed
- ✓ Alcohol Test / Drug Test
- Number of Occupants
- ✓ Work Zone

Two phases remain to complete the standardization. The next phase of standardization changes will be introduced in 2010 data collection, to include even more affected elements, and adoption of one coding manual for both systems. The final phase, scheduled to be implemented in 2011, will result in one data entry system for both FARS and NASS GES.

For more detailed information on MMUCC:

2008 MMUCC Guideline

THE

FARS

VARIABLES

	FARS Analytic Reference Guide 1975 to 2007
NHTSA's National Contor for Statistics and Analysis 1200 New L	eroev Avenue SE Weekington DC 20500

The following is a list of variables within the FARS data system. The variables are listed in alphabetical order.

FARS VARIABLES	ACCIDEN VARIABLI		PERSON VARIABLES	FARS LABELS
AGE			AGE	Age
AIR_BAG			AIR_BAG	Air Bag Availability
ALC_DET			ALC_DET	Method of Alcohol Determination
ALC_RES			ALC_RES	Alcohol Test Results
ALC_STATUS			ALC_STATUS	S Alcohol Test Status
ALIGNMNT	ALIGNMNT			Roadway Alignment
ARR_HOUR	ARR_HOUR			Arrival Time EMS – Hour
ARR_MIN	ARR_MIN			Arrival Time EMS – Minutes
ATST_TYP			ATST_TYP	Alcohol Test Type
AUT_REST			AUT_REST	Automatic Restraint – Function
AVOID		AVOID		Crash Avoidance Maneuver
AXLES		AXLES		Number of Axles
BODY_TYP		BODY_TYP	BODY_TYP	Body Type
BUS_USE		BUS_USE		Bus Use
CARGO_BT		CARGO_BT		Cargo Body Type
CDL_STAT		CDL_STAT		Commercial Motor Driver License Status
CERT_NO			CERT_NO	Death Certificate
CF1	CF1			Crash-Related Factor 1
CF2	CF2			Crash-Related Factor 2
CF3	CF3			Crash-Related Factor 3
CHAS_TR		CHAS_TR		VIN Chassis – Truck

FARS VARIABLES	ACCIDENT VARIABLE			FARS LABELS
CITY	CITY			City
CL_TWAY	CL_TWAY			Class Trafficway
COUNTY	COUNTY		COUNTY	County
C_M_ZONE	C_M_ZONE			Work Zone
D_VISION1		D_VISION1		Driver Vision Obscured by
D_VISION2		D_VISION2		Driver Vision Obscured by
D_VISION3		D_VISION3		Driver Vision Obscured by
DAY	DAY		DAY	Crash Date - Day
DAY_WEEK	DAY_WEEK			Day of Week
DEATHS		DEATHS		Fatal in Vehicle
DEATH_DA			DEATH_DA	Death Date - Day
DEATH_HR			DEATH_HR	Death Time – Hour
DEATH_MN			DEATH_MN	Death Time – Minute
DEATH_MO			DEATH_MO	Death Date - Month
DEATH_TM			DEATH_TM	Death Time
DEATH_YR			DEATH_YR	Death Date – Year
DOA			DOA	Dead on Arrival
DRINKING			DRINKING	Police Reported Alcohol Involvement
DEFORMED		DEFORMED		Extent of Damage
DRUGRES1			DRUGREST1	Drug Test Results 1
DRUGRES2			DRUGREST2	Drug Test Results 2
DRUGRES3			DRUGREST3	Drug Test Results 3
DRUGS			DRUGS	Drug Involvement

FARS VARIABLES	ACCIDENT VARIABLE		PERSON VARIABLES	FARS LABELS
DRUGTEST			DRUGTEST	Drug Test Type
DRUGTST1			DRUGTST1	Drug Test Type 1
DRUGTST2			DRUGTST2	Drug Test Type 2
DRUGTST3			DRUGTST3	Drug Test Type 3
DRUG_DET			DRUG_DET	Drug Determination
DRUG_RES			DRUG_RES	Drug Test Results
DRUNK_DR	DRUNK_DR			Drinking Drivers
DR_CF1		DR_CF1		Driver-Related Factor 1
DR_CF2		DR_CF2		Driver-Related Factor 2
DR_CF3		DR_CF3		Driver-Related Factor 3
DR_CF4		DR_CF4		Driver-Related Factor 4
DR_DRINK		DR_DRINK		Drunk Drivers
DR_HGT		DR_HGT		Driver Height
DR_PRES		DR_PRES		Driver Presence
DR_TRAIN		DR_TRAIN		Driver Training
DR_WGT		DR_WGT		Driver Weight
DR_ZIP		DR_ZIP		Driver ZIP Code
DSTATUS			DSTATUS	Drug Test Status
EJECTION			EJECTION	Ejection
EJ_PATH			EJ_PATH	Ejection Path
EMER_USE		EMER_USE	EMER_USE	Emergency Use
EXTRICAT			EXTRICAT	Extrication
FATALS	FATALS			Crash Fatalities

FARS VARIABLES	ACCIDENT VARIABLE		PERSON VARIABLES	FARS LABELS
FED_AID	FED_AID			Federal Aid System
FIRE_EXP		FIRE_EXP	FIRE_EXP	Fire Occurrence
FIRST_MO		FIRST_MO		First Crash – Month
FIRST_YR		FIRST_YR		First Crash – Year
FLDCD_TR		FLDCD_TR		Truck Fuel Code
GVWR		GVWR		GVW Rating
HARM_EV	HARM_EV	HARM_EV	HARM_EV	First Harmful Event
HAZ_CARG		HAZ_CARG		Hazardous Cargo
HAZ_INV Involvement		HAZ_INV		Hazardous Material
HAZ_PLAC		HAZ_PLAC		Hazardous Material Placard
HAZ_ID		HAZ_ID		Hazardous Material ID Number
HAZ_CNO		HAZ_CNO		Hazardous Material Class No.
HAZ_REL		HAZ_REL		Hazardous Material Release
HISPANIC			HISPANIC	Hispanic Origin
HIT_RUN	HIT_RUN	HIT_RUN		Hit-and-Run
HOSPITAL			HOSPITAL	Taken to Hospital
HOSP_HR	HOSP_HR			EMS Time at Hospital – Hour
HOSP_MN	HOSP_MN			EMS Time at Hospital – Minute
HOUR	HOUR		HOUR	Time of Crash – Hour
IMPACT1		IMPACT1	IMPACT1	Impact Point – Initial
IMPACT2		IMPACT2	IMPACT2	Impact Point – Principal
IMPACTS		IMPACTS	IMPACTS	Vehicle Role
INJ_SEV			INJ_SEV	Injury Severity

FARS VARIABLES	ACCIDENT VARIABLE		PERSON VARIABLES	FARS LABELS
J_KNIFE		J_KNIFE		Jackknife
LAG_HRS			LAG_HRS	Crash to Death – Hours
LAG_MINS			LAG_MINS	Crash to Death – Minutes
LAND_USE	LAND_USE			Land Use
LAST_MO		LAST_MO		Last Crash, etc. – Month
LAST_YR		LAST_YR		Last Crash, etc. – Year
LATITUDE	LATITUDE			Global Position – Latitude
LGT_COND	LGT_COND			Light Condition
LOCATION			LOCATION	Non-Motorist Location
LONGITUD	LONGITUD			Global Position – Longitude
L_CL_VEH		L_CL_VEH		License/Class Vehicle Compliance
L_COMPL		L_COMPL		Driver License Type Compliance
L_ENDORS		L_ENDORS		Compliance with License Status
L_RESTRI		L_RESTRI		Compliance with License Restrictions
L_STATE		L_STATE		License State
L_STATUS		L_STATUS		Driver License Status/Type
L_TYPE		L_TYPE		Driver License Status/Type
MAKE		MAKE	MAKE	Vehicle Make
MAK_MOD		MAK_MOD	MAK_MOD	Vehicle Model
MAN_COLL	MAN_COLL	MAN_COLL	MAN_COLL	Manner of Collision
MAN_REST			MAN_REST	Manual Restraint Use

FARS VARIABLES	ACCIDEN [*] VARIABLE		PERSON VARIABLES	FARS LABELS
MCARR_ID		MCARR_ID		Motor Carrier ID
MCYCL_DS		MCYCL_DS	MCYCL_DS	Motorcycle CC Displacement
MCYCL_TY		MCYCL_TY		VIN Type Motorcycle
MILEPT	MILEPT			Milepoint
MINUTE	MINUTE		MINUTE	Minute
MODEL		MODEL		Vehicle Model Code
MOD_YEAR		MOD_YEAR	MOD_YEAR	Model Year
MONTH	MONTH	MONTH	MONTH	Crash Date - Month
M_HARM		M_HARM		Most Harmful Event
NHS	NHS			National Highway System
NOT_HOUR	NOT_HOUR			Notification Time EMS – Hour
NOT_MIN	NOT_MIN			Notification Time EMS – Minute
NO_LANES	NO_LANES			Number of Travel Lanes
N_MOT_NO			N_MOT_NO	Striking Vehicle
NUMOCCS		OCUPANTS		Number of Occupants
OCUPANTS		OCUPANTS		Number of Occupants
OWNER		OWNER		Registered Vehicle Owner
PAVE_TYP	PAVE_TYP			Roadway Surface Type
PEDS	PEDS			Number of Forms Submitted for Persons Not in Motor Vehicles
PERSONS	PERSONS			Person Forms Submitted
PER_NO			PER_NO	Person Number
PER_TYP			PER_TYP	Person Type

FARS VARIABLES	ACCIDENT VARIABLE		PERSON VARIABLES	FARS LABELS
PREV_ACC		PREV_ACC		Previous Recorded Crashes
PREV_DWI		PREV_DWI		Previous DWI Convictions
PREV_OTH		PREV_OTH		Previous Other Harmful MV Convictions
PREV_SPD		PREV_SPD		Previous Speeding Convictions
PREV_SUS		PREV_SUS		Previous Recorded Suspensions
PROFILE	PROFILE			Roadway Profile
P_CF1			P_CF1	Person-Related Factor 1
P_CF2			P_CF2	Person-Related Factor 2
P_CF3			P_CF3	Person-Related Factor 3
RACE			RACE	Race Origin
RAIL	RAIL			Rail Grade Xing ID
REG_STAT		REG_STAT		Registration State
REL_JUNC	REL_JUNC			Relation to Junction
REL_ROAD	REL_ROAD			Relation to Roadway
REST_USE			REST_USE	Protection System Use
ROAD_FLO	ROAD_FLO			Roadway Flow
ROAD_FNC	ROAD_FNC		ROAD_FNC	Roadway Function Class
ROLINLOC		ROLINLOC		Location of Rollover
ROLLOVER		ROLLOVER	ROLLOVER	Rollover
ROUTE	ROUTE			Route Signing
SCH_BUS	SCH_BUS		SCH_BUS	School-Bus-Related
SEAT_POS			SEAT_POS	Seating Position

FARS VARIABLES	ACCIDENT VARIABLE		PERSON VARIABLES	FARS LABELS
SER_TR		SER_TR	SER_TR	VIN Series – Truck
SEQ1		SEQ1		Sequence of Event
SEQ2		SEQ2		Sequence of Event
SEQ3		SEQ3		Sequence of Event
SEQ4		SEQ4		Sequence of Event
SEQ5		SEQ5		Sequence of Event
SEQ6		SEQ6		Sequence of Event
SEX			SEX	Sex
SPEC_USE		SPEC_USE	SPEC_USE	Special Use
SP_JUR	SP_JUR			Special Jurisdiction
SPEEDREL		SPEEDREL		Speeding
SP_LIMIT	SP_LIMIT			Speed Limit
STATE	STATE	STATE	STATE	State
ST_CASE	ST_CASE	ST_CASE	ST_CASE	State/Case Number
SUR_COND	SUR_COND			Roadway Surface Condition
TA_1_CL	TA_1_CL			TA-1 Class
TEST_RES			TEST_RES	Alcohol Test Results
TOWAWAY		TOWAWAY		Vehicle Removal
TOWED		TOWED		Vehicle Removal
TOW_VEH		TOW_VEH	TOW_VEH	Towed Trailing Unit
TOXCLGY			TOXCLGY	Drug Noted in Toxicology Report
TRAF_FLO	TRAF_FLO			Trafficway Flow
TRA_CONT	TRA_CONT			Traffic Controls

FARS VARIABLES	ACCIDENT VARIABLE	_		FARS LABELS
TRAV_SP		TRAV_SP		Travel Speed
TWAY_FLO	TWAY_FLO			Trafficway Flow
TWAY_ID	TWAY_ID			Trafficway ID
TWAY_ID2	TWAY_ID2			Trafficway ID
T_CONT_F	T_CONT_F			Controls Functioning
UNDERIDE		UNDERIDE		Underride/Override
UNITTYPE		UNITTYPE		Unit Type
VEHICLES	VEHICLES			Vehicles Involved in Crash
VEH_CF1		VEH_CF1		Vehicle-Related Factor 1
VEH_CF2		VEH_CF2		Vehicle-Related Factor 2
VEH_MAN		VEH_MAN		Vehicle Maneuver
VEH_NO		VEH_NO	VEH_NO	Vehicle Number
VE_FORMS	VE_FORMS	VE_FORMS	VE_FORMS	Vehicle Forms Submitted
VE_TOTAL		VE_TOTAL		Vehicle Forms Submitted
VIN		VIN		Vehicle ID Number
VINA_MOD		VINA_MOD	VINA_MOD	VIN Model
VIN_1		VIN_1		
VIN_2		VIN_2		
VIN_3		VIN_3		
VIN_4		VIN_4		
VIN_5		VIN_5		
VIN_6		VIN_6		
VIN_7		VIN_7		

FARS VARIABLES	ACCIDENT VARIABLE		PERSON VARIABLES	FARS LABELS
VIN_8		VIN_8		
VIN_9		VIN_9		
VIN_10		VIN_10		
VIN_11		VIN_11		
VIN_12		VIN_12		
VIN_BT		VIN_BT	VIN_BT	VIN Body Type
VIN_LNGT		VIN_LNGT		VIN Length
VIN_WGT		VIN_WGT	VIN_WGT	VIN Weight – Auto
VIOL_CHG		VIOL_CHG		Violations Charged
VIOLCHG1		VIOLCHG1		Violation Charge 1
VIOLCHG2		VIOLCHG2		Violation Charge 2
VIOLCHG3		VIOLCHG3		Violation Charge 3
V_CONFIG		V_CONFIG		Vehicle Configuration
WEATHER	WEATHER			Atmospheric Condition
WEATHER1	WEATHER1			Atmospheric Condition
WEATHER2	WEATHER2			Atmospheric Condition
WGTCD_TR		WGTCD_TR	WGTCD_TR	Weight Code – Truck
WHLBS_LG		WHLBS_LG	WHLBS_LG	Wheelbase Long – Auto
WHLBS_SH		WHLBS_SH	WHLBS_SH	Wheelbase Short – Auto
WORK_INJ			WORK_INJ	Fatal At Work
WRK_ZONE	WRK_ZONE			Work Zone
YEAR	YEAR			

THE

ACCIDENT

FILE

Accident File X-Ref

SAS 1975-2009 2009 Contents **Reference Guide Coding and Validation Manual** Variable (Bold) Heading Page _ # Name Page **ALIGNMNT** Roadway Alignment A-48 Roadway Alignment 113 (1975 and later) ARR_HOUR Time A-61 C36 Arrival Time EMS 143 (1975 to 1998) (1999 to 2008) (20099 and later) 143 ARR_MIN Time A-61 C36 Arrival Time EMS (1975 to 1998) (1999 to 2008) (2009 and later) Federal Aid System or Arterials A-11, A-49 Roadway Function Class Blacktop Roadway Surface Condition A-54 (Bituminous) 4 CF1 Related Factors Crash Level A-40 C38 Related Factors - Crash Level 151 (1975 to 1981) (1982 and later) C38 Related Factors - Crash Level CF2 Related Factors Crash Level A-40 151 (1975 to 1981) (1982 and later) CF3 Related Factors Crash Level A-40 Related Factors - Crash Level 151 (1975 to 1981) (1982 and later) A-2, P-16 31 CITY City/County C7 City (1975 and later) **CL TWAY** Roadway Function Class A-50 C12 Route Signing 49 (Continued) (1975 to 1980) (1981 - Data not available) (1982 to 1986) (1987 and later - see ROUTE) Collector Roadway Function Class A-49 College/ **Special Jurisdiction** A-57 University Roadway Surface Condition Concrete A-54 Construction Work Zone A-72 **COUNTY** 31 City/County A-2, P-16 C6 County (1975 and later)

SAS Contents	1975-2009 Reference Gu	ide		2009 Coding and Validation Manual					
Variable (Bold)	Heading	Page	#	ı	Name	Page			
County Road	Roadway Function Clas	ss,	A-49						
Curved	Roadway Alignment		A-48						
	Work Zone ata not available) (1980 to 1981) (1982 to 2	A-72 2008)(2009 a		Work Zone - see WRK_ZONE)	121			
11 DAY (1975 and later)	Date (of the accident/crash)		A-3, P-17	C8	Crash Date	33			
Day of Holiday	Date (of the accident/crash) (Continued)		A-3						
DAY_WEEK (1975 and later)	Date (of the accident/cr	ash)	A-3	C8	Crash Date	33			
Day vs. Night	Light Condition		A-29						
Divided Highway 13	Trafficway Flow		A-66						
DRUNK_DR (1975 and later)	Drunk Driver		A-8						
Dry	Roadway Surface Cond	lition	A-54						
Fatality counts by Vehicle attrik	Fatality Counts		A-10						
14 FATALS 1975 and later) 15	Fatalities		A-9						
FED_AID	Federal Aid System ata not available) (1978 to 1981	– see TA_	A-11 _1_CL) (1982	C10 to 1986)					
Fog	Atmospheric Conditions or Related Factors Cra Level (Continued), (Continued)	ash	∖-1, A-40						
Frontage Road	Roadway Function Clas	SS,	A-49						

SAS 1975-2009 2009
Contents Reference Guide Coding and Validation Manual

Variable

(Bold)	Heading	Page	#	lame	Page		
Grade	Roadway Profile		A-53				
Hail 16	Atmospheric Conditions		A-1				
HARM_EV	Harmful Event A 982 to 2003) (2004 to 2006)	A-15, V-3	34, P-28	C17	First Harmful Event	67	
Head-On	Manner of Collision		A-30				
Highway, U.S	Roadway Function Class Route	,	A-49				
Hill crest	Roadway Profile		A-53				
HIT_RUN	Hit-and-Run 977 to 1981) (1982 to 2008) (2009		27, V-49 – no data co	V37 ollection))	Hit-and-Run	431	
Holiday	Date (of the accident/crash) (Continued)		A-3				
18							
	Time ata not available) (1987 to 1998)	(1999 to 2	A-61 008) (20099		EMS Time at Hospital	147	
	Time ata not available) (1987 to 1998)	(1999 to 2	A-61 008) (20099		EMS Time at Hospital	147	
20 HOUR (1975 to 1998) (19	Time 199 and later)	A-6	61, P-81	C9	Crash Time	37	
Ice	Roadway Surface Condit	ion	A-54				
Indian Reservation	Special Jurisdiction		A-57				
Interchange	Relation to Junction		A-42				
Intersection	Relation to Junction		A-42				
Interstate	Federal Aid System or Roadway Function Class		11, A-49				
21	· ·						
LAND_USE	Roadway Function Class (Continued)		A-49				
(1975 to 1980) (19	981 to 1986) (1987 and later – see	RUAD_F	·INC)				

SAS 1975-2009 Contents Reference Guide

2009 Coding and Validation Manual

Variable

(Bold)	Heading	Page #	‡	N	lame	Page Page
22						
LATITUDE	Global Position ata not available) (1999 and late	r)	A-13	C15	Global Position	61
LGT_COND	Light Condition 80 to 2008) (2009 and later)		A-29	C31	Light Condition	131
Level 24	Roadway Profile		A-53			
LONGITUD	Global Position (Continuate not available) (1999 and late		A-13	C15	Global Position	61
Maintenance 25	Work Zone		A-72			
MAN_COLL	Manner of Collision 78 to 2001) (2002 and later)	A-30, V-58	, P-43	C18	Manner of Collision	83
Median	Relation to Trafficway		A-44			
Merging Files 26	State Case		A-60			
MILEPT	Milepoint ata not available) (1982 and late	r)	A-35	C14	Milepoint	59
Military 28	Special Jurisdiction		A-57			
MINUTE (1975 to 1998) (19	Time 99 and later)	A-61	, P-81	C9	Crash Time	37
Mist 29	Atmospheric Conditions		A-1			
MONTH (1975 and later)	Date (of the accident/crash)	A-3, V-17	, P-17	C8	Crash Date	33
Municipality	Roadway Function Clas ROUTE	S,	A-49			
National Highway System	Federal Aid System		A-11			
National Park Service	Special Jurisdiction		A-60			

2009

SAS 1975-2009 Contents **Coding and Validation Manual** Reference Guide

Variable

(Bold)	Heading	Heading Page # Name						
				_		<u>Page</u>		
30 NHS (1975 to 1977 - Da (1994 and later)	Federal Aid System ata not available) (1978 to 198	1 – see TA_1	A-11 I_CL) (1982 to		National Highway System – see FED_AID) (1987 to 1993 – see FED	41 D_AID)		
Night vs Day	Light Condition		A-29					
31 NOT_HOUR (1975 to 1997) (19 32	Time 998 to 2008) (2009 and later)		A-61	C35	Notification Time EMS	139		
NOT_MIN	Time 998 to 2008) (2009 and later)		A-61	C35	Notification Time EMS	139		
NO_LANES (1975 to 1979) (19	Number of Lanes 980 and later)		A-37	C22	Number of Travel Lanes	107		
One Way Traffic	Trafficway Flow		A-66					
Outside Right-of-way	Relation to Trafficway		A-44					
PAVE_TYP (1975 and later)	Roadway Surface Con	dition	A-54	C26	Roadway Surface Type	117		
	Non-Motorist Forms Submitted ata not available) (1991 and la	ter)	A-36	C3 F	Number of Forms Submitted For Persons Not in Motor Vehicles	23		
36 PERSONS (1975 to 1981) (19	Person Forms Submitt (number of) 982 to 2008) (2009 and later)	ed	A-38	C5	Number of Person Forms Submitted	29		
Police Pursuit	Related Factors Crash Level (20)		A-40					
37 PROFILE (1975 to 1981) (19	Roadway Profile 982 and later)		A-53	C25	Roadway Profile	115		
38 RAIL (1975 to 1978 – D	Rail Grade Crossing Ic ata not available) (1979 and la		A-39	C34	Rail Grade Crossing Identifier	137		
Railroad Grade Crossings	Traffic Control Devices (Continued)	3	A-63					

2009

Contents	Reference Guide	2		Coding and Validation Manual						
Ooments	recicione Galax	•		· ·	oding and validation in	aridai				
Variable (Bold)	Heading Pa	age	#	N	lame	<u>Page</u>				
Rain	Atmospheric Conditions or Related Factors Crash Level Continued, (01)	A-1	I, A-40							
Rear-End 39	Manner of Collision		A-30							
REL_JUNC (1975 to 1990) (199	Relation to Junction 91 and later)		A-42	C19	Relation to Junction	89				
40 REL_ROAD (1975 to 1997) (198	Relation to Trafficway 98 and later)		A-44	C20	Relation to Trafficway	97				
Roadside	Relation to Trafficway		A-44							
Road Type	Federal Aid System or Roadway Function Class	A-11	I, A-49							
41										
ROAD_FLO	Trafficway Flow (Continued)	27 to 2001	A-66	E ELOV	(2003 and later – see TRAF_FLO)					
42	52 to 1966 – See TWAT_FLO) (196	57 10 2002	z – see ika	r_rLO)	(2003 and later – See TRAF_FLO)					
ROAD_FNC	Roadway Function Class), P-67	C11	Roadway Function Class	43				
(1975 to 1980 – Da	ata not available) (1981 to 1986) (19	997 and 1	ater)							
ROUTE	Roadway Function Class e CL_TWAY) (1981 – Data not ava	iilable) (1	A-49 982 to 1986		Route Signing L_TWAY) (1987 and later)	49				
Rural (See LAND_U	Roadway Function Class //SE)		A-49							
	5 . 5		4 50							
Sag (the opposite	Roadway Profile of hill)		A-53							
SCH_BUS	School-Bus-Related at a not available) (1977 and later)	A-55	5, P-72	C33	School-Bus-Related	135				
School Zone	Related Factors Crash Level (21) (since 1995) of Traffic Control Devices), A-63							
Shoulder (roadway)	Relation to Trafficway		A-44							
Sleet	Atmospheric Conditions		A-1							
Cicci	/ timosphono Conditions		/A⁻ I							

SAS

1975-2009

SAS Contents	1975-2009 Reference Gu	ıide		2009 Coding and Validation Manual					
Variable (Bold)	Heading	Page	#	N	lame	Page			
,									
Snow	Atmospheric Conditions or Related Crash Level (Continu Roadway Surface C	ued), <i>(01)</i> o							
45	·								
SP_JUR (1975 and later) 46	Special Jurisdiction		A-60	C16	Special Jurisdiction	65			
SP_LIMIT (1975 to 1976) (19747	Speed Limit 7 to 1978) (1979) (1980 and l	ater)	A-58	C23	Speed Limit	109			
STATE (1975 and later)	State	A-59, V-82	2, P-79	C1	State Number	17			
State Highway	Roadway Function Clas	SS,	A-49						
Stop Light/Sign	Traffic Control Devices		A-63						
Straight 48	Roadway Alignment		A-48						
ST_CASE (1975 and later) 49	State Case	A-60, V-84	, P-80	C1	State Number	17			
SUR_COND (1975 and later)	Roadway Surface Cond	dition	A-54	C27	Roadway Surface Condition	119			
50 TA_1_CL	Federal Aid System (Continued)		A-11	C10	National Highway System	41			
(1975 to 1977 – dat (1994 and later – se 51	a not available) (1978 to 1981) (1982 to 198	6 – see FEI	D_AID) ((1987 to 1993 – see FED_AID)				
TRAF_FLO	Trafficway Flow ROAD_FLO) (1982 to 1986 -	- see TWAY_I	A-66 FLO) (1987		Trafficway Flow (2003 and later)	105			
Township	Roadway Function Clas	SS,	A-49						
52 TRA_CONT (1975 to 1981) (198 53	Traffic Control Devices 2 and later)		A-63	C29	Traffic Control Device	123			
TWAY_FLO (1975 to 1981 – see	Trafficway Flow ROAD_FLO) (1982 to 1986)	(1987 to 2002	A-66 - see TRA	C21 F_FLO)	Trafficway Flow (2003 and later – see TRAF_FLO)	105			
TWAY_ID (1975 to 1981 – dat	Trafficway Identifier a not available) (1982 to 1997	') (1998 and la	A-68 ter)	C13	Trafficway Identifier	53			

2009

SAS	1973-2009					2009
Contents	Reference Gui	ide		C	Coding and Validation M	lanual
Variable (Bold)	Heading	Page	#	ľ	Name	Page
55 TWAY_ID2 (1975 to 2003 – dat 56	Trafficway Identifier ta not available) (2004 and later	r)	A-68	C13	Trafficway Identifier	53
T_CONT_F	Traffic Control Device Functioning Also see: I Factors Crash Level ((ROADWAY FEATU ta not available) (1982 and later	Related Continued IRES)	3, A-40 d)	C30	Traffic Control Device Functi	oning 129
(, (,				
Urban (See LAND_U	Roadway Function Clas (SE)	s	A-49			
Utility	Work Zone		A-72			
U.S. Highway 57	Roadway Function Clas ROUTE	s,	A-49			
VEHICLES	Vehicle Forms Submitte (number of) (Continued) V-9:	A-70 3, P-86	C4	Number of Vehicle Forms Submitted	25
	lection) (1976 to 1981) (1982 a	na later – no	data collec	lion)		
58 VE_FORMS	Vehicle Forms Submitte (number of)	V-9:	A-70 3, P-86	C4	Number of Vehicle Forms Submitted	25
(1975 – no data col 59	lection) (1976 to 1981) (1982 to	2008) (200	9 and later)			
VE_TOTAL (1975 to 2004 – no	Vehicle Forms Submitte (number of) data collection) (2005 to 2008)		A-71			
60	data concenterly (2000 to 2000)	(2000 and it	2101)			
WEATHER (1975 to 1979) (198	Atmospheric Conditions 30 to 1981) (1982 to 2006) (200		A-1	C32	Atmospheric Condition	133
WEATHER1	Atmospheric Conditions e WEATHER) (2007 and later)		A-1	C32	Atmospheric Condition	133
WEATHER2	Atmospheric Conditions e WEATHER) (2007 and later)		A-1	C32	Atmospheric Condition	133
Wet 63	Roadway Surface Cond	ition	A-54			
WRK_ZONE	Work Zone e C_M_ZONE) (2009 and later)		A-72			
YEAR	Date (of the accident/crash)		A-3	C8	Crash Date	33
(1975 to 1997) (199	o and later)					
Yield Sign	Traffic Control Devices		A-63			

SAS

1975-2009

This is a note for the table/matrix below. This note applies to all three tables/matrices (i.e., the Accident file table/matrix, the Vehicle file table/matrix, and the Person file table/matrix).

The first row in which the letter "A" appears is the first year that variable was coded. If the letter "A" appears through the column there have been no significant changes in the way in which the variable has been coded. If the letter "B" appears in a column, there has been a significant change in the way the variable has been coded. The first row, which contains the letter "B," indicates which year the first change was made. The letter "C" indicates the year the second change was made, and so on.

Year	ALIGNMNT	ARR_HOUR	ARR_MIN	CF1, CF2, CF3	CITY	CL_TWAY	COUNTY	C_M_ZONE	DAY	DAY_WEEK	DRUNK_DR	FATALS
1975	Α	Α	Α	Α	Α	Α	Α	-	Α	Α	Α	Α
1976	Α	Α	Α	Α	Α	Α	Α	-	Α	Α	Α	Α
1977	Α	Α	Α	Α	Α	Α	Α	-	Α	Α	А	Α
1978	Α	Α	Α	Α	Α	Α	Α	-	Α	Α	Α	Α
1979	Α	Α	Α	Α	Α	Α	Α	-	Α	Α	Α	Α
1980	Α	Α	Α	Α	Α	Α	Α	Α	Α	Α	А	Α
1981	Α	Α	Α	Α	Α	-	Α	Α	Α	Α	Α	Α
1982	Α	Α	Α	В	Α	В	Α	В	Α	Α	Α	Α
1983	Α	Α	Α	В	Α	В	Α	В	Α	Α	А	Α
1984	Α	Α	Α	В	Α	В	Α	В	Α	Α	Α	Α
1985	Α	Α	Α	В	Α	В	Α	В	Α	Α	Α	Α
1986	Α	Α	Α	В	Α	В	Α	В	Α	Α	Α	Α
1987	Α	Α	Α	В	Α	-	Α	В	Α	Α	Α	Α
1988	Α	Α	Α	В	Α	-	Α	В	Α	Α	Α	Α
1989	Α	Α	Α	В	Α	-	Α	В	Α	Α	Α	Α
1990	Α	Α	Α	В	Α	-	Α	В	Α	Α	Α	Α
1991	Α	Α	Α	В	Α	-	Α	В	Α	Α	Α	Α
1992	Α	Α	Α	В	Α	-	Α	В	Α	Α	Α	Α
1993	Α	Α	Α	В	Α	-	Α	В	Α	Α	Α	Α
1994	Α	Α	Α	В	Α	-	Α	В	Α	Α	Α	Α
1995	Α	Α	Α	В	Α	-	Α	В	Α	Α	Α	Α
1996	Α	Α	Α	В	Α	-	Α	В	Α	Α	Α	Α
1997	Α	Α	Α	В	Α	-	Α	В	Α	Α	Α	Α
1998	Α	Α	Α	В	Α	-	Α	В	Α	Α	Α	Α
1999	Α	В	В	С	Α	-	Α	В	Α	Α	Α	Α
2000	Α	В	В	С	Α	-	Α	В	Α	Α	Α	Α
2001	Α	В	В	С	Α	-	Α	В	Α	Α	Α	Α
2002	Α	В	В	С	Α	-	Α	В	Α	Α	Α	Α
2003	Α	В	В	С	Α	-	Α	В	Α	Α	Α	Α
2004	Α	В	В	С	Α	-	Α	В	Α	Α	Α	Α
2005	Α	В	В	С	Α	-	Α	В	Α	Α	Α	Α
2006	Α	В	В	D	Α	-	Α	В	Α	Α	Α	Α
2007	Α	В	В	D	Α	-	Α	В	Α	Α	Α	Α
2008	Α	В	В	E	Α	-	Α	В	Α	Α	Α	Α
2009	Α	С	С	E	Α	-	Α	-	Α	Α	А	Α

1975					HUSE WIIIN	HUUR	LAND USE	LATTITUDE	TGT COND	LONGILUD	MAN COLL	IIVIII EPI I
	-	Α	A	-	-	Α	Α	-	A	-	A	-
1976	-	Α	A	-	-	Α	A	-	A	-	A	-
1977	-	Α	В	-	-	Α	Α	-	А	-	Α	-
1978	-	Α	В	-	-	Α	Α	-	Α	-	В	-
1979	-	Α	В	-	-	Α	Α	-	Α	-	В	-
1980	-	Α	В	-	-	Α	Α	-	В	-	В	-
1981	-	Α	В	-	-	Α	Α	-	В	-	В	-
1982	Α	В	С	-	-	Α	Α	-	В	-	В	Α
1983	Α	В	С	-	-	Α	Α	-	В	-	В	Α
1984	Α	В	С	-	-	Α	Α	-	В	-	В	Α
1985	Α	В	С	-	-	Α	Α	-	В	-	В	Α
1986	Α	В	C	-	ı	Α	Α	1	В	ı	В	Α
1987	В	В	С	Α	Α	Α	1	-	В	ı	В	Α
1988	В	В	C	Α	Α	Α	-	-	В	ļ	В	Α
1989	В	В	С	Α	Α	Α	-	-	В	-	В	Α
1990	В	В	С	Α	Α	Α	-	-	В	ı	В	Α
1991	В	В	C	Α	Α	Α	1	-	В	į	В	Α
1992	В	В	С	Α	Α	Α	-	-	В	-	В	Α
1993	В	С	С	Α	Α	Α	-	-	В	-	В	Α
1994	-	D	С	Α	Α	Α	-	-	В	-	В	Α
1995	-	D	С	Α	Α	Α	-	-	В	-	В	Α
1996	-	E	С	Α	Α	Α	-	-	В	-	В	Α
1997	-	F	С	Α	Α	Α	-	-	В	-	В	Α
1998	-	F	С	Α	Α	Α	-	-	В	-	В	Α
1999	-	F	С	В	В	Α	=	Α	В	Α	В	Α
2000	-	F	С	В	В	Α	-	Α	В	Α	В	Α
2001	-	F	С	В	В	Α	=	Α	В	Α	В	Α
2002	-	F	D	В	В	Α	-	Α	В	Α	С	Α
2003	-	F	E	В	В	Α	-	Α	В	Α	С	Α
2004	-	G	F	В	В	Α	-	Α	В	Α	С	Α
2005	-	Н	F	В	В	Α	-	Α	В	Α	С	Α
2006	-	Н	F	В	В	Α	-	Α	В	Α	С	Α
2007	-	H	F	В	В	Α	-	Α	В	Α	С	Α
2008	-	l	F	В	В	Α	-	Α	В	Α	С	Α
2009	-		-	С	С	В	-	Α	С	А	С	Α

Year	MINUTE	MONTH	NHS	NOT HOUR	NOT MIN	NO LANES	PAVE TYP	PEDS	PERSONS	PROFIL F	RAII	REL JUNC	REL ROAD
1975	A	A	-	A	A	A	A	-	A	A	-	A	A A
1976	A	A	-	A	A	A	A	-	A	A	-	A	A
1977	Α	Α	-	A	A	A	Α	-	A	Α	-	Α	A
1978	Α	Α	-	A	A	A	A	-	A	A	-	A	A
1979	Α	Α	-	А	Α	Α	Α	-	Α	Α	Α	А	Α
1980	Α	Α	-	Α	Α	В	Α	-	Α	Α	Α	Α	А
1981	Α	Α	-	Α	Α	В	Α	-	Α	Α	Α	Α	Α
1982	Α	Α	-	Α	Α	В	Α	-	В	В	Α	Α	Α
1983	Α	Α	-	Α	Α	В	Α	-	В	В	Α	Α	Α
1984	Α	Α	-	Α	Α	В	Α	-	В	В	Α	Α	Α
1985	Α	Α	-	Α	Α	В	Α	-	В	В	Α	Α	Α
1986	Α	Α	-	Α	Α	В	Α	-	В	В	Α	Α	Α
1987	Α	Α	-	Α	Α	В	Α	-	В	В	Α	Α	Α
1988	Α	Α	-	Α	Α	В	Α	-	В	В	Α	Α	Α
1989	Α	Α	-	Α	Α	В	Α	-	В	В	Α	Α	Α
1990	Α	Α	-	Α	Α	В	Α	-	В	В	Α	Α	Α
1991	Α	Α	-	Α	Α	В	Α	Α	В	В	Α	В	Α
1992	Α	Α	-	Α	Α	В	Α	Α	В	В	Α	В	Α
1993	Α	Α	-	Α	Α	В	Α	Α	В	В	Α	В	Α
1994	Α	Α	Α	Α	Α	В	Α	Α	В	В	Α	В	Α
1995	Α	Α	Α	Α	Α	В	Α	Α	В	В	Α	В	Α
1996	Α	Α	Α	Α	Α	В	Α	Α	В	В	Α	В	Α
1997	Α	Α	Α	Α	Α	В	Α	Α	В	В	Α	В	Α
1998	Α	Α	Α	Α	Α	В	Α	Α	В	В	Α	В	В
1999	Α	Α	Α	Α	Α	В	Α	Α	В	В	Α	В	В
2000	Α	Α	Α	Α	Α	В	Α	Α	В	В	Α	В	В
2001	Α	Α	Α	Α	Α	В	Α	Α	В	В	Α	В	С
2002	Α	Α	Α	Α	Α	В	Α	Α	В	В	Α	В	С
2003	Α	Α	Α	Α	Α	В	Α	Α	В	В	Α	С	С
2004	Α	Α	Α	Α	Α	В	Α	Α	В	В	Α	С	С
2005	Α	Α	Α	Α	Α	В	Α	Α	В	В	Α	С	С
2006	Α	Α	Α	Α	Α	В	Α	Α	В	В	Α	С	С
2007	Α	Α	Α	Α	Α	В	Α	Α	В	В	Α	С	С
2008	Α	В	Α	Α	Α	В	Α	Α	В	В	Α	С	С
2009	В	В	Α	В	В	В	Α	Α	С	В	Α	С	С

Year	ROAD_FLO	ROAD_FNC	ROUTE	SCH_BUS	SP_JUR	SP_LIMIT	STATE	ST_CASE	SUR_COND	TA_1_CL	TRAF_FLO	TRA_CONT
1975	Α	-	-	-	Α	Α	Α	Α	Α	-	-	Α
1976	Α	-	-	-	В	Α	Α	Α	Α	-	-	Α
1977	Α	-	-	Α	С	В	Α	Α	Α	-	-	Α
1978	Α	-	-	Α	С	В	Α	Α	Α	Α	-	Α
1979	Α	=	-	Α	С	С	Α	Α	Α	Α	-	Α
1980	Α	=	-	Α	С	D	Α	Α	Α	Α	-	Α
1981	Α	Α	-	Α	С	D	Α	Α	Α	Α	-	Α
1982	-	Α	-	Α	С	D	Α	Α	Α	-	-	В
1983	-	Α	-	Α	С	D	Α	Α	Α	-	-	В
1984	-	Α	-	Α	С	D	Α	Α	Α	-	-	В
1985	-	Α	-	Α	С	D	Α	Α	Α	-	-	В
1986	-	Α	-	Α	С	D	Α	Α	Α	-	-	В
1987	-	В	Α	Α	С	D	Α	Α	Α	-	Α	В
1988	-	В	Α	Α	С	D	Α	Α	Α	-	Α	В
1989	-	В	Α	Α	С	D	Α	Α	Α	-	Α	В
1990	-	В	Α	Α	С	D	Α	Α	Α	-	Α	В
1991	-	В	Α	Α	С	D	Α	Α	Α	-	Α	В
1992	-	В	Α	Α	С	D	Α	Α	Α	-	Α	В
1993	-	В	Α	Α	С	D	Α	Α	Α	-	Α	В
1994	-	В	Α	Α	С	D	Α	Α	Α	-	Α	В
1995	-	В	Α	Α	С	D	Α	Α	Α	-	Α	В
1996	-	В	Α	Α	С	D	Α	Α	Α	-	Α	В
1997	-	В	Α	Α	С	D	Α	Α	Α	-	Α	В
1998	-	В	Α	Α	С	D	Α	Α	Α	-	Α	В
1999	-	В	Α	Α	С	D	Α	Α	Α	-	Α	В
2000	-	В	Α	Α	С	D	Α	Α	Α	-	Α	В
2001	-	В	Α	Α	С	D	Α	Α	Α	-	В	В
2002	-	В	Α	Α	С	D	Α	Α	Α	-	В	С
2003	-	В	Α	Α	С	D	Α	Α	Α	-	С	С
2004	-	В	Α	Α	С	D	В	Α	Α	-	С	С
2005	-	В	Α	А	С	D	В	А	Α	-	С	С
2006	-	В	Α	Α	С	D	В	Α	Α	-	С	С
2007	-	В	Α	Α	С	D	В	Α	В	-	С	С
2008	-	В	Α	Α	С	D	В	Α	В	-	С	С
2009	-	В	Α	В	С	D	В	Α	В	-	С	С

Year T	WAY_FL	J_YAWTC	TWAY_ID2	T_CONT_F	VEHICLES	VE_FORMS	VE_TOTAL	WEATHER	WEATHER1, WEATHER2	WRK_ZONE	YEAR
1975	-	-	-	-	-	-	-	Α	-	-	Α
1976	-	-	-	-	Α	Α	-	Α	-	-	Α
1977	-	-	-	-	Α	Α	-	Α	-	-	Α
1978	-	-	-	-	Α	Α	-	Α	-	-	Α
1979	-	-	-	-	Α	Α	-	Α	-	-	Α
1980	-	-	-	-	Α	Α	-	В	-	-	Α
1981	-	-	-	-	Α	Α	-	В	-	-	Α
1982	Α	Α	-	Α	-	В	-	С	-	-	Α
1983	Α	Α	-	Α	-	В	-	С	-	-	Α
1984	Α	Α	-	Α	-	В	-	С	=	-	Α
1985	Α	Α	-	Α	-	В	-	С	=	-	Α
1986	Α	Α	-	Α	-	В	-	С	=	-	Α
1987	-	Α	-	Α	-	В	-	С	=	-	Α
1988	-	Α	-	Α	-	В		С	-	-	Α
1989	-	Α	-	Α	-	В		С	-	-	Α
1990	-	Α	-	Α	-	В		С	-	-	Α
1991	-	Α	-	Α	-	В		С	-	-	Α
1992	-	Α	-	Α	-	В	•	С	=	-	Α
1993	-	Α	-	Α	-	В	-	С	-	-	Α
1994	-	Α	-	Α	-	В	-	С	-	-	Α
1995	-	Α	-	Α	-	В	-	С	-	-	Α
1996	-	Α	-	Α	-	В	-	С	-	-	Α
1997	-	Α	-	Α	-	В	-	С	-	-	Α
1998	-	В	-	Α	-	В	-	С	-	-	В
1999	-	В	-	Α	-	В	-	С	-	-	В
2000	-	В	-	Α	-	В	-	С	-	-	В
2001	-	В	-	Α	-	В	-	С	-	-	В
2002	-	В	-	Α	-	В	-	С	-	-	В
2003	-	С	-	Α	-	В	-	С	-	-	В
2004	-	С	С	Α	-	В	-	С	-	-	В
2005	-	С	С	Α	-	В	-	С	-	-	В
2006	-	С	С	Α	-	В	Α	С	-	-	В
2007	-	С	С	Α	-	В	Α	D	Α	-	В
2008	-	С	С	Α	-	В	Α	D	А	-	В
2009	-	С	С	Α	-	С	В	D	А	Α	С

Atmospheric Conditions

2007 and later

Variable = WEATHER or WEATHER1 or WEATHER2

Element = Blank

- 0 No Additional Atmospheric Conditions
- 1 Clear/Cloud (No Adverse Conditions)
- 2 Rain (Mist)
- 3 Sleet (Hail)
- 4 Snow or Blowing Snow
- 5 Fog, Smog, Smoke
- 6 -Severe Crosswinds
- 7 Blowing Sand, Soil, Dirt
- 8 Other
- 9 Unknown

1982 to 2006

Variable = WEATHER

Element = Blank

- 1 No Adverse Atmospheric Conditions
- 2 Rain (Mist)
- 3 Sleet (Hail)
- 4 Snow
- 5 Fog
- 6 Rain and Fog
- 7 Sleet and Fog
- 8 Other: Smog, Smoke, Blowing Sand or Dust
- 9 Unknown

(Continued on Next Page)

Atmospheric Conditions (Continued)

1980 to 1981

```
Variable =
            WEATHER
Element =
                   - Normal
            1
            2
                   - Rain
            3
                   - Sleet
            4
                   - Snow
            5
                   - Fog
            8
                   - Other: Smog, Smoke, Blowing Sand or Dust
                   - Unknown
```

1975 to 1979

```
Variable = WEATHER

Element = 1 - Clear
2 - Rain
3 - Sleet
4 - Snow
7 - Cloudy
9 - Unknown
```

Note: The original documentation for 1979 and earlier data are not consistent with the current data file structure. The codes above will provide the desired results.

See Roadway Surface Conditions

City/County

This is repeated in the Person file.

1975 and later

Variable = CITY

Element = Blanks

0000 - Not Applicable

0001 – 9996 - Use GSA Geographical Codes

9997 - Other 9999 - Unknown

Variable = COUNTY

Element = Blanks

000 - Not Applicable

001 – 996 - Use GSA Geographical Codes

997 - Other 999 - Unknown

Note: GSA geographical codes are some what stable. Occasionally one code will be divided into two codes.

If you need a copy of the current city/county codes contact GSA at 202-501-0176 or 202-219-0077.

Date

2009 and later

Variable = MONTH (Also in the PERSON file and since 1995 in the VEHICLE file)

Element = 01 - 12

Variable = DAY (Also in the PERSON file)

Element = 01 - 31

Note: The element 99 has been removed.

1975 to 2008

Variable = MONTH (Also in the PERSON file and since 1995 in the VEHICLE file)

Element = 01 - 12 - Month of the Crash 1 = January ... 12 = December

99 - Unknown (since 2008)

Variable = DAY (Also in the PERSON file)

Element = 01 - 31 - Day of the Month of the Crash

99 - Unknown

1975 and later

Variable = DAY_WEEK (This variable has been calculated based on the year, month, and day)

Element = 1 - Sunday

- 2 Monday
- 3 Tuesday
- 4 Wednesday
- 5 Thursday
- 6 Friday
- 7 Saturday
- 9 Unknown

Problems have arisen when using the DAY_WEEK variable in files from the years 1983 - 85.

1998 and later

Variable = YEAR

Element = Year in which the crash took place. (4 digits, i.e., 1999)

1975 to 1997

Variable = YEAR

Element = Year in which the crash took place. (2 digits, i.e., 87) (Continued on Next Page)

NHTSA'S TIME OF DAY / DAY OF WEEK CONVENTION			
Classification	Data Year and Code		
Time of Day	1975-later HOUR (<i>Military</i>)		
Daytime (6 a.m. – 5:59 p.m.)	6-17		
Nighttime (6 p.m. – 5:59 a.m.)	0-5, 18-24		
Unknown	99		
Day of Week	DAY_WEEK w/ HOUR		
Weekday 6 a.m. Monday thru 5:59 p.m. Friday	(DAY_WEEK=2 and 6<=HOUR<=23) or (DAY_WEEK in (3,4,5)) or (DAY_WEEK =6 and (0<= HOUR <=17 or HOUR 24))		
Weekend 6 p.m. Friday thru 5:59 a.m. Monday	(DAY_WEEK =6 and 18<= HOUR <=23) or (DAY_WEEK in (1,7)) or (DAY_WEEK =2 and (0<= HOUR <=5 or HOUR 24))		
Unknown	(DAY_WEEK =9) or (DAY_WEEK in (2,6) and HOUR =99)		

Holidays - Note: The length of a "FARS holiday" depends on the day on which the holiday occurs. NHTSA uses the following times for holiday analysis:

DAY OF HOLIDAY TIME PERIOD USED FOR ANALYSIS

Sunday or Monday
Tuesday
6 p.m. Friday to 5:59 a.m. Tuesday
Wednesday
6 p.m. Friday to 5:59 a.m. Wednesday
Wednesday
6 p.m. Tuesday to 5:59 a.m. Thursday
6 p.m. Wednesday to 5:59 a.m. Monday
Friday or Saturday
6 p.m. Thursday to 5:59 a.m. Monday

The following table gives the holiday periods from 1982 to 2010. The number of whole days in the holiday period is shown in parentheses.

YEAR	NEW YEAR'S DAY	MEMORIAL DAY	FOURTH OF JULY	LABOR DAY	THANKSGIV ING DAY	CHRISTMAS DAY
1982	6 p.m. Thu.	6 p.m. Fri.	6 p.m. Fri.	6 p.m. Fri.	6 p.m. Wed.	6 PM Thu.
	12/31/1981 to	05/28/1982 to	07/02/1982 to	09/03/1982 to	11/24/1982 to	12/23/1982 to
	5:59 a.m. Mon.	5:59 a.m. Tue.	5:59 a.m. Tue.	5:59 a.m. Tue.	5:59 a.m. Mon.	5:59 a.m. Mon.
	01/04/1982 (3)	06/01/1982 (3)	07/06/1982 (3)	09/07/1982 (3)	11/29/1982 (4)	12/27/1982 (3)
1983	6 p.m. Thu.	6 p.m. Fri.	6 p.m. Fri.	6 p.m. Fri.	6 p.m. Wed.	6 p.m. Fri.
	12/30/1982 to	05/27/1983 to	07/01/1983 to	09/02/1983 to	11/23/1983 to	12/23/1983 to
	5:59 a.m. Mon.	5:59 a.m. Tue.	5:59 a.m. Tue.	5:59 a.m. Tue.	5:59 a.m. Mon.	5:59 a.m. Tue.
	01/03/1983 (3)	05/31/1983 (3)	07/05/1983 (3)	09/06/1983 (3)	11/28/1983 (4)	12/27/1983 (3)
1984	6 p.m. Fri.	6 p.m. Fri.	6 p.m. Tue.	6 p.m. Fri.	6 p.m. Wed.	6 p.m. Fri.
	12/30/1983 to	05/25/1984 to	07/03/1984 to	08/31/1984 to	11/21/1984 to	12/21/1984 to
	5:59 a.m. Tue.	5:59 a.m. Tue.	5:59 a.m. Thu.	5:59 a.m. Tue.	5:59 a.m. Mon.	5:59 a.m. Wed.
	01/03/1984 (3)	05/29/1984 (3)	07/05/1984 (1)	09/04/1984 (3)	11/26/1984 (4)	12/26/1984 (4)
1985	6 p.m. Fri.	6 p.m. Fri.	6 p.m. Wed.	6 p.m. Fri.	6 p.m. Wed.	6 p.m. Tue.
	12/28/1984 to	05/24/1985 to	07/03/1985 to	08/30/1985 to	11/27/1985 to	12/24/1985 to
	5:59 a.m. Wed.	5:59 a.m. Tue.	5:59 a.m. Mon.	5:59 a.m. Tue.	5:59 a.m. Mon.	5:59 a.m. Thu.
	01/02/1985 (4)	05/28/1985 (3)	07/08/1985 (4)	09/03/1985 (3)	12/02/1985 (4)	12/26/1985 (1)
1986	6 p.m. Tue.	6 p.m. Fri.	6 p.m. Thu.	6 p.m. Fri.	6 p.m. Wed.	6 p.m. Wed.
	12/31/1985 to	05/23/1986 to	07/03/1986 to	08/29/1986 to	11/26/1986 to	12/24/1986 to
	5:59 a.m. Thu.	5:59 a.m. Tue.	5:59 a.m. Mon.	5:59 a.m. Tue.	5:59 a.m. Mon.	5:59 a.m. Mon.
	01/02/1986 (1)	05/27/1986 (3)	07/07/1986 (3)	09/02/1986 (3)	12/01/1986 (4)	12/29/1986 (4)
1987	6 p.m. Wed.	6 p.m. Fri.	6 p.m. Thu.	6 p.m. Fri.	6 p.m. Wed.	6 p.m. Thu.
	12/31/1986 to	05/22/1987 to	07/02/1987 to	09/04/1987 to	11/25/1987 to	12/24/1987 to
	5:59 a.m. Mon.	5:59 a.m. Tue.	5:59 a.m. Mon.	5:59 a.m. Tue.	5:59 a.m. Mon.	5:59 a.m. Mon.
	01/05/1987 (4)	05/26/1987 (3)	07/06/1987 (3)	09/08/1987 (3)	11/30/1987 (4)	12/28/1987 (3)
1988	6 p.m. Thu.	6 p.m. Fri.	6 p.m. Fri.	6 p.m. Fri.	6 p.m. Wed.	6 p.m. Fri.
	12/31/1987 to	05/27/1988 to	07/01/1988 to	09/02/1988 to	11/23/1988 to	12/23/1988 to
	5:59 a.m. Mon.	5:59 a.m. Tue.	5:59 a.m. Tue.	5:59 a.m. Tue.	5:59 a.m. Mon.	5:59 a.m. Tue.
	01/04/1988 (3)	05/31/1988 (3)	07/05/1988 (3)	09/06/1988 (3)	11/28/1988 (4)	12/27/1988 (3)
1989	6 p.m. Fri.	6 p.m. Fri.	6 p.m. Fri.	6 p.m. Fri.	6 p.m. Wed.	6 p.m. Fri.
	12/30/1988 to	05/26/1989 to	06/30/1989 to	09/01/1989 to	11/22/1989 to	12/22/1989 to
	5:59 a.m. Tue.	5:59 a.m. Tue.	5:59 a.m. Wed.	5:59 a.m. Tue.	5:59 a.m. Mon.	5:59 a.m. Tue.
	01/03/1989 (3)	05/30/1989 (3)	07/05/1989 (4)	09/05/1989 (3)	11/27/1989 (4)	12/26/1989 (3)
1990	6 p.m. Fri.	6 p.m. Fri.	6 p.m. Tue.	6 p.m. Fri.	6 p.m. Wed.	6 p.m. Fri.
	12/29/1989 to	05/25/1990 to	07/03/1990 to	08/31/1990 to	11/21/1990 to	12/21/1990 to
	5:59 a.m. Tue.	5:59 a.m. Tue.	5:59 a.m. Thu.	5:59 a.m. Tue.	5:59 a.m. Mon.	5:59 a.m. Wed.
	01/02/1990 (3)	05/29/1990 (3)	07/05/1990 (1)	09/04/1990 (3)	11/26/1990 (4)	12/26/1990 (4)
1991	6 p.m. Fri.	6 p.m. Fri.	6 p.m. Wed.	6 p.m. Fri.	6 p.m. Wed.	6 p.m. Tue.
	12/28/1930 to	05/24/1991 to	07/03/1991 to	08/30/1991 to	11/27/1991 to	12/24/1991 to
	5:59 a.m. Wed.	5:59 a.m. Tue.	5:59 a.m. Mon.	5:59 a.m. Tue.	5:59 a.m. Mon.	5:59 a.m. Thu.
	01/02/1991 (4)	05/28/1991 (3)	07/08/1991 (4)	09/03/1991 (3)	12/02/1991 (4)	12/26/1991 (1)
1992	6 p.m. Tue.	6 p.m. Fri.	6 p.m. Thu.	6 p.m. Fri.	6 p.m. Wed.	6 p.m. Thu.
	12/31/1991 to	05/22/1992 to	07/02/1992 to	09/04/1992 to	11/25/1992 to	12/24/1992 to
	5:59 a.m. Thu.	5:59 a.m. Tue.	5:59 a.m. Mon.	5:59 a.m. Tue.	5:59 a.m. Mon.	5:59 a.m. Mon.
	01/02/1992 (1)	05/26/1992 (3)	07/06/1992 (3)	09/08/1992 (3)	11/30/1992 (4)	12/28/1992 (3)
1993	6 p.m. Thu.	6 p.m. Fri.	6 p.m. Fri.	6 p.m. Fri.	6 p.m. Wed.	6 p.m. Thu.
	12/31/1992 to	05/28/1993 to	07/02/1993 to	09/03/1993 to	11/24/1993 to	12/23/1993 to
	5:59 a.m. Mon.	5:59 a.m. Tue.	5:59 a.m. Tue.	5:59 a.m. Tue.	5:59 a.m. Mon.	5:59 a.m. Mon.
	01/04/1993 (3)	06/01/1993 (3)	07/06/1993 (3)	09/07/1993 (3)	11/29/1993 (4)	12/27/1993 (3)

YEAR	NEW YEAR'S DAY	MEMORIAL DAY	FOURTH OF JULY	LABOR DAY	THANKSGIVING DAY	CHRISTMAS DAY
1994	12/30/1993 to 5:59 a.m. Mon.	6 p.m. Fri. 05/27/1994 to 5:59 a.m. Tue. 05/31/1994 (3)	6 p.m. Fri. 07/01/1994 to 5:59 a.m. Tue. 07/05/1994 (3)	6 p.m. Fri. 09/02/1994 to 5:59 a.m. Tue. 09/06/1994 (3)	6 p.m. Wed. 11/23/1994 to 5:59 a.m. Mon. 11/28/1994 (4)	6 p.m. Fri. 12/23/1994 to 5:59 a.m. Tue. 12/27/1994 (3)
1995	12/30/1994 to 5:59 a.m. Tue.	6 p.m. Fri. 05/26/1995 to 5:59 a.m. Tue. 05/30/1995 (3)	6 p.m. Fri. 06/30/1995 to 5:59 a.m. Wed. 07/05/1995 (4)	6 p.m. Fri. 09/01/1995 to 5:59 a.m. Tue. 09/05/1995 (3)	6 p.m. Wed. 11/22/1995 to 5:59 a.m. Mon. 11/27/1995 (4)	6 p.m. Fri. 12/22/1995 to 5:59 a.m. Tue. 12/26/1995 (3)
1996	12/29/1995 to 5:59 a.m. Tue.	6 p.m. Fri. 05/24/1996 to 5:59 a.m. Tue. 05/28/1996 (3)	6 p.m. Wed. 07/03/1996 to 5:59 a.m. Mon. 07/08/1996 (4)	6 p.m. Fri. 08/30/1996 to 5:59 a.m. Tue. 09/03/1996 (3)	6 p.m. Wed. 11/27/1996 to 5:59 a.m. Mon. 12/02/1996 (4)	6 p.m. Tue. 12/24/1996 to 5:59 a.m. Thu. 12/26/1996 (1)
1997	12/31/1996 to 5:59 a.m. Thu.	6 p.m. Fri. 05/23/1997 to 5:59 a.m. Tue. 05/27/1997 (3)	6 p.m. Thu. 07/03/1997 to 5:59 a.m. Mon. 07/07/1997 (3)	6 p.m. Fri. 08/29/1997 to 5:59 a.m. Tue. 09/02/1997 (3)	6 p.m. Wed. 11/26/1996 to 5:59 a.m. Mon. 12/01/1997 (4)	6 p.m. Wed. 12/24/1997 to 5:59 a.m. Mon. 12/29/1997 (4)
1998	12/31/1997 to 5:59 a.m. Mon.	6 p.m. Fri. 05/22/1998 to 5:59 a.m. Tue. 05/26/1998 (3)	6 p.m. Thu. 07/02/1998 to 5:59 a.m. Mon. 07/06/1998 (3)	6 p.m. Fri. 09/04/1998 to 5:59 a.m. Tue. 09/08/1998 (3)	6 p.m. Wed. 11/25/1998 to 5:59 a.m. Mon. 11/30/1998 (4)	6 p.m. Thu. 12/24/1998 to 5:59 a.m. Mon. 12/28/1998 (3)
1999	12/31/1998 to 5:59 a.m. Mon.	6 p.m. Fri. 05/28/1999 to 5:59 a.m. Tue. 06/01/1999 (3)	6 p.m. Fri. 07/02/1999 to 5:59 a.m. Tue. 07/06/1999 (3)	6 p.m. Fri. 09/03/1999 to 5:59 a.m. Tue. 09/07/1999 (3)	6 p.m. Wed. 11/24/1999 to 5:59 a.m. Mon. 11/29/1999 (4)	6 p.m. Thu. 12/23/1999 to 5:59 a.m. Mon. 12/27/1999 (3)
2000	12/30/1999 to 5:59 a.m. Mon.	6 p.m. Fri. 05/26/2000 to 5:59 a.m. Tue. 05/30/2000 (3)	6 p.m. Fri. 06/30/2000 to 5:59 a.m. Wed. 07/05/2000 (4)	6 p.m. Fri. 09/01/2000 to 5:59 a.m. Tue. 09/05/2000 (3)	6 p.m. Wed. 11/22/2000 to 5:59 a.m. Mon. 11/27/2000 (4)	6 p.m. Fri. 12/22/2000 to 5:59 a.m. Tue. 12/26/2000 (3)
2001	12/28/2000 to 5:59 a.m. Wed.	6 p.m. Fri. 05/25/2001 to 5:59 a.m. Tue. 05/29/2001 (3)	6 p.m. Tue. 07/03/2001 to 5:59 a.m. Thu. 07/05/2001 (1)	6 p.m. Fri. 08/31/2001 to 5:59 a.m. Tue. 09/04/2001 (3)	6 p.m. Wed. 11/21/2001 to 5:59 a.m. Mon. 11/26/2001 (4)	6 p.m. Fri. 12/21/2001 to 5:59 a.m. Wed. 12/26/2001 (4)
2002	12/28/2001 to 5:59 a.m. Wed.	6 p.m. Fri. 05/24/2002 to 5:59 a.m. Tue. 05/28/2002 (3)	6 p.m. Wed. 07/03/2002 to 5:59 a.m. Mon. 07/08/2002 (4)	6 p.m. Fri. 08/30/2002 to 5:59 a.m. Tue. 09/03/2002 (3)	6 p.m. Wed. 11/27/2002 to 5:59 a.m. Mon. 12/02/2002 (4)	6 p.m. Tue. 12/24/2002 to 5:59 a.m. Thu. 12/26/2002 (1)
2003	12/31/2002 to 5:59 a.m. Thu.	6 p.m. Fri. 05/23/2003 to 5:59 a.m. Tue. 05/27/2003 (3)	6 p.m. Thu. 07/03/2003 to 5:59 a.m. Mon. 07/07/2003 (3)	6 p.m. Fri. 08/29/2003 to 5:59 a.m. Tue. 09/02/2003 (3)	6 p.m. Wed. 11/26/2003 to 5:59 a.m. Mon. 12/01/2003 (4)	6 p.m. Wed. 12/24/2003 to 5:59 a.m. Mon. 12/29/2003 (4)
2004	12/31/2003 to 5:59 a.m. Mon.	6 p.m. Fri. 05/28/2004 to 5:59 a.m. Tue. 06/01/2004 (3)	6 p.m. Fri. 07/02/2004 to 5:59 a.m. Tue. 07/06/2004 (3)	6 p.m. Fri. 09/03/2004 to 5:59 a.m. Tue. 09/07/2004 (3)	6 p.m. Wed. 11/24/2004 to 5:59 a.m. Mon. 11/29/2004 (4)	6 p.m. Thu. 12/23/2004 to 5:59 a.m. Mon. 12/27/2004 (3)
2005	12/30/2004 to 5:59 a.m. Mon.	6 p.m. Fri. 05/27/2005 to 5:59 a.m. Tue. 05/31/2005 (3)	6 p.m. Fri. 07/01/2005 to 5:59 a.m. Tue. 07/05/2005 (3)	6 p.m. Fri. 09/02/2005 to 5:59 a.m. Tue. 09/06/2005 (3)	6 p.m. Wed. 11/23/2005 to 5:59 a.m. Mon. 11/28/2005 (4)	6 p.m. Fri. 12/23/2005 to 5:59 a.m. Tue. 12/27/2005 (3)

YEAR	NEW YEAR'S DAY	MEMORIAL DAY	FOURTH OF JULY	LABOR DAY	THANKSGIV ING DAY	CHRISTMAS DAY
2006	6 p.m. Fri.	6 p.m. Fri.	6 p.m. Fri.	6 p.m. Fri.	6 p.m. Wed.	6 p.m. Fri.
	12/30/2005 to	05/26/2006 to	06/30/2006 to	09/01/2006 to	11/22/2006 to	12/22/2006 to
	5:59 a.m. Tue.	5:59 a.m. Tue.	5:59 a.m. Wed.	5:59 a.m. Tue.	5:59 a.m. Mon.	5:59 a.m. Tue.
	01/03/2006 (3)	05/30/2006 (3)	07/05/2006 (4)	09/05/2006 (3)	11/27/2006 (4)	12/26/2006 (3)
2007	6 p.m. Fri.	6 p.m. Fri.	6 p.m. Tue.	6 p.m. Fri.	6 p.m. Wed.	6 p.m. Fri.
	12/29/2006 to	05/25/2007 to	07/03/2007 to	08/31/2007 to	11/21/2007 to	12/21/2007 to
	5:59 a.m. Tue.	5:59 a.m. Tue.	5:59 a.m. Thu.	5:59 a.m. Tue.	5:59 a.m. Mon.	5:59 a.m. Wed.
	01/02/2007 (3)	05/29/2007 (3)	07/05/2007 (1)	09/04/2007 (3)	11/26/2007 (4)	12/26/2007 (4)
2008	6 p.m. Fri.	6 p.m. Fri.	6 p.m. Thu.	6 p.m. Fri.	6 p.m. Wed.	6 p.m. Wed.
	12/28/2007 to	05/23/2008 to	07/03/2008 to	08/29/2008 to	11/26/2008 to	12/24/2008 to
	5:59 a.m. Wed.	5:59 a.m. Tue.	5:59 a.m. Mon.	5:59 a.m. Tue.	5:59 a.m. Mon.	5:59 a.m. Mon.
	01/02/2008 (4)	05/27/2008 (3)	07/07/2008 (3)	09/02/2008 (3)	12/01/2008 (4)	12/29/2008 (4)
2009	6 p.m. Wed.	6 p.m. Fri.	6 p.m. Thu.	6 p.m. Fri.	6 p.m. Wed.	6 p.m. Thu.
	12/31/2008 to	05/22/2009 to	07/02/2009 to	09/04/2009 to	11/25/2009 to	12/24/2009 to
	5:59 a.m. Thu.	5:59 a.m. Tue.	5:59 a.m. Mon.	5:59 a.m. Tue.	5:59 a.m. Mon.	5:59 a.m. Mon.
	01/05/2009 (4)	05/26/2009 (3)	07/06/2009 (3)	09/08/2009 (3)	11/30/2009 (4)	12/28/2009 (3)
2010	6 p.m. Thu	6 p.m. Fri.	6 p.m. Fri.	6 p.m. Fri.	6 p.m. Wed.	6 p.m. Thu.
	12/31/2009 to	05/28/2010 to	07/02/2010 to	09/03/2010 to	11/24/2010 to	12/23/2010 to
	5:59 a.m. Mon.	5:59 a.m. Tue.	5:59 a.m. Tue.	5:59 a.m. Tue.	5:59 a.m. Mon.	5:59 a.m. Mon.
	01/04/2010 (3)	06/01/2010 (3)	07/06/2010 (3)	09/07/2010 (3)	11/29/2010 (4)	12/27/2010 (3)

Drunk Driver

1975 and later

Variable = DRUNK DR

Element = Number of drunk drivers involved in the fatal crash.

This is a derived variable. Data from the Vehicle file are analyzed and if there is sufficient information to conclude that a driver was drunk, i.e., if the blood alcohol concentration (BAC) is positive, or if the police reported alcohol involvement, then the driver is counted as a drunk driver. A driver being charged with an alcohol violation by itself does not have the driver counted as a drunk driver. Note that alcohol data is often missing. For that reason this variable may undercount the actual number of drunk drivers. For detailed analysis of alcohol involvement, the alcohol files should be used.

A crash is alcohol-involved if a driver, pedestrian, or pedal cyclist involved in the crash has (1) police-reported alcohol involvement, or (2) a positive alcohol test result.

From 1975 to 1993 the maximum number of drunk drivers was 6. Virtually all crashes have no more than two drunk drivers.

Two useful partitions of this variable are:

- (1) no drunk drivers, one or more drunk drivers involved, and
- (2) no drunk drivers, one drunk driver, multiple drunk drivers

In the early years of FARS, especially 1975 and 1976, the alcohol data must be used with care. In these two years no drunk drivers were identified for North Dakota. In 1975/76 Alabama, Mississippi, New Mexico, North Carolina, Texas, and West Virginia have a reported drunk driver rate for fatal crashes of less than 5 percent. In 1979 the data from these States reports a drunk-driver rate for fatal crashes between 18.5 percent and 43 percent.

Note: The DRUNK_DR element on the CRASH level has been incorrectly derived since 1999. Since then, it was derived based on all person types rather than based on Drivers only. Furthermore, the variable name (DRUNK_DR) implies that the individual was drunk, however, it actually captures those individuals whom the police reported alcohol involvement OR who tested positive for alcohol (i.e. their blood alcohol concentration was .01 g/dL or greater). Please note that beginning with the 2008 Final file, which will be released in the summer of 2010, DRUNK_DR will be derived for Drivers only.

Fatalities

1975 and later

Variable = FATALS

Element = Number of fatalities that occurred in the crash.

The variable FATALS is equivalent to looking at the sum from the Person file where INJ_SEV = 4. In 1985, 1981, 1978 and 1975, on <u>rare</u> occasions the value of FATALS is set at zero. That is, there are no fatality injured individuals in the Person file. In order to match NHTSA's count of fatalities this number must be used.

However, by definition there must have been at least one fatality to be in FARS. This leads to an apparent contradiction. Depending on the purpose at hand a program statement similar to:

"IF (FATALS EQ 0) THEN FATALS = 1" could help correct the problem. One can reason that at least one fatality must have occurred in the crash or else it would not be listed in FARS. However, it is possible that more than one fatality occurred in one or more of these crashes.

Note: That the variable DEATHS under the heading Fatalities, in the Vehicle file, provides the number of fatalities in each vehicle involved in the crash.

Fatality Counts

One is often required to count the number of fatalities that have a given set of attributes that are contained in the Vehicle or Person files, for example, to count the number of crashes where the driver was drowsy, sleepy, asleep, or fatigued. The drowsy-driver information is found in the Vehicle file using the related factors - driver level variables, DR_CF1-DR_CF4. If one does a conventional merge of the Accident file with the Vehicle file and uses the proc freq to obtain the frequency/counts one will get a count of the vehicles with a drowsy driver not a count of the crashes with a drowsy driver. The SAS code below will provide the correct count for 1992 data. Note in 1992 there were only three driver-level-related factors DR_CF1, DR_CF2, and DR_CF3.

Sample SAS code:

```
LIBNAME FARS92 'enter the path name for the FARS data here';
                 /* THIS PROGRAM COUNTS THE NUMBER OF FATALITIES
          FOR 1992 THAT INVOLVED A SLEEPY, FATIGUED, OR DROWSY DRIVER */
DATA VEH:
SET FARS92.VEHICLE (KEEP=ST CASE DR CF1 DR CF2 DR CF3);
      BY ST_CASE: /*REQUIRED TO GET FIRST.ST_CASE & LAST.ST_CASE*/
      IF FIRST.ST_CASE THEN COUNT =0;
/*RETAIN DOES NOT RESET COUNT TO ZERO UNTIL THERE IS A NEW ST_CASE*/
      RETAIN COUNT:
IF ((DR_CF1 EQ 1) OR (DR_CF2 EQ 1) OR (DR_CF3 EQ 1)) THEN COUNT =1;
      IF LAST.ST_CASE AND (COUNT EQ 1) THEN OUTPUT;
RUN:
DATA ACC;
SET FARS92.ACCIDENT (KEEP = ST CASE FATALS);
DATA ACC VEH:
      MERGE ACC (IN=A) VEH (IN=V);
      BY ST CASE;
      IF A AND V:
/* THE VARIABLE ONE IS SET TO 1 EVERY TIME A CRASH INVOLVES A DROWSY DRIVER */
      _{ONE} = 1;
RUN:
PROC FREQ DATA = ACC VEH;
      TABLES _ONE_;
/* THE VARIABLE _ONE_ IS MULTIPLIED BY FATALS, THE NUMBER OF
FATALITIES INVOLVED IN THE CRASH */
      WEIGHT FATALS:
RUN:
```

Federal Aid System

1994 and later

Variable = NHS

Element = Blank

- 0 This Section is not on the National Highway System
- 1 This Section is on the National Highway System
- 9 Unknown

1987 to 1993

Variable = FED_AID

Element = 1 - Interstate

- 2 Federal Aid Primary (other than interstate)
- 3 Federal Aid Urban
- 4 Federal Aid Secondary (rural only)
- 5 Non-Federal Aid
- 9 Unknown

1982 to 1986

Variable = FED AID

Element = 1 - Interstate

- 2 Other Federal Aid Primary
- 3 Federal Aid Secondary
- 4 Federal Aid Urban Arterials
- 5 Federal Aid Urban Collectors
- 6 Non-Federal Aid Arterials
- 7 Non-Federal Aid Collectors
- 8 Non-Federal Aid Local
- 9 Unknown

Federal Aid System (Continued)

1978 to 1981

```
Variable =
             TA_1_CL
Element =
             1
                    - Interstate
             2
                    - Other Federal Aid Primary
             3
                    - Federal Aid Secondary
                    - Federal Aid Urban Arterials
             4
             5
                    - Federal Aid Urban Collectors
             6
                    - Non-Federal Aid Arterials
             7
                    - Non-Federal Aid Collectors
                    - Non-Federal Aid Local
             9
                    - Unknown
```

1975 to 1977

Variable = TA_1_CL

The variable is in the file, but has not been initialized, i.e., no data for this variable. This may be due to the extensive revisions by the Federal Highway Administration (FHWA) in 1977, which caused extensive modifications to this field for all data before 1978.

Global Position

[The Global Position data are not contained in the public FARS files.]

1999 and later

Variable = LATITUDE

Element = DDMMSSSS (DD MM SS.SS – Degrees/Minutes/Seconds)

This is character data of numerals not numeric data.

Where DD are Degrees: Blank

17 - 71 - Actual Value

- Not Available (if State exempt)

99 - Unknown

Where MM are Minutes: Blank

00 - 59 - Actual Value

88 - Not Available (if State exempt)

99 - Unknown

Where SS.SS are Seconds: Blank

00.00 - 59.99- Actual Value

Not Available (if State exempt)

Unknown

For "Unknown" code All 99 99 99.99

For "Not Available code 88 88 88.88 (If exempt from entering this data)

If the element is 12345678 then:

12 are the number of degrees / 88 Not Available / 99 Unknown

34 are the number of minutes / 88 Not Available / 99 Unknown

5678 are the number of seconds with a decimal point between the 6 and 7.

8888 - Not Available / 9999 Unknown

88888888 - Not available 99999999 - Unknown

In 1999 less than 0.5 percent of the crashes had data for this variable. It is suggested that before one uses this variable that this variable be examined by State and year.

Global Position (Continued)

Variable = LONGITUD

Element = DDDMMSSSS (DDD MM SS.SS – Degrees/Minutes/Seconds)

Where DDD are Degrees:

Blank

065 - 178 Actual Value

Not Available (if State exempt)

999 Unknown

Where MM are Minutes:

Blank

00 - 59 Actual Value

Not Available (if State exempt)

99 Unknown

Where SS.SS are Seconds:

Blank

00.00 – 59.99 Actual Value

88.88 Not Available (if State exempt)

99.99 Unknown

For "Unknown" code All 999 99 99.99

For "Not Available code 888 88 88.88 (If exempt from entering this

data)

If the element is 123456789 then:

123 are the number of degrees / 888 Not Available / 999 Unknown 45 are the number of minutes / 88 Not Available / 99 Unknown

6789 are the number of seconds with a decimal point between the 7 and 8.

8888 Not Available / 9999 Unknown

88888888 Not Available 99999999 Unknown

In 1999 less than 0.5 percent of the crashes had data for this variable. It is suggested that before one uses this variable that this variable be examined by State and year.

Harmful Event

This is repeated in the Vehicle file and Person file.

2004 and later

Variable = HARM_EV

First harmful event applies to the crash. The most harmful event variable M_HARM applies to the vehicle. Harmful events are judgment calls of the FARS analysts based on the data within the police crash report. Note that Most Harmful Event M_HARM was not collected prior to 1979.

Element =

01 - Overturn/Rollover

This element is used if a vehicle rotates 90 degrees or more, side-to-side or end-to-end, producing the first damage or injury. For motorcycles, laying the motorcycle down on its side is sufficient to code overturn if damage or injury is produced.

02 - Fire/Explosion

03 - Immersion

04 - Gas Inhalation

This element includes injury or death from carbon monoxide fumes leaking from a motor vehicle in transport.

05 - Fell/Jumped from Vehicle

The element is used when falling or jumping (not suicide) from the vehicle is the first event causing damage or injury. For example, a passenger of a motor vehicle in transport leans against the car door, it opens and the passenger falls out and is injured by the fall.

06 - Injured in Vehicle

Use where an occupant is injured during an unstabilized situation without a collision, Examples: a pickup truck stops short and its load crashes through the passenger compartment, injuring or killing the driver, or a part of the engine comes loose and bounces back into its own vehicle.

07 - Other Non-Collision

As an example, driving off a cliff where damage is not the result of an overturn or collision with an object

- 08 Pedestrian
- 09 Pedalcycle
- 10 Railway Train
- 11 Animal

This element is used for collisions with animals (domesticated or wild) that are not themselves being used as transportation or to draw a wagon, cart, or other transport device. See element 49 for ridden animals and animals drawing transport devices. See Driver Level-Related Factor. - 83 – Live Animal in Road to determine if it applies.

12 - Motor Vehicle in Transport on Same Roadway

Use this element when one motor vehicle collides with another motor vehicle on an undivided highway or the same side of a divided highway.

13 - Motor Vehicle in Transport on Other Roadway

This element differs from Element 12 in that it applies to events where a vehicle leaves one roadway and enters a different roadway, having a collision with a motor vehicle in transport in a different roadway. Example: one vehicle travels across the median of a divided highway, enters oncoming traffic, and is struck; or when a vehicle traveling on an overpass leaves the trafficway and strikes or is stuck by vehicle traveling on a trafficway below.

Element 13 should not be used in an "at intersection crash" (where the First Harmful Event occurs in the intersection).

2004 and later

14 - Parked Motor Vehicle (not In Transport)

This element refers to the collision of a motor vehicle in transport with a motor vehicle not in transport. Parked motor vehicle includes vehicles parked outside the roadway and those parked in the roadway in lanes not designed for travel at the time of crash. (Do not include Vehicle/Driver Level information for the parked vehicle. Do include Person Level information if there were occupants in the vehicle.). Occupants of parked motor vehicles are coded Non-motorists.

15 - Non-Motorist on Personal Conveyance

A personal conveyance is (1) a human-powered, non-motorized device not propelled by pedaling, (2) such devices even when motorized. Includes ride-able toys (roller skates, inline skates, skateboards, skates, baby carriages, scooters, toy wagons), motorized ride-able toys (motorized skateboard, motorized scooter, motorized toy car), devices for personal mobility assistance (Segway-style devices, motorized and non-motorized wheelchairs, handicapped scooters).

Exclusions: Golf carts, low-speed vehicles (LSV), go-carts, mini-bikes are excluded because they are motor vehicles (see Collision with Motor Vehicle Elements.)

16 - Thrown or Falling Object

This element is a non-collision event and, unless there is another collision during the crash, IMPACT POINTS for the vehicle involved must be coded 00 Examples: falling tree/rock, dropping/throwing something off bridge, throwing a snowball. However, it does not have to come from above, excludes cataclysms.

17 - Boulder

This element is a rock of sufficient mass that when struck by a motor vehicle moves very little and remains basically intact. It may be considered as a fixed object.

18 - Other Object (not fixed)

This element is used for fallen trees, already lying in roadway; construction cones or barrels on road (temporary).

See Element 45- Working Construction, Maintenance or Utility Vehicles for transport devices used as equipment (i.e., cherry picker at work, paint striper at work, etc.).

19 - Building

20 - Impact Attenuator/Crash Cushion

This element is used if a device for controlling the absorption of energy is released during vehicle collision ("crash cushions"). Its most common application involves the protection of fixed roadside objects such as bridge piers, elevated gores at exit ramps, etc. Examples include barrels filled with water or sand, and plastic collapsible structures.

21 - Bridge Pier or Abutment

This element refers to support structures most likely to be struck by vehicles passing under bridges (see element 43-Other Fixed Object for vehicles striking the bottom of a bridge while traveling on a trafficway underneath it). If the vehicle first strikes a concrete barrier protecting a bridge pier or abutment, use element 25-Concrete Traffic Barrier.

Bridge Pier – a square or round column of stone, concrete, brick, steel, or wood for supporting a bridge between abutments.

Bridge Abutment – wall supporting the ends of a bridge generally retaining or supporting the embankment under bridge ends and composed of stone, concrete, brick, or wood. (*Includes wing-walls*.)

22 - Bridge Parapet End

This element is used for components of the upper portion of bridges. The end of a low wall which runs along the outer most edge of the roadway or sidewalk on the bridge and usually composed of brick, stone, or concrete. The term "balustrade" is often used synonymously with "parapet."

2004 and later

23 - Bridge Rail

This element is for components of the upper portion of bridges. A wooden, brick, stone, concrete, or metal fence-like wall which runs along the outermost edge of the roadway or sidewalk on the bridge or a rail constructed along the top of a parapet.

- a) A bridge does not need to support another roadway. It may be an overpass for a train or even for a viaduct (water conduit).
- b) See bridge components diagram for bridge elements 21, 22 and 23.
- c) Barriers as in elements 24, 25 and 26 refer to a physical structure such as a guardrail, a concrete safety barrier or a rock wall that has the primary function of preventing cross-median travel by deflecting and redirecting vehicles along the roadway on which they were traveling. Therefore, trees, curbing, rumble strips, and drain depressions are not barriers.

Element 50 (Bridge Overhead Structure) is used when striking the bottom of a bridge while traveling on a trafficway underneath it.

24 - Guardrail Face

This element represents a low barrier running along the edge of a road shoulder either on the right or the left and which has the primary longitudinal structure composed of metal (plates, cable, mesh, box beam, etc.).

A guardrail is differentiated from element 25-Concrete Traffic Barrier by the material making up the greatest part of the longitudinal portion of the structure. In the case of guardrails, these are metal whereas in concrete barriers these are concrete (including concrete rails). Guardrails that serve as bridge rails should be coded 23 - Bridge Rail.

25 - Concrete Traffic Barrier

Refers to the longitudinal traffic barriers constructed of concrete and located on the outside of the road surface, in a median, or in gore areas. This includes all temporary concrete barriers regardless of location (i.e., temporary Jersey barrier on a bridge being used to control traffic during bridge repair/construction). Concrete walls (vertical side surfaces) do not apply here; see element 39-Wall. When a vehicle is traveling under a bridge and strikes a concrete barrier used to protect the bridge pier or abutment, use element 25.

26 - Other Traffic Barrier

This element is used for all other longitudinal barriers such as wood or rock and unknown barrier composition types.

27 - Highway/Traffic Sign Post

This element is used when the post supporting a traffic sign, or the sign itself, is hit by a motor vehicle in transport. Includes mile markers. (See element 46 for traffic signal supports.)

28 - Overhead Sign Support/Sign

This element is used when the sign supported is above the highway. The difference between elements 27 and 28 is the location of the sign (overhead or the side of the road).

29 - Luminary/Light Support

This element refers to supports for highway lighting systems, not including other private lighting systems (e.g., parking lot lights). Support does not include other fixed objects to which lighting is affixed (e.g., telephone poles).

30 - Utility Pole

Electrical, telephone, cable and other utility pole supports.

2004 and later

31 - Other Post, Other Pole, or Other Support

This element is used for posts other than highway signs. (e.g., reflectors on poles along side of roadway, parking meters, flag poles, etc.). (For mailbox posts, use element 53 – Mail Box (since 2004))

32 - Culvert

This element is any structure entirely under the roadway (*driveway or entranceway*) and less than 20 feet in span measured along the center line of the roadway.

33 - Curb

This element is a concrete or asphalt structure up to 12 inches in height, which borders the roadway. It provides drainage control and pavement edge delineation. The face of the curb may be sloped or vertical. Be careful that the PAR provides some indication that damage has occurred when a vehicle strikes a curb.

- 34 Ditch
- 35 Embankment Earth
- 36 Embankment Rock, Stone, or Concrete

37 - Embankment - Material Type Unknown

Element 35-37 (Embankments) are raised structures to hold back water, to carry a roadway, or the result of excavation or washout (including erosion) that may be faced with earth (element 35) or rock (sometimes called a berm), stone or concrete (element 36). An embankment can usually be differentiated from a wall by its incline, whereas a wall is usually vertical. However, there are exceptions such as a retaining wall which may be inclined or a vertical embankment caused by a natural event such as a washout.

In crashes involving a field approach or crossing, if in doubt about when to use elements 32, 34 (*Culvert/Ditch*) or elements 35-37 (*Embankment*), use this criteria:

- a) Use element 32, 34 if the driver would not have been able to recover from the ditch even if there had been no field approach *(crossing)*.
- b) Use element 35, 36, 37 if the driver would have been able to recover from the ditch, but struck the field approach *(crossing)* prior to doing so.
- c) Use element 35, 36, 37 if it is not known whether or not the driver would have been able to recover from the ditch and a field approach *(crossing)* is involved.

38 - Fence

This element includes the fence posts. A fence can be made of wood, chain link, stone, etc. (not shrub hedges serving as containment for property).

39 - Wall

This element is a primarily vertical (\pm 15 degrees from vertical) structure composed of concrete, metal, timber, or stone which is not part of a building or a fence but typically is used for retaining earth, abating noise, and separating areas but not for containment as in the primary function of a fence. Also not included as walls are wing-walls, which are attached to ends of bridge abutments and extend back at an angle from the roadway. Wing-walls should be coded as element 21.

40 - Fire Hydrant

41 - Shrubbery

42 - Tree (Standing Tree Only)

This element is used when a vehicle strikes a standing tree. If a vehicle strikes a tree lying in the roadway, use element 18 – Other Object (Not Fixed). If a tree falls on a vehicle as it is passing by, use element 16 – Thrown or Falling Object.

2004 and later

43 - Other Fixed Object

This is used when the object is fixed (considered a permanent structure) and is not described by any of the other fixed object elements, includes utility wires and guy wires attached to utility poles.

44 - Pavement Surface Irregularity

Potholes, grooves, and grates are examples.

45 - Working Construction, Maintenance or Utility Vehicles

This element is used when the motor vehicle in transport strikes a construction, maintenance, or utility vehicle, which is working and not "in transport." Examples: cherry picker working on the telephone lines, a paint striper vehicle painting lines on the road, a tractor mowing grass on trafficway, a county/state snow plow plowing snow, a highway dump truck dumping asphalt for a new travel lane, etc. Note: Before 2004, this element was called "Transport Device Used as Equipment." It included other working activities in addition to construction, maintenance, and utility work on trafficways. From 2004 forward, element 45 excludes working activities other than highway construction, maintenance or utility vehicles (e.g., garage truck picking up trash, mail/delivery trucks while making deliveries, personal vehicles plowing snow, police vehicles at a construction work site, etc.). Use Related Factors Vehicle Level element 42-Other Working Vehicle (Not Construction, Maintenance, Utility, Police, Fire, or EMS Vehicle) to identify these vehicles.

If a police, fire, or emergency medical vehicle is struck on the roadway while at the scene of a crash, at a traffic stop, as traffic control, or at a construction/maintenance site. The question becomes, Has its function changed from being a motor vehicle in transport to a working vehicle?" The answer is "No." These situations are treated as motor vehicles in transport striking another motor vehicle in transport (elements 12 or 13 are used). Use Related Factors – Vehicle Level element 41 – Police, Fire, or EMS Vehicle Working at the Scene of an Emergency or Performing Other Traffic Control Activities to identify that this vehicle was struck while performing these work activities.

Taxis/limousines and commercial buses, etc., are always considered to be "in transport" because their primary work function is to transport people from one place to another. (See elements 12, 13, or 14.)

46 - Traffic Signal Support/Signal

47 - Vehicle Occupant Struck or Run Over by Own Vehicle (since 1997)

Use this element when an occupant falls or comes out of a vehicle and is struck or run over by that vehicle. This does not apply to occupants ejected during overturns.

48 - Collision With Snow Bank

Used when snowfall and/or road plowing creates essentially fixed barriers of snow/ice which are not snow-covered earth or rock embankments.

49 - Ridden Animal or Animal-Drawn Conveyance

This element is used for collisions with animals being used as transportation. This includes ridden animals and animals (or teams of animals) drawing a transport device (e.g., a horse drawing a sleigh, a team of horses drawing a stagecoach, etc.).

50 - Bridge Overhead Structure

This element is used when a vehicle strikes the bottom of a bridge while traveling on a trafficway underneath the bridge.

2004 and later

51 - Jackknife

This element applies to a condition that occurs to an articulated vehicle, (any vehicle with a trailing unit(s) connected by a hitch, e.g., truck tractor or single-unit truck with one or more trailers, articulated bus, car pulling a boat on a trailer, etc.) while in motion. The condition reflects a loss of control of the vehicle by the driver in which the trailer(s) yaws from its normal straight-line path behind the power unit.

52 - Guardrail End

This element is coded if a vehicle strikes the end of a guardrail. Guardrails can have a separate flat or rounded piece of metal attached to the end of an expanse of guardrail face.

53 - Mail Box

54 - Motor Vehicle Struck by Falling/Shifting Cargo or Anything Set in Motion by Another Motor Vehicle in Transport

- 55 Other Not in-Transport Motor Vehicle (2005 07)
- 55 Motor Vehicle in Motion Ouside the Trafficway (since 2008)
- 57 Cable Barrier (since 2008)

60 - Cargo/Equipment Loss or Shift

This element should not be used for the vehicle setting the object in motion in a collision crash. Element 60 is only used as a first harmful event for non-collision crashes.

61 - Equipment Failure (blown tire, brake failure, etc.)

62 - Separation of Units

This element is used when a trailing unit separates from its power unit or another trailing unit(s) This applies to truck tractors with trailers, a single-unit truck with a trailer, and other vehicles pulling trailers (e.g., car pulling a boat or motorhome).

63 - Ran Off Road - Right

64 - Ran Off Road - Left

These elements 63 and 64 are used if a driver loses control of vehicle and runs off road. Identification of running off road can be determined from diagram. These elements can be used anytime in the event sequence before or after any harmful events.

65 - Cross Median/Centerline

This element is used when a vehicle completely crosses the median and enters the shoulder or travel lanes on the opposite side of a divided highway. It also includes crossing over the enter line of a two-way, undivided highway.

66 - Downhill Runaway

67 - Vehicle Went Airborne

Officer must indicate by narrative or diagram that the vehicle left the ground (excludes simple rollover) because vehicle drove off cliff, propelled into air after striking another vehicle or traversing a berm. Officer states, "launched, vaulted or went airborne." Driving off bridge and landing on road or vehicle below.

99 - Unknown

1982 to 2003

Variables = HARM_EV

Element = 01 - Overturn/Rollover

This element is used if a vehicle rotates 90 degrees or more, side-to-side or end-to-end, producing the first damage or injury. For motorcycles, laying the motorcycle down on its side is sufficient to code overturn if damage or injury is produced.

02 - Fire/Explosion

03 - Immersion

04 - Gas Inhalation

This element includes injury or death from carbon monoxide fumes leaking from a motor vehicle in transport.

05 - Fell from Vehicle (Other Than Cargo/Equipment Loss or Shift)

The element is used when falling or jumping (not suicide) from the vehicle is the first event causing damage or injury. For example, a passenger of a motor vehicle in transport leans against the car door, it opens, and the passenger falls out, and is injured by the fall.

06 - Injured in Vehicle (Other Than Cargo/Equipment Loss or Shift)

Use where an occupant is injured during an un-stabilized situation without a collision, Examples: a pickup truck stops short and its load crashes through passenger compartment, injuring or killing the driver, or a part of the engine comes loose and bounces back into its own vehicle.

07 - Other Non-Collision

As an example, driving off a cliff where damage is not the result of an overturn or collision with an object

- 08 Pedestrian
- 09 Pedalcycle
- 10 Railway Train
- 11 Animal

This element is used for collisions with animals (domesticated or wild) that are not themselves being used as transportation or to draw a wagon, cart or other transport device. See element 49 for ridden animals and animals drawing transport devices. See Driver Level-Related Factor. - 83 – Live Animal in Road to determine if it applies.

12 - Motor Vehicle in Transport on Same Roadway

Use this element when one motor vehicle collides with another motor vehicle on an undivided highway or the same side of a divided highway.

13 - Motor Vehicle in Transport on Other Roadway

This element differs from element 12 in that it applies to events where a vehicle leaves one roadway and enters a different roadway, having a collision with a motor vehicle in transport in a different roadway. Example: One vehicle travels across the median of a divided highway, enters oncoming traffic and is struck; or, when a vehicle traveling on an overpass, leaves the trafficway and strikes or is stuck by a vehicle traveling on a trafficway below.

Element 13 should not be used in an "at intersection crash" (where the First Harmful Event occurs in the intersection).

14 - Parked Motor Vehicle (Not in Transport)

This element refers to the collision of a motor vehicle in transport with a motor vehicle not in transport. Parked motor vehicles include vehicles parked outside the roadway and those parked in the roadway in lanes not designed for travel at the time of crash. (Do not include Vehicle/Driver Level information for the parked vehicle. Do include Person Level information if there were occupants in the vehicle.) Occupants of parked motor vehicles are coded "Non-Motorists."

1982 to 2003

15 - Other Type Non-Motorist

Wheelchair occupants, skateboarders, human-propelled sled riders, as an example.

16 - Thrown or Falling Object

This element is a non-collision event and, unless there is another collision during the crash, IMPACT POINTS for the vehicle involved must be coded "00" Examples: Falling tree/rock, dropping/throwing something off bridge, throwing a snowball. However, it does not have to come from above. Excludes Cataclysms

17 - Boulder

This element is a rock of sufficient mass that when struck by a motor vehicle moves very little and remains basically intact. It may be considered as a fixed object.

18 - Other Object (not fixed)

This element e.g., fallen tree, already laying in roadway; construction cones or barrels on road *(temporary)*.

See element 45- Working Construction, Maintenance or Utility Vehicles for transport devices used as equipment (i.e., cherry picker at work, paint striper at work, etc.).

19 - Building

20 - Impact Attenuator/Crash Cushion

This element is used if a device for controlling the absorption of energy is released during vehicle collision ("crash cushions"). Its most common application involves the protection of fixed roadside objects such as bridge piers, elevated gores at exit ramps, etc. Examples include barrels filled with water or sand, and plastic collapsible structures.

21 - Bridge Pier or Abutment

This element refers to support structures most likely to be struck by vehicles passing under bridges (see element 43-Other Fixed Object for vehicles striking the bottom of a bridge while traveling on a trafficway underneath it). If the vehicle first strikes a concrete barrier protecting a bridge pier or abutment, use element 25-Concrete Traffic Barrier.

Bridge Pier – a square or round column of stone, concrete, brick, steel, or wood for supporting a bridge between abutments

Bridge Abutment – wall supporting the ends of a bridge generally retaining or supporting the embankment under bridge ends and composed of stone, concrete, brick, or wood, (*Includes wing-walls.*)

22 - Bridge Parapet End

This element is used for components of the upper portion of bridges. The end of a low wall which runs along the outer most edge of the roadway or sidewalk on the bridge and usually composed of brick, stone, or concrete. The term "balustrade" is often used synonymously with "parapet."

23 - Bridge Rail

This element is for components of the upper portion of bridges. A wooden, brick, stone, concrete, or metal fence-like wall which runs along the outermost edge of the roadway or sidewalk on the bridge or a rail constructed along the top of a parapet.

- a) A Bridge does not need to support another roadway. It may be an overpass for a train or even for a viaduct (water conduit).
- b) See bridge components diagram for bridge elements 21, 22 and 23.
- c) Barriers as in elements 24, 25 and 26 refer to a physical structure such as a guardrail, a concrete safety barrier or a rock wall that has the primary function of preventing cross-median travel by deflecting and redirecting vehicles along the roadway on which they were traveling. Therefore, trees, curbing, rumble strips, and drain depressions are not barriers.

Element 50 (Bridge Overhead Structure) is used when striking the bottom of a bridge while traveling on a trafficway underneath it.

1982 to 2003

24 - Guardrail Face

This element represents a low barrier running along the edge of a road shoulder either on the right or the left and which has the primary longitudinal structure composed of metal (plates, cable, mesh, box beam, etc.).

A guardrail is differentiated from element 25-Concrete Traffic Barrier by the material making up the greatest part of the longitudinal portion of the structure. In the case of guardrails, this is metal whereas in concrete barriers this is concrete (including concrete rails).

Guardrails, which serve as bridge rails, should be coded 23 - Bridge Rail.

25 - Concrete Traffic Barrier

Refers to the longitudinal traffic barriers constructed of concrete and located on the outside of the road surface, in a median, or in gore areas. This includes all temporary concrete barriers regardless of location (i.e., temporary Jersey barrier on a bridge being used to control traffic during bridge repair/construction). Concrete walls (vertical side surfaces) do not apply here; see element 39-Wall. When a vehicle is traveling under a bridge and strikes a concrete barrier used to protect the bridge pier or abutment, use element 25.

26 - Other Traffic Barrier

This element is used for all other longitudinal barriers such as wood or rock and unknown barrier composition types.

27 - Highway/Traffic Sign Post

This element is used when the post supporting a traffic sign, or the sign itself, is hit by a motor vehicle in transport, includes mile markers. (See Element 46 for traffic signal supports.)

28 - Overhead Sign Support/Sign

This element is used when the sign supported is above the highway. The difference between elements 27 and 28 is the location of the sign (overhead or the side of the road).

29 - Luminary/Light Support

This element refers to supports for highway lighting systems, not including other private lighting systems (e.g., parking lot lights). Support does not include other fixed objects to which lighting is affixed (e.g., telephone poles).

30 - Utility Pole

Electrical, telephone, cable and other utility pole supports.

31 - Other Post, Other Pole, or Other Support

This element is used for posts other than highway signs (e.g., reflectors on poles along side of roadway, parking meters, flag poles, etc.). (For mailbox posts, use element 53 – Mail Box (since 2004).)

32 - Culvert

This element is any structure entirely under the roadway (*driveway or entranceway*) and less than 20 feet in span measured along the centerline of the roadway.

33 - Curb

This element is a concrete or asphalt structure up to 12 inches in height, which borders the roadway. It provides drainage control and pavement edge delineation. The face of the curb may be sloped or vertical. Be careful that the PAR provides some indication that damage has occurred when a vehicle strikes a curb.

34 - Ditch

35 - Embankment - Earth

36 - Embankment - Rock, Stone, or Concrete

1982 to 2003

37 - Embankment - Material Type Unknown

Element 35-37 (Embankments are raised structures to hold back water, to carry a roadway, or the result of excavation or washout (including erosion) that may be faced with earth (element 35) or rock (sometimes called a berm), stone or concrete (element 36). An embankment can usually be differentiated from a wall by its incline, whereas a wall is usually vertical. However, there are exceptions; such as a retaining wall which may be inclined or a vertical embankment caused by a natural event such as a washout.

In crashes involving a field approach or crossing, if in doubt about when to use elements 32, 34 (*Culvert/Ditch*) or elements 35-37 (*Embankment*) then use these criteria:

- d) Use element 32, 34 if the driver would not have been able to recover from the ditch even if there had been no field approach *(crossing)*.
- e) Use element 35, 36, 37 if the driver would have been able to recover from the ditch, but struck the field approach *(crossing)* prior to doing so.
- f) Use element 35, 36, 37 if it is not known whether the driver would have been able to recover from the ditch and a field approach *(crossing)* is involved.

38 - Fence

This element includes the fence posts. A fence can be made of wood, chain link, stone, etc. (not shrub hedges serving as containment for property).

39 - Wall

This element is a primarily vertical (± 15 degrees from vertical) structure composed of concrete, metal, timber, or stone which is not part of a building or a fence but typically is used for retaining earth, abating noise, and separating areas but not for containment as in the primary function of a fence, also not included as walls are wing-walls, which are attached to ends of bridge abutments and extend back at an angle from the roadway. Wing-walls should be coded as element 21.

40 - Fire Hydrant

41 - Shrubbery

42 - Tree (Standing Tree Only)

This element is used when a vehicle strikes a standing tree. If a vehicle strikes a tree lying in the roadway, use element 18 – Other Object (Not Fixed). If a tree falls on a vehicle as it is passing by, use element 16 – Thrown or Falling Object.

43 - Other Fixed Object

This is used when the object is fixed *(considered a permanent structure)* and is not described by any of the other fixed object elements, includes utility wires and guy wires attached to utility poles.

44 - Pavement Surface Irregularity (1993 only)

Potholes, grooves, and grates, are examples.

45 - Transport Device Used as Equipment (1993 – 03 only)

This element includes a cherry picker at work, a paint striper vehicle striping road, tractor mowing grass on trafficway, snow plow plowing snow, etc.

45 - Working Construction, Maintenance or Utility Vehicles (since 2004)

This element is used when the motor vehicle in transport strikes a construction, maintenance or utility vehicle, which is working and not "in transport." Examples: cherry picker working on the telephone lines, a paint striper vehicle painting lines on the road, a tractor mowing grass on trafficway, a county/state snow plow plowing snow, a highway dump truck dumping asphalt for a new travel lane, etc.

Note: Before 2004, this element was called "Transport Device Used as Equipment." It included other working activities in addition to construction, maintenance and utility work on trafficways. From 2004 forward, element 45 excludes working activities other than highway construction, maintenance or utility vehicles (e.g., garage truck picking up trash, mail/delivery trucks while making deliveries, personal vehicles plowing snow, police vehicles at a construction work site, etc.).

1982 to 2003

Use Related Factors Vehicle Level element 42-Other Working Vehicle (Not Construction, Maintenance, Utility, Police, Fire, or EMS Vehicle) to identify these vehicles.

If a police, fire, or emergency medical vehicle is struck on the roadway while at the scene of an crash, at a traffic stop, as traffic control, or at a construction/maintenance site the question becomes, "Has its function changed from being a motor vehicle in transport to a working vehicle?" The answer is "No." These situations are treated as motor vehicles in transport striking another motor vehicle in transport (elements 12 or 13 are used.) Use Related Factors – Vehicle Level element 41 – Police, Fire, or EMS Vehicle Working at the Scene of an Emergency or Performing Other Traffic Control Activities to identify that this vehicle was stuck while performing these work activities.

Taxis/limousines and commercial buses, etc, are always considered to be "in transport" because their primary work function is to transport persons from one place to another. (See elements 12, 13, or 14).

46 - Traffic Signal Support/Signal

47 - Vehicle Occupant Struck or Run Over by Own Vehicle (since 1997)

Use this element when an occupant falls or comes out of a vehicle and is struck or run over by that vehicle. This does not apply to occupants ejected during overturns.

48 - Collision With Snow Bank (since 1997)

Used when snow fall and/or road plowing creates essentially fixed barriers of snow/ice which are not snow-covered earth or rock embankments.

49 - Ridden Animal or Animal-Drawn Conveyance (since 1998)

This element is used for collisions with animals being used as transportation. This includes ridden animals and animals (or teams of animals) drawing a transport device (e.g., a horse drawing a sleigh, a team of horses drawing a stage coach, etc.).

50 - Bridge Overhead Structure

This element is used when a vehicle strikes the bottom of a bridge while traveling on a trafficway underneath the bridge.

51 - Jackknife (causing injury or damage) (since 2004)

This element applies to a condition that occurs to an articulated vehicle (any vehicle with one or more trailing units connected by a hitch, e.g., truck tractor or single-unit truck with one or more trailers, an articulated bus, a car pulling a boat on a trailer, etc.) while in motion. The condition reflects a loss of control of the vehicle by the driver in which the trailer yaws from its normal straight-line path behind the power unit.

52 - Guardrail End (since 2004)

This element is coded if a vehicle strikes the end of a guardrail. Guardrails can have a separate flat or rounded piece of metal attached to the end of an expanse of guardrail face.

53 - Mail Box (since 2004)

54 - Motor Vehicle Struck by Falling/Shifting Cargo or Anything Set in Motion by Another Motor Vehicle In Transport (since 2004)

60 - Cargo/Equipment Loss or Shift (causing injury or damage, since 2004)

This element should not be used for the vehicle setting the object in motion in a collision crash. Element "60" is only used as a first harmful event for non-collision crashes.

99 - Unknown

This is used when it is not known what the First Harmful Event was. For example, if a series of harmful events occurred, and it's unclear which one was first.

If either first harmful event, HARM_EV, or most harmful event, M_HARM, is used, it is often a good idea to construct a two-way table of harmful events by State and check for consistency. For example, in the 1989 FARS data in the cases where a vehicle fire was identified, that is FIRE_EXP =1, Virginia coded M_HARM as 02 Fire/Explosion for all cases.

In the same year for the crashes where a vehicle fire was identified, that is FIRE_EXP =1, Connecticut, Delaware, Idaho, Kansas, Mississippi, New Hampshire, Oklahoma, Rhode Island, South Dakota, and Wyoming never coded M_HARM as 02 Fire/Explosion. That is, different states code harmful events differently.

1975 to 1981

Variable = HARM_EV

Element = 01 - Overturn

02 - Fire/Explosion

03 - Immersion

04 - Gas Inhalation

05 - Fell from Vehicle

06 - Injured in Vehicle

07 - Other Non-Collision

08 - Pedestrian

09 - Pedalcycle

10 - Railway Train

11 - Animal

12 - Motor Vehicle in Transport

13 - Motor Vehicle in Transport in Other Roadway

14 - Parked Motor Vehicle

15 - Other Type Non-Motorist

16 - Other Object

17 - Bridge or Overpass (1975 – 78 only)

18 - Building

19 - Culvert

20 - Curb or Wall

21 - Divider

22 - Embankment

23 - Fence

24 - Guard Rail

25 - Light Support

26 - Sign Post

27 - Tree/Shrubbery

28 - Utility Pole

29 - Other Pole/Support

30 - Impact Attenuator

31 - Other Fixed Object

32 - Bridge or Overpass [Passing Under] (1979 – 81 only)

33 - Bridge or Overpass [Passing Over] (1979 – 81 only)

99 - Unknown

Hit-and-Run

This is repeated in the Vehicle file for 1975 to 2008.

Note: This element has been removed from Accident file since 2009.

1982 to 2008

Variable = HIT_RUN

Element =

0 - No Hit-and-Run

If there is no reason to believe a hit-and-run occurred. Use this element in cases where the hit-and-run driver is not one of the major involved parties in the crash. For example, in a five-car crash, the fifth car barely hit the fourth vehicle and caused little or no damage to either vehicle, and left the scene. If this was the only vehicle of the five that left the scene, then no hit-and-run occurred.

1 - Hit Motor Vehicle in Transport

The hit-and-run vehicle hit a motor vehicle in transport.

2 - Hit Pedestrian or Non-Motorist

The hit-and-run vehicle hit a pedestrian or a non-motorist.

3 - Hit Parked Vehicle, (Working Vehicle-since 2004) or Object

The hit-and-run vehicle hit a parked motor vehicle, regardless of whether it contained occupants. This also applies to vehicles that hit objects other than Motor Vehicles in Transport, including working vehicles.

4 - Occupant Is Struck by or Fell From Own Hit-and-Run Vehicle (2002 only)

If a driver is cited for leaving the scene when an occupant of his/her vehicle falls from or is struck by that vehicle.

4 - Driver Leaves Scene after Non-Collision Event (since 2004)

If police states the driver left the scene when an occupant of his/her vehicle was injured in a non-collision crash. For example, overturning, fire, person fell out of the vehicle or was struck by his/her own vehicle.

5 - Driver/Occupant Leaves Scene after a Non-Collision Event (2003 only)

If police states that the driver left the scene when an occupant of his/her vehicle was injured in a non-collision crash. For example, overturning, fire, person fell out of the vehicle or was struck by his/her own vehicle.

- 5 Other Involved Person, not a driver, left Scene (2005 06)
- 5 Hit-and-Run, Other Involved Person Left Scene (since 2007)

1977 to 1981

Variable = HIT RUN

Element = 0 - No Hit-and-Run

- 1 Hit Motor Vehicle
- 2 Hit Non-Motorist
- 3 Left Scene

Hit-and-Run (Continued)

1975 to 1976

Variable = HIT_RUN

Element = 0 - Not Applicable

- 1 With Motor Vehicle
- 2 With Non-Occupant

Note: From 1975 to 1981 if no information was known about the Hit-and-Run vehicle and/or driver, the vehicle form and/or driver form were not filled out and were not counted as unknown. Starting in 1982 both a vehicle and a driver form were filled out and the data were identified as unknown. This is why, for example, there were approximately only 20 to 40 drivers with unknown sex listed in the FARS data set from 1975 to 1981 and 700 to 1,000 drivers with unknown sex from 1982 on.

Light Condition

1980 and later

```
Variable = LGT_COND
```

Element = Blank

- 1 Daylight
- 2 Dark Not Lighted (since 2009)
- 2 Dark (1980 to 2008)
- 3 Dark but Lighted
- 4 Dawn
- 5 Dusk
- 6 Dark Unknown Lighting (since 2009)
- 7 Other (since 2009)
- 9 Unknown

1975 to 1979

Variable = LGT COND

Element = 1 - Daylight

- 2 Dark
- 3 Dark but Lighted
- 6 Dawn or Dusk
- 9 Unknown

For data from 1975 to 1979, if one needs to separate Dawn from Dusk, use the variable HOUR. LGT_COND EQ 6 and 0 LE HOUR LT 12 gives Dawn, LGT_COND EQ 6 and (12 LE HOUR LE 24) gives Dusk.

If LGT_COND is unknown then check the variable HOUR, i.e., the hour of the day when the crash took place. The general rule, when LGT_COND is unknown, is: if 06 LE HOUR LT 18 then the crash was during the day, if (0 LE HOUR LT 6) OR (18 LT HOUR LE 24) then the crash occurred at night.

Data from 1975 to 1979 do not conform to the original documentation. Dawn or Dusk was originally coded as 4, but has been re-coded as 6.

If one needs to separate night from day and take into account the light conditions the following SAS code, for all years, is suggested.

Sample SAS code:

```
LENGTH TIME_DAY $ 5;

IF LGT_COND EQ 1 THEN TIME_DAY = 'DAY';

ELSE IF LGT_COND EQ 6 THEN TIME_DAY = 'NIGHT';

ELSE IF (2 LE LGT_COND LE 3) THEN TIME_DAY = 'NIGHT';

ELSE IF (6 LE HOUR LE 18) THEN TIME_DAY = 'DAY';

ELSE IF ((0 LE HOUR LT 6) OR (18 LT HOUR LE 24))

THEN TIME_DAY = 'NIGHT';
```

Manner of Collision

This is repeated in the Vehicle file and Person file.

See the note at the end of this section, on the change in the interpretation of Manner of Collision from 2001 to 2002

2002 and later

Variable = MAN_COLL

Element =

Blanks

00 - Not Collision with Motor Vehicle (in Transport 2002 – 04 only)

Starting in 2005 crashes with any vehicle in transport or parked are coded 00.

01 - Front-to-Rear (Includes Rear-End)

A rear-end collision is one in which the front end of one vehicle collides with the back of another vehicle, while the two vehicles are traveling in the same direction. Use element 01 for all rear-end crashes and all crashes in which the front of one vehicle comes in contract with the rear of another in the First Harmful Event, regardless of the original direction of travel.

With these crashes a portion of the front bumper, grill, or headlights of one vehicle (*Clockpoint 12*) made contact with a portion of the rear bumper, taillights, or rear of the other vehicle (*Clockpoint 06*) in the First Harmful Event."

02 - Front-to-Front (Includes Head-On)

A "head-on" collision is one in which the front end of one vehicle collides with the front end of another vehicle, while the two vehicles are traveling in toward each other.

This element 02 is used for all head-on crashes and all crashes in which the fronts of both vehicles make contact as the First Harmful Event, regardless of the original direction of travel. Since 2002 direction of force is no longer used in determining head-on collisions.

03 - Angle - Front-to-Side, Same Direction

Used for angle crashes where the front of one vehicle makes contact with any point along the side of another in the First Harmful Event and the orientation of the vehicles at impact is in the same direction. This does not include right angles or broadside crashes (See element 05).

04 - Angle - Front-to-Side, Opposite Direction

This element is used for angle crashes where the front of one vehicle makes contact with any point along the side of another in the First Harmful Event and the orientation of the vehicles at impact is in the opposing directions. This does not include right angles or broadside crashes (See element 05).

05 - Angle - Front-to-Side, Right Angle (Includes Broadside)

Used for "broadside" or "T-bone" crashes in which front-to-side contact is made, and the vehicles are at a right-angle position. The front of one vehicle can make contact anywhere along the side of the other, not just Clockpoints 03 or 09.

06 - Angle - Front-to-Side/Angle-Direction Not Specified

Used when the police indicate that it is an "angle" crash without providing enough detail in the narrative and diagram to determine the orientation of the vehicles in the First Harmful Events.

07 - Sideswipe - Same Direction

<u>See the note at the end of this section, on the change in the interpretation of Manner of Collision from 2001 to 2002</u>

2002 and later

08 - Sideswipe - Opposite Direction

Sideswipe, elements 07 or 08 is used if the following are true for both vehicles involved in the First Harmful Event.

- 1 The initial engagement does not overlap the corner of either vehicle by more than four inches, so there is no significant involvement of the front or rear surface areas.
- 2 There is no pocketing of the impact in the suspension areas. The impact then swipes along the surface of the vehicle parallel to the direction of travel.
- 3 There is low retardation of the force along the surface of the vehicle.
- 4 End-swipes are coded as element 11 Other.

09 - Rear-to-Side

This element is used for crashes where the rear of a vehicle, and not the front, makes contact with the side of another. This happens when a vehicle backs up into the side of another vehicle.

10 - Rear-to-Rear

11 - Other (End-Swipes and Others)

This element is used for collisions where one vehicle's end swipes another vehicle instead of their sides swiping. Also, this element is used for any collision between two motor vehicles where the collision is not described by elements 01-10. An example is when one vehicle is airborne and makes contact with its front to the other vehicle's hood or top.

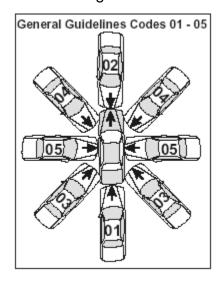
99 - Unknown

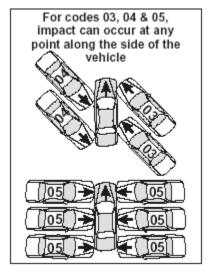
<u>See the note at the end of this section on the change in the interpretation of</u> Manner of Collision from 2001 to 2002

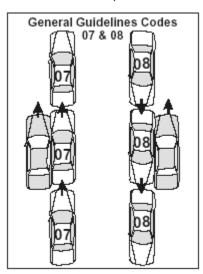
2002 and later

Notes: Refers only to crashes in which the FIRST HARMFUL EVENT is a collision between two motor vehicles in transport (codes 12 and 13).

Use the Diagrams below to help determine Manner of Collision codes 01-05, 07-08







Since 2002, this element has been based on the impact location (front, side, or rear) and vehicle orientation (facing in the same or opposite directions) of the contact vehicles in the First Harmful Event. The use of "direction of force" will no longer be used in determining this element. Prior to 2002, the "direction of force" immediately preceding the collision was allowed to be considered, especially in head-on collisions. (Continued on Next Page)

<u>See the note at the end of this section on the change in the interpretation of Manner of Collision from 2001 to 2002</u>

1978 to 2001

Variable = MAN COLL

Element = 0 - Not Collision With Motor Vehicle in Transport

- 1 Rear-End
- 2 Head-On
- 3 Rear-to-Rear
- 4 Angle
- 5 Sideswipe, Same Direction
- 6 Sideswipe, Opposite Direction
- 9 Unknown

1975 to 1977

Variable = MAN_COLL

Element = 0 - Not Collision With Motor Vehicle in Transport

- 1 Rear-End
- 2 Head-On
- 3 Rear-to-Rear
- 4 Angle
- 7 Sideswipe (May either be same or opposite direction)
- 9 Unknown

Note: In the original files, from 1975 to 1977 sideswipe was coded as 5 but has since been changed to 7. These years are not consistent with the documentation of the time. (Continued on Next Page)

<u>See the note below on the change in the interpretation of Manner of Collision</u> from 2001 to 2002

Note: From 1975 to 2001, the manner of collision is totally dependent on the directions of travel of the vehicles involved. The direction of travel of the vehicles is often misunderstood. The direction of a vehicle is determined by the **pre-crash condition** direction of travel, just before the vehicle goes out of control. Example (1): Assume two vehicles are heading toward each other on the same roadway, one going north and the other going south. If the southbound vehicle skids on a patch of ice and turns 180^o and immediately is struck in the rear by the vehicle going north, then the manner of collision is

"Head-On," not "Rear-End." Example (2): Had the vehicle going north sideswiped the southbound vehicle, which after the ice skid was pointed north, the manner of collision would be "Sideswipe **Opposite** Direction," even though both vehicles are pointed north at the time of the sideswipe. **The pre-crash condition directions of travel, for both vehicles, determine the outcome.** These examples involve a rotation of a vehicle just before the crash and can account for 20 to 30 percent of the coded cases. See "Impact" in the vehicle section of this guide.

Starting in 2002 and later, the manner of collision is dependent on the geometry of the points of impact. That is, Example (1) above is now coded 01, Front-to-Rear (includes **Rear-End**) and Example (2), is now coded 07 Sideswipe, **Same** Direction. This is a major change in the MAN_COLL variable. Care must be taken when using this variable over a time period that spans 2001 to 2002.

NHTSA'S MANNER OF COLLISION CONVENTION					
Classification (MAA), COLL)		Data Year and Code			
Classification (MAN_COLL)	1975-1977	1978-2001	2002 and later		
Not Collision with Motor Vehicle in Transport	0	0	00		
Rear-End	1	1	01		
Head-On	2	2	02		
Angle	4	4	03-06		
Sideswipe	7	5, 6	07-08		
Other	3	3	09-11		
Unknown	9	9	99		

Milepoint

1982 and later

Variable = MILEPT

Element = Blanks

00000 - None

Actual to Nearest 0.1 mile (Assumed decimal, e.g., 12345 = 1234.5)

99999 - Unknown

Five digits are always coded.

EXAMPLES:

Milepoint	You Must Cod
10	00100
39.89	00399
404	04040
73.1	00731

Data not collected prior to 1982.

Non-Motorists

1991 and later

Variable = PEDS

Element = # of Non-Motorists, i.e., any persons who are not occupants of a motor vehicle in transport.

Note: 1975 to 1990, Data not available

Number of Lanes

1980 and later

Variable = NO LANES

Element = Blank

- 1 One lane
- 2 Two lanes
- 3 Three lanes
- 4 Four lanes
- 5 Five lanes
- 6 Six lanes
- 7 Seven or more lanes
- 9 Unknown

1975 to 1979

Variable = NO LANES

Element = Blank

- 1 One lane
- 2 Two lanes
- 3 Three lanes
- 4 Four lanes
- 5 Five lanes
- 6 Six or more lanes
- 9 Unknown

The number of lanes refers to the number of lanes of a continuous cross-section of roadway. For example, a local roadway with one lane going north and one lane going south would be coded as two lanes. However, if a trafficway is a divided highway, with two lanes going north, a median, and two lanes going south, then the number of lanes is coded as two. If a trafficway has two lanes going north immediately adjacent to two lanes going south, one continuous cross-section of roadway, then the number of lanes is coded as four. This variable can be used with the trafficway flow variable TRAF_FLO to determine the trafficway geometry. For example:

IF (NO_LANES EQ 2) AND (TRAF_FLO EQ 1)

then one has a two-lane roadway that is not physically divided, that is what most people think of as a two-lane road, one lane going in each direction.

Person Forms Submitted (Number of)

2009 and later

Variable = PERSONS

Element = 001 - 999

Note: The element has been changed to 3 numeric format from 2 numeric format.

2003 to 2008

Variable = PERSONS

Element = 01 - 99

1975 to 2002

Variable = PERSONS

Element = 01 - 99

The number of persons involved in the crash, except for uninjured bus and train passengers. A form describing all other persons involved in a crash will be filed, i.e., this variable is a count of the persons in the crash.

Note: Before 2003, the policy was not to submit a Person Level form for occupants of van-based buses. This policy has changed beginning in 2003. Always submit a Person Level forms for all occupants of van-based vehicles, including van-based buses.

1982 and later

Note: In the case of a hit-and-run crash, a Vehicle-Driver form and a Person Level form for the driver are filled out. When the information about the vehicle-driver or person is not known -- which is often the case with hit-and-runs -- the values are coded as unknown.

Example: Between 1982 and 1994, the number of drivers coded with unknown sex fluctuated between 700 and 1,000, approximately 1.5 percent of all drivers involved in fatal crashes. Reviewing the 768 persons in the 1994 Annual Report file, all were drivers and 90 percent of them were involved in hit-and-run crashes.

1975 to 1981

Note: In the event of a hit-and-run crash, if the vehicle information was not known, then no vehicle form was filled out. Likewise, if no information was known on the person level, usually the driver of the unknown vehicle, then a Person Level form was not filled out. The result is that the number of unknowns is much smaller for this time period than 1982 and later.

Example: From 1975 to 1980, there were 30 to 40 drivers coded with unknown sex, approximately 0.05 percent of all drivers involved in fatal crashes. In 1981 the number of drivers with unknown sex rose to over 300, approximately 0.5 percent of all drivers involved in fatal crashes.

Rail Grade Crossing Identifier

1979 and later

Variable = RAIL

Element = Blanks

0000000 - Not Applicable

nnnnnA - Six Digits Followed by One Alphabetic Valid F.R.A. Code

9999999 - Unknown

Related Factors Crash Level

Notes: There are also vehicle-level-related factors in the Vehicle file, VEH_CF1 and VEH_CF2 and driver-related factors, also in the Vehicle file, namely DR_CF1, DR_CF2, DR_CF3 and (DR_CF4 since 1997). In addition there are person-related-factors P_CF1, P_CF2, and P_CF3 in the person file.

The FARS coder may have used any of the three variables to code a related factor. One must test all three variables to insure that the selected related factor is included.

1982 and later

Variables = CF1 or CF2 or CF3

Element =

Blanks

00 - None

- 01 Inadequate Warning of Exits, Lanes Narrowing, Traffic Controls etc.
- 02 Shoulder-Related (Design or Condition since 2002)
- 03 Other Construction-Created Condition
- 04 No or Obscured Pavement Marking
- 05 Surface Under Water
- 06 Inadequate Construction or Poor Design of Roadway, Bridge, etc.
- 07 Surface Washed Out (caved in, road slippage)
- 13 Aggressive Driving/Road Rage by Non-contact Vehicle Driver (since 2006)
- 14 Motor Vehicle (in Transport 1983 04 only) struck by falling cargo or something that came loose from or something that was set in motion by a vehicle (since 1983)
- 15 Non-Occupant struck by falling cargo, or something came loose from or something that was set in motion by a vehicle (since 1983)
- 16 Non-Occupant struck vehicle (since 1983)
- 17 Vehicle set in motion by non-driver (since 1983)
- 18 Date of Crash and Date of EMS Notification were not the same day (since 1988)
- 19 Recent previous crash scene nearby (since 1989)
- 20 Police-Pursuit-Involved (since 1994)
- 21 Within Designated School Zone (since 1995)
- 22 Speed Limit Is a Statutory Limit as Recorded or Was Determined as This State's "Basic Rule" (since 1999)
- 23 Indication of a Stalled/Disabled Vehicle (since 2008)
- 99 Unknown

Related Factors Crash Level (Continued)

1975 to 1981

Except as noted (values 49 - 51 were added starting in 1979)

Variables = CF1 or CF2 or CF3

Element =

00 - None

VISION OBSCURED BY:

- 01 Rain, Snow, Fog, Smoke, Sand, Dust i.e. weather conditions
- 02 Reflected Glare, Bright Sunlight, Headlights
- 03 Curve, Hill or Other Design Features (including Traffic Signs, Embankments)
- 04 Building, Billboard, etc.
- 05 Trees, Crops, Vegetation
- 06 Moving Vehicle (including Load)
- 07 Parked Vehicle
- 08 Other Object Not Classified Above

SWERVING DUE TO:

- 20 Severe Crosswind
- 21 Wind From Passing Truck
- 22 Slippery Surface
- 23 Avoiding Debris or Objects in Road
- 24 Ruts, Holes, Bumps, in Road
- 25 Avoiding Animals in Road
- 26 Avoiding Vehicle in Road
- 27 Avoiding Phantom Vehicle
- 28 Avoiding Pedestrian, Pedalcyclist, Other Non-Motorist in Road
- 29 Avoiding Water, Snow, Oil Slick on Road

ROADWAY FEATURES:

- 40 Traffic Controls Not Functioning Properly
- 41 Inadequate Warning of Exits, Lanes Narrowing, Traffic Controls, etc.
- 42 Uncontrolled Intersection or Railroad Crossing
- 43 Shoulder Too Low or High
- 44 Shoulders Too Narrow or No Shoulders for Emergency Use
- 47 Other Construction
- 48 No or Obscured Pavement Markings
- 49 Surface Underwater (since 1979)
- 50 Inadequate Construction or Poor Design of Roadway, Bridge, etc. (since 1979)
- 51 Surface Washed Out (caved in, road slippage, since 1979)
- 99 Unknown

Note: Starting in 1982, many of the Related Factors Crash Level factors, values 01 - 29, are coded as Related Factors - Driver Level, values 61 - 87, in the vehicle section of the data.

Relation to Junction

1991 and later

Variable = REL_JUNC

Element =

00 - None

NON-INTERCHANGE, i.e., all roadways are on the same level

- 01 Non-Junction
- 02 Intersection
- 03 Intersection-Related
- 04 Driveway, Alley Access, etc.
- 05 Entrance/Exit Ramp-Related
- 06 Rail Grade Crossing
- 07 In Crossover
- 08 Driveway-Access-Related (since 2003)
- 09 Unknown Non-Interchange

INTERCHANGE AREA, i.e., roadways are on different levels such as a cloverleaf

- 10 Intersection
- 11 Intersection-Related
- 12 Driveway Access
- 13 Entrance/Exit Ramp-Related
- 14 In Crossover
- 15 Other Location in Interchange
- 19 Unknown, Interchange Area
- 99 Unknown

1975 to 1990

Variable = REL_JUNC

- Element = 1 Non-Junction
 - 2 Intersection
 - 3 Intersection-Related
 - 4 Intersection Area
 - 5 Driveway, Alley, Access, etc.
 - 6 Entrance/Exit Ramp (since 1978)
 - 7 Rail Grade Crossing (since 1979)
 - 8 In Crossover (since 1980)
 - 9 Unknown

Relation to Junction (Continued)

NHTSA'S Relation to Junction				
Data Year and Code				
1975-1990 (REL_JUNC)	1991 and later (REL_JUNC)			
1	1			
2-3	2-3, 10-11			
4-8	4-8, 12-15			
9	9, 19, 99			
	Data Year 1975-1990 (REL_JUNC) 1 2-3			

NHTSA'S Relation to Junction			
	Data Year and Code		
Classification	1975-1990 (REL_JUNC)	1991and later (REL_JUNC)	
Non-Junction	1	1	
Junction	2-3	2-3, 10-11	
Other	4-8	4-8, 12-15, 19	
Unknown	9	9, 99	

Relation to Trafficway

1998 and later

Variable = REL ROAD

Element = Blanks

01 - On Roadway

The Roadway is that part of a trafficway designed, improved and ordinarily used for motor vehicle travel or, where various classes of motor vehicles are segregated, that part of a trafficway used by a particular class. Separate roadways may be provided for traffic going in opposite directions, for example northbound and southbound traffic or for trucks and automobiles. The roadway and any shoulder alongside the roadway together make up the roads.

02 - Shoulder

The Shoulder is that part of a trafficway contiguous with the roadway for emergency use, for accommodation of stopped vehicles and for lateral support of the roadway structure. A shoulder is a design feature of a road and may or may not be paved.

03 - Median

A Median is defined as that area of a divided trafficway between parallel roads separating the travelways for traffic in opposite directions. The principal functions of a median are to provide the desired freedom from interference of opposing traffic, to provide a recovery area for out-of-control vehicles, to provide a stopping area in case of emergencies, to provide for speed change and storage of left-turning and U-turning vehicles, and to minimize headlight glare. Medians may be depressed, raised or flush. Flush medians can be as little as 4-feet wide between roadway edgelines. Painted roadway edgelines 4 feet wide or wider denote medians. Medians of lesser width must have a barrier to be considered a median. Medians do not include "shoulders" and "separators."

04 - Roadside

The Roadside refers to a location off the roadway, but inside the right-of-way. It is the outermost part of the trafficway, which lay between the outer property line or other barrier and the edge of the first road encountered in the trafficway.

05 - Outside Trafficway/Outside Right-of-way

06 - Off Roadway - Location Unknown

Off Roadway - Location Unknown refers to a location off the roadway, but its relationship to the right-of-way is not known.

07 - In Parking Lane/Zone (since 2007)

07 - In Parking Lane (1998 – 2006 only)

In Parking Lane refers to a strip of road located on the roadway, or next to the roadway, on which parking is permitted. This includes curb-side and edge-of roadway parking (for example, legal residential parking, city street parking, etc.). Sometimes a strip of roadway can be designated for parking at certain hours of the day (parking lane) and for regular travel at other hours (travel lane). This element should not be used during hours when parking is NOT permitted.

Relation to Trafficway (Continued)

1998 and later

08 - Gore (See figure on page 49)

A gore is an area of land where two roadways diverge or converge. The area is bounded on two sides by the edges of the roadways, which join at the point of divergence or convergence. The direction of traffic must be the same on both of these roadways. The area includes shoulders or marked pavement if any, between the roadways. The third side is 60 meters (approximately 200 feet) from the point of divergence of convergence or, if any other road is within 70 meters (230 feet) of that point, a line 10 meters (33 feet) from the nearest edge of such road.

Gore Inclusions:

- Areas at rest area entry or exit ramps.
- Areas at truck weight station entry or exit ramps.
- Areas where two main roadways diverge or converge.
- Areas where a ramp and another roadway, or two ramps, diverge or converge.
- Areas where a frontage road and another roadway or two frontage roads, diverge or converge.
- And others.

Gore Exclusions:

- Islands for channelization of vehicle movements.
- Islands for pedestrian refuge.

10 - Separator

A Separator is the area of a trafficway between parallel roads separating travel in the same direction or separating a frontage road from other roads (see Trafficway Diagram in this section). A Separator may be a physical barrier or a depressed, raised, flush, or vegetated area between roads.

11 - Two-way Continuous Left-turn Lane (since 2001)

A Two-Way Continuous Left-Turn Lane is for left-turning vehicles in both directions of travel. Vehicles stopped or in motion within a continuous left-turn lane are considered to be in transport, and should be included.

(See Trafficway Flow)

99 - Unknown

1975 to 1997

Variable = REL_ROAD

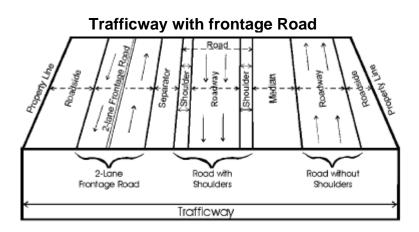
Element = 1 - On Roadway

- 2 Shoulder
- 3 Median
- 4 Roadside
- 5 Outside Right-of-way
- 6 Off Roadway Location Unknown
- 7 In Parking Lane (since 1980)
- 8 Gore (since 1982)
- 9 Unknown

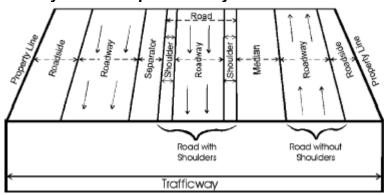
Relation to Trafficway (Continued)

NHTSA'S Relation to Roadway Convention				
Data Year and Code (REL_ROAD)				
1975-1997	1998 and later			
1	01			
2	02			
3	03, 11			
4-8	04-08, 10			
9	99			
	Data Yea (REL 1975-1997 1 2 3 4-8			

Note: Two-way continuous left-turn lane was captured under Median prior to 2001.



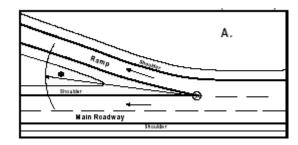
Trafficway with multiple roadways in the same direction

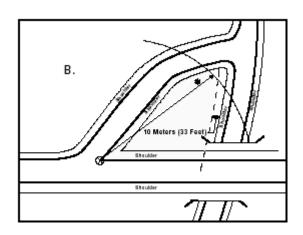


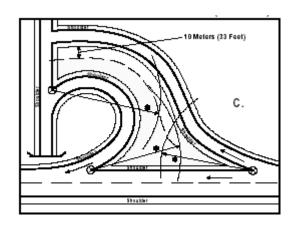
Relation to Trafficway (Continued)

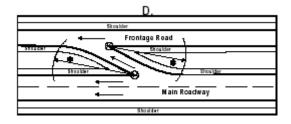
Gore

Radius of 60 Meters (About 200 Feet)









Roadway Alignment

1975 and later

Variable = ALIGNMNT

Element = Blank

- 1 Straight
- 2 Curved
- 9 Unknown

1975 to 1976

Note: For 1975 and 1976, the data were originally coded differently, but the current 1975 and 1976 files use the values above. This is a case where the original coding charts are misleading.

Roadway Function Class

This is repeated in the Person file.

1987 and later

Variable = ROAD_FNC

Element = Blanks

- 00 None
- 01 Rural Principal Arterial Interstate
- 02 Rural Principal Arterial Other
- 03 Rural Minor Arterial
- 04 Rural Major Collector
- 05 Rural Minor Collector
- 06 Rural Local Road or Street
- 09 Rural Unknown
- 11 Urban Principal Arterial Interstate
- 12 Urban Principal Arterial Other Freeways or Expressways
- 13 Urban Other Principal Arterial
- 14 Urban Minor Arterial
- 15 Urban Collector
- 16 Urban Local Road or Street
- 19 Urban Unknown
- 99 Unknown

1987 and later

Variable = ROUTE

- Element = 1 Interstate
 - 2 U.S. Highway
 - 3 State Highway
 - 4 County Road

LOCAL STREET

- 5 Township
- 6 Municipality
- 7 Frontage Road (since 1994)
- 8 Other
- 9 Unknown

Roadway Function Class (Continued)

1981 to 1986

Variable = ROAD_FNC

Element = 1 - Principal Arterial - Interstate

2 - Principal Arterial - Other Urban Freeways and Expressways

3 - Principal Arterial - Other

4 - Minor Arterial

5 - Urban Collector

6 - Major Rural Collector

7 - Minor Rural Collector

8 - Local Road or Street

9 - Unknown

Variable = LAND_USE

Element = 1 - Urban

2 - Rural

9 - Unknown

1975 to 1980

Variable = ROAD_FNC

Element = This variable is included in the format, but is not initialized. Do not use it.

1982 to 1986

Variable = CL_TWAY (see LAND_USE next page)

Element = 1 - Interstate

2 - Other U.S. Route

3 - Other State Route

4 - County Road

5 - Local Street

8 - Other Road

9 - Unknown

1981

Variable = CL_TWAY

Data were not available for this variable in 1981

Roadway Function Class (Continued)

1975 to 1980

Variable = CL_TWAY (see LAND_USE below)

Element = 1 - Interstate

2 - Other Limited Access

3 - Other U.S. Route

4 - Other State Route

5 - Other Major Artery

6 - County Road

7 - Local Street

8 - Other Road

9 - Unknown

1975 to 1980

Variable = LAND_USE

The variable LAND_USE is defined by the Federal Highway Administration and does not necessarily coincide with the U.S. Census Bureau's definition or any other definition of urban or rural. It has been determined there are errors in the 1975 and 1976 data for this variable; consequently, care should be taken when comparing data over several years.

Element = 1 - Urban

2 - Rural

9 - Unknown

An interesting visual of rural and urban roadways can be found at:

http://ntl.bts.gov/lib/23000/23100/23121/09RoadFunction.pdf (Continued on Next Page)

Roadway Function Class (Continued)

NHTSA'S Roadway Function Class Convention			
Classification (DOAD, FNC)	Data Year and Code		
Classification (ROAD_FNC)	1981-1986	1987and later	
Interstate, principal arterial	1	01, 11	
Freeway and expressway, principal arterial	2	12	
Principal arterial, other	3	02, 13	
Minor arterial	4	03, 14	
Collector	5, 6, 7	04, 05, 15	
Local	8	06, 16	
Unknown	9	09, 19, 99	

NHTSA'S Land Use (Rural/Urban) Convention				
	Data Year and Code			
Classification	1981-1986 (LAND_USE)	1987and later (ROAD_FNC)		
Rural	2	01-06, 09		
Urban	1	11-16, 19		
Unknown	9	99		

NHTSA'S Interstate and Non-Interstate Convention			
	Data Year and Code		
Classification	1975-1980 (CL_TWAY)	1981-1986 (ROAD_FNC)	1987and later (ROAD_FNC)
Interstate	1	1	01, 11
Non-Interstate	2-8	2-8	02-06, 12-16
Unknown	9	9	09, 19, 99

See note on the next page about rural and urban crashes.

Roadway Profile

1982 and later

Variable = PROFILE

Element = Blank

- 1 Level
- 2 Grade
- 3 Hill crest
- 4 Sag
- 9 Unknown

1975 to 1981

Variable = PROFILE

Element = 1 - Level

- 2 Grade
- 9 Unknown

Note: For 1975 and 1976, the data were originally coded differently, but the current 1975 and 1976 files use the values above. This is a case where the original coding charts are misleading.

Roadway Surface Condition

2007 and later

Variable = SUR_COND

Element = Blank

- 1 Dry
- 2 Wet
- 3 Snow or Slush
- 4 Ice/Frost
- 5 Sand, Dirt, Mud, Gravel
- 6 Water (Standing or Moving)
- 7 Oil
- 8 Other
- 9 Unknown

1975 and 2006

Variable = SUR_COND

Element = Blank

- 1 Dry
- 2 Wet
- 3 Snow or Slush
- 4 Ice
- 5 Sand, Dirt, Oil
- 8 Other
- 9 Unknown

Data from 1979 and earlier were originally coded differently but have been converted to the above codes.

1975 and later

Variable = PAVE TYP

Element = Blank

- 1 Concrete
- 2 Blacktop (Bituminous)
- 3 Brick or Block
- 4 Slag, Gravel or Stone
- 5 Dirt
- 8 Other
- 9 Unknown

School-Bus-Related

This is repeated in the Person file

1977 and later

Variable = SCH_BUS

School Bus - refers to a motor vehicle which satisfies the following criteria:

- externally identifiable to other traffic units as a school/pupil transport vehicle;
- operated or owned by a public school or private school;
- where the institution's students may range from pre-school through high school:
- whose occupants, if any, are associated with the institution; and,
- the vehicle is in operations at the time of the crash to and from the school or on a school-sponsored activity or trip.

Element =

0 - No

This element is used if it cannot be determined that a school bus or a vehicle functioning as a school bus was involved or if the "school bus" was merely a "phantom" vehicle in the crash and was not engaged in activity or movement related to boarding or discharging passengers (e.g., a motorist claims a school bus ran him off the road but made no contact; a school bus in the left lane blocks the view of a motorist making a right-turn-on-red; etc.)

1 - Yes

Crashes in which a vehicle functioning as a school bus was directly or indirectly involved. This element applies to crashes in which a school bus or a **vehicle functioning as a school bus** was directly or indirectly involved. Vehicles functioning as a school bus may not be externally identifiable as a school/ pupil transport vehicle, but do meet all of the other criteria above and, therefore, qualify as vehicles used as school buses.

Examples:

- 1. A transit bus at the time of the crash, used exclusively *(no other passengers except students)* to transport students to/from school or school-related activity.
- 2. Vans or station wagons used by schools to pick up/drop off students only (does not include parents in private vehicles picking up/dropping off students).

The "school bus" does not have to be a traffic unit in the crash, but it must have been involved in some school-related activity (e.g., children boarding or alighting from the bus; bus stopping at or pulling away from the location of such activity; etc.).

Note: Also check the variable SPEC_USE in the Vehicle File. When the variable SPEC_USE is set to the value 2 then the vehicle is used as a school bus.

This element applies to crashes in which a vehicle functioning as a school bus was directly or indirectly involved. The "school bus" does not have to be a traffic unit in the crash, but it must have been involved in some school-related activity (e.g., children boarding or alighting from the bus, bus stopping at or pulling from a location of such activity, etc.)

School-Bus-Related (Continued)

This is repeated in the Person File.

Note: Also check the variable SPEC_USE in the Vehicle file. When the variable SPEC_USE is set to the value 2 then the vehicle is used as a school bus.

This code applies to crashes in which a vehicle functioning as a school bus was directly or indirectly involved. The "school bus" does not have to be a traffic unit in the crash, but it must have been involved in some school-related activity (e.g., children boarding or alighting from the bus; bus stopping at or pulling from a location of such activity, etc.)

If school-bus-related is yes, then the crash and <u>all</u> fatalities in that crash are school-bus-related.

A school bus crash is (1) a motor vehicle crash in which a school bus, with or without a pupil on board, is involved directly as a contact vehicle, or (2) a motor vehicle crash or an other-road-vehicle crash in which a school bus, with or without a pupil or board, is involved indirectly as a non-contact vehicle.

Additional explanation - inclusions:

A collision involving a motor vehicle in transport in which one or more than one school bus strikes or is struck by another road vehicle (directly involved).

A collision involving a pedestrian in which a child approaching or leaving a school bus, stopped and with its red lights flashing, is struck and injured by a motor vehicle (indirectly involved).

A collision crash or non-collision crash involving a motor vehicle in transport passing a school bus stopped and with its red lights flashing (the school bus is a non-contact vehicle indirectly involved).

A collision crash in which a child approaching or leaving a school bus, stopped and with its red light flashing, is struck and injured by a pedalcyclist (school bus indirectly involved).

Additional explanation exclusions:

A collision crash or non-collision crash involving a motor vehicle which is normally used as a school bus, but is carrying only senior citizens when the collision occurs.

Special Jurisdiction

The special jurisdiction code refers to a road which may be under special jurisdiction even though it is patrolled by state, county or local police (e.g., all State highways running through Indian reservations are under the jurisdiction of the Indian reservation.

1975 and later

except as noted

Variable = SP_JUR

Element = Blank

- 0 No Special Jurisdiction (included National Forests since 2008)
- 1 National Park Service
- 2 Military
- 3 Indian Reservation
- 4 College/University Campus
- 5 Other Federal Properties (since 1977)
- 8 Other (since 1976)
- 9 Unknown

Speed Limit

1980 and later

Variable = SP_LIMIT

Element = Blanks

00 - No Statutory Limit

01 – 98 - Speed Limit in Miles per Hour

99 - Unknown

1979

Variable = SP_LIMIT

Element = 01 - 98 - Speed Limit in Miles per Hour

99 - Unknown

1977 to 1978

Variable = SP_LIMIT

Element = 01 - 94 - Speed Limit in Miles per Hour

95 - Speed Limit is 95 mph or Greater

96 - No Statutory Limit

99 - Unknown

1975 to 1976

Variable = SP_LIMIT

Element = 01 - 94 - Speed Limit in Miles per Hour

95 - Speed Limit Is 95 mph or Greater

96 - No Statutory Limit

98 - Not Reportable

99 - Unknown

Note: TRAV_SP, travel speed, an estimate of the speed of the vehicle involved in the crash is found in the Vehicle file. Travel speed is often an estimate of the actual speed by the investigating officers.

State

This is repeated in the Vehicle file and Person file.

1975 and later

Variable = STATE (State in which the crash occurred from Accident File)

Element = GSA state elements except for 43, Puerto Rico - This is the State in which the crash occurred. The State in which the vehicle is registered, REG_STAT, is found in the Vehicle file; the coding is the same.

If the object of the analysis is to examine the effects of the environment then use REG_STAT rather than STATE.

- 01 Alabama
- 02 Alaska
- 04 Arizona
- 05 Arkansas
- 06 California
- 08 Colorado
- 09 Connecticut
- 10 Delaware
- 11 District of Columbia
- 12 Florida
- 13 Georgia
- 15 Hawaii
- 16 Idaho
- 17 Illinois
- 18 Indiana
- 19 Iowa
- 20 Kansas
- 21 Kentucky
- 22 Louisiana
- 23 Maine
- 24 Maryland
- 25 Massachusetts
- 26 Michigan
- 27 Minnesota
- 28 Mississippi
- 29 Missouri
- 30 Montana

- 31 Nebraska
- 32 Nevada
- 33 New Hampshire
- 34 New Jersey
- 35 New Mexico
- 36 New York
- 37 North Carolina
- 38 North Dakota
- 39 Ohio
- 40 Oklahoma
- 41 Oregon
- 42 Pennsylvania
- 43 Puerto Rico
- 44 Rhode Island
- 45 South Carolina
- 46 South Dakota
- 47 Tennessee
- 48 Texas
- 49 Utah
- 50 Vermont
- 52 Virgin Islands (since 2004)
- 51 Virginia
- 53 Washington
- 54 West Virginia
- 55 Wisconsin
- 56 Wyoming

State Case

This is repeated in the Vehicle file and Person file.

1975 and later

Variable = ST_CASE

This variable is in each Accident, Vehicle and Person record. It is a combination of the GSA State code and an assigned consecutive number. It is a unique identifier for the crash within the year. It is used as the key, when any two of these files from the same year are merged.

This variable is stored as a numeric variable of six characters; the first two characters are the State code, and the next four characters are case number, with leading zeros if necessary.

Also see: VEH_NO, Vehicle Number, in the Vehicle File or Person File

Time

1999 and later

Variables = HOUR or NOT_HOUR or ARR_HOUR or HOSP_HR (since 1987)

Element = 00 - 23 - Valid Military Times (since 2009)

00 – 24 - Valid Military Times (1999 to 2008)

- Not Applicable or Not Notified (since 2009)

99 - Unknown

99 and MINUTE = 97 Officially Canceled (Does not apply to NOT_HOUR)

99 and MINUTE = 98 Unknown Whether Transported

(Does not apply to NOT_HOUR)

Variable = MINUTE or NOT_MIN or ARR_MIN or HOSP_MN (since 1987)

Element = 00 - 59 - The minute of notification/arrival

- Not Applicable or Not Notified (since 2009)

99 - Unknown

HOUR and MINUTE are the time of the crash, in hours and minutes.

NOT_HOUR and NOT_MIN are the times, in hours and minutes, of the notification of the need for emergency medical service, i.e., the time of the 911 call.

ARR_ HOUR and ARR_MIN are the arrival times, in hours and minutes, of the emergency medical service at the <u>crash scene</u>.

HOSP_HR and HOSP_MIN are the arrival times, in hours and minutes of the emergency medical service at the <u>hospital</u>.

Note: The time of the crash/arrival of the emergency medical service can occur in a different day than the arrival of emergency medical service at the crash scene/hospital. All time is 24-hour military time.

If you need to separate day and night see the variable LGT_COND under the heading Light Condition.

The time is midnight when HOUR = 00 and MINUTE = 00. (Continued on Next Page)

Time (Continued)

1975 to 1998

(except HOSP_HR and HOSP_MN)

Variables = HOUR

or NOT_HOUR or ARR_HOUR

or HOSP_HR (since 1987)

Element = 00-24 - Valid Military Times

99 – Unknown

00 and MINUTE = 00, Not Notified/Officially Canceled/Not Transported

Variable = MINUTE

or NOT_MIN or ARR_MIN

or HOSP_MN (since 1987)

Element = 00 - 59 - The minute of notification/arrival

99 - Unknown

HOUR and MINUTE are the time of the crash, in hours and minutes.

NOT_HOUR and NOT_MIN are the times, in hours and minutes, of the notification of the need for emergency medical service, i.e., the time of the 911 call.

ARR_ HOUR and ARR_MIN are the arrival times, in hours and minutes, of the emergency medical service at the <u>crash scene</u>.

HOSP_HR and HOSP_MIN are the arrival times, in hours and minutes, of the emergency medical service at the <u>hospital</u>.

Note: The time of the crash/arrival of the emergency medical service can occur in a different day than the arrival of emergency medical service at the crash scene/hospital. All time is 24-hour military time.

If you need to separate day and night, see the variable LGT_COND under the heading Light Condition.

Traffic Control Devices

1982 and later

Note: In 1991, the descriptions of the variables obtained from a PROC CONTENTS changed, but the values did not if agency SAS files are used.

Variable = TRA CONT

Element =

Blanks

00 - No Controls

NOT AT RAILROAD GRADE CROSSINGS

Highway Traffic Signals

- 01 Traffic control signal (on colors) without pedestrian signal
- 02 Traffic control (on colors) with pedestrian signal
- 03 Traffic control signal (on colors) not know if pedestrian signal
- 04 Flashing traffic control signal
- 05 Flashing beacon
- 06 Flashing highway traffic signal, type unknown, or other
- 07 Lane use control signal
- 08 Other highway traffic signal
- 09 Unknown highway traffic signal

Regulatory Signs

- 20 Stop sign
- 21 Yield sign
- 28 Other regulatory sign
- 29 Unknown type regulatory sign

School Zone Signs

- 30 School speed limit sign
- 31 School advance or crossing sign
- 38 Other school-related sign
- 39 Unknown type school zone sign

Warning Sign

- 40 Warning sign
- 41 Electronic warning sign (since 2002)

Miscellaneous not at Railroad Crossing

50 - Officer, crossing guard, flagman, etc.

Traffic Control Devices (Continued)

1982 and later

Variable = TRA_CONT

AT RAILROAD GRADE CROSSINGS

Active Devices

60 - Gates

61 - Flashing lights

62 - Traffic control signal

63 - Wigwags

64 - Bells

68 - Other train-activated device

69 - Active device, type unknown

Passive Devices

70 - Cross bucks

71 - Stop sign

72 - Other railroad crossing sign

73 - Special warning device - watchman, flagged by crew

78 - Other passive device

79 - Passive device, type unknown

Miscellaneous Devices at Railroad Crossing

- Grade crossing controlled, type unknown

WHETHER OR NOT AT RAILROAD GRADE CROSSING

98 - Other

99 - Unknown

1975 to 1981

Variable = TRA CONT

Element = 00 - No Controls

01 - Flashing Traffic Signals

02 - On Colors Traffic Signal

03 - Stop Sign

04 - Yield Sign

- Physically Controlled Railroad Crossing

Stop Sign for Railroad Crossing

07 - Other Railroad Crossing

08 - School Zone Sign

- Traffic Controls Not Functioning

10 - Pedestrian Signal (since 1978)

98 - Other

99 - Unknown

Original coding manuals are not consistent with the current structure of the data. (Continued on Next Page)

Traffic Control Devices (Continued)

1982 and later

Variable = T_CONT_F

Element = Blank

0 - No Controls

Device Not Functioning

Device not functioning at all (e.g., signal out, sign knocked down)

Device Functioning - Functioning Improperly

Used when the device was functioning to an extent but not as intended (e.g., red signal lamp burned out, sign twisted or obscured by vegetation)

3 - Device Functioning Properly

Unless specifically noted and TRAFFIC CONTROL DEVICE is not equal to "0," assume that the device was functioning properly (Element 3).

9 - Unknown

Used if the police crash report notes that it is unknown whether the device was functioning or not

Data not collected prior to 1982

Trafficway Flow

2003 and later

Variable = TRAF_FLO

Element =

Blank

- 1 Not Physically Divided (Two-Way Trafficway)
- 2 Divided Highway, Median Strip (Without Traffic Barrier)
- 3 Divided Highway, Median Strip (With Traffic Barrier)
- 4 One-Way Trafficway
- 5 Not Physically Divided (With Two-Way Continuous Left-Turn Lane)
- 6 Entrance/Exit Ramp
- 9 Unknown

1987 to 2002

Variable = TRAF FLO

Element =

- 1 Not Physically Divided (Two-Way Trafficway)
- 2 Divided Highway, Median Strip (Without Traffic Barrier)
- 3 Divided Highway, Median Strip (With Traffic Barrier)
- 4 One-Way Trafficway
- 5 Divided Highway, Median Strip (With Two-Way Continuous Left-Turn Lane) (since 2001) (See Relation to Trafficway)
- 9 Unknown

1982 to 1986

Variable = TWAY_FLO

Values same as TRAF_FLO for 1987 and later namely:

Element =

- 1 Not Physically Divided (Two-Way Trafficway)
- 2 Divided Highway, Median Strip (Without Traffic Barrier)
- 3 Divided Highway, Median Strip (With Traffic Barrier)
- 4 One-Way Trafficway
- 9 Unknown

Trafficway Way (Continued)

1975 to 1981

Variable = ROAD_FLO

Element =

- 1 Divided Highway, Median Strip (since 1977)
- 2 Divided Highway, Guardrail (since 1977)
- 3 Divided Highway, Other Barrier or Barrier Type Unknown
- 4 Not Physically Divided
- 5 One Way Traffic
- 9 Unknown

Note: In 1975 and 1976 all divided highway traffic is coded as Level Element 3, i.e., divided highway, other barrier or barrier type unknown. There is no distinction made among median strips, guardrails and other barriers for these two years.

Trafficway Identifier

1998 and later

Except as noted

Beginning in 2004, a second trafficway identifier was added to accommodate intersection and intersection-related crashes where the officer provides the identifier for the second trafficway.

Variable = TWAY_ID or (TWAY_ID2 since 2004)

Element = Blank

Actual Posted Number, Assigned Number, or Common Name (if no posted or assigned number) (Maximum number of characters is 20) except:

1982 to 1997

Variable = TWAY_ID

Element = Actual Posted Number, Assigned Number, or Common Name (if no posted or assigned number) (Maximum number of characters is 10) except:

999999999 - Unknown

Before coding this element, be certain of which trafficway is to be coded. If there is any question, refer to the "Remarks" section of ROADWAY FUNCTION CLASS for a hierarchy for selecting the appropriate trafficway to be coded. Code ALL highway elements with regard to this same trafficway.

Enter all alphabetic characters with CAPITAL LETTERS. If less than 20 characters, left-justify and do not zero-fill.

Obtained from the State Highway Department, or if same as that used by the State Highway Department, from the police crash report.

If ROUTE SIGNING is 1 (Interstate), then "I-" is in the first two spaces of TRAFFICWAY IDENTIFIER

If ROUTE SIGNING is 2 (US Highway), then "US-" is in the first three spaces of TRAFFICWAY IDENTIFIER

If ROUTE SIGNING is 3 (State Highway), then "SR-" is in the first three spaces of TRAFFICWAY IDENTIFIER

If Route Signing is other than "1, 2 or 3," the route name or identifier is *left-justified*. (Example: County Route 10 would be just "10," and "Front Street" would be "Front Street.")

Trafficway Identifier (Continued)

Immediately after the route designation (*I-, US- or SR-*), the corresponding highway number appears. For example, Interstate 70 should be coded as "I-70" and US 66 should be coded as "US-66." A dash is used in the highway designation between the capital letters and the number.

If one trafficway is both a State Highway and an Interstate Highway, ROUTE SIGNING must always be coded "1-Interstate."

- (a) If the TRAFFICWAY IDENTIFIER and MILEPOINT are available for only the State Highway then the ROUTE SIGNING is coded as "1-Interstate." "I-" is in the first two spaces of TRAFFICWAY IDENTIFIER followed by the full State Highway Identifier as normal (including any letters.) If California business loop (CA215) is also Interstate 15, then TRAFFICWAY IDENTIFIER is code as "I-SR215" or "I-CA215."
- **(b)** If the TRAFFICWAY IDENTIFIER and MILEPOINT are available for both the State Highway and the Interstate Highway, then "I-" appears in the first two spaces of TRAFFICWAY IDENTIFIER followed by the Interstate number. The Interstate MILEPOINT is coded. E.g., "I-15" (SR215) or "I-15" (CA215).

Similarly, if a State Highway is also a U.S. Highway, then the ROUTE SIGNING is coded as "2-US Highway."

- (a) If the TRAFFICWAY IDENTIFIER and MILEPOINT are available only for the State Highway, then the ROUTE SIGNING is coded as "2-US Highway." "US-" appears in the first three spaces of TRAFFICWAY IDENTIFIER followed by the full State Highway Identifier as normal (including any letters). The State Highway MILEPOINT is coded. E.g.; If Florida Route 25 is also US Route 27, then code "US-SR25" or "US-FL25."
- **(b)** If the TRAFFICWAY IDENTIFIER and MILEPOINT are available for both the U.S. Highway and the State Highway, then "US-" is in the first three spaces of TRAFFICWAY IDENTIFIER followed by the U.S. route number. The State Highway Identifier appears anywhere after the US route number. The US Route MILEPOINT is coded. E.g. "US-27" (SR25) or "US-27" (FL25).

Vehicle Forms Submitted (Number of)

This is repeated in the Vehicle file and Person file.

2009 and later

Variable = VE_FORMS

Element = 001 - 999

This counts the number of vehicles in transport involved in the crash. Legally parked vehicles are not included.

Note: The element has been changed to 3 numeric format from 2 numeric format.

1982 to 2008

Variable = VE FORMS

Element = 01 - 99

This counts the number of vehicles in transport involved in the crash. Legally parked vehicles are not included.

Note: In the case of a hit-and-run crash, a Vehicle-Driver form and a Person Level form for the driver are filled out. When the information about the vehicle-driver or person is not known -- which is often the case with hit-and-runs -- the values are coded as unknown.

1976 to 1981

Variable = VE FORMS

Element = 00 - 99

This counts the Vehicle forms submitted, see note on vehicles below. It is unlikely that the number of vehicles involved in the crash is greater than the Number of Vehicle Forms plus two.

Note: In the event of a hit-and-run crash, if the vehicle information was not known, then **no** vehicle form was filled out. Likewise, if no information was known on the person level, usually the driver of the unknown vehicle, then a Person Level form was **not** filled out. The result is that the number of unknowns is much smaller for this time period than 1982 and later.

1976 to 1981

Variable = VEHICLES

Element = 01 - 99

This counts the number of vehicles in transport involved in the crash. Legally parked vehicles are not included.

Vehicle Forms Submitted (Number of) (Continued)

Notes: The count includes only motor vehicles in transport. Motor vehicles are considered to be "in transport" when they are in motion on the trafficway or on the roadway. **Do not include legally parked vehicles.** Be careful; the police officer may incorrectly refer to a vehicle stopped or left on the roadway as "parked."

The count must be the number of motor vehicles involved in the crash; that is, a Vehicle Level form must be submitted for all motor vehicles involved in the crash regardless of whether the motor vehicle was a hit-and-run vehicle, an involved motor vehicle that had left the scene of the crash, etc. Refer to the instructions under HIT-AND-RUN.

2009 and later

Variable = VE_TOTAL

Element = 001 - 999

Note: The element has been changed to 3 numeric format from 2 numeric format for VE_FORMS.

2005 to 2008

Variable = VE_TOTAL

Element = 01 - 99

This counts the all of vehicles in the crash. This includes the vehicles in transport which are documented in the Vehicle File and the vehicles not in transport which are documented in the Vehnit File. This variable only appears in the Accident File. The Vehnit File does not exist prior to 2005.

Work Zone

Note: The element name was "Construction/Maintenance Zone" from 1975 to 2008. The element name has been changed to "Work Zone" since 2009.

The work zone variable identifies crashes that occurred in a construction or maintenance zone. Use of the codes does not imply that the crash was caused by the construction, maintenance, or work activity.

1982 and later

Variable = WRK_ZONE (since 2009)

Variable = C_M_ZONE (1982 – 2008 only)

Element =

Blank

0 - None

This element is used when it is reasonably certain that elements "1-4" do not apply.

1 - Construction

This element indicates that the crash occurred in the vicinity of highway construction activity or within an area marked by signs, barricades, or other devices as a highway construction zone. Highway construction includes construction of appurtenances such as guardrails or ditches, surveying activity, installation of utilities within the right-of-way, etc. The use of this element does not imply that the crash was caused by the construction activity or zone.

2 - Maintenance

This element indicates that the crash occurred in the vicinity of highway maintenance activity or within an area marked by signs, barricades, or other devices as a highway maintenance zone. Highway maintenance includes pavement marking, painting guardrail, cleaning ditches, mowing grass, etc.

3 - Utility

This element indicates that the crash occurred in the vicinity of utility work such as electrical work within the right-of-way. The utility company must perform the work.

4 - Work Zone, Type Unknown

This element is used when there is insufficient information to distinguish between construction, maintenance and utility.

1980 to 1981

Variable = C_M_ZONE

Element = 0 - None

- 1 Construction
- 2 Maintenance
- 3 Construction or Maintenance

1975 to 1979

Variable = C_M_ZONE

The variable exists in the data sets but has not been initialized. The data was not collected.

THE

VEHICLE and VEHNIT (since 2005)

FILES

Understanding the difference between the Vehicle File and the Vehnit file

The Vehnit file was created for the 2005 FARS data and documents vehicles in a crash that are not in transport. Prior to 2005 vehicles not in transport were not included in the FARS files.

The Vehicle File and the Vehnit file have the same variables and structure. Vehicles in transport are documented in the Vehicle file, as they have been since the inception of FARS.

Vehicles in transport, which are coded in the Vehicle file have a value of "1" for the variable UNITTYPE, motor vehicle in transport, see, UNIT TYPE, page V-92. Vehicles not in transport, which are coded in the Vehnit file have values of 2, 3, or 4 for the variable UNITTYPE.

Vehicle File X-Ref

SAS Contents	1975-2009 Reference Guide				2009 Coding and Validation Manual			
Variable					_	_		
(Bold)	<u>Heading</u>	Page	#		Name	<u>Page</u>		
Alcohol	Driver Drinking		V-18					
Ambulance	Body Type (39 & 45) 19 Special Use (since 198		-2, V-80					
1								
AVOID (1975 to 1990 – no 2	Crash Avoidance Mane data collection) (1991 and late		V-16	V18	Crash Avoidance Maneuver	319		
,	Axles, Number of data collection) (1991 to 1994	(1995 to 2	V-1 009)					
3 BODY_TYP	Body Type	,	V-2, P-7	V10	Body Type	275		
(1975 to 1981) (198	82 to 1990) (1991 and later)							
Buses & trucks	Body Type or V-2, Cargo Body Type or Special Use or Vehicle Configuration		80, V-91					
4	vomoto coninguiati	011						
BUS_USE	Bus Use data collection) (2000 and late	er)	V-11	V13	Bus Use	299		
CARGO_BT	Cargo Body Type data collection) (1991 to 1994	l) (1995 to 20	V-12 000) (2001	V31 to 2008) (2		377		
Coro	Dady Type		V/ 2					
Cars 6	Body Type		V-2					
CDL_STAT	Driver License Status		V-21	D8	Commercial Motor Vehicle License Status	457		
(1975 to 1990 – no 7	data collection) (1991 to 1992	?) (1993 and	later)					
CHAS_TR	VIN Chassis-Truck 82 and later – no data collectio	on)	V-188					
Damage (vehicle)	Extent of Damage		V-30					
8 D VISION1	Driver's Vision Obscure	ed By	V-27	D23	Driver's Vision Obscured By	497		
	e DR_CF1) (2009 and later)	оч Бу	V Z.	520	Dilver's vision observed by	407		
	Driver's Vision Obscure e DR_CF2) (2009 and later)	ed By	V-27	D23	Driver's Vision Obscured By	497		
10 D_VISION3	Driver's Vision Obscure e DR_CF3) (2009 and later)	ed By	V-27	D23	Driver's Vision Obscured By	497		
(1975 to 2006 – Se	e Div_Or 3) (2009 and later)							

atalitica in Mahiala (a					
atalities in Vehicle (nur	mber)	V-31			
xtent of Damage		V-30	V25	Extent of Damage	351
river Drinking		V-18			
tate		V-82			
river Height Weight		V-19			
elated Factors - Driver Level (01)		V-71			
elated Factors - Driver to 2008) (2009 and later)	Level	V-71	D24	Related Factor – Driver Level	501
elated Factors - Driver to 2008) (2009 and later)	Level	V-71	D24	Related Factor – Driver Level	501
elated Factors - Driver to 2008) (2009 and later)	Level	V-71	D24	Related Factor – Driver Level	501
		V-71 ater)	D24	Related Factor – Driver Level	501
river Drinking		V-18			
river Height Weight ta collection) (1998 to 2001)	(2002 and I	V-19 ater)	D12	Driver Height	475
river Presence to 2008) (2009 and later)		V-25	D4	Driver Presence	437
river Training and later – no data collection	1	V-26			
river Height Weight ta collection) (1998 and later	·)	V-19	D13	Driver Weight	477
river's Zip Code ta collection) (1987 and later	·)	V-28	D6	Driver's Zip Code	445
	river Drinking tate river Height Weight elated Factors - Driver Level (01) elated Factors - Driver to 2008) (2009 and later) elated Factors - Driver to 2008) (2009 and later) elated Factors - Driver to 2008) (2009 and later) elated Factors - Driver to 2008) (2009 and later) elated Factors - Driver to 2008) (2009 and later) river Drinking river Height Weight ta collection) (1998 to 2001) river Presence to 2008) (2009 and later) river Training and later - no data collection river Height Weight ta collection) (1998 and later) river Height Weight ta collection) (1998 and later)	river Drinking tate river Height Weight elated Factors - Driver Level (01) elated Factors - Driver Level to 2008) (2009 and later) elated Factors - Driver Level to 2008) (2009 and later) elated Factors - Driver Level to 2008) (2009 and later) elated Factors - Driver Level to 2008) (2009 and later) elated Factors - Driver Level to 2008) (2009 and later) elated Factors - Driver Level ta collection) (1997 to 2008) (2009 and later) river Drinking river Height Weight ta collection) (1998 to 2001) (2002 and later) river Training and later - no data collection river Height Weight ta collection) (1998 and later)	river Drinking V-18 tate V-82 river Height Weight V-19 elated Factors - Driver Level V-71	river Drinking V-18 tate V-82 river Height Weight V-19 elated Factors - Driver Level V-71 D24 o 2008) (2009 and later) elated Factors - Driver Level V-71 D24 o 2008) (2009 and later) elated Factors - Driver Level V-71 D24 o 2008) (2009 and later) elated Factors - Driver Level V-71 D24 o 2008) (2009 and later) elated Factors - Driver Level V-71 D24 o 2008) (2009 and later) elated Factors - Driver Level V-71 D24 or 2008) (2009 and later) river Drinking V-18 river Height Weight V-19 river Presence V-25 D4 river Training V-26 and later - no data collection river Height Weight V-19 D13 river Height Weight V-19 river Training V-26 and later - no data collection river Height Weight V-19 D13	xtent of Damage V-30 V25 Extent of Damage river Drinking V-18 tate V-82 river Height Weight V-19 elated Factors - Driver Level (01) elated Factors - Driver Level (020) elated Factor

(Bold)	Heading	Page #	ŧ	<u> </u>	lame	<u>Page</u>
23 EMER_USE (1975 to 1976 – no	Emergency Use data collection) (1977 and lat		P-25	V15 E	Emergency Use	309
Engine type fuel (trucks on	Truck Fuel Element		V-88			
Fatalities	Fatalities in Vehicle (nu	umber)	V-31			
Fire truck 24	Special Use		V-80			
FIRE_EXP (1975 to 2008) (200	Fire Occurrence 09 and later)	V-32,	P-27	V36	Fire Occurrence	429
Fire	Fire Occurrence or Harmful Event	V-32,	V-34			
25 FIRST_MO (1975 and later) 26	Date		V-17			
FIRST_YR (1975 to 1997) (199 27	Date 98 and later)		V-17			
FLDCD_TR (1975 and later)	Truck Fuel Element		V-88			
Fuel type 28	Truck Fuel Element		V-88			
GVWR (1975 to 1999 – no	GVWR/GCWR data collection) (2000 and lat	er)	V-33	V30	GVWR/GCWR	373
29 HARM_EV (1975 to 1981) (198 30	Harmful Event 32 to 2003) (2004 and later)	V-34, P-28,	A-15	C17	First Harmful Event	67
HAZ_INV (2007 and later)	Hazardous Material Inv	volvement	V-47	V32	Hazardous Material Involvement	385
31 HAZ_PLAC (2007 and later) 32	Hazardous Material Inv	volvement	V-47	V32	Hazardous Material Involvement	385
HAZ_ID (2007 and later) 33	Hazardous Material Inv	volvement	V-47	V32	Hazardous Material Involvement	385
HAZ_CNO (2007 and later) 34	Hazardous Material Inv	volvement	V-47	V32	Hazardous Material Involvement	385
HAZ_REL (2007 and later)	Hazardous Material Inv	volvement	V-47	V32	Hazardous Material Involvement	385

(Bold)	Heading	Page	#	1	Name	<u>Page</u>
35						
HAZ_CARG (1975 to 1981 – no	Hazardous Material Inv data collection) (1982 to 1990		V-47 06)	V32	Hazardous Material Involvement	385
Head-on	Manner of Collision		V-58			
Height, driver's 36	Driver Height Weight		V-19			
HIT_RUN	Hit-and-Run or Related Factors - Driver Level <i>(90)</i>		9, A-27	V37	Hit-And-Run	431
(1975 to 1976) (1973)	77 to 1981) (1982 to 2008) (20	09 and later)				
IMPACT1 (1975 to 1993) (1993)	Impact 94 and later)	V-5	1, P-40	V22	Impact Point-Initial/Principal	335
IMPACT2 (1975 to 1993) (1993)	Impact 94 and later)	V-5	1, P-40	V22	Impact Point-Initial/Principal	335
IMPACTS (1975 and later)	Vehicle Role	V-18	4, P-95	V23	Vehicle Role	343
,	Jackknife data collection) (1980 to 1981) (1982 and la	V-56 ater)	V21	Jackknife	331
41 LAST_MO (1975 and later) 42	Date		V-17			
LAST_YR (1975 to 1997) (198	Date 98 and later)		V-17			
License Endorsements	Compliance with License Endorsement	ts	V-14			
License Restrictions	Compliance with License Restrictions		V-15			
Light trucks	Body Type		V-2			
43 L_CL_VEH (1975 to 1981 – no 44	Driver License Type Co data collection) (1982 to 1986		V-20 ater – see L	_COMPL	_)	
L_COMPL	Driver License Type Co data collection) (1983 to 1986		V-20 VEH) (1987	to 1992	r) (1993 and later)	
L_ENDORS	Compliance with License Endorsements data collection) (1991 and late		V-14	D9	Compliance with License Endorsements	463

١/_	-:-	ᆸ	_
۷a	rıa	ום	е

(Bold)	Heading	Page	#		Name	<u>Page</u>
46						
L_RESTRI	Compliance with License Restrictions		V-15	D11	Compliance with License Restrictions	471
(1975 and later) 47						
L_STATE (1975 and later) 48	State		V-82	D5	Driver's License State	441
L_STATUS	Driver License Status/T 82 to 1986) (1987 to 1992) (199		V-21 (2004 and la	D7 ater)	Non-CDL License Type/Status	447
L_TYPE	Driver License Status/T data collection) (2004 and late		V-21			
MAKE (1975 to 1990) (1995)	Vehicle Make 91 and later)	V-9	98, P-88	V8	Vehicle Make	181
MAK_MOD	Vehicle Make/Vehicle N 82 to 1986) (1987 to 1990) (199		V-105			
MAN_COLL	Manner of Collision 78 to 2001) (2002 and later)	V-58, P-4	43, A-30	C18	Manner of Collision	83
MCARR_ID (1975 to 1997 – no	Motor Carrier ID data collection) (1998 and late	er)	V-64	V27	Motor Carrier Identification Number	355
MCYCL_DS (1975 and later) 55	Motorcycle Data	V-6	66, P-49			
MCYCL_TY	Motorcycle Data 82 and later – no data collectio		66, P-49			
Merging files	State Case and/or Vehicle Number	V-84	4, V-182			
Military vehicle 56	Special Use		V-80			
MODEL	Use MAK_MOD see Vehicle Make/Vehic 82 to 1986) (1987 to 1990) (198		V-105	V9	Vehicle Model	181
57	Madal Vaar	\	00 D 40	1/44	Madal Vaar	204
MOD_YEAR (1975 to 1997) (199	Model Year 98 and later)	V-6	63, P-48	V11	Model Year	281
Motorcycle	Body Type		V-3			
Motorcycle Displacement	Motorcycle Data		V-66			

SAS 1975-2009 Contents Reference Guide

2009 Coding and Validation Manual

(Bold)	Heading	Page	#	1	lame	<u>Page</u>
58						
MONTH	Date o data collection) (1995 and late		-17, A-3	C8	Crash Date	33
M_HARM	Harmful Event 82 to 2003) (2004 and later)		V-34	V34	Most Harmful Event	409
NUMOCCS (1975 to 2008 – se	Occupants be OCUPANTS) (2009 and later)	,	V-67	V4	Number of Occupants	163
	Occupants 09 and later – see NUMOCCS)		V-67	V4	Number of Occupants	163
62 Override OWNER (1975 to 1990 – no	Impact Registered Vehicle Owr o data collection) (1991 and late		V-51 V-70	V7	Registered Vehicle Owner	177
Passenger Cars	Body Type		V-2			
Passenger Vehicles	Body Type		V-2			
Pickups	Body Type		V-2			
Police Vehicle 63	Special Use		V-80			
PREV_ACC (1975 to 1993) (19 64	Previously Recorded 94 and later)		V-69	D14	Previous Recorded Crashes	479
PREV_DWI (1975 to 1993) (19	Previously Recorded 94 and later)		V-69	D16	Previous DWI Convictions	479
65 PREV_OTH (1975 to 1993) (19 66	Previously Recorded 94 and later)		V-69	D18	Previous Other Harmful MV Convictions	479
PREV_SPD (1975 to 1993) (19	Previously Recorded 94 and later)		V-69	D17	Previous Speeding Convictions	479
67 PREV_SUS (1975 to 1993) (19	Previously Recorded 94 and later)		V-69	D15	Previous Recorded Suspensions And Revocations	479
Related factors	Related Factors - Driver Level, Vehicle L		71, V-77			
Rear-end	Manner of Collision		V-58			
Registered (in which state	State e)		V-82			

SAS 1975-2009 Contents Reference Guide

2009 Coding and Validation Manual

(Bold)	Heading	Page #		Name	<u>Page</u>
68					
REG_STAT (1975 and later) 69	State	V-	82 V6	Registration State	173
ROLINLOC	Location of Rollover o data collection) (2009 and late	V-57, P- er)	45 V20	Location of Rollover	327
ROLLOVER (1975 to 1977 – no	Rollover o data collection) (1978 to 2008	V-79, P-) (2009 and later)	71 V19	Rollover	323
School bus	Special Use	V-	80		
SEQ1	Harmful Event o data collection) (2004 and late		34 V33	Sequence of Events	393
SEQ2	Harmful Event o data collection) (2004 and late		34 V33	Sequence of Events	393
SEQ3	Harmful Event o data collection) (2004 and late		34 V33	Sequence of Events	393
SEQ4	Harmful Event o data collection) (2004 and late		34 V33	Sequence of Events	393
SEQ5	Harmful Event o data collection) (2004 and late		34 V33	Sequence of Events	393
SEQ6	Harmful Event o data collection) (2004 and late		34 V33	Sequence of Events	393
SER_TR (See VIN Manual 1	VIN Series Truck for Level)	V-190, P-1	00		
Sideswipe 78	Manner of Collision	V-	58		
SPEC_USE (1975 to 2008) (20	Special Use 009 and later)	V-80, P-	78 V14	Special Use	303
SPEEDREL	Speeding o data collection) (2009 and late	V-	81 V14	Speed Related	303
Speeding	Speeding	V-	81		
STATE (1975 and later)	State	V-82. A-59, P-	79 V1	State Number	17
81 ST_CASE (1975 and later)	State Case	V-84, A-60, P-	80 V1	State Number	17

SAS Contents	1975-2009 Reference Guide			2009 Coding and Validation Manual			
Variable (Bold)	Heading	Page	#	ı	Name	Page	
Taxi	Special Use		V-80				
Tire(s)	Related Factors - Driver Level (80), Related Factors - Vehicle Level (01)	V- ⁻	71, V-77				
82 TOWAWAY (1975) (1976 to 20 83	Vehicle Removal 008) (2009 and later – see TOW	ED)	V-183	V26	Vehicle Removal	353	
TOWED	Vehicle Removal ee TOWAWAY) (2009 and later)		V-183	V26	Vehicle Removal	353	
TOW_VEH (1975 to 1981) (19	Towed Trailing Unit 982) (1983 to 2003) (2004 to 200		85, P-82 nd later)				
85 TRAV_SP (1975 to 2008) (20	Travel Speed 109 and later)		V-87	V16	Travel Speed	311	
Truck Configuration	Vehicle Configuration		V-91				
Trucks & buses	Body Type, V-2, V Cargo Body Type, Vehicle Configuration and VIN Body Type	/-12, V-9 n,	1, V-185				
Truck type 86	Cargo Body Type		V-12				
UNDERIDE (1975 to 1993 – no 87	Impact, Related Factors - Drive data collection) (1994 and late	er Level (51, V-71 <i>(55)</i>	V24	Underride/Override	347	
UNITTYPE	Unit Type o data collection) (2005 and late	r)	V-89	V5	Unit Type	167	
Unknowns	Unknowns	V	-90, P85				
Utility vehicle	Body Type		V-2				
Vans 88	Body Type		V-2				
VEHICLES	Vehicle Forms Submitte (number of) (Continued ollection) (1976 to 1981) (1982 a) A-	V-93 70, P-86 no data collec	C4	Number of Vehicle Forms Submitted	25	
89 VE_FORMS	Vehicle Forms Submitte	ed	V-93	C4	Number of Vehicle Forms	25	
_	(number of) ollection) (1976 to 1981) (1982 a	Α-	70, P-86		Submitted		

(Bold)	Heading	Page	#		Name	<u>Page</u>
90 VEH_CF1	Related Factors - Vel	nicle Level	V-77	V35	Related Factor – Vehicle Level	421
(1975 to 1981) (19 91 VEH_CF2	Related Factors - Vel	nicle Level	V-77	V35	Related Factor – Vehicle Level	421
(1975 to 1981) (19 92 VEH_MAN	82 and later) Crash Avoidance,	V-16	6, V-104	V17	Vehicle Maneuver	315
(1975 to 1981 – no	Maneuver, Vehicle Maneuver data collection) (1982 and I	ater)				
93 VEH_NO (1975 to 2008) (20	Vehicle Number 09 and later)	V-18	32, P-94	V3	Vehicle Number	161
94 VIN (1975 and later)	Vehicle Identification	Number	V-95	V12	Vehicle Identification Number	283
95 VINA_MOD (1975 and later) 96	VIN Model	V-18	39, P-99			
VIN_1 (1975 and later) 97	Vehicle Identification	Number	V-95	V12	Vehicle Identification Number	283
VIN_2 (1975 and later) 98	Vehicle Identification	Number	V-95	V12	Vehicle Identification Number	283
VIN_3 (1975 and later) 99	Vehicle Identification	Number	V-95	V12	Vehicle Identification Number	283
VIN_4 (1975 and later) 100	Vehicle Identification	Number	V-95	V12	Vehicle Identification Number	283
VIN_5 (1975 and later) 101	Vehicle Identification	Number	V-95	V12	Vehicle Identification Number	283
VIN_6 (1975 and later) 102	Vehicle Identification	Number	V-95	V12	Vehicle Identification Number	283
VIN_7 (1975 and later) 103	Vehicle Identification	Number	V-95	V12	Vehicle Identification Number	283
VIN_8 (1975 and later) 104	Vehicle Identification	Number	V-95	V12	Vehicle Identification Number	283
VIN_9 (1975 and later) 105	Vehicle Identification	Number	V-95	V12	Vehicle Identification Number	283
VIN_10 (1975 and later)	Vehicle Identification	Number	V-95	V12	Vehicle Identification Number	283

(Bold)	Heading	Page	#	N	Name	<u>Page</u>
106						
VIN_11	Vehicle Identification data collection) (1994 and I		V-95	V12	Vehicle Identification Number	283
VIN_12	Vehicle Identification data collection) (1994 and I		V-95	V12	Vehicle Identification Number	283
VIN_BT (1975 to 1981) (198	VIN Body Type 32 and later)	V-1	85, P-96			
VIN_LNGT (1975 and later)	Vehicle Identification	Number	V-95	V12	Vehicle Identification Number	283
110 VIN_WGT (1975 and later) 111	Weight (Auto)	V-19	5, P-101			
VIOL_CHG	Violations Charged 32 to 1996) (1997 and later -	- see VIOLCH	V-191 IG1, VIOLCH	IG2, and '	VIOLCHG3)	
VIOLCHG1	Violations Charged e VIOL_CHG) (1997 and lat	er)	V-191			
VIOLCHG2	Violations Charged e VIOL_CHG) (1997 and lat	er)	V-191			
VIOLCHG3	Violations Charged e VIOL_CHG) (1997 and lat	er)	V-191			
V_CONFIG	Vehicle Configuration data collection) (1991 to 19		V-91 2000) (2001 a	and later)		
Weight (auto)	Weight (Auto)		V-195			
Weight (driver)	Driver Height Weight		V-19			
116 WGTCD_TR (1975 and later)	Weight Element (Truc	ck) V-19	6, P-102			
WHLBS_LG (1975 and later)	Wheelbase (Auto)	V-19	7, P-103			
118 WHLBS_SH (1975 and later)	Wheelbase (Auto)	V-19	7, P-103			
Zip code - Driver	Driver's Zip Code		V-28			

This is a note for the table/matrix below. This note applies to all three tables/matrices (i.e., the Accident file table/matrix, the Vehicle file table/matrix, and the Person file table/matrix).

The first row in which the letter "A" appears is the first year that variable was coded. If the letter "A" appears through the column there have been no significant changes in the way in which the variable has been coded. If the letter "B" appears in a column, there has been a significant change in the way the variable has been coded. The first row, which contains the letter "B," indicates which year the first change was made. The letter "C" indicates the year the second change was made, and so on.

Year	AVOID	AXLES	BODY_TYP	BUS_USE	CARGO_BT	CDL_STAT	CHAS_TR	D_VISION1, D_VISION2 D, VISION3,	DEATHS	DEFORMED
1975	-	-	Α	-	-	-	Α	-	Α	-
1976	-	-	Α	-	-	-	Α	-	Α	-
1977	-	-	Α	-	-	-	Α	-	Α	-
1978	-	-	Α	-	-	-	Α	-	Α	Α
1979	-	-	Α	-	-	-	Α	-	Α	Α
1980	-	-	Α	-	-	-	Α	-	Α	Α
1981	-	-	Α	-	-	-	Α	-	Α	Α
1982	-	-	В	-	-	-	-	-	Α	Α
1983	1	ı	В	-	ı	ı	-	-	Α	Α
1984	-	-	В	ı	ı	ı	1	-	Α	Α
1985	-	-	В	•	ı	1	-	-	Α	Α
1986	-	-	В	•	-	-	-	-	Α	Α
1987	-	-	В	-	-	-	-	-	Α	Α
1988	-	-	В	-	-	-	-	-	Α	Α
1989	-	-	В	-	-	-	-	-	Α	Α
1990	-	-	В	-	-	-	-	-	Α	Α
1991	Α	Α	С	-	Α	Α	-	-	Α	Α
1992	Α	Α	С	-	Α	Α	-	-	Α	Α
1993	Α	Α	D	-	Α	В	-	-	Α	Α
1994	Α	Α	D	-	Α	В	-	-	Α	Α
1995	Α	В	D	-	В	В	-	-	Α	Α
1996	Α	В	D	-	В	В	-	-	Α	Α
1997	Α	В	D	-	В	В	-	-	Α	Α
1998	Α	В	D	-	В	В	-	-	Α	Α
1999	Α	В	D	-	В	В	-	-	Α	Α
2000	Α	В	D	-	В	В	-		Α	Α
2001	Α	В	D	Α	С	В	-	-	Α	Α
2002	Α	В	D	Α	С	В	-	<u>-</u>	Α	Α
2003	Α	В	D	Α	D	В	-	<u>-</u>	Α	Α
2004	Α	В	D	Α	D	В	-	-	Α	Α
2005	Α	В	D	Α	D	В	-	<u>-</u>	Α	Α
2006	Α	В	D	Α	D	В	-	<u>-</u>	Α	Α
2007	Α	В	D	Α	E	В	-	-	Α	Α
2008	Α	-	D	Α	E	В	-	-	Α	Α
2009	Α	-	D	Α	F	С	-	Α	Α	В

Year	DR_CF1, DR_CF2, DR_CF3	DR_CF4	DR_DRINK	DR_HGT	DR_PRES	DR_TRAIN	DR_WGT	DR_ZIP	EMER_USE	FIRE EXP
1975	A	-	Α	-	A	Α	-	-	-	Α
1976	Α	-	Α	-	Α	Α	-	-	-	Α
1977	Α	-	Α	-	В	Α	-	-	А	Α
1978	В	-	Α	-	В	Α	-	-	А	Α
1979	С	-	Α	-	В	Α	-	-	Α	Α
1980	С	-	Α	-	В	Α	-	-	Α	Α
1981	С	-	Α	-	В	Α	-	-	Α	Α
1982	D	-	Α	-	В	Α	-	-	Α	Α
1983	D	-	Α	-	В	Α	-	-	Α	Α
1984	D	-	Α	-	В	Α	-	-	Α	Α
1985	D	-	Α	-	В	Α	-	-	Α	Α
1986	E	-	Α	-	В	Α	-	-	Α	Α
1987	E	-	Α	-	В	-	-	Α	Α	Α
1988	Е	-	Α	-	В	-	-	Α	Α	Α
1989	Е	-	Α	-	В	-	-	Α	Α	Α
1990	Е	-	Α	-	В	-	-	Α	Α	Α
1991	F	-	Α	-	В	-	-	Α	Α	Α
1992	F	-	Α	-	В	-	-	Α	Α	Α
1993	F	-	Α	-	В	-	-	Α	Α	Α
1994	G	-	Α	-	В		-	Α	Α	Α
1995	Н	-	Α	-	В	-	-	Α	Α	Α
1996	Н	-	Α	-	В	-	-	Α	Α	Α
1997	Н	Н	Α	-	В	-	-	Α	Α	Α
1998	Н	Н	Α	Α	В	-	Α	Α	Α	Α
1999	Н	Н	Α	Α	В	-	Α	Α	Α	Α
2000	1	I	Α	Α	В	-	Α	Α	Α	Α
2001	J	J	Α	Α	В	-	Α	Α	Α	Α
2002	K	K	Α	В	В	-	А	Α	Α	Α
2003	K	K	Α	В	В	-	Α	Α	Α	Α
2004	L	L	Α	В	В	-	Α	Α	Α	Α
2005	L	L	Α	В	В	-	Α	Α	Α	Α
2006	L	L	Α	В	С	-	Α	Α	Α	Α
2007	L	L	Α	В	С	-	Α	Α	Α	Α
2008	M	M	Α	В	С	-	Α	Α	Α	В
2009	N	N	Α	В	D	-	Α	Α	В	С

Year	FIRST_MO	FIRST_YR	FLDCD TR	GWVR	HARM EV	HAZ CARG	HAZ INI/	HAZ PLAC	HAZ ID	HAZ_CNO	HAZ REL	HIT RUN
1975	A	A	A A	-	A	-	-	-	-	-	-	A
1976	A	A	A	_	A	-	_	-	_	-	_	A
1977	A	A	A	-	A	_	_	_	_	_	_	В
1978	A	A	A	-	A	_	-	_	-	_	_	В
1979	A	A	A	-	A	-	-	-	-	-	-	В
1980	А	А	А	-	Α	-	-	-	-	-	-	В
1981	Α	Α	Α	-	Α	-	-	-	-	-	-	В
1982	Α	Α	Α	-	В	Α	-	-	-	-	-	С
1983	Α	Α	Α	-	В	Α	-	-	-	-	-	С
1984	Α	Α	Α	-	В	Α	-	-	-	-	-	С
1985	Α	Α	Α	-	В	Α	-	-	-	-	-	С
1986	Α	Α	Α	-	В	Α	-	ı	-	-	-	С
1987	Α	Α	Α	-	В	Α	-	i	-	ı	-	С
1988	Α	Α	Α	-	В	Α	-	-	-	-	-	С
1989	Α	Α	Α	-	В	Α	-	-	-	-	-	С
1990	Α	Α	Α	-	В	Α	-	-	-	-	-	С
1991	Α	Α	Α	-	В	В	-	-	-	-	-	С
1992	Α	Α	Α	-	В	В	-	-	-	-	-	С
1993	Α	Α	Α	-	С	В	-	-	-	-	-	С
1994	Α	Α	Α	-	D	В	-	-	-	-	-	С
1995	Α	Α	Α	-	D	В	-	-	-	-	-	С
1996	Α	Α	Α	-	D	В	-	-	-	-	-	С
1997	Α	Α	Α	-	E	В	-	-	-	-	-	С
1998	Α	В	Α	-	F	В	-	-	-	-	-	С
1999	A	В	A	-	F	В	-	-	-	-	-	С
2000	A	В	A	-	F	В	-	-	-	-	-	С
2001	A	В	A	A	F	В	-	-	-	-	-	С
2002	A	В	A	A	F	В	-	-	-	-	-	D
2003	Α	В	A	A	F	В	-	=	-	=	-	E
2004	Α	В	A	A	G	В	-	=	-	=	-	F
2005	A	В	A	A	H	В	-	=	-	=	-	F
2006	A	В	A	A	H	В	- ^	-	-	-	-	F
2007	A	В	A	A	H	-	A	A	A	A	A	F F
2008	A	B B	A	A	H H	-	A	A A	A	B B	A	G
2009	Α	В	Α	Α	П	-	A	A	А	В	A	G

Voor	IMPACT1	IMPACT2	IMPACTS	J KNIFE	LAST MO	LACT VD	L CL VEH	L COMPL	L ENDORS	L_RESTRI	L_STATE	L STATUS
Year		-		_		LAST_YR			_			_
1975	A	A	A	-	A	A	-	-	-	A	A	A
1976	A	A	A	-	A	A	-	-	-	A	A	A
1977	A	A	A	-	A	A	-	-	-	A	A	A
1978	A	Α	Α	-	A	A	-	-	-	Α	A	A
1979	Α	Α	Α		Α	Α	-	-	-	Α	Α	Α
1980	Α	Α	Α	Α	Α	Α	-	-	-	Α	Α	Α
1981	Α	А	А	Α	Α	Α	-	-	-	Α	Α	Α
1982	А	Α	Α	В	Α	Α	Α	ı	-	Α	Α	В
1983	А	Α	А	В	Α	Α	Α	-	-	Α	Α	В
1984	Α	Α	Α	В	Α	Α	Α	-	-	Α	Α	В
1985	Α	Α	Α	В	Α	Α	Α	-	-	Α	Α	В
1986	Α	Α	Α	В	Α	Α	Α	-	-	Α	Α	В
1987	Α	Α	Α	В	Α	Α	-	Α	-	Α	Α	С
1988	Α	Α	Α	В	Α	Α	1	Α	-	Α	Α	С
1989	Α	Α	Α	В	Α	Α	ı	Α	-	Α	Α	С
1990	Α	Α	Α	В	Α	Α	-	Α	-	Α	Α	С
1991	Α	Α	Α	В	Α	Α	-	Α	Α	Α	Α	С
1992	Α	Α	Α	В	Α	Α	-	Α	Α	Α	Α	С
1993	Α	Α	Α	В	Α	Α	-	В	Α	Α	Α	D
1994	В	В	Α	В	Α	Α	-	В	Α	Α	Α	D
1995	В	В	А	В	А	Α	-	В	Α	Α	Α	D
1996	В	В	А	В	А	Α	-	В	Α	Α	Α	D
1997	В	В	Α	В	Α	Α	-	В	Α	Α	Α	D
1998	В	В	Α	В	Α	В	-	В	Α	Α	Α	D
1999	В	В	А	В	А	В	-	В	Α	Α	Α	D
2000	В	В	Α	В	Α	В	-	В	Α	Α	Α	D
2001	В	В	Α	В	Α	В	-	В	Α	Α	Α	D
2002	В	В	Α	В	Α	В	-	В	Α	Α	Α	D
2003	В	В	Α	В	Α	В		В	Α	Α	Α	D
2004	С	С	Α	В	Α	В		В	Α	Α	Α	E
2005	С	С	Α	В	А	В	-	В	Α	Α	Α	E
2006	С	С	А	В	А	В	-	В	Α	Α	Α	E
2007	C	C	Α	В	A	В	-	В	A	A	В	E
2008	C	С	A	В	A	В	-	В	A	A	В	E
2009	C	C	A	C	A	В	-	В	A	A	C	E
_505									.,	.,	,	

Year	L_TYPE	MAKE	MAK MOD	MAN COLL	MCARR ID	MCYCL_DS	MCYCL TY	MODEL	MOD YEAR	MONTH	M HARM
1975	-	A	A	A	-	A	A	A	A	-	A
1976	_	A	A	A	-	A	A	A	A	_	A
1977	_	A	A	A	-	A	A	A	A	_	A
1978	_	A	A	В	-	A	A	A	A	_	A
1979	_	A	A	В	-	A	A	A	A	_	A
1980	_	A	A	В	-	A	A	A	A	_	A
1981	_	A	A	В	-	A	A	A	A	_	A
1982	-	В	В	В	-	A	-	В	A	-	В
1983	-	В	В	В	-	A	=	В	A	-	В
1984	-	В	В	В	=	Α	=	В	A	-	В
1985	-	В	В	В	-	Α	-	В	Α	-	В
1986	-	В	В	В	-	Α	-	В	Α	-	В
1987	-	С	С	В	-	Α	-	С	Α	-	В
1988	-	С	С	В	-	Α	-	С	Α	-	В
1989	-	С	С	В	-	А	-	С	Α	-	В
1990	-	D	С	В	-	А	-	С	Α	-	В
1991	-	E	D	В	-	А	-	D	Α	-	В
1992	-	Е	D	В	=	Α	=	D	Α	-	В
1993	-	Е	D	В	=	Α	-	D	Α	-	С
1994	-	Е	D	В	-	Α	-	D	Α	-	D
1995	-	Е	D	В	-	Α	-	D	Α	Α	D
1996	-	Е	D	В	-	Α	-	D	Α	Α	D
1997	-	E	D	В	-	Α	-	D	Α	Α	E
1998	-	Е	D	В	Α	А	-	D	В	Α	F
1999	-	E	D	В	Α	Α	-	D	В	Α	F
2000	-	E	D	В	Α	Α	-	D	В	Α	F
2001	-	Е	D	В	Α	Α	=	D	В	Α	F
2002	-	Е	D	С	Α	Α	=	D	В	Α	F
2003	-	Е	D	С	Α	Α	-	D	В	Α	F
2004	Α	Е	D	С	Α	Α	=	D	В	Α	G
2005	Α	Е	D	С	Α	Α	=	D	В	Α	G
2006	A	Е	D	С	Α	Α	=	D	В	Α	G
2007	A	E	D	С	В	Α	=	D	В	Α	G
2008	A	E	D	С	В	A	-	D	В	Α	Н
2009	A	Е	D	D	В	Α	-	D	В	В	Н

Year	NUMOCCS	OCUPANTS	OWNER	PREV_ACC	PREV_DWI	PREV_OTH	PREV_SPD	PREV_SUS	REG_STAT	ROLINLOC	ROLLOVER
1975	-	Α	-	Α	Α	Α	Α	Α	Α	-	-
1976	-	Α	-	Α	Α	Α	Α	Α	Α	-	-
1977	-	Α	-	Α	Α	Α	Α	Α	Α	-	-
1978	-	Α	-	Α	Α	Α	Α	Α	Α	-	Α
1979	-	Α	-	Α	Α	Α	Α	Α	Α	-	Α
1980	-	Α	-	Α	Α	Α	Α	Α	Α	-	Α
1981	-	Α	-	Α	Α	Α	Α	Α	Α	-	Α
1982	-	Α	-	Α	Α	Α	Α	Α	Α	-	Α
1983	-	Α	-	Α	Α	Α	Α	Α	Α	-	Α
1984	-	Α	-	Α	Α	Α	Α	Α	Α	-	Α
1985	-	Α	-	Α	Α	Α	Α	Α	Α	-	Α
1986	-	Α	-	Α	Α	Α	Α	Α	Α	-	Α
1987	-	Α	-	Α	Α	Α	Α	Α	Α	-	Α
1988	-	Α	-	Α	Α	Α	Α	Α	Α	-	Α
1989	-	Α	-	Α	Α	Α	Α	Α	Α	-	Α
1990	-	Α	-	Α	Α	Α	Α	Α	Α	-	Α
1991	-	Α	Α	Α	Α	Α	Α	Α	Α	-	Α
1992	-	Α	Α	Α	Α	Α	Α	Α	Α	-	Α
1993	-	Α	Α	Α	Α	Α	Α	Α	Α	-	Α
1994	ı	Α	Α	В	В	В	В	В	Α	-	Α
1995	ı	Α	Α	В	В	В	В	В	Α	-	Α
1996	-	Α	Α	В	В	В	В	В	Α	-	Α
1997	-	Α	Α	В	В	В	В	В	Α	-	Α
1998	-	Α	Α	В	В	В	В	В	Α	-	Α
1999	ı	Α	Α	В	В	В	В	В	Α	-	Α
2000	ı	Α	Α	В	В	В	В	В	Α	-	Α
2001	ı	Α	Α	В	В	В	В	В	Α	-	Α
2002	-	Α	Α	В	В	В	В	В	Α	-	Α
2003	-	Α	Α	В	В	В	В	В	Α	-	Α
2004	-	Α	Α	В	В	В	В	В	Α	-	Α
2005	-	Α	Α	В	В	В	В	В	Α	-	Α
2006	-	Α	Α	В	В	В	В	В	Α	-	Α
2007	-	Α	Α	В	В	В	В	В	Α	-	Α
2008	-	Α	Α	В	В	В	В	В	В	-	Α
2009	Α	В	Α	С	В	В	В	В	В	Α	В

Year	SEQ1, SEQ2, SEQ3, SEQ4, SEQ5, SEQ6	SER_TR	SPEC_USE	SPEEDREL	STATE	ST_CASE	TOWAWAY	TOWED
1975	-	Α	Α	-	Α	Α	Α	-
1976	-	Α	Α	-	Α	Α	В	-
1977	-	Α	Α	-	Α	Α	В	-
1978	-	Α	Α	-	Α	Α	В	-
1979	-	Α	Α	-	Α	Α	В	-
1980	-	Α	Α	-	Α	Α	В	-
1981	-	Α	Α	-	Α	Α	В	-
1982	-	Α	Α	-	Α	Α	В	-
1983	-	Α	Α	-	Α	Α	В	-
1984	-	Α	Α	-	Α	Α	В	-
1985	-	Α	Α	-	Α	Α	В	-
1986	-	Α	Α	-	Α	Α	В	-
1987	-	Α	Α	-	Α	Α	В	-
1988	-	Α	Α	-	Α	Α	В	-
1989	-	Α	Α	-	Α	Α	В	-
1990	-	Α	Α	=	Α	Α	В	-
1991	-	Α	Α	=	Α	Α	В	-
1992	-	Α	Α	=	Α	Α	В	-
1993	-	Α	Α	=	Α	Α	В	-
1994	-	Α	Α	=	Α	Α	В	-
1995	-	Α	Α	=	Α	Α	В	-
1996	-	Α	Α	-	Α	Α	В	-
1997	-	Α	Α	=	Α	Α	В	-
1998	-	Α	Α	=	Α	Α	В	-
1999	-	Α	Α	=	Α	Α	В	-
2000	-	Α	Α	=	Α	Α	В	-
2001	-	Α	Α	=	Α	Α	В	-
2002	-	Α	Α	=	Α	Α	В	-
2003	-	Α	Α	-	Α	Α	В	-
2004	A	Α	Α	-	Α	Α	В	-
2005	В	Α	Α	-	Α	Α	В	-
2006	В	Α	Α	-	Α	Α	В	-
2007	В	Α	Α	-	Α	Α	В	-
2008	С	Α	Α	-	Α	Α	В	-
2009	С	Α	В	Α	Α	Α	_	Α

Voor	TOW_VEH	TRAV_SP	UNDERIDE	UNITTYPE	VEHICLES	VE_FORMS	VEH_CF1, VEH_CF2	VEH_MAN	VEH NO	VIN
Year 1975			UNDERIDE	UNITITE	VEHICLES	VE_FURIVIS		VEH_IVIAIN		+
1975	A	A	-	-	-	-	A	-	A	Α
	A	A	-	-	A	A	A	-	A	A
1977	A	A	=	=	A	A	A	-	A	A
1978	A	A	-	-	A	A	A	-	A	Α
1979	A	А	-	-	A	A	A	-	A	Α
1980	A	=	-	-	A	A	A	-	A	Α
1981	A	-	=	=	Α	A	A	-	A	Α
1982	<u>B</u>	A	-	-	-	В	В	A	A	Α
1983	С	A	-	=	-	В	В	A	A	Α
1984	С	A	-	-	-	В	В	A	Α	Α
1985	С	Α	-	-	-	В	В	Α	Α	Α
1986	С	Α	-	-	-	В	В	Α	Α	Α
1987	С	А	-	-	-	В	В	Α	Α	Α
1988	С	А	-	-	-	В	В	Α	Α	Α
1989	С	Α	-	-	-	В	В	Α	Α	Α
1990	С	Α	-	-	-	В	В	Α	Α	Α
1991	С	Α	=	=	-	В	В	Α	Α	Α
1992	С	Α	=	=	-	В	В	Α	Α	Α
1993	С	Α	-	-	-	В	В	Α	Α	Α
1994	С	Α	Α	-	-	В	В	Α	Α	Α
1995	С	Α	Α	-	-	В	В	Α	Α	Α
1996	С	Α	Α	-	-	В	В	Α	Α	Α
1997	С	Α	Α	-	-	В	В	Α	Α	Α
1998	С	Α	Α	-	-	В	С	Α	Α	Α
1999	С	Α	Α	-	-	В	D	Α	Α	Α
2000	С	Α	Α	-	-	В	E	Α	Α	Α
2001	С	Α	Α	-	-	В	F	Α	Α	Α
2002	С	Α	Α	i	-	В	G	Α	Α	Α
2003	С	Α	Α	i	-	В	G	Α	Α	Α
2004	D	Α	Α	i	-	В	Н	Α	Α	Α
2005	D	Α	Α	Α	-	В	I	Α	Α	Α
2006	D	Α	Α	А	-	В	I	Α	Α	Α
2007	D	Α	Α	Α	-	В	J	Α	Α	Α
2008	D	Α	Α	Α	-	В	J	Α	Α	Α
2009	E	В	Α	Α	-	С	K	Α	В	В
		•			•			•		

Year	VINA_MOD	VIN 4 VIN 2 VIN 2 VIN 4 VIN 5 VIN 6 VIN 7 VIN 9 VIN 0 VIN 40	VIN_11, VIN_12	VIN_BT
1975		VIN_1, VIN_2, VIN_3, VIN_4, VIN_5, VIN_6, VIN_7, VIN_8, VIN_9, VIN-10_	VIN_11, VIN_12	
1975	Α	A		-
1976	A A	A A	-	-
1977			-	-
1978	Α	A	-	-
1979	Α	A	-	-
1981	A	A	-	-
1982	Α	A	-	-
1982	Α	A	-	A
1984	Α	A	-	A
1985	Α	A	-	A
1985	Α	A	-	A
	Α	A	-	A
1987	Α	A	-	A
1988	Α	A	-	A
1989	Α	A	-	A
1990	A	A	-	A
1991	A	A	-	A
1992	A	A	-	A
1993	Α	A	-	A
1994	A	A	A	A
1995	A	A	A	A
1996	A	A	A	A
1997	A	A	A	Α
1998	A	A	A	Α
1999	A	A	A	A
2000	A	A	A	Α
2001	A	A	A	Α
2002	A	A	A	Α
2003	A	A	A	Α
2004	A	A	A	Α
2005	Α	A	A	Α
2006	Α	A	A	Α
2007	Α	A	A	Α
2008	Α	A	A	Α
2009	Α	В	В	Α

Year	VIN_LNGT	VIN_WGT	VIOL_CHG	VIOLCHG1, VIOLCHG2, VIOLCHG3	V_CONFIG	WGTCD_TR	WHLBS_LG	WHLBS_SH
1975	Α	Α	Α	-	-	А	Α	Α
1976	Α	Α	Α	-	-	Α	Α	Α
1977	Α	Α	Α	-	-	Α	Α	Α
1978	Α	Α	Α	-	-	Α	А	Α
1979	Α	Α	Α	-	-	Α	Α	Α
1980	Α	Α	Α	-	-	Α	Α	Α
1981	Α	Α	Α	-	-	Α	Α	Α
1982	Α	Α	В	-	-	Α	А	Α
1983	Α	Α	В	-	-	Α	А	Α
1984	Α	Α	В	-	-	Α	Α	Α
1985	Α	Α	В	<u>-</u>	-	Α	Α	Α
1986	Α	Α	В	-	-	А	Α	Α
1987	Α	Α	В	-	-	А	Α	Α
1988	Α	Α	В	-	-	А	Α	Α
1989	Α	Α	В	-	-	Α	Α	Α
1990	Α	Α	В	-	-	А	Α	Α
1991	Α	Α	В	-	Α	А	Α	Α
1992	Α	Α	В	-	Α	Α	Α	Α
1993	Α	Α	В	-	Α	А	Α	Α
1994	Α	Α	В	-	Α	Α	А	Α
1995	Α	Α	В	-	В	Α	Α	Α
1996	Α	Α	В	-	В	Α	Α	Α
1997	Α	Α	-	A	В	А	Α	Α
1998	Α	Α	-	A	В	А	Α	Α
1999	Α	Α	-	A	В	Α	Α	Α
2000	Α	Α	-	A	В	Α	А	Α
2001	Α	Α	-	A	С	А	Α	Α
2002	Α	Α	-	A	С	А	Α	Α
2003	Α	Α	-	A	С	Α	Α	Α
2004	Α	Α	-	A	С	Α	Α	Α
2005	Α	Α	-	А	С	Α	Α	Α
2006	Α	Α	-	А	С	Α	Α	Α
2007	Α	Α	-	А	С	Α	Α	Α
2008	Α	А	-	А	С	А	Α	Α
2009	Α	Α	В	В	С	Α	Α	Α

Axles

1995 to 2007

Number of (Counts the total number of axles on the <u>vehicle</u> for the vehicle including trailing units.)

(The major change in this variable from 1994 to 1995 is the count of axles on the vehicle rather than the deployed axles on the ground)

Variable = AXLES

Element = 00 - Not Applicable, not a Medium/Heavy Truck or Bus
02 - 97 - Number of Axles
98 - Medium/Heavy Truck or Bus, Number of Axles Unknown
99 - Unknown if Light or Medium/Heavy Truck or Bus

1991 to 1994

Number of (Counts the total number of deployed axles on the **ground** for the vehicle including trailing units.)

Variable = AXLES

Element = 00 - Not Applicable, Not a Truck or Bus
02 - 97 - Number of Axles
98 - Medium/Heavy Truck or Bus, Number of Axles Unknown
99 - Unknown Vehicle Type

Body Type

This is repeated in the Person file.

Also see V_CONFIG and CARGO_BT for trucks and buses as well as VIN_BT, VIN body type.

1991 and later

Except as noted By numerical order

Variable = BODY_TYP

- Element = 01 Convertible (excludes sunroof, T-bar)
 - 02 2-Door Sedan/Hardtop/Coupe
 - 03 3-Door/2-Door Hatchback
 - 04 4-Door Sedan/Hardtop
 - 05 5-Door/4-Door Hatchback
 - 06 Station Wagon (excluding van and truck-based)
 - 07 Hatchback, number of doors unknown
 - 08 Other auto (1991 93 only)
 - 08 Sedan/Hardtop, number of doors unknown (since 1994)
 - 09 Unknown auto type (1991 93 only)
 - 09 Other or Unknown automobile type (since 1994)
 - 10 Auto-Based Pickup
 - 11 Auto-Based Panel (cargo station wagon, auto-based ambulance or hearse)
 - 12 Large Limousine more than four side doors or stretch chassis
 - 13 Three-Wheel Automobile or Automobile Derivative
 - 14 Compact Utility (ANSI D-16 Utility Vehicle Categories "Small" and "Midsize")
 - 15 Large Utility (ANSI D-16 Utility Vehicle Categories "Full Size" and "Large")
 - 16 Utility Station Wagon
 - 19 Utility Unknown Body
 - 20 Minivan
 - 21 Large Van Includes van-based buses
 - 22 Step Van or Walk-In Van
 - 23 Van Motorhome (deleted in 2003 and later)
 - 24 Van-Based School Bus (1993 02 only)
 - 25 Van-Based Transit Bus (1993 02 only)
 - 28 Other Van Type (Hi-Cube Van)
 - 29 Unknown Van Type
 - 30 Compact Pickup (Gross Vehicle Weight, GVWR, < 4,500 lbs)
 - 31 Standard Pickup (4,500 lbs GVWR < 10,000 lbs)
 - 32 Pickup with Slide-In Camper
 - 33 Convertible Pickup

1991 and later

Except as noted By numerical order

- 39 Unknown (pickup style) Light Conventional Truck Type
- 40 Cab Chassis-Based (includes light stake, light dump, light tow, rescue vehicles)
- 41 Truck-Based Panel
- 42 Light-Truck-Based motorhome (chassis mounted)
- 45 Other Light Conventional Truck Type (includes stretched suburban limousine)
- 48 Unknown Light-Truck Type (not a pickup)
- 49 Unknown Light-Vehicle Type (automobile, utility vehicle, van or light truck)
- 50 School Bus
- 51 Cross-Country/Intercity Bus (i.e., Greyhound)
- 52 Transit Bus (city Bus)
- 58 Other Bus Type
- 59 Unknown Bus Type
- 60 Step Van
- 61 Single-Unit Straight Truck (10,000 lbs<GVWR< or =19,500 lbs)
- 62 Single-Unit Straight Truck (19,500 lbs<GVWR< or =26,000 lbs)
- 63 Single-Unit Straight Truck (GVWR>26,000 lbs)
- 64 Single-Unit Straight Truck (GVWR unknown)
- 65 Medium/Heavy Truck-Based Motorhome
- 66 Truck/Tractor (cab only, or with any number of trailing units: any weight)
- 67 Medium/Heavy Pickup (GVWR > 10,000 lbs, since 2001)
- 71 Unknown if single-unit or combination-unit Medium Truck (10,000 lbs < GVWR < 26,000 lbs)
- 72 Unknown if single-unit or combination-unit Heavy Truck (GVWR>26,000 lbs.)
- 73 Camper or Motorhome, Unknown Truck Type
- 78 Unknown Medium/Heavy Truck Type
- 79 Unknown Truck Type
- 80 Motorcycle
- 81 Moped (motorized bicycle)
- 82 Three-Wheel Motorcycle/Moped Not All-Terrain Vehicle (Continued on Next Page)

1991 and later

Except as noted By numerical order

- 83 Off-Road Motorcycle (2-wheel, since 1993)
- 88 Other Motored Cycle Type (mini-bikes, motor scooters, pocket motorcycles, pocket bikes. since 2008)
- 88 Other Motored Cycle Type (mini-bikes, motor scooters, 1991 07)
- 89 Unknown Motored Cycle Type
- 90 ATV (All-Terrain Vehicle; includes 3 or 4 wheels)
- 91 Snowmobile
- 92 Farm Equipment Other Than Trucks
- 93 Construction Equipment Other Than Trucks (includes graders)
- 94 Motorized Wheel Chair (since 1997)
- 97 Other Vehicle Type (includes go-cart, fork-lift, city street sweeper, dune/swamp buggy, golf cart)
- 99 Unknown Body Type

1982 to 1990

By numerical order

Variable = BODY_TYP

- Element = 01 Convertible
 - 02 2-Door Sedan/HT/Coupe
 - 03 3-Door/2-Door Hatchback
 - 04 4-Door Sedan/HT
 - 05 5-Door/4-Door Hatchback
 - 06 Station Wagon
 - 07 Hatchback/number of doors unknown
 - 08 Other Auto
 - 09 Unknown Auto Type
 - 10 Auto Pickup
 - 11 Auto Panel
 - 12 Short Utility/Not Truck-Based
 - 13 Large Limousine
 - 14 3-Wheel vehicle unknown body type
 - 20 Motorcycle
 - 21 Moped
 - 27 3-Wheel Motorcycle or Moped
 - 28 Other Cycle
 - 29 Unknown Cycle

1982 to 1990

By numerical order

- 30 School Bus
- 31 Cross-Country/Intercity
- 32 Transit Bus
- 38 Other Bus
- 39 Unknown Bus
- 40 Van
- 41 Van Commercial Cutaway
- 42 Van Motorhome
- 48 Other Van type
- 49 Unknown Van type
- 50 Pickup
- 51 Pickup w/Slide-In Camper
- 52 Pickup-Based Motorhome
- 53 Cab Chassis Based
- 54 Truck-Based Panel
- 55 Truck-Based SW
- 56 Truck-Based Utility
- 58 Other Light Conventional Truck
- 59 Unknown Light Convent Truck
- 67 Utility, Base Body Unknown
- 69 Unknown Light Truck
- 70 Straight Truck, low GVW
- 71 Straight Truck, medium GVW
- 72 Straight Truck, high GVW
- 73 Medium/Heavy Truck Motorhome
- 74 Truck/Tractor
- 75 Unknown Medium Truck
- 76 Unknown Heavy Truck
- 77 Camper/Motorhome
- 78 Single Unit Straight Truck GVW Unknown
- 79 Unknown Truck Type
- 80 Snowmobile
- 81 Farm Equipment/Not Trucks
- 82 ATV, Dune/Swamp Buggy
- 83 Construction Equipment/Not Trucks
- 88 Other
- 89 Unknown Other Vehicle
- 90 3-Wheel Vehicle Unknown Body Type
- 99 Unknown Body Type

1975 to 1981

By numerical order

Variable = BODY_TYP

- Element = 01 Convertible
 - 02 2-Door Sedan HT/Coupe
 - 03 4-Door Sedan HT
 - 04 Hatchback
 - 05 Car-Pickup Body
 - 06 Station Wagon
 - 07 On/Off Road Vehicle Jeep CJ-S, Bronco, Blazer, Scout, etc. (1975 79)
 - 08 Other Auto
 - 09 Unknown Auto Type
 - 15 Motorcycle
 - 16 Moped
 - 17 Other Cycle
 - 18 Unknown Cycle
 - 25 School Bus
 - 26 Cross-County
 - 27 Transit Bus
 - 28 Other Bus
 - 29 Unknown Bus
 - 35 Snowmobile
 - 36 Farm Equipment
 - 37 Dune/Swamp Buggy
 - 38 Construction Equipment
 - 39 Ambulance/Hearse Type
 - 40 Large Limousine
 - 41 Camper/Motorhome
 - 42 Fire Truck
 - 43 On/Off-Road Vehicle Jeep CJ-S, Bronco, Blazer, Scout, etc. (1980 81)
 - 44 Other Special Vehicle
 - 45 Ambulance EMS
 - 50 Pickup
 - 51 Van
 - 52 Truck-Based Station Wagon
 - 53 Straight Truck, Low GVW
 - 54 Straight Truck, Medium GVW

1975 to 1981

By numerical order

55 - Straight Truck, High GVW

56 - Straight Truck, Unknown GVW

57 - Two-Unit Truck

58 - Multi-Unit Truck

59 - Truck-Tractor

60 - Unknown Type Truck

99 - Unknown

Vehicle (Body Type) Classification

Variable = BODY_TYP by NHTSA vehicle category

NHTSA has precise definitions for several vehicle categories, such as passenger cars, pickups, buses, etc. For some categories, one will also need the variable TOW_VEH.

LE is less than or equal EQ is equal

Ole a elfferetter	\	/ehicle Body Type Data Year	and Code
Classification (BODY_TYP)	1975-1981	1982-1990	1991 and later
Passenger Cars	01 LE BODY_TYP LE 09	01 LE BODY_TYP LE 11 OR BODY_TYP EQ 67	01 LE BODY_TYP LE 11
Light Trucks	BODY_TYP EQ 43 OR BODY_TYP EQ 50 OR BODY_TYP EQ 52 OR	BODY_TYP LE 56 OR 58 LE BODY_TYP LE 59 OR 68 LE BODY_TYP LE 69 OR	14 LE BODY_TYP LE 19 OR 30 LE BODY_TYP LE 41 OR 45 LE BODY_TYP LE 49 OR (BODY_TYP EQ 79 AND [TOW_VEH EQ 0 OR TOW_VEH EQ 9])
Utility Vehicles Note that utility vehicles are also part of the light- truck category	BODY_TYP EQ 43	14 LE BODY_TYP LE 19 BODY_TYP EQ 12 OR BODY_TYP EQ 56 OR BODY_TYP EQ 68	14 LE BODY_TYP LE 19

Vehicle (Body Type) Classification

Variable = BODY_TYP BY NHTSA vehicle category

		Vehicle Body Type Data Year a	nd Code
Classification (BODY_TYP)	1975-1981	1982-1990	1991 and later
Pickups	BODY_TYP EQ 50	50 LE BODY_TYP LE 51	30 LE BODY_TYP LE 39 {See BODY_TYP value 67 from 2001}
Vans		40 LE BODY_TYP LE 41 OR 48 LE BODY_TYP LE 49	20 LE BODY_TYP LE 22 OR 28 LE BODY_TYP LE 29 {OR 24 LE BODY_TYP LE 25 since 1993}
Light Trucks & Vans	BODY_TYP EQ 43 OR 50 LE BODY_TYP LE 52 OR (BODY_TYP EQ 60 AND TOW_VEH EQ 0)	BODY_TYP EQ 12 OR 40 LE BODY_TYP LE 41 OR 48 LE BODY_TYP LE 51 OR 53 LE BODY_TYP LE 56 OR 58 LE BODY_TYP LE 59 OR 68 LE BODY_TYP LE 69 OR (BODY_TYP EQ 79 AND [TOW_VEH EQ 0 OR TOW_VEH EQ 9])	14 LE BODY_TYP LE 22 OR 28 LE BODY_TYP LE 41 OR 45 LE BODY_TYP LE 49 OR (BODY_TYP EQ 79 AND [TOW_VEH EQ 0 OR TOW_VEH EQ 9]) {OR 24 LE BODY_TYP LE 25 since 1993}
Passenger Vehicles	01 LE BODY_TYP LE 09 OR BODY_TYP EQ 43 OR 50 LE BODY_TYP LE 52 OR (BODY_TYP EQ 60 AND TOW_VEH	01 LE BODY_TYP LE 12 OR 40 LE BODY_TYP LE 41 OR 48 LE BODY_TYP LE 51 OR 53 LE BODY_TYP LE 56 OR 58 LE BODY_TYP LE 59 OR 67 LE BODY_TYP LE 69 OR (BODY_TYP EQ 79 AND [TOW_VEH EQ 0 OR TOW_VEH EQ 9])	LE BODY_TYP LE 22 OR 28 LE BODY_TYP LE 41 OR 45 LE BODY_TYP LE 49 OR (BODY_TYP EQ 79 AND
Medium Trucks	IN 10 0/1110 1013 E/1 E/2	70 LE BODY_TYP LE 71 OR BODY_TYP EQ 75 OR BODY_TYP EQ 78	60 LE BODY_TYP LE 62 OR BODY_TYP EQ 64 OR BODY_TYPEQ 67 BODY_TYP EQ 71

Vehicle (Body Type) Classification

Variable = BODY_TYP BY NHTSA vehicle category

Classification	V	ehicle Body Type Data Year a	nd Code
(BODY_TYP)	1975-1981	1982-1990	1991 and later
Heavy Trucks	BODY_TYP EQ 55 OR 57 LE BODY_TYP LE 59 OR (BODY_TYP EQ 60 AND TOW_VEH EQ 1)	BODY_TYP EQ 72 OR BODY_TYP EQ 74 OR BODY_TYP EQ 76 OR (BODY_TYP EQ 79 AND [1 LE	BODY_TYP EQ 63 OR BODY_TYP EQ 66 OR BODY_TYP EQ 72 OR BODY_TYP EQ 78 OR (BODY_TYP EQ 79 AND [1 LE TOW_VEH LE 4])
Large Trucks	53 LE BODY_TYP LE 59 OR (BODY_TYP EQ 60 AND TOW_VEH EQ 1)	LE BODY_TYP LE 72 OR 74 LE BODY_TYP LE 76 OR BODY_TYP EQ 78 OR (BODY_TYP EQ 79 AND [1 LE	60 LE BODY_TYP LE 64 OR 66 LE BODY_TYP LE 67 OR 71 LE BODY_TYP LE 72 OR BODY_TYP EQ 78 OR (BODY_TYP EQ 79 AND [1 LE TOW_VEH LE 4])
Combination Trucks	OR 57 LE BODY_TYP LE´ 59 OR (BODY_TYP EQ 60 AND TOW_VEH EQ 1)	LE TOW_VEH LE 4]) OR BODY_TYP EQ 74 OR (75 LE BODY_TYP LE 76) AND [1 LE TOW_VEH LE 4]) OR (78 LE BODY_TYP LE 79) AND [1 LE	(60 LE BODY_TYP LE 64 AND [1 LE TOW_VEH LE 4]) OR (71 LE BODY_TYP LE 72 AND [1 LE TOW_VEH LE 4]) OR (78 LE BODY_TYP LE 79 AND [1 LE TOW_VEH LE 4]) OR BODY_TYP EQ 66
Single Unit Trucks		BODY_TYP EQ 78] AND [TOW_VEH EQ 0 OR TOW_VEH	[60 LE BODY_TYP LE 64 OR 71 LE BODY_TYP LE 72 OR BODY_TYP EQ 78 OR BODY_TYP EQ 67] AND [TOW_VEH EQ 0 OR TOW_VEH EQ 9] See V_CONFIG
Motorcycles	15 LE BODY_TYP LE 18	20 LE BODY_TYP LE 29	80 LE BODY_TYP LE 89
Buses	25 LE BODY_TYP LE 29	30 LE BODY_TYP LE 39	50 LE BODY_TYP LE 59 See <i>V_CONFIG</i>

1991 and later

* Within the yearly NHTSA publication <u>Traffic Safety Facts</u>, the term "Light Trucks" includes Vans.

Note: BODY_TYP 12, large limousines and BODY_TYP 13, three-wheel automobiles or automobile derivatives, are not included as part of Passenger Cars or Passenger Vehicles.

When defining **School Buses** 1993 and later be sure to include the **new** body type **24** (van-based school bus). However, body type 24 is not part of Buses.

When defining **Transit Buses** 1993 and later be sure to include the **new** body type **25** (van-based transit bus). However, body type 25 is not part of Buses.

Note: A single-unit truck that tows another vehicle, or a bobtail, is considered a combination truck.

1982 to 1990

* Within the yearly NHTSA report <u>Fatal Accident Report System</u>, the term "Light Truck" includes Vans. Utility vehicles are also part of the light-truck category.

Note: BODY_TYP 13, large limousines and BODY_TYP 14, three-wheel automobiles or automobile derivatives, are not included as part of Passenger Cars or Passenger Vehicles.

Note: A single-unit truck that tows another vehicle, or a bobtail by itself, is considered a combination truck.

1975 to 1981

- * Within the yearly NHTSA report <u>Fatal Accident Reporting System</u>, the term "Light Trucks" includes Vans.
- ** Note that utility vehicles are also part of the light truck category

The body type data do not track with the original documentation. For example, the documentation states that BODY_TYP EQ 7 is for utility vehicles. However, when the files are examined one sees that BODY_TYP EQ 43 is the value that will provide the desired result. The files have been modified to make the early years for this variable compatible with 1981.

Note: BODY_TYP 40, large limousines, are not included as part of Passenger Cars or Passenger Vehicles.

Bus Use

2000 and later

Variable = BUS_USE

Element =

0 - Not used as a Bus

This element is used for vehicles that do not have a bus body type AND were not being used as a bus in the crash. It is also used for vehicles with bus body types that were not in service at the time of the crash, for example, a school bus or intercity bus without occupant's enroute to a bus service facility that is involved in a fatal event.

- 1 Used as a Public School Bus
- 2 Used as a Private School Bus
- 3 Used as a School Bus, Public or Private Unknown

These elements (1-3) are for vehicles used to transport groups of school children (*up to the 12th grade*) to/from school or any other school function or activity. These can include school-sponsored chartered tours and trips to school athletic events in school or chartered buses. This can involve school-sponsored Head Start Programs (*also see RELATED FACTORS-VEHICLE LEVEL element 37-Head Start/Day Care*").

4 - Used as a Scheduled Service Bus

This element is used for regular municipal transit service and cross-country or intercity scheduled service, for example, scheduled Greyhound bus service between major cities. It also includes scheduled inter-city mass transit bus service.

5 - Used as a Tour Bus

Is used for any tour for sightseeing, pleasure trips, etc. These tours are typically in large chartered buses, but can be in van-based buses as well. This does not include school-sponsored functions or activities (see elements "1-3")

6 - Used as a Commuter Bus

Is used for:

- Commuting between home and work or school (beyond 12th grade; e.g., college commute).
- Direct point-to-point service (e.g., parking lot or pickup location near home to drop-off location near work.

These commuter buses can be large chartered buses and van-based buses.

7 - Used as a Shuttle Bus

Is used when the vehicle was used to shuttle people other than for commuting (element 6), school (elements 1-3), tours (element 5), or scheduled interstate/intercity/intra-city travel (element 4). Examples are shuttles from airport, hotels, churches, community-sponsored Head Start/day care, rental cars, to/from parking lots at sporting events, business facility-to-facility, prison or military and other governmental shuttling, etc. (For community-sponsored Head Start/day care, also see RELATED FACTORS – VEHICLE LEVEL, element 37-Transporting Children to/from Head Start/Day Care.)

8 - Modified for Personal/Private Use

Is used for a bus body type that has been modified for personal or private use. For example, a bus with seats removed and exterior altered to allow for personal/private hauling of cargo (instead of passengers). Also includes musical groups in cross-country bus with interior remodeled with home-like conveniences.

9 - Unknown Bus Use

Cargo Body Type

See V CONFIG and BODY TYP

2001 and later

Variable = CARGO_BT

Element =

Blanks

00 - Not Applicable (since 2009)

00 - Not Applicable, Not a Medium/Heavy Truck or Bus (2001 - 08 only)

This element is used for automobiles, motorcycles, small buses (with less than 9 seats, including driver) and small trucks or vans (10,000 lbs. or less), not carrying hazardous cargo.

01 - Van/Enclosed Box

This element is used for all enclosed trailers and enclosed cargo vans. This is the most frequently used element for medium/heavy trucks.

- 02 Cargo Tank
- 03 Flatbed
- 04 Dump
- 05 Concrete Mixer
- 06 Auto Transporter

This body type is a unit capable of transporting fully assembled automobiles.

- 07 Garbage/Refuse
- 08 Grain, Chips, Gravel
- 09 Pole Trailer (since 2009)
- 09 Pole (2001 08 only)

A Pole Trailer is used to carry logs or other long objects. The unloaded trailer resembles an extended pole with no flat surface as with a flatbed trailer.

- 10 Log (since 2007)
- 11 Intermodal Container Chassis (since 2009)
- 11 Intermodal Chassis (2007 08 only)
- 12 Vehicle Towing Another Motor Vehicle (since 2007)
- 20 Bus (seats 9-15 people, including driver, 2001 08 only)
- 21 Bus (seats for 16 or more people, including driver, 2007 08 only)
- 21 Bus (seats more than 15 people, including driver, 2001 06 only)
- 22 Bus (since 2009)
- 96 No Cargo Body Type

This element is used for any medium or heavy truck with no cargo- carrying capability (bobtail); a truck chassis with a cab only (*stripped chassis*); and light trucks (*Vehicle Configuration equals* element 70) and passenger vehicles (*Vehicle Configuration equals* element 80) displaying a hazardous materials placard.

97 - Other (since 2009)

97 - Medium/Heavy Truck, or Bus, Other Cargo Body Type (not elements 01-12, 20-21, 2001 - 08 only)

This element is used when the cargo body type is other than the body types listed in elements 01-09, 20-21. A Stake Truck has side rails, but is neither an enclosed box nor a flatbed. Element 97 would apply to this vehicle.

Cargo Body Type (Continued)

2001 and later

98 - Unknown Cargo Body (since 2009)

98 - Medium/Heavy Truck, or Bus, Unknown Cargo Body Type (2001 - 08 only)

This element is used when the cargo body type is not known or when there is not enough information to distinguish one cargo body type from another. An example would be contradictory data on whether the truck is a van/enclosed box or a flatbed.

99 - Unknown (since 2009)

99 - Unknown if Light/Medium/Heavy Truck or Bus (2001 - 08 only)

This element is used when there is not enough information to determine if the vehicle meets the definition of a medium/heavy truck but there is reason to suspect that it may qualify.

1995 to 2000

Variable = CARGO BT

Element = 00 - Not Applicable Not a Truck or Bus

01 - Van/Enclosed Box

02 - Cargo Tank

03 - Flatbed

04 - Dump

05 - Concrete Mixer

06 - Auto Transporter

07 - Garbage/Refuse

08 - Bus

97 - Medium/Heavy Truck, Other Cargo Body Type

98 - Medium/Heavy Truck, Unknown Cargo Body Type

99 - Unknown if Light or Medium/Heavy Truck/Bus

1991 to 1994

Variable = CARGO BT

Element = 00 - Not Applicable Not a Truck or Bus

01 - Van/Enclosed Box

02 - Cargo Tank

03 - Flatbed

04 - Dump

05 - Concrete Mixer

06 - Auto Transporter

07 - Garbage/Refuse

08 - Medium/Heavy Truck, Other Body Type

09 - Bus

99 - Unknown Vehicle Type

Compliance with License Endorsements

1991 and later

Variable = L_ENDORS

Element = Blank

- 0 No Endorsements required for this vehicle
- 1 Endorsement(s) required, complied with
- 2 Endorsement(s) required, not complied with
- 3 Endorsement(s) required, compliance unknown
- 9 Unknown, if required

Data not collected prior to 1991

Compliance with License Restrictions

1975 and later

Variable = L_RESTRI

Element = Blank

- 0 No Restrictions or Not Applicable (i.e., license is suspended, revoked, expired or not for this type of vehicle)
- 1 Restrictions Complied With
- 2 Restrictions Not Complied With
- 3 Restrictions, Compliance Unknown
- 9 Unknown

Crash Avoidance Maneuver

1991 and later

Variable = AVOID

Element = Blank

- 0 No Avoidance Maneuver Reported
- 1 Braking (skid marks evident)
- 2 Braking (no skid marks; driver stated)
- 3 Braking (other reported evidence)
- 4 Steering (evidence or stated)
- 5 Steering and Braking (evidence or stated)
- 6 Other Avoidance Maneuver
- 8 Not Reported / (Inconclusive since 1999, by police)

AVOID is the maneuver that the driver executed to attempt to avoid the crash. See VEH_MAN, Vehicle Maneuver, for the maneuver the driver was executing just prior to entering a crash situation

Date

Month:

1975 and later

Variables = FIRST_MO LAST_MO

Element = Blanks

00 - No Record

01 - 12 - Actual Month (1 = January, 12 = December)

99 - Unknown

1995 and later

Variable = MONTH (Also in the ACCIDENT file and the PERSON file)

From the Accident file

Element = 01 - 12 - The Month of the Crash (1 = January, 12 = December)

99 - Unknown (2008 only)

Year:

1998 and later

Variables = FIRST_YR LAST_YR

Element = Blanks

0000 - No Record (4-digit field, e.g., 1998)

All 4 Digits of Actual Year

9999 - Unknown

1975 to 1997

Variables = FIRST_YR LAST_YR

Element = 00 - No Record

01 – 97 - 1901 to 1997 99 - Unknown

FIRST_MO and FIRST_YR are the month and year of the driver's first crash, suspension, or conviction.

LAST_MO and LAST_YR are the month and year of the driver's most recent crash, suspension, or conviction.

Driver Drinking

1975 and later

Variable = DR_DRINK

Element = 0 - No Drinking

1 - Drinking

9 - Unknown (1975 – 81, about 0.6 percent)

This is a derived variable. Data from the Vehicle file are analyzed and if there is "sufficient information" to conclude that a driver was drinking, i.e., positive BAC data or police-reported alcohol involvement, then a driver is classified as drinking. Note that alcohol data is often missing. For that reason this variable may under-count the actual number of drinking drivers. For detailed analysis of alcohol involvement, the Alcohol files should be used.

A driver who is charged with an alcohol violation does not by itself make the driver a "drinking driver" by this definition.

Driver Height Weight

Driver Height:

2002 and later

Variable = DR_HGT

Element = 24 - 96 - Actual Inches

98 - Other 99 - Unknown

1998 to 2001

Variable = DR_HGT

Element = 24 - 107 - Actual inches

998 - Other 999 - Unknown

Minimum height 2 feet = 24 inches, Maximum height 8 feet 11 inches = 107 inches

Driver Weight:

1998 and later

Variable = DR_WGT

Element = Blanks

40 – 700 - Actual weight in pounds

998 - Other 999 - Unknown

Driver License Type Compliance

1993 and later

License Compliance with Class of Vehicle (since 2004)

Variable = L COMPL

Element = Blank - Driver not present

- 0 Not Licensed
- 1 No License Required for This Class Vehicle
- 2 No Valid License for This Class Vehicle
- 3 Valid License for This Class Vehicle
- 8 Unknown if Commercial Driver's License and/or CDL Endorsement Required for This Vehicle
- 9 Unknown

1987 to 1992

Variable = L COMPL

Element = 0 - Not Licensed

- 1 No License Required for This Class Vehicle
- 2 No Valid License for This Class Vehicle
- 3 Valid License for This Class Vehicle
- 9 Unknown

1982 to 1986

Variable = L_CL_VEH

Element = 0 - No License Required

- 1 No License, License Required
- 2 Valid License for This Class Vehicle Only
- 3 One Valid License, but Not for This Class Vehicle
- 4 Multiple Class Licenses, Valid License for This Class Vehicle
- 5 Multiple Class Licenses, Not Valid License for This Class Vehicle
- 9 Unknown

Before 1982

Data not available

NHTSA'S Driver License Type Compliance						
	Data Year and Element					
Classification	1982-1986 (L_CL_VEH)	1987-1992 (L_COMPL)	1992 and later (L_COMPL)			
Valid	0, 2, 4	1, 3	1, 3			
Invalid	1, 3, 5	0, 2	0, 2			
Unknown	9	9	8, 9			

Driver License Status/Type

1993 and later

Commercial Motor Vehicle License Status

Variable = CDL_STAT

Element = Blank

- 0 No Commercial Driver's License (CDL)
- 1 Suspended
- 2 Revoked
- 3 Expired
- 4 Cancelled or Denied
- 5 Disqualified
- 6 Valid
- 7 Learner's Permit
- 8 Other Not-Valid
- 9 Unknown CDL

1991 to 1992

Commercial Motor Vehicle License Status

Variable = CDL_STAT

Element = 0 - No Commercial Driver's License (CDL not required)

- 1 No CDL (CDL Required)
- 2 No CDL (Unknown if CDL Required)
- 3 CDL (CDL not required)
- 4 CDL (CDL REQUIRED)
- 5 CDL (Unknown if CDL required)
- 6 Unknown CDL (CDL not required)
- 7 Unknown CDL (CDL required)
- 9 Unknown CDL (Unknown if CDL required)

2004 and later

NON-Commercial Motor Vehicle License Status

Variable = L STATUS

Element = Blanks - Driver not present

- 0 Not Licensed
- 1 Suspended
- 2 Revoked
- 3 Expired
- 4 Cancelled or Denied
- 6 Valid
- 7 Learner's Permit
- 9 Unknown License Status

Driver License Status/Type (Continued)

1993 to 2003

NON-Commercial Motor Vehicle License Status

Variable = L_STATUS

Element = Blank - Driver not present

Not valid license

- 0 Not Licensed
- 1 Suspended
- 2 Revoked
- 3 Expired
- 4 Cancelled or Denied

Valid license

- 6 Valid
- 7 Learner's Permit/Restricted
- 8 Temporary
- 9 Unknown

Note: Values 6, 7, and 8 are valid license categories.

1987 to 1992

Non-Commercial Motor Vehicle License Status

Variable = L STATUS

Element = 0 - Not Licensed

- 1 Suspended
- 2 Revoked
- 3 Expired
- 4 Cancelled or Denied
- 5 Single-Class License
- 6 Multiple- Class License
- 7 Learner's Permit
- 8 Temporary
- 9 Unknown

Note: Values 5 and 6, single-class license and multiple-class licenses, with 7 and 8 make up the valid license category. These four values are combined to make the valid license category for 1987-1992.

Driver License Status/Type (Continued)

1982 to 1986

Non-Commercial Motor Vehicle License Status

Variable = L_STATUS

Element = 0 - None Required

- 1 None
- 2 Valid
- 3 Suspended
- 4 Revoked
- 5 Expired
- 6 Cancelled or Denied
- 7 Learner's Permit
- 8 Temporary
- 9 Unknown

Note: Values 2, 7, and 8 are all valid license categories.

1975 to 1981

Variable = L STATUS

NON-Commercial Motor Vehicle License Status

Element = 0 - None Required

- 1 No License, License Required
- 2 Licensed, But Not for This Type Vehicle
- 3 Valid License for This Type Vehicle
- 4 Suspended License
- 5 Revoked License
- 6 Expired License
- 7 Learner's Permit
- 9 Unknown

Note: Values 3 and 7 make up the valid license category.

2004 and later

Variable = L_TYPE

NON-Commercial Motor Vehicle License Type

Element = 0 - Not Licensed

- 1 Full Driver License
- 2 Intermediate Driver License
- 7 Learner's Permit
- 8 Temporary License
- 9 Unknown License Type

Driver License Status/Type (Continued)

NHTSA'S Driver License Status & Non-CDL Status					
Classification	Data Year and Element				
(L_STATUS)	1975-1981	1982-1986	1987-1992	1993 and later	
Valid	0, 3, 7	0, 2, 7-8	5-6, 7-8	6-8	
Invalid	1-2, 4-6	1, 3-6	0-4	0-4	
Unknown	9	9	9	9	

Licensing for Motorcycle Operators

Sample SAS code:

```
/* MOTORCYCLE OPERATORS INVOLVED IN FATAL CRASHES */
VALUE LICFMT
      1='Properly Licensed'
      2='Improperly Licensed'
      3='Unknown';
RUN:
DATA FAT01;
   MERGE FARS01.VEHICLE (KEEP=ST_CASE VEH_NO L_STATUS L_COMPL VE_FORMS)
          FARSO1.PERSON (KEEP=ST_CASE VEH_NO STATE INJ_SEV PER_TYP MCYCL_DS
                  BODY_TYP AGE REST_USE SEX);
      BY ST_CASE VEH_NO;
      YEAR=2001;
      IF PER_TYP=1 and 80<=BODY_TYP<=89;
                              /* PROPERLY LICENSED */
      IF L_COMPL=1 OR (L_COMPL=3 and L_STATUS IN (5 6 7 8)) THEN LIC=1;
                                   /* UNKNOWN */
      ELSE IF L_COMPL=9 OR L_STATUS=9 THEN LIC=3;
                             /* IMPROPERLY LICENSED */
      ELSE LIC=2;
RUN;
```

Driver Presence

2009 and later

Variable = DR_PRES

Element = 0 - No Driver Present/Not Applicable

1 - Yes

9 - Unknown

1978 to 2008

Variable = DR_PRES

Element = 1 - Driver Operated Vehicle

- 2 Driverless (No Driver)
- 3 Driver Left Scene
- 4 Motor Vehicle not In-Transport (Parked/Stopped Off Roadway/Working Motor Vehicle/In Motion Outside Trafficway, 2008 only)
- 4 Motor Vehicle not In-Transport (Parked/Stopped Off Roadway/Working/ In Motion Outside Trafficway, 2005 07)
- 9 Unknown

1975 to 1977

Variable = DR_PRES

Element = 1 - Driver Operated Vehicle

- 2 No Driver
- 9 Unknown

Driver Training

1975 to 1986

Variable = DR_TRAIN

Element = 0 - None

- 1 High School
- 2 Commercial
- 3 School Bus
- 4 Traffic School
- 5 Two or More Types
- 6 Training, Type Unknown (since 1977)
- 9 Unknown

Driver's Vision Obscured by

2009 and later

Variable = D_VISION1 or D_VISION2 or D_VISION3

Element = Blanks

- 00 No Obstruction Noted
- 01 Rain, Snow, Fog, Smoke, Sand, Dust
- 02 Reflected Glare, Bright Sunlight, Headlights
- 03 Curve, Hill, or Other Roadway Design Features
- 04 Building, Billboard, or Other Structure
- 05 Trees, Crops, Vegetation
- 06 In-Transport Motor Vehicle (including load)
- 07 Not-in-Transport Motor Vehicle (parked, working)
- 08 Splash or Spray of Passing Vehicle
- 09 Inadequate Defrost or Defog System
- 10 Inadequate Vehicle Lighting System
- 11 Obstructing Interior to the Vehicle
- 12 External Mirrors
- 13 Broken or Improperly Cleaned Windshield
- 14 Obstructing Angles on Vehicle
- 97 Vision Obscured No Details
- 98 Other Visual Obstruction
- 99 Unknown

Note: Most of these elements can be found in "Related Factor – Driver Level" from 1982 to 2008. The elements have been moved here since 2009.

Driver's ZIP Code

Note: The element name was "Driver ZIP Code" from 1987 to 2008. The element name has been changed to "Driver's ZIP Code" since 2009.

1987 and later

Variable = DR_ZIP

Element = Blanks

00000 - Not Resident of U. S. or Territories

NNNNN - Five Numeric, Actual Values

99999 - Unknown

Emergency Use

This is repeated in the Person file.

1977 and later

Variable = EMER_USE

Element = 0 - No

1 - Yes (Only if the vehicle was being used as an emergency vehicle at the time of the crash.)

Extent of Damage

Note: The element name was "Extent of Deformation" from 1975 to 2008. The element name has been changed to "Extent of Damage" since 2009.

2009 and later

Variable = DEFORMED

Element = Blank

- 0 No Damage
- 2 Minor Damage
- 4 Functional Damage
- 6 Disabling Damage
- 9 Unknown

1975 to 2008

Variable = DEFORMED

Element = Blank

- 0 None
- 2 Other (Minor)
- 4 Functional (*Moderate*)
- 6 Disabling (Severe)
- 9 Unknown

The data on "8 Not Reportable" collected in 1976 are no longer contained in the file. The data for that year are not consistent with the documentation of the time.

Fatalities in Vehicle (Number)

1975 and later

Variable = DEATHS

Element = The number of fatalities that <u>occurred in the vehicle</u>.

This is a derived variable and is not coded on the form directly. In 1976, this value is always set to 0.

Note: that the variable FATALS in the Accident file, under the heading Fatalities, provides the number of deaths for the entire crash.

Fire Occurrence

2009 and later

Variable = FIRE_EXP

Element = Blanks

0 - No or Not Reported

1 - Yes

2008

Variable = FIRE_EXP

Element = Blanks

0 - No Fire

1 - Fire Occurred in This Vehicle during Crash

2 - Fire Occurred in This Vehicle and Initiated Fire/Explosion in Another Vehicle

1975 and 2007

Variable = FIRE_EXP

Element = Blanks

0 - No Fire

1 - Fire Occurred in Vehicle during Crash

From 1975 to 1979 if an explosion occurred in the vehicle, with or without a fire, this variable would also be set to 1.

GVWR/GCWR

Gross Vehicle Weight Rating (GVWR)

Gross Combination Weight Rating (GCWR)

1975 and later

Variable = WGTCD_TR (for model year 1966 and newer trucks)

Element = 1 - 6,000 lbs or less

2 - 6,001-10,000 lbs

3 - 10,001-14,000 lbs

4 - 14,001-16,000 lbs

5 - 16,001-19,500 lbs

6 - 19,501-26,000 lbs

7 - 26,001-33,000 lbs

8 - 33,001 and up

9 - Unknown

WGTCD_TR is often coded as 9 for buses.

2000 and later

Variable = GVWR

Element = 0 - Not Applicable

- 1 10,000 lbs or less
- 2 10,000 lbs 26,000 lbs
- 3 26,000 lbs or more
- 9 Unknown

The Gross Vehicle Weight Rating (*GVWR*) or Gross Combination Weight Rating (GCWR) is a value specified by the manufacturer for a single-unit truck, truck tractor, or trailer. In the absence of a gross vehicle weight rating, an estimate of the gross weight of a fully loaded unit can be substituted.

In 2000 was the GVWR was the sum of the weight of the power unit and its trailers

Since 2001 this element is the gross vehicle weight of the Power Unit **only**. The weight of trailers is not added.

Harmful Event/Sequence of Events

HARM EV is repeated in Accident file and Person file.

2004 and later

Variable = HARM_EV: First harmful event applies to the crash. The most harmful event variable M_HARM applies to the vehicle. Harmful events are judgment calls of the FARS analysts based on the data within the police crash report. Note that Most Harmful Event M_HARM was not collected prior to 1979.

M_HARM: Most harmful event applies to the vehicle. This variable has the same values as does HARM_EV but is at the vehicle level rather that the crash level. Therefore different vehicles in a crash will have the same first harmful event but may have different most harmful events. Note in particular, that M_HARM describes a vehicle, not a person. Therefore, one cannot assume that the most harmful event for a vehicle was the cause of any death or injury for any specific individual within the vehicle.

SEQ1 or SEQ2 or SEQ3 or SEQ4 or SEQ5 or SEQ6

Starting in 2004 the HARM_EV, M_HARM and the sequence of event variables, (SEQi,

 $1 \le i \le 6$) have the save values. The harmful event values were modified to be consistent with the sequence of event variables.

Element = 00 - No Event (since 2006) this only applies to SEQi

Starting in 2006 none of the six SEQ variables should be left blank. In the event that there are less than six events to be coded, the remaining SEQ variables are coded 00.

01 - Overturn/Rollover

This element is used if a vehicle rotates 90° or more, side-to-side or end-to-end, producing the first damage or injury. For motorcycles, laying the motorcycle down on its side is sufficient to code overturn if damage or injury is produced.

02 - Fire/Explosion

03 - Immersion

04 - Gas Inhalation

This element includes injury or death from carbon monoxide fumes leaking from a motor vehicle in transport.

05 - Fell/Jumped from Vehicle

The element is used when falling or jumping (not suicide) from the vehicle is the first event causing damage or injury. For example, a passenger of a motor vehicle in transport leans against the car door, it opens and the passenger falls out and is injured by the fall.

06 - Injured in Vehicle

Use where an occupant is injured during an unstabilized situation without a collision. Examples: a pickup truck stops short and its load crashes through the passenger compartment, injuring or killing the driver, or a part of the engine comes loose and bounces back into its own vehicle.

07 - Other Non-Collision

As an example, driving off a cliff where damage is not the result of an overturn or collision with an object.

2004 and later

08 - Pedestrian

09 - Pedalcycle

10 - Railway Train

11 - Animal

This element is used for collisions with animals (domesticated or wild) that are not themselves being used as transportation or to draw a wagon, cart or other transport device. See element 49 for ridden animals and animals drawing transport devices. See Driver Level-Related Factor. - 83 – Live Animal in Road to determine if it applies.

12 - Motor Vehicle in Transport on Same Roadway

Use this element when one motor vehicle collides with another motor vehicle on an undivided highway or the same side of a divided highway.

13 - Motor Vehicle in Transport on Other Roadway

This element differs from Element 12 in that it applies to events where a vehicle leaves one roadway and enters a different roadway, having a collision with a motor vehicle in transport in a different roadway. Example: one vehicle travels across the median of a divided highway, enters oncoming traffic, and is struck; or, when a vehicle traveling on an overpass, leaves the trafficway and strikes or is stuck by vehicle traveling on a trafficway below.

Element 13 should not be used in an "at intersection crash" (where the First Harmful Event occurs in the intersection).

14 - Parked Motor Vehicle (not In Transport)

This element refers to the collision of a motor vehicle in transport with a motor vehicle not in transport. Parked motor vehicle includes vehicles parked outside the roadway and those parked in the roadway in lanes not designed for travel at the time of crash. (Do not include Vehicle/Driver Level information for the parked vehicle. Do include Person Level information if there were occupants in the vehicle.). Occupants of parked motor vehicles are coded Non-motorists.

15 - Non-Motorist on Personal Conveyance

A personal conveyance is (1) a human-powered, non-motorized device not propelled by pedaling, (2) such devices even when motorized. Includes rideable toys (roller skates, inline skates, skateboards, skates, baby carriages, scooters, toy wagons), motorized rideable toys (motorized skateboard, motorized scooter, motorized toy car), devices for personal mobility assistance (Segway-style devices, motorized and non-motorized wheelchairs, handicapped scooters).

Exclusions: Golf carts, low-speed vehicles (LSV), go-carts, mini-bikes are excluded because they are motor vehicles (see Collision with Motor Vehicle Elements.)

16 - Thrown or Falling Object

This element is a non-collision event and, unless there is another collision during the crash, IMPACT POINTS for the vehicle involved must be coded 00 Examples: falling tree/rock, dropping/throwing something off bridge, throwing a snowball. However, it does not have to come from above. Excludes cataclysms.

17 - Boulder

This element is a rock of sufficient mass that when struck by a motor vehicle moves very little and remains basically intact. It may be considered as a fixed object.

18 - Other Object (not fixed)

This element is used for fallen trees, already lying in roadway; construction cones or barrels on road *(temporary)*.

See Element 45- Working Construction, Maintenance or Utility Vehicles for transport devices used as equipment (i.e., cherry picker at work, paint striper at work, etc.).

2004 and later

19 - Building

20 - Impact Attenuator/Crash Cushion

This element is used if a device for controlling the absorption of energy is released during vehicle collision ("crash cushions"). Its most common application involves the protection of fixed roadside objects such as bridge piers, elevated gores at exit ramps, etc. Examples include barrels filled with water or sand, and plastic collapsible structures.

21 - Bridge Pier or Abutment

This element refers to support structures most likely to be struck by vehicles passing under bridges (see element 43-Other Fixed Object for vehicles striking the bottom of a bridge while traveling on a trafficway underneath it). If the vehicle first strikes a concrete barrier protecting a bridge pier or abutment, use element 25-Concrete Traffic Barrier.

Bridge Pier – a square or round column of stone, concrete, brick, steel or wood for supporting a bridge between abutments.

Bridge Abutment – wall supporting the ends of a bridge generally retaining or supporting the embankment under bridge ends and composed of stone, concrete, brick, or wood. *(Includes wing-walls.)*

22 - Bridge Parapet End

This element is used for components of the upper portion of bridges. The end of a low wall which runs along the outer most edge of the roadway or sidewalk on the bridge and usually composed of brick, stone, or concrete. The term "balustrade" is often used synonymously with "parapet".

23 - Bridge Rail

This element is for components of the upper portion of bridges. A wooden, brick, stone, concrete, or metal fence-like wall which runs along the outermost edge of the roadway or sidewalk on the bridge or a rail constructed along the top of a parapet.

- d) A bridge does not need to support another roadway. It may be an overpass for a train or even for a viaduct (water conduit).
- e) See bridge components diagram for bridge elements 21, 22 and 23.
- f) Barriers as in elements 24, 25 and 26 refer to a physical structure such as a guardrail, a concrete safety barrier or a rock wall that has the primary function of preventing cross-median travel by deflecting and redirecting vehicles along the roadway on which they were traveling. Therefore, trees, curbing, rumble strips, and drain depressions are not barriers.

Element 50 (*Bridge Overhead Structure*) is used when striking the bottom of a bridge while traveling on a trafficway underneath it.

24 - Guardrail Face

This element represents a low barrier running along the edge of a road shoulder either on the right or the left and which has the primary longitudinal structure composed of metal (plates, cable, mesh, box beam, etc.)

A guardrail is differentiated from element 25-Concrete Traffic Barrier by the material making up the greatest part of the longitudinal portion of the structure. In the case of guardrails, these are metal whereas in concrete barriers these are concrete (including concrete rails). Guardrails that serve as bridge rails should be coded 23 - Bridge Rail.

25 - Concrete Traffic Barrier

Refers to the longitudinal traffic barriers constructed of concrete and located on the outside of the road surface, in a median, or in gore areas. This includes all temporary concrete barriers regardless of location (i.e., temporary Jersey barrier on a bridge being used to control traffic during bridge repair/construction). Concrete walls (vertical side surfaces) do not apply here; see element 39-Wall. When a vehicle is traveling under a bridge and strikes a concrete barrier used to protect the bridge pier or abutment use element 25.

2004 and later

26 - Other Traffic Barrier

This element is used for all other longitudinal barriers such as wood or rock and unknown barrier composition types.

27 - Highway/Traffic Sign Post

This element is used when the post supporting a traffic sign, or the sign itself, is hit by a motor vehicle in transport. Includes mile markers. (See element 46 for traffic signal supports.)

28 - Overhead Sign Support/Sign

This element is used when the sign supported is above the highway. The difference between elements 27 and 28 is the location of the sign (overhead or the side of the road).

29 - Luminary/Light Support

This element refers to supports for highway lighting systems, not including other private lighting systems (e.g., parking lot lights). Support does not include other fixed objects to which lighting is affixed (e.g., telephone poles).

30 - Utility Pole

Electrical, telephone, cable and other utility pole supports.

31 - Other Post, Other Pole, or Other Support

This element is used for posts other than highway signs. (e.g., reflectors on poles along side of roadway, parking meters, flag poles, etc.). (For mailbox posts, use element 53 – Mail Box (since 2004))

32 - Culvert

This element is any structure entirely under the roadway (*driveway or entranceway*) and less than 20 feet in span measured along the center line of the roadway.

33 - Curb

This element is a concrete or asphalt structure up to 12 inches in height, which borders the roadway. It provides drainage control and pavement edge delineation. The face of the curb may be sloped or vertical. Be careful that the PAR provides some indication that damage has occurred when a vehicle strikes a curb.

- 34 Ditch
- 35 Embankment Earth
- 36 Embankment Rock, Stone, or Concrete
- 37 Embankment Material Type Unknown

Element 35-37 (Embankments) are raised structures to hold back water, to carry a roadway, or the result of excavation or washout (including erosion) that may be faced with earth (element 35) or rock (sometimes called a berm), stone or concrete (element 36). An embankment can usually be differentiated from a wall by its incline, whereas a wall is usually vertical. However, there are exceptions; such as a retaining wall which may be inclined or a vertical embankment caused by a natural event such as a washout.

In crashes involving a field approach or crossing, if in doubt about when to use elements 32, 34 (*Culvert/Ditch*) or elements 35-37 (*Embankment*) use these criteria:

- g) Use element 32, 34 if the driver would not have been able to recover from the ditch even if there had been no field approach (*crossing*).
- h) Use element 35, 36, 37 if the driver would have been able to recover from the ditch, but struck the field approach *(crossing)* prior to doing so.
- i) Use element 35, 36, 37 if it is not known whether or not the driver would have been able to recover from the ditch and a field approach *(crossing)* is involved.

2004 and later

38 - Fence

This element includes the fence posts. A fence can be made of wood, chain link, stone, etc. (not shrub hedges serving as containment for property).

39 - Wall

This element is a primarily vertical (\pm 15 degrees from vertical) structure composed of concrete, metal, timber, or stone which is not part of a building or a fence but typically is used for retaining earth, abating noise, and separating areas but not for containment as in the primary function of a fence. Also not included as walls are wing-walls, which are attached to ends of bridge abutments and extend back at an angle from the roadway. Wing-walls should be coded as element 21.

40 - Fire Hydrant

41 - Shrubbery

42 - Tree (Standing Tree Only)

This element is used when a vehicle strikes a standing tree. If a vehicle strikes a tree lying in the roadway, use element 18 – Other Object (Not Fixed). If a tree falls on a vehicle as it is passing by, use element 16 – Thrown or Falling Object.

43 - Other Fixed Object

This is used when the object is fixed *(considered a permanent structure)* and is not described by any of the other fixed object elements. Includes utility wires and guy wires attached to utility poles.

44 - Pavement Surface Irregularity

Potholes, grooves, and grates are examples.

45 - Working Construction, Maintenance, or Utility Vehicles

This element is used when the motor vehicle in transport strikes a construction, maintenance, or utility vehicle, which is working and not "in transport." Examples: cherry picker working on the telephone lines, a paint striper vehicle painting lines on the road, a tractor mowing grass on trafficway, a county/state snow plowing snow, a highway dump truck dumping asphalt for a new travel lane, etc.

<u>Note</u>: Before 2004, this element was called "Transport Device Used as Equipment." It included other working activities in addition to construction, maintenance, and utility work on trafficways. From 2004 forward, element 45 excludes working activities other than highway construction, maintenance or utility vehicles (e.g., garage truck picking up trash, mail/delivery trucks while making deliveries, personal vehicles plowing snow, police vehicles at a construction work site, etc.). Use Related Factors Vehicle Level element 42-Other Working Vehicle (Not Construction, Maintenance, Utility, Police, Fire, or EMS Vehicle) to identify these vehicles.

A question may arise when a police, fire, or emergency medical vehicle is struck on the roadway while at the scene of a crash, at a traffic stop, as traffic control, or at a construction/maintenance site. The question becomes, "Has its function changed from being a motor vehicle in transport to a working vehicle?" The answer is "No." These situations are treated as motor vehicles in transport striking another motor vehicle in transport (elements 12 or 13 are used.) Use Related Factors – Vehicle Level element 41 – Police, Fire, or EMS Vehicle Working at the Scene of an Emergency or Performing Other Traffic Control Activities to identify that this vehicle was struck while performing these work activities.

Taxis/limousines and commercial buses are always considered to be "in transport" because their primary work function is to transport persons from one place to another. (See elements 12, 13, or 14).

46 - Traffic Signal Support/Signal

2004 and later

47 - Vehicle Occupant Struck or Run Over by Own Vehicle (since 1997)

Use this element when an occupant falls or comes out of a vehicle and is struck or run over by that vehicle. This does not apply to occupants ejected during overturns.

48 - Collision With Snow Bank

Used when snow fall and/or road plowing creates essentially fixed barriers of snow/ice which are not snow-covered earth or rock embankments.

49 - Ridden Animal or Animal-Drawn Conveyance

This element is used for collisions with animals being used as transportation. This includes ridden animals and animals (or teams of animals) drawing a transport device (e.g., a horse drawing a sleigh, a team of horses drawing a stage coach, etc.).

50 - Bridge Overhead Structure

This element is used when a vehicle strikes the bottom of a bridge while traveling on a trafficway underneath the bridge.

51 - Jackknife

This element applies to a condition that occurs to an articulated vehicle, (any vehicle with a trailing unit(s) connected by a hitch, e.g., truck tractor or single-unit truck with one or more trailers, articulated bus, car pulling a boat on a trailer, etc.) while in motion. The condition reflects a loss of control of the vehicle by the driver in which the trailer(s) yaws from its normal straight-line path behind the power unit.

52 - Guardrail End

This element is coded if a vehicle strikes the end of a guardrail. Guardrails can have a separate flat or rounded piece of metal attached to the end of an expanse of guardrail face.

53 - Mail Box

54 - Motor Vehicle Struck by Falling/Shifting Cargo or Anything Set in Motion by Another Motor Vehicle in Transport

- 55 Other Not in-Transport Motor Vehicle (2005 07)
- 55 Motor Vehicle in Motion Ouside the Trafficway (since 2008)
- 57 Cable Barrier (since 2008)

60 - Cargo/Equipment Loss or Shift

This element should not be used for the vehicle setting the object in motion in a collision crash. Element 60 is only used as a first harmful event for non-collision crashes.

61 - Equipment Failure (blown tire, brake failure, etc.)

62 - Separation of Units

This element is used when a trailing unit separates from its power unit or another trailing unit(s). This applies to truck tractors with trailers, a single-unit truck with a trailer, and other vehicles pulling trailers (e.g., car pulling a boat or motorhome).

63 - Ran Off Road - Right

64 - Ran Off Road - Left

These elements 63 and 64 are used if a driver loses control of vehicle and runs off road. Identification of running off road can be determined from diagram. These elements can be used anytime in the event sequence before or after any harmful events.

65 - Cross Median/Centerline

This element is used when a vehicle completely crosses the median and enters the shoulder or travel lanes on the opposite side of a divided highway. It also includes crossing over the enter line of a two-way, undivided highway.

2004 and later

66 - Downhill Runaway

67 - Vehicle Went Airborne

Officer must indicate by narrative or diagram that the vehicle left the ground (excludes simple rollover) because vehicle drove off cliff, propelled into air after striking another vehicle or traversing a berm. Officer states, "launched, vaulted or went airborne." Driving off bridge and landing on road or vehicle below.

99 - Unknown

1982 to 2003

Variables = HARM EV and M HARM

Element = 01 - Overturn/Rollover

This element is used if a vehicle rotates 90 degrees or more, side-to-side or end-to-end, producing the first damage or injury. For motorcycles, laying the motorcycle down on its side is sufficient to code overturn if damage or injury is produced.

02 - Fire/Explosion

03 - Immersion

04 - Gas Inhalation

This element includes injury or death from carbon monoxide fumes leaking from a motor vehicle in transport.

05 - Fell from Vehicle (Other Than Cargo/Equipment Loss or Shift)

The element is used when falling or jumping (not suicide) from the vehicle is the first event causing damage or injury. For example, a passenger of a motor vehicle in transport leans against the car door, it opens, and the passenger falls out, and is injured by the fall.

06 - Injured in Vehicle (Other Than Cargo/Equipment Loss or Shift)

Use where an occupant is injured during an un-stabilized situation without a collision, Examples: a pickup truck stops short and its load crashes through passenger compartment, injuring or killing the driver, or a part of the engine comes loose and bounces back into its own vehicle.

07 - Other Non-Collision

As an example, driving off a cliff where damage is not the result of an overturn or collision with an object

08 - Pedestrian

09 - Pedalcycle

10 - Railway Train

11 - Animal

This element is used for collisions with animals (domesticated or wild) that are not themselves being used as transportation or to draw a wagon, cart or other transport device. See element 49 for ridden animals and animals drawing transport devices. See Driver Level-Related Factor. - 83 – Live Animal in Road to determine if it applies.

12 - Motor Vehicle in Transport on Same Roadway

Use this element when one motor vehicle collides with another motor vehicle on an undivided highway or the same side of a divided highway.

1982 to 2003

13 - Motor Vehicle in Transport on Other Roadway

This element differs from element 12 in that it applies to events where a vehicle leaves one roadway and enters a different roadway, having a collision with a motor vehicle in transport in a different roadway. Example: One vehicle travels across the median of a divided highway, enters oncoming traffic and is struck; or, when a vehicle traveling on an overpass, leaves the trafficway and strikes or is stuck by a vehicle traveling on a trafficway below.

Element 13 should not be used in an "at intersection crash" (where the First Harmful Event occurs in the intersection).

14 - Parked Motor Vehicle (Not in Transport)

This element refers to the collision of a motor vehicle in transport with a motor vehicle not in transport. Parked motor vehicles include vehicles parked outside the roadway and those parked in the roadway in lanes not designed for travel at the time of crash. (Do not include Vehicle/Driver Level information for the parked vehicle. Do include Person Level information if there were occupants in the vehicle.) Occupants of parked motor vehicles are coded "Non-Motorists."

15 - Other Type Non-Motorist

Wheelchair occupants, skateboarders, human-propelled sled riders, as an example.

16 - Thrown or Falling Object

This element is a non-collision event and, unless there is another collision during the crash, IMPACT POINTS for the vehicle involved must be coded "00" Examples: Falling tree/rock, dropping/throwing something off bridge, throwing a snowball. However, it does not have to come from above. Excludes Cataclysms

17 - Boulder

This element is a rock of sufficient mass that when struck by a motor vehicle moves very little and remains basically intact. It may be considered as a fixed object.

18 - Other Object (not fixed)

This element e.g., fallen tree, already laying in roadway; construction cones or barrels on road *(temporary)*.

See element 45- Working Construction, Maintenance or Utility Vehicles for transport devices used as equipment (i.e., cherry picker at work, paint striper at work, etc.).

19 - Building

20 - Impact Attenuator/Crash Cushion

This element is used if a device for controlling the absorption of energy is released during vehicle collision ("crash cushions"). Its most common application involves the protection of fixed roadside objects such as bridge piers, elevated gores at exit ramps, etc. Examples include barrels filled with water or sand, and plastic collapsible structures.

21 - Bridge Pier or Abutment

This element refers to support structures most likely to be struck by vehicles passing under bridges (see element 43-Other Fixed Object for vehicles striking the bottom of a bridge while traveling on a trafficway underneath it). If the vehicle first strikes a concrete barrier protecting a bridge pier or abutment, use element 25-Concrete Traffic Barrier.

Bridge Pier – a square or round column of stone, concrete, brick, steel, or wood for supporting a bridge between abutments

Bridge Abutment – wall supporting the ends of a bridge generally retaining or supporting the embankment under bridge ends and composed of stone, concrete, brick, or wood, (*Includes wing-walls.*)

1982 to 2003

22 - Bridge Parapet End

This element is used for components of the upper portion of bridges. The end of a low wall which runs along the outer most edge of the roadway or sidewalk on the bridge and usually composed of brick, stone, or concrete. The term "balustrade" is often used synonymously with "parapet."

23 - Bridge Rail

This element is for components of the upper portion of bridges. A wooden, brick, stone, concrete, or metal fence-like wall which runs along the outermost edge of the roadway or sidewalk on the bridge or a rail constructed along the top of a parapet.

- d) A Bridge does not need to support another roadway. It may be an overpass for a train or even for a viaduct (water conduit).
- e) See bridge components diagram for bridge elements 21, 22 and 23.
- f) Barriers as in elements 24, 25 and 26 refer to a physical structure such as a guardrail, a concrete safety barrier or a rock wall that has the primary function of preventing cross-median travel by deflecting and redirecting vehicles along the roadway on which they were traveling. Therefore, trees, curbing, rumble strips, and drain depressions are not barriers.

Element 50 (Bridge Overhead Structure) is used when striking the bottom of a bridge while traveling on a trafficway underneath it.

24 - Guardrail Face

This element represents a low barrier running along the edge of a road shoulder either on the right or the left and which has the primary longitudinal structure composed of metal (plates, cable, mesh, box beam, etc.).

A guardrail is differentiated from element 25-Concrete Traffic Barrier by the material making up the greatest part of the longitudinal portion of the structure. In the case of guardrails, this is metal whereas in concrete barriers this is concrete (including concrete rails).

Guardrails, which serve as bridge rails, should be coded 23 – Bridge Rail.

25 - Concrete Traffic Barrier

Refers to the longitudinal traffic barriers constructed of concrete and located on the outside of the road surface, in a median, or in gore areas. This includes all temporary concrete barriers regardless of location (i.e., temporary Jersey barrier on a bridge being used to control traffic during bridge repair/construction). Concrete walls (vertical side surfaces) do not apply here; see element 39-Wall. When a vehicle is traveling under a bridge and strikes a concrete barrier used to protect the bridge pier or abutment, use element 25.

26 - Other Traffic Barrier

This element is used for all other longitudinal barriers such as wood or rock and unknown barrier composition types.

27 - Highway/Traffic Sign Post

This element is used when the post supporting a traffic sign, or the sign itself, is hit by a motor vehicle in transport, includes mile markers. (See Element 46 for traffic signal supports.)

28 - Overhead Sign Support/Sign

This element is used when the sign supported is above the highway. The difference between elements 27 and 28 is the location of the sign (overhead or the side of the road).

29 - Luminary/Light Support

This element refers to supports for highway lighting systems, not including other private lighting systems (e.g., parking lot lights). Support does not include other fixed objects to which lighting is affixed (e.g., telephone poles).

1982 to 2003

30 - Utility Pole

Electrical, telephone, cable and other utility pole supports.

31 - Other Post, Other Pole, or Other Support

This element is used for posts other than highway signs (e.g., reflectors on poles along side of roadway, parking meters, flag poles, etc.). (For mailbox posts, use element 53 – Mail Box (since 2004).)

32 - Culvert

This element is any structure entirely under the roadway (*driveway or entranceway*) and less than 20 feet in span measured along the centerline of the roadway.

33 - Curb

This element is a concrete or asphalt structure up to 12 inches in height, which borders the roadway. It provides drainage control and pavement edge delineation. The face of the curb may be sloped or vertical. Be careful that the PAR provides some indication that damage has occurred when a vehicle strikes a curb.

34 - Ditch

- 35 Embankment Earth
- 36 Embankment Rock, Stone, or Concrete
- 37 Embankment Material Type Unknown

Element 35-37 (Embankments are raised structures to hold back water, to carry a roadway, or the result of excavation or washout (including erosion) that may be faced with earth (element 35) or rock (sometimes called a berm), stone or concrete (element 36). An embankment can usually be differentiated from a wall by its incline, whereas a wall is usually vertical. However, there are exceptions; such as a retaining wall which may be inclined or a vertical embankment caused by a natural event such as a washout.

In crashes involving a field approach or crossing, if in doubt about when to use elements 32, 34 (*Culvert/Ditch*) or elements 35-37 (*Embankment*) then use these criteria:

- j) Use element 32, 34 if the driver would not have been able to recover from the ditch even if there had been no field approach *(crossing)*.
- k) Use element 35, 36, 37 if the driver would have been able to recover from the ditch, but struck the field approach *(crossing)* prior to doing so.
- l) Use element 35, 36, 37 if it is not known whether the driver would have been able to recover from the ditch and a field approach *(crossing)* is involved.

38 - Fence

This element includes the fence posts. A fence can be made of wood, chain link, stone, etc. (not shrub hedges serving as containment for property).

39 - Wall

This element is a primarily vertical (\pm 15 degrees from vertical) structure composed of concrete, metal, timber, or stone which is not part of a building or a fence but typically is used for retaining earth, abating noise, and separating areas but not for containment as in the primary function of a fence, also not included as walls are wing-walls, which are attached to ends of bridge abutments and extend back at an angle from the roadway. Wing-walls should be coded as element 21.

40 - Fire Hydrant

41 - Shrubbery

1982 to 2003

42 - Tree (Standing Tree Only)

This element is used when a vehicle strikes a standing tree. If a vehicle strikes a tree lying in the roadway, use element 18 – Other Object (Not Fixed). If a tree falls on a vehicle as it is passing by, use element 16 – Thrown or Falling Object.

43 - Other Fixed Object

This is used when the object is fixed *(considered a permanent structure)* and is not described by any of the other fixed object elements, includes utility wires and guy wires attached to utility poles.

44 - Pavement Surface Irregularity (1993 only)

Potholes, grooves, and grates, are examples.

45 - Transport Device Used as Equipment (1993 – 03)

This element includes a cherry picker at work, a paint striper vehicle striping road, tractor mowing grass on trafficway, snow plowing snow, etc.

45 - Working Construction, Maintenance or Utility Vehicles (since 2004)

This element is used when the motor vehicle in transport strikes a construction, maintenance or utility vehicle, which is working and not "in transport." Examples: cherry picker working on the telephone lines, a paint striper vehicle painting lines on the road, a tractor mowing grass on trafficway, a county/state snow plow plowing snow, a highway dump truck dumping asphalt for a new travel lane, etc.

Note: Before 2004, this element was called "Transport Device Used as Equipment." It included other working activities in addition to construction, maintenance and utility work on trafficways. From 2004 forward, element 45 excludes working activities other than highway construction, maintenance or utility vehicles (e.g., garage truck picking up trash, mail/delivery trucks while making deliveries, personal vehicles plowing snow, police vehicles at a construction work site, etc.).

Use Related Factors Vehicle Level element 42-Other Working Vehicle (Not Construction, Maintenance, Utility, Police, Fire, or EMS Vehicle) to identify these vehicles.

If a police, fire, or emergency medical vehicle is struck on the roadway while at the scene of an crash, at a traffic stop, as traffic control, or at a construction/maintenance site the question becomes, "Has its function changed from being a motor vehicle in transport to a working vehicle?" The answer is "No." These situations are treated as motor vehicles in transport striking another motor vehicle in transport (elements 12 or 13 are used.) Use Related Factors – Vehicle Level element 41 – Police, Fire, or EMS Vehicle Working at the Scene of an Emergency or Performing Other Traffic Control Activities to identify that this vehicle was stuck while performing these work activities.

Taxis/limousines and commercial buses, etc, are always considered to be "in transport" because their primary work function is to transport persons from one place to another. (See elements 12, 13, or 14).

46 - Traffic Signal Support/Signal

47 - Vehicle Occupant Struck or Run Over by Own Vehicle (since 1997)

Use this element when an occupant falls or comes out of a vehicle and is struck or run over by that vehicle. This does not apply to occupants ejected during overturns.

48 - Collision With Snow Bank (since 1997)

Used when snow fall and/or road plowing creates essentially fixed barriers of snow/ice which are not snow-covered earth or rock embankments.

49 - Ridden Animal or Animal-Drawn Conveyance (since 1998)

This element is used for collisions with animals being used as transportation. This includes ridden animals and animals (or teams of animals) drawing a transport device (e.g., a horse drawing a sleigh, a team of horses drawing a stage coach, etc.).

1982 to 2003

50 - Bridge Overhead Structure

This element is used when a vehicle strikes the bottom of a bridge while traveling on a trafficway underneath the bridge.

51 - Jackknife (causing injury or damage) (since 2004)

This element applies to a condition that occurs to an articulated vehicle (any vehicle with one or more trailing units connected by a hitch, e.g., truck tractor or single-unit truck with one or more trailers, an articulated bus, a car pulling a boat on a trailer, etc.) while in motion. The condition reflects a loss of control of the vehicle by the driver in which the trailer yaws from its normal straight-line path behind the power unit.

52 - Guardrail End (since 2004)

This element is coded if a vehicle strikes the end of a guardrail. Guardrails can have a separate flat or rounded piece of metal attached to the end of an expanse of guardrail face.

53 - Mail Box (since 2004)

54 - Motor Vehicle Struck by Falling/Shifting Cargo or Anything Set in Motion by Another Motor Vehicle In Transport (since 2004)

60 - Cargo/Equipment Loss or Shift (causing injury or damage, since 2004)

This element should not be used for the vehicle setting the object in motion in a collision crash. Element "60" is only used as a first harmful event for non-collision crashes.

99 - Unknown

This is used when it is not known what the First Harmful Event was. For example, if a series of harmful events occurred, and it's unclear which one was first.

If either first harmful event, HARM_EV, or most harmful event, M_HARM, is used, it is often a good idea to construct a two-way table of harmful events by State and check for consistency. For example, in the 1989 FARS data in the cases where a vehicle fire was identified, that is FIRE_EXP =1, Virginia coded M_HARM as 02 Fire/Explosion for all cases.

In the same year for the crashes where a vehicle fire was identified, that is FIRE_EXP =1, Connecticut, Delaware, Idaho, Kansas, Mississippi, New Hampshire, Oklahoma, Rhode Island, South Dakota, and Wyoming never coded M_HARM as 02 Fire/Explosion. That is, different states code harmful events differently.

1975 to 1981

Variable = HARM_EV

and M_HARM (since 1979)

Element = 01 - Overturn

02 - Fire/Explosion

03 - Immersion

04 - Gas Inhalation

05 - Fell from Vehicle

06 - Injured in Vehicle

07 - Other Non-Collision

08 - Pedestrian

09 - Pedalcycle

10 - Railway Train

11 - Animal

12 - Motor Vehicle in Transport

13 - Motor Vehicle in Transport in Other Roadway

14 - Parked Motor Vehicle

15 - Other Type Non-Motorist

16 - Other Object

17 - Bridge or Overpass (1975 – 78 only)

18 - Building

19 - Culvert

20 - Curb or Wall

21 - Divider

22 - Embankment

23 - Fence

24 - Guard Rail

25 - Light Support

26 - Sign Post

27 - Tree/Shrubbery

28 - Utility Pole

29 - Other Pole/Support

30 - Impact Attenuator

31 - Other Fixed Object

32 - Bridge or Overpass [Passing Under] (1979 – 81 only)

33 - Bridge or Overpass [Passing Over] (1979 – 81 only)

99 - Unknown

Hazardous Material Involvement/Placard

2007 and later

The variable HAZ_CARG is no longer in FARS. It has been replaced with the following five variables HAZ_INV, HAZ_PLAC, HAZ_ID, HAZ_CNO, and HAZ_REL.

Variable = HAZ_INV (1- Digit Hazardous Material Involvement)

Element = Blank

1 - No

2 - Yes

Variable = HAZ_PLAC (1 - Digit Placard)

Element = Blank

0 - Not Applicable

1 - No

2 - Yes

8 - Not Reported

Variable = HAZ_ID (4 - Digit Hazardous Material Identification Number)

Element = Blanks

0000 - Not Applicable

Actual 4-digit number

8888 - Not Reported

Variable = HAZ_CNO (1 - Digit Hazardous Material Class Number, 2007 only)

Element = Blank

0 - Not Applicable

1 – 7 or 9 - Actual 1-digit number

8 - Not Reported

Variable = HAZ_CNO (2 - Digit Hazardous Material Class Number, since 2008)

Element = Blank

00 - Not Applicable

01 – 09 - Actual 1-digit number (with leading zero)

88 - Not Reported

Variable = HAZ_REL (1- Digit Release of Hazardous Material from the Cargo Compartment)

Element = Blank

0 - Not Applicable

1 - No

2 - Yes

8 - Not Reported

Hazardous Material Involvement (Continued)

1991 to 2006

Variable = HAZ_CARG

Element = Blank

0 - No

1 - Yes, Placarded

2 - Yes, Not Placarded

3 - Yes, Unknown if Placarded

9 - Unknown

1982 to 1990

Variable = HAZ CARG

Element = 0 - No

1 - Yes

9 - Unknown

Hit-and-Run

This is repeated in the Accident file for 1975 to 2008.

Note: This element has been removed from the Accident file since 2009.

2009 and later

Variable = HIT RUN

This element refers to cases where a vehicle in the crash does not stop to render aid (this includes drivers who flee the scene on foot).

Element =

0 - No

No hit-and-run occurred.

1 - Yes

The hit-and-run occurred.

9 - Unknown

1982 to 2008

Variable = HIT RUN

Element =

0 - No Hit-and-Run

If there is no reason to believe a hit-and-run occurred. Use this element in cases where the hit-and-run driver was not one of the major involved parties in the crash. For example, in a five-car crash, the fifth car barely hit the fourth vehicle and caused little or no damage to either vehicle, and left the scene. If this was the only vehicle of the five that left the scene, then no hit-and-run occurred.

1 - Hit Motor Vehicle in Transport

The hit-and-run vehicle hit a motor vehicle in transport.

2 - Hit Pedestrian or Non-Motorist

The hit-and-run vehicle hit a pedestrian or a non-motorist.

3 - Hit Parked Vehicle, (Working Vehicle-since 2004) or Object

The hit-and-run vehicle hit a parked motor vehicle, regardless of whether it contained occupants. This also applies to vehicles that hit objects other than Motor Vehicles in Transport, including working vehicles.

4 - Occupant Is Struck by or Fell From Own Hit-and-Run Vehicle (2002 only)

If a driver is cited for leaving the scene when an occupant of his/her vehicle falls from or is struck by that vehicle.

4 - Driver Leaves Scene after Non-Collision Event (since 2004)

If police states the driver left the scene when an occupant of his/her vehicle was injured in a non-collision crash. For example, overturning, fire, person fell out of the vehicle or was struck by his/her own vehicle.

5 - Driver/Occupant Leaves Scene after a Non-Collision Event (2003 only)

If police states that the driver left the scene when an occupant of his/her vehicle was injured in a non-collision crash. For example, overturning, fire, person fell out of the vehicle or was struck by his/her own vehicle.

- 5 Other Involved Person, not a driver, left Scene (2005 06)
- 5 Hit-and-Run, Other Involved Person Left Scene (since 2007) (Continued on Next Page)

Hit-and-Run (Continued)

1977 to 1981

Variable = HIT_RUN

Element = 0 - No Hit-and-Run

1 - Hit Motor Vehicle

2 - Hit Non-Motorist

3 - Left Scene

1975 to 1976

Variable = HIT RUN

Element = 0 - Not Applicable

1 - With Motor Vehicle

2 - With Non-Occupant

Note: From 1975 to 1981 if no information was known about the Hit-and-Run vehicle and/or driver, the vehicle form and/or driver form were not filled out and were not counted as unknown. Starting in 1982 both a vehicle and a driver form were filled out and the data were identified as unknown. This is why, for example, there were approximately only 20 to 40 drivers with unknown sex listed in the FARS data set from 1975 to 1981 and 700 to 1,000 drivers with unknown sex from 1982 on.

Impact

1994 and later

```
Variables = IMPACT1 Initial (or first) impact point
IMPACT2 Principal impact point

Element = Blanks

00 - Non-Collision

01 - 12 - Clock Points (See coding manual)

13 - Top

14 - Undercarriage

18 - This Vehicle Set Something in Motion Causing Injury or Damage
```

A vehicle that **propels part of its load or** has set something in motion striking another vehicle, person, or property and causing injury or damage may not have a normal impact point: **only the load has made contact with the person or other property**. However, a **value** must be coded. **Use Impact Point element 18 for these set-in-motion conditions.**

(Not a Clock Point, since 2004)

Note: The striking vehicle, not the vehicle struck, determines the underride/override condition. After the crash, in the case of an override or underride one vehicle is over the other. If the striking vehicle is over the other, then the crash is an override. If the striking vehicle is under the other, the crash is an underride. See Vehicle Role variable = IMPACTS.

See the note on the page about using and interpreting the variable UNDERIDE.

1975 to 1993

```
Variables = IMPACT1 Initial (or first) impact point
           IMPACT2 Principal impact point
Element = 00
                    - Non-Collision
          01 - 12
                    - Clock points (See coding manual)
          13
                    - Top
                    - Undercarriage
          14
                    - Underride (1980 – 93 only)
          15
                    - Override (1982 – 93 only)
          16
          99
                    - Unknown
```

Note the striking vehicle, not the vehicle struck, determines the underride/override condition. From 1975 to 1993 both the initial and principal impacts were counted. In the event and only in the event, that the initial or principal impact point was an underride/override were the variable IMPACT1 or IMPACT2 flagged/counted as such. However, all other underrides/overrides were not counted, nor should they have been counted. IMPACTS WERE COUNTED, NOT UNDERRIDES! Therefore, the variable UNDERIDE was added to the FARS system in 1994.

The variable UNDERIDE, like all FARS variables, is dependent on the data contained in police crash reports. The NASS/CDS system is based on the efforts of professional crash investigators performing detailed analysis of approximately 5,000 crashes a year. An analysis of the 1994-1996 FARS and NASS/CDS data systems and the 1997 Trucks in Fatal Accident file revealed that underrides and overrides are generally not identified on the police crash reports.

1994 and later

Variable = UNDERIDE

Element = 0 - No Underride or Override

WITH MOTOR VEHICLE IN TRANSPORT

- 1 Underride (Compartment Intrusion)
- 2 Underride (No Compartment Intrusion)
- 3 Underride (Compartment Intrusion Unknown)

WITH OTHER VEHICLE

- 4 Underride (Compartment Intrusion)
- 5 Underride (No Compartment Intrusion)
- 6 Underride (Compartment Intrusion Unknown)
- 7 Override, Motor Vehicle in Transport

This element is used when a motor vehicle overrides another motor vehicle in transport.

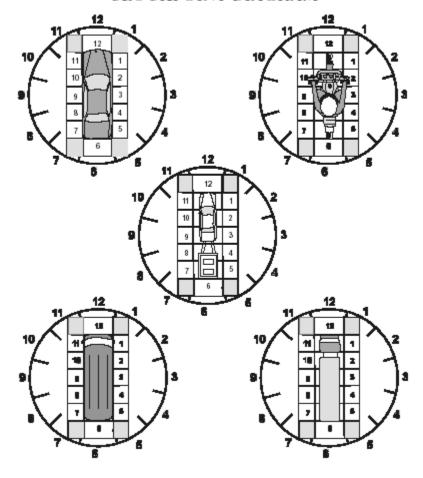
8 - Override, Other Vehicle

This element is used when a motor vehicle overrides a parked motor vehicle or a transport device in use as equipment.

9 - Unknown if Underride or Override

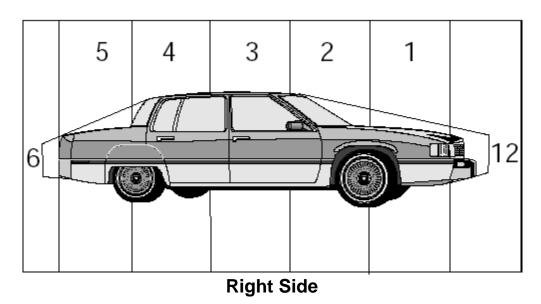
Data Year and Elemer		nd Element
Classification	1975-1993 (IMPACT1) OR (IMPACT2)	1994 and later (IMPACT1) OR (IMPACT2)
Non-Collision	00	00
Front	01, 11-12	01, 11-12
Right Side/Side	02-04	02-04
Left Side/Side	08-10	08-10
Rear	05-07	05-07
Other	13-16	13-14
Unknown	99	99

CLOCKPOINT DIAGRAM



(Continued on Next Page)

IMPACT POINTS




11 10 9 8 7 12 6

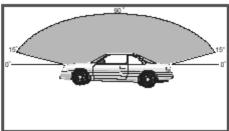
Source: FARS Coding Manual

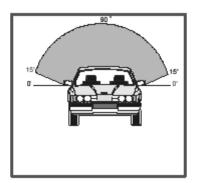
(Continued on Next Page)

Left Side

Element 13 Examples







Jackknife

The JACK KNIFE field applies to a condition which occurs to a "semi" truck (i.e., cab and one or more trailers) while in motion. The condition reflects a loss of control of the truck by the driver in which there trailer yaws more than 15 degrees from its normal straight line path behind the cab. If the final resting configuration of the vehicle is in the jack knife position, it does not necessarily mean that the vehicle has jackknifed (such as, a crash occurring while the vehicle is backing up or parking).

2009 and later

Variable = J_KNIFE

Element = Blank

- 0 Not an Articulated Vehicle
- 1 No
- 2 Yes, First Event
- 3 Yes, Subsequent Event

1982 to 2008

Variable = J_KNIFE

Element = Blank

- 0 Not an Articulated Vehicle
- 1 No
- 2 First Event
- 3 Subsequent Event

1980 to 1981

Variable = J KNIFE

Element = 0 - Not an Articulated Vehicle

- 1 No
- 2 Yes

There is a note in old documentation that suggests that the field for 1980 and perhaps 1981 may be a dummy field, but these data seem reasonable and useable.

1975 to 1979

The variable exists in the data sets but has not been initialized. These data were not collected.

Location of Rollover

2009 and later

Variable = ROLINLOC

Element = Blank

- 0 No Rollover
- 1 On Roadway
- 2 On Shoulder
- 3 On Median/Separator
- 4 In Gore
- 5 On Roadside
- 6 Outside of Trafficway
- 9 Unknown

Note: This is a new variable with DATA NOT AVAILABLE between 1975 and 2008.

Manner of Collision

This is repeated in the Accident file and Person file.

<u>See the note at the end of this section, on the change in the interpretation of</u> Manner of Collision from 2001 to 2002

2002 and later

Variable = MAN_COLL

Element = Blanks

00 - Not Collision with Motor Vehicle (in Transport 2002 – 04 only)

Starting in 2005 crashes with any vehicle in transport or parked are coded 00.

01 - Front-to-Rear (Includes Rear-End)

A rear-end collision is one in which the front end of one vehicle collides with the back of another vehicle, while the two vehicles are traveling in the same direction. Use element 01 for all rear-end crashes and all crashes in which the front of one vehicle comes in contract with the rear of another in the First Harmful Event, regardless of the original direction of travel.

With these crashes a portion of the front bumper, grill, or headlights of one vehicle (*Clockpoint 12*) made contact with a portion of the rear bumper, taillights, or rear of the other vehicle (*Clockpoint 06*) in the First Harmful Event."

02 - Front-to-Front (Includes Head-On)

A "head-on" collision is one in which the front end of one vehicle collides with the front end of another vehicle, while the two vehicles are traveling in toward each other.

This element 02 is used for all head-on crashes and all crashes in which the fronts of both vehicles make contact as the First Harmful Event, regardless of the original direction of travel. Since 2002 direction of force is no longer used in determining head-on collisions.

03 - Angle - Front-to-Side, Same Direction

Used for angle crashes where the front of one vehicle makes contact with any point along the side of another in the First Harmful Event and the orientation of the vehicles at impact is in the same direction. This does not include right angles or broadside crashes (See element 05).

04 - Angle - Front-to-Side, Opposite Direction

This element is used for angle crashes where the front of one vehicle makes contact with any point along the side of another in the First Harmful Event and the orientation of the vehicles at impact is in the opposing directions. This does not include right angles or broadside crashes (See element 05).

05 - Angle - Front-to-Side, Right Angle (Includes Broadside)

Used for "broadside" or "T-bone" crashes in which front-to-side contact is made, and the vehicles are at a right-angle position. The front of one vehicle can make contact anywhere along the side of the other, not just Clockpoints 03 or 09.

06 - Angle - Front-to-Side/Angle-Direction Not Specified

Used when the police indicate that it is an "angle" crash without providing enough detail in the narrative and diagram to determine the orientation of the vehicles in the First Harmful Events.

07 - Sideswipe - Same Direction

<u>See the note at the end of this section, on the change in the interpretation of Manner of Collision from 2001 to 2002</u>

2002 and later

08 - Sideswipe - Opposite Direction

Sideswipe, elements 07 or 08 is used if the following are true for both vehicles involved in the First Harmful Event.

- The initial engagement does not overlap the corner of either vehicle by more than four inches, so there is no significant involvement of the front or rear surface areas.
- There is no pocketing of the impact in the suspension areas. The impact then swipes along the surface of the vehicle parallel to the direction of travel.
- 7 There is low retardation of the force along the surface of the vehicle.
- 8 End-swipes are coded as element 11 Other.

09 - Rear-to-Side

This element is used for crashes where the rear of a vehicle, and not the front, makes contact with the side of another. This happens when a vehicle backs up into the side of another vehicle.

10 - Rear-to-Rear

11 - Other (End-Swipes and Others)

This element is used for collisions where one vehicle's end swipes another vehicle instead of their sides swiping. Also, this element is used for any collision between two motor vehicles where the collision is not described by elements 01-10. An example is when one vehicle is airborne and makes contact with its front to the other vehicle's hood or top.

99 - Unknown

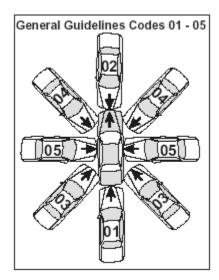
<u>See the note at the end of this section on the change in the interpretation of</u> Manner of Collision from 2001 to 2002

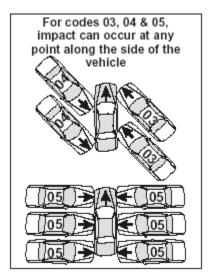
2002 and later

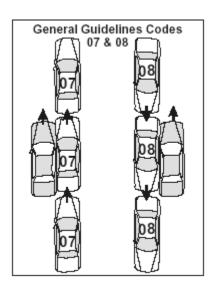
Notes:

Refers only to crashes in which the FIRST HARMFUL EVENT is a collision between two motor vehicles in transport (elements 12 and 13).

Use the Diagrams below to help determine Manner of Collision elements 01-05, 07-08







Beginning in 2002, this element will be based on the impact location (*i.e.*, *front*, *side or rear*) and vehicle orientation (*i.e.*, *facing in the same or opposite directions*) of the contact vehicles in the First Harmful Event. The use of "direction of force" will no longer be used in determining this element. Prior to 2002, the "direction of force" immediately preceding the collision was allowed to be considered, especially in head-on collisions. (Continued on Next Page)

<u>See the note at the end of this section on the change in the interpretation of</u> Manner of Collision from 2001 to 2002

1978 to 2001

Variable = MAN COLL

Element = 0 - Not Collision With Motor Vehicle in Transport

- 1 Rear-End
- 2 Head-On
- 3 Rear-to-Rear
- 4 Angle
- 5 Sideswipe, Same Direction
- 6 Sideswipe, Opposite Direction
- 9 Unknown

1975 to 1977

Variable = MAN_COLL

Element = 0 - Not Collision With Motor Vehicle in Transport

- 1 Rear-End
- 2 Head-On
- 3 Rear-to-Rear
- 4 Angle
- 7 Sideswipe (May either be same or opposite direction)
- 9 Unknown

Note: In the original files, from 1975 to 1977 sideswipe was coded as 5 but has since been changed to 7. These years are not consistent with the documentation of the time. (Continued on Next Page)

<u>See the note below on the change in the interpretation of Manner of Collision</u> from 2001 to 2002

Note: From 1975 to 2001, the manner of collision is totally dependent on the directions of travel of the vehicles involved. The directions of travel of the vehicles are often misunderstood. The direction of a vehicle is determined by the **pre-crash condition** direction of travel. That is just before the vehicle goes out of control. Example (1): Assume two vehicles are heading toward each other on the same roadway, one going north and the other going south. If the south-bound vehicle skids on a patch of ice and turns 180° and immediately is struck in the rear by the vehicle going north then the manner of collision is head-on, not rear-end. Example (2): Had the vehicle going north sideswiped the south-bound vehicle, which after the ice skid was pointed north, the manner of collision would be sideswipe **opposite** direction, even though both vehicles are pointed north at the time of the sideswipe. **The pre-crash condition directions of travel, for both vehicles, determine the outcome.** These examples involve a rotation of a vehicle just before the crash and can account for 20 percent to 30 percent of the coded cases. See "Impact" in the vehicle section of this guide.

Starting in 2002 and later the manner of collision is dependent on the geometry of the points of impact. That is Example (1) above is now coded 01, Front-to-Rear (Includes **Rear-End**) and Example (2), is now coded 07, Sideswipe - **Same** Direction. This is a major change in the MAN_COLL variable. Care must be taken when using this variable over a time period that spans 2001 to 2002.

NHTSA'S MANNER OF COLLISION CONVENTION		
Data Year and Element		
1975-1977	1978-2001	2002 and later
0	0	00
1	1	01
2	2	02
4	4	03-06
7	5, 6	07-08
3	3	09-11
9	9	99
	1975-1977 0 1 2 4 7 3	Data Year and El 1975-1977 1978-2001 0 0 1 1 2 2 4 4 7 5, 6 3 3

Model Year

This is repeated in the Person file.

1998 and later

Variable = MOD_YEAR

Element = 0000 - 9998 (A 4 Digit Field)

9999 - Unknown

A vehicle manufactured as a 1985 model is coded as 1985.

1975 to 1997

Variable = MOD_YEAR

Element = 00 - 98

99 - Unknown

A vehicle manufactured as a 1985 model is coded as 85.

Motor Carrier ID

2007 and later

Variable = MCARR_ID (is a derivate variable. It is the combination of two variables MCARR_I1 and MCARR_I2 since 2007.)

Element = NNNNNNNNNN or NNAAAAAAAAA

Variable = MCARR_I1 (2- Digit Issuing Authority)

Element = 00 - Not Applicable
01 - 56 - FARS State Code
57 - US DOT
58 - MC/MX (ICC)
95 - Canada
96 - Mexico

88 - None 99 - Unknown

Variable = MCARR I2 (9 – Digit Identification Number)

Element = Actual Number

000000000 - Not Applicable

888888888 - None 99999999 - Unknown

1998 to 2006

Variable = MCARR ID

Element = NNNNNNNNNN or NNAAAAAAAAA

Issuing Authority:

Where NN = 00 - Not Applicable
01 - 56 - FARS State Code
57 - US DOT
58 - ICC
95 - Canada
96 - Mexico
88 - None
99 - Unknown

Identification Number:

Where NNNNNNNN or AAAAAAAA = Actual Number Except:

000000000 - Not Applicable

888888888 - None 999999999 - Unknown

Motor Carrier ID (Continued)

Note: This variable is only applicable for the following vehicles:

- 1. Medium/Heavy Trucks: vehicles with two axles/six tires and/or gross weight greater than 10,000 pounds.
- 2. Buses with 16 or more seats (including the driver)
- 3. Trucks and Vans of any size carrying hazardous cargo.
- 4. Light commercial trucks pulling a trailer with gross combination weight rating (GCWR) greater than 10,000 pounds.

Motorcycle Data

This is repeated in the Person file.

1975 and later

Variable = MCYCL_DS - This variable is repeated in the Person file.

Element = Motorcycle Displacement - This is the piston bore measured in cubic centimeters. This is a numeric value (example, Honda 160 cc engine). This field is 4 positions long.

1975 to 1981

Variable = MCYCL_TY

Element = Motorcycle Type (*or Bike Type*). This is the VINA Body Type (*example, Dirt Bike*). This information is in the VINA documentation.

Occupants

2009 and later

Variable = NUMOCCS

Element = The actual number of occupants in the vehicle, except as listed below.

96 - Ninety-Six or more

99 - Unknown

1975 to 2008

Variable = OCUPANTS

Element = The actual number of occupants in the vehicle, except as listed below.

96 - 96 or more occupants in the vehicle

97 - Unknown - Only Injured Reported

99 - Unknown

All, some, or none of the individuals may have died in the crash.

Police Pursuits

1982 and later

A pursuit is an event that is initiated when a law enforcement officer, operating an authorized emergency vehicle, gives notice to stop (either through the use of visual or audible emergency signals or a combination of emergency devices) to a motorist who the officer is attempting to apprehend and that motorist fails to comply with the signal by either maintaining speed, increasing speed or taking other evasive action to elude the officer's continued attempts to stop the motorist.

NHTSA'S Driver-Related Factor		
	Data Year and Element	
Classification	1982-1996 (DR_CF1, DR_CF2, DR_CF3)	1997 and later (DR_CF1, DR_CF2, DR_CF3, DR_CF4)
High speed chase with police in pursuit	37	37

If at least one driver in a crash has a "*Driver-Related Factor*" of *high speed chase with police in pursuit* (37) then that crash is considered a police pursuit crash and all fatalities in that crash are considered "fatalities in crashes involving police in pursuit."

DR_CF1=37 or DR_CF2=37 or DR_CF3 or DR_CF4=37

Specific fatality types in a "police pursuit" crash can be identified as follows:

- 1. Occupant of police vehicle all occupants (PER_TYP IN (1,2,9)) of special use vehicle police (SPEC_USE=5)
- 2. Occupant of chased vehicle all occupants (PER_TYP IN (1, 2, 9)) of vehicle with a driver having a "driver-related factor" of high speed chase with police in pursuit (DR_CF1=37 OR DR_CF2=37 OR DR_CF3=37)
- 3. Occupant of other vehicle all other occupants (PER_TYP IN (1, 2, 9)) excludes occupant of police vehicle and chased vehicle
- 4. Non-Occupant pedestrians, pedalcyclists, and other non-motorists (PER_TYP IN (3, 4, 5, 6, 7, 8))

Examination of the 1998 file shows that there were a total of 64 drivers out of 56,865 that had one or more driver distractions coded in FARS, i.e., $93 \le DR_CFi \le 98$. Thirty-three of the 64 drivers were in Oklahoma. Thirty-one of the 50 States and the

District of Columbia did not report any driver distractions on their police crash reports and therefore are not identified in FARS. When using Related Factors, it is suggested that the variable be examined by State.

Note: Related Factors - Driver Level, variables DR_CF1 -. DR_CF4 are concerned with speeding, e.g., Value = 44, Driving Too Fast for Conditions or in Excess of Posted Speed Limit and since 1998 Value = 46 Racing.

Previously Recorded

1994 and later

Variables = PREV_ACC	Previously Recorded Crash (Crashes)
PREV_DWI	Previously Recorded DWI Convictions
PREV_OTH	Previously Recorded Other Moving Violations Convict
PREV_SPD	Previously Recorded Speeding Convictions
PREV_SUS	Previously Recorded Suspensions and Revocations

Counts only events occurring within three years of the accident (*crash*), Speeding violations count going too slow, as well as going too fast.

Element = Blanks

00 - None

01 – 97 - Actual Value

98 - Crashes/Accidents Not Reported on Driving Record

99 - Unknown

If a driver has been disqualified for a CDL this event is recorded in Previous Recorded Suspensions and Revocations.

The current crash is not included in any of the counters.

1975 to 1993

Variables = PREV_ACC	Previously Recorded Accidents (Crashes)
PREV_DWI	Previously Recorded DWI Convictions
PREV_OTH	Previously Recorded Other Moving Violations Convict
PREV_SPD	Previously Recorded Speeding Convictions
PREV_SUS	Previously Recorded Suspensions and Revocations

Counts only events occurring within three years of the crash, Speeding violations count going too slow, as well as going too fast.

Element = 00 - None 01 - 97 - Actual Value 98 - CDL Disqualified 99 - Unknown

The current crash is not included in any of the counters.

Registered Vehicle Owner

1991 and later

Variable = OWNER

- Element = 0 Not Applicable, Vehicle Not Registered
 - 1 Driver (of This Vehicle) Was Registered Owner
 - 2 Driver (of This Vehicle) Not Registered Owner (other private owner)
 - 3 Vehicle Registered as Business/Company/Government Vehicle
 - 4 Vehicle Registered as Rental Vehicle
 - 5 Vehicle Was Stolen (reported by police)
 - 6 Driverless/Motor Vehicle Parked/Stopped Off Roadway (since 2008)
 - 6 Driverless Vehicle (1991 07)
 - 9 Unknown

Related Factors - Driver Level

Note: There are also crash-level-related factors in the Accident File, CF1, CF2, and CF3; vehicle-related-factors, namely VEH_CF1 and VEH_CF2 and person-related-factors, P CF1, P CF2, and P CF3.

Note the FARS coder may have used any of the three variables to code a related factor. One must test all three variables to insure that the selected related factor is included.

The person-related-factors P_CF1, P_CF2, and P_CF3 are all set to 0 for drivers.

1982 and later

Except as noted

Variables = DR_CF1 or DR_CF2 or DR_CF3 (or DR_CF4 since 1997)

Element = Blanks

00 - None

PHYSICAL/MENTAL CONDITION

- 01 Drowsy, Sleepy, Asleep, Fatigued
- 02 III, Passed Out/Blackout
- 03 Emotional (e.g., Depression, Angry, Disturbed)
- 04 Drugs Medication
- 05 Other Drugs (Marijuana, Cocaine, etc., 1982 94 only)
- 05 Under the Influence of Alcohol, Drugs, or Medication (since 2003)
- 06 Inattentive/Careless (Talking, Eating, Car Phones, etc.)
- 07 Restricted to Wheelchair
- 08 Paraplegic (1982 94 only, see element 11)
- 08 Road Rage/Aggressive Driving (since 2004)
- 09 Impaired Due to Previous Injury
- 10 Deaf (1982 94 only)
- 11 Other Physical Impairment (includes Paraplegic since 1995)
- 12 Mother of Dead Fetus
- 13 Mentally Challenged (since 1995)
- 14 Failure to Take Drugs/Medication (since 1995)
- 15 Seat Back Not in Normal Position, Seat Back Reclined (since 2002)
- 16 Police of Law Enforcement Officer (since 2002)

MISCELLANEOUS FACTORS

- 17 Running off Road (2000 03 only)
- 18 Traveling on Prohibited Trafficways (since 1995)
- 19 Legally Driving on Suspended or Revoked License
- 20 Leaving Vehicle Unattended with Engine Running; Leaving Vehicle Unattended in Roadway
- 21 Overloading or Improper Loading of Vehicle with Passenger or Cargo

1982 and later

Except as noted

MISCELLANEOUS FACTORS

- 22 Towing or Pushing Vehicle Improperly
- 23 Failing to Dim Lights or to Have Lights on When Required
- 24 Operating Without Required Equipment
- 25 Creating Unlawful Noise or Using Equipment Prohibited by Law
- 26 Following Improperly
- 27 Improper or Erratic Lane Changing
- 28 Failure to Keep in Proper Lane or Running off Road (1982 99 only)
- 28 Failure to Keep in Proper Lane (since 2000)
- 29 Illegal Driving on Road Shoulder, in Ditch, or Sidewalk, or on Median
- 30 Making Improper Entry to or Exit from Trafficway
- 31 Starting or Backing Improperly
- 32 Opening Vehicle Closure into Moving Traffic or Vehicle is in Motion
- 33 Passing Where Prohibited by Posted Signs, Pavement Markings, Hill or Curve, or School Bus Displaying Warning Not to Pass
- 34 Passing on Wrong Side
- 35 Passing with Insufficient Distance or Inadequate Visibility or Failing to Yield to Overtaking Vehicle
- 36 Operating the Vehicle in an Erratic, Reckless, Careless or Negligent Manner or Operating at Erratic or Suddenly Changing Speeds
- 37 High-Speed Chase with Police in Pursuit (see Police Pursuit Note)
- 38 Failure to Yield Right of Way
- 39 Failure to Obey Traffic Actual Signs, Traffic Control Devices or Traffic Officers, Failure to Observe Safety Zone Traffic Laws
- 40 Passing Through or Around Barrier
- 41 Failure to Observe Warnings or Instructions on Vehicle Displaying Them
- 42 Failure to Signal Intentions
- 43 Driving too Fast for Conditions (2008 only)
- 44 Driving too Fast for Conditions or in Excess of Posted Speed Limit (1982 07 only)
- 44 Driving in Excess of Posted Speed Limit (2008 only)
- 45 Driving Less Than Posted Maximum
- 46 Operating at Erratic or Suddenly Changing Speeds (1982 94 only) (Continued on Next Page)

1982 and later

Except as noted

MISCELLANEOUS FACTORS

- 46 Not Used (1995 97 only)
- 46 Racing (1998 08 only)
- 47 Making Right Turn from Left-Turn Lane or Making Left Turn from Right-Turn Lane
- 48 Making Improper Turn
- 49 Failure to Comply With Physical Restrictions of License
- 50 Driving Wrong Way on One-Way Trafficway
- 51 Driving on Wrong Side of Road (Intentionally or Unintentionally)
- 52 Operator Inexperience
- 53 Unfamiliar With Roadway
- 54 Stopping in Roadway (Vehicle Not Abandoned)
- 55 Underriding a Parked Truck (1982 08 only)
- 56 Improper Tire Pressure
- 57 Locked Wheel
- 58 Over Correcting
- 59 Getting Off/Out of or On/In to Moving Vehicle
- 60 Getting Off/Out of or On/In to Non-Moving Vehicle

VISION OBSCURED BY

[1975 to 1981 see related factors crash level, CF1...CF3]

- 61 Rain, Snow, Fog, Smoke, Sand, Dust (1982 08 only)
- 62 Reflected Glare, Bright Sunlight, Headlights (1982 08 only)
- 63 Curve, Hill, or Other Design Features (*including traffic signs, embankment* 1982 08 only)
- 64 Building, Billboard, etc. (1982 08 only)
- 65 Trees, Crops, Vegetation (1982 08 only)
- 66 Motor Vehicle (including load 1982 08 only)
- 67 Parked Vehicle (1982 08 only)
- 68 Splash or Spray of Passing Vehicle (1982 08 only)
- 69 Inadequate Defrost or Defog System (1982 08 only)
- 70 Inadequate Vehicle Lighting System (1982 08 only)
- 71 Obstructing Angles on Vehicle (1982 08 only)
- 72 Mirrors Rear View (1982 08 only)
- 73 Mirrors Other (1982 01 only)
- 73 Driver Has Not Complied with Learners Permit or Intermediate Driver License Restrictions (GDL Restrictions, since 2004)

1982 and later

Except as noted

VISION OBSCURED BY

[1975 to 1981 see related factors crash level, CF1...CF3]

- 74 Head Restraints (1982 01 only)
- 74 Driver Has Not Complied With Physical or Other Imposed Restrictions (since 2004)
- 75 Broken or Improperly Cleaned Windshield (1982 08 only)
- 76 Other Obstruction (1982 08 only)

AVOIDING, SWERVING, OR SLIDING DUE TO

[1975 to 1981 see related factors crash level, CF1...CF3]

- 77 Severe Crosswind
- 78 Wind from Passing Truck
- 79 Slippery or Loose Surface
- 80 Tire Blow-Out or Flat [See VEH CFx (01) tires]
- 81 Debris or Objects in Road
- 82 Ruts, Holes, Bumps in Road
- 83 Live Animals in Road
- 84 Vehicle in Road
- 85 Phantom Vehicle
- 86 Pedestrian, Pedalcyclist, or Other Non-Motorist in Road
- 87 Ice, Water, Snow, Slush, Sand, Dirt, Oil, Wet Leaves on Road
- 88 Trailer Fishtailing or Swaying (since 2001)

OTHER MISCELLANEOUS FACTORS

- 89 Carrying Hazardous Cargo Improperly (since 1994)
- 90 Hit-and-Run Vehicle Driver
- 91 Non-Traffic Violation Charged Manslaughter or Homicide or Other Assault (since 1986)
- 92 Other Non-Moving Traffic Violation (since 1986)

POSSIBLE DISTRACTIONS INSIDE VEHICLE

- 93 Cellular Telephone (since 1991)
- 94 Fax Machine (1991 01)
- 94 Cellular Telephone in Use in Vehicle (since 2002)
- 95 Computer (since 1991 01)
- 95 Computer Fax Machines/Printers (since 2002)
- 96 On-Board Navigation System (since 1991)
- 97 Two-Way Radio (since 1991)
- 98 Head-Up Display (since 1991)
- 99 Unknown

1975 to 1981

Early files are not consistent with the <u>documentation of the **time**</u>. The following interpretation is suggested for current/future analysis.

Variables = DR_CF1 or DR_CF2 or DR_CF3

Element = 00 - None

PHYSICAL/MENTAL CONDITION

- 01 Drowsy, Sleepy, Asleep, Fatigued
- 02 III, Blackout
- 03 Depression
- 04 Reaction to Drugs Medication
- 05 Other Drugs (Marijuana, Cocaine, etc.)
- 06 Inattentive (Talking, Eating, etc.)
- 07 Physical Impairments
- 08 Died Prior to Crash

MISCELLANEOUS CAUSES

- 20 Leaving Vehicle Unattended with Engine Running Leaving Vehicle Unattended in Roadway
- 21 Overloading or Improper Loading of Vehicle with Passengers or Cargo
- 22 Towing or Pushing Vehicle Improperly
- 23 Failing to Dim Lights or to Have Lights on When Required
- 24 Operating Without Required Equipment
- 25 Creating Unlawful Noise or using Equipment Prohibited by Law
- 26 Following Improperly
- 27 Improper or Erratic Lane Changing
- 28 Failure to Keep in Proper Lane or Running off Road
- 29 Illegal Driving on Road Shoulder, in Ditch or Sidewalk or on Median
- 30 Making Improper Entry to or Exit from Trafficway
- 31 Starting or Backing Improperly
- 32 Opening Vehicle Closure into Moving Traffic or Vehicle is in Motion
- 33 Passing Where Prohibited by Posted Signs, Pavement Markings, Hill or Curve, or School Bus Displaying Warning Not to Pass
- 34 Passing on Wrong Side

1975 to 1981

MISCELLANEOUS CAUSES

- 35 Passing with Insufficient Distance or Inadequate Visibility or Failing to Yield to Overtaking Vehicle
- 36 Operating the Vehicle in an Erratic, Reckless, Careless, or Negligent Manner
- 37 High-Speed Chase with Police in Pursuit (since 1978)
- 38 Failure to Yield Right of Way
- 39 Failure to Obey Traffic Signs, Traffic Control Devices or Traffic Officers, Failure to Observe Safety Zone
- 40 Passing Through or Around Barrier
- 41 Failure to Observe Warnings or Instructions on Vehicle Displaying Them
- 42 Failure to Signal Intentions
- 43 Giving Wrong Signal
- 44 Driving Too Fast for Conditions or in Excess of Posted Speed Limit
- 45 Driving Less Than Posted Maximum
- 46 Operating at Erratic or Suddenly Changing Speeds
- 47 Making Right Turn from Left Turn-Lane; Making Left-Turn from Right-Turn Lane
- 48 Making Improper Turn
- 49 Failure to Comply With Physical Restrictions of License
- 50 Driving Wrong Way on One-Way Trafficway
- 51 Driving on Wrong Side of Road
- 52 Operator Inexperience
- 53 Unfamiliar With Roadway
- 54 Stopping in Roadway (since 1979)
- 99 Unknown

Note: A police pursuit is an event that is initiated when a law enforcement officer, operating an authorized emergency vehicle, gives notice to stop (either through the use of visual or audible emergency signals or a combination of emergency devices) to a motorist who the officer is attempting to apprehend and that motorist fails to comply with the signal by either maintaining speed, increasing speed, or taking other evasive action to elude the officer's continued attempts to stop the motorist. This is recorded if any Related Factor - Driver Level, DR CF1, DR CF2 or DR CF3 is coded as 37.

Related Factors - Vehicle Level

Note: There are also crash-level-related factors in the Accident file, CF1, CF2, and CF3 and driver-related factors in the Vehicle file, namely DR_CF1, DR_CF2, DR_CF3 and (DR_CF4 since 1997).

Note: the FARS coder may have used either of the two variables to code a related factor. One must test both variables to insure that the selected related factor is included.

1982 and later

Variable = VEH_CF1 or VEH_CF2

Element = Blanks

- 00 None
- 01 Tires (does <u>not</u> include wheels see value 16) [See DR_CFx (80) Flat Tire]
- 02 Brake System
- 03 Steering System tie rod, kingpin, ball joint, etc.
- 04 Suspension springs, shock absorbers, MacPherson struts, axle bearing, control arms, etc.
- 05 Power Train (Power Train/Engine, since 2001) universal joint, drive shaft, transmission, etc.
- 06 Exhaust System
- 07 Headlights
- 08 Signal Lights
- 09 Other Lights
- 10 Horn
- 11 Mirrors
- 12 Wipers
- 13 Driver Seating and Control
- 14 Body, Doors, Hood, Other
- 15 Trailer Hitch
- 16 Wheels
- 17 Air Bags (since 1995)
- 18 Other Vehicle Defects
- 19 Safety Belts (since 2002)
- 31 Hit-and-Run Vehicle (1982 08 only)
- 32 Vehicle Registration for Handicapped
- 33 Vehicle Being Pushed by Non-Motorist
- 34 Vehicle Impact Point the Result of Something Set in Motion (1998 03 only)

Related Factors - Vehicle Level (Continued)

1982 and later

- 35 Reconstructed Vehicle (1998 2007)
- 35 Reconstructed/Altered Vehicle (since 2008)
- 36 Electric/Alternative Fuel Vehicle (since 1999)
- 37 Transporting Children to/from Head Start/Day Care (since 2000)
- 38 Vehicle Went Airborne During Crash (2001 03)
- 39 Highway Construction, Maintenance or Utility Vehicle, In Transport (Inside or Outside Work Zone) (since 2002)
- 40 Highway Incident Response Vehicle (since 2002)
- 41 Police Fire or EMS Vehicle Working at the Scene of an Emergency or Performing Other Traffic Control Activities (since 2004)
- 42 Other Working Vehicle (Not Construction, Maintenance, Utility, Police, Fire, or EMS Vehicle, since 2004)
- 43 Hazardous Materials/Cargo Released From This Vehicle (2005 06)
- 44 Adaptive Equipment (since 2007)
- 99 Unknown

1975 to 1981

Variable = VEH_CF1 or VEH_CF2

Element = 00 - None

- 01 Tires and Wheels
- 02 Brake System
- 03 Steering System
- 04 Suspension springs, shock absorbers, MacPherson struts, axle bearing, control arms, etc.
- 05 Power Train universal joint, drive shaft, transmission, etc.
- 06 Exhaust System
- 07 Headlights
- 08 Signal Lights
- 09 Other Lights
- 10 Horn
- 11 Mirrors
- 12 Wipers
- 13 Driver Seating and Control
- 14 Body, Doors, Hood, Other
- 15 Trailer Hitch
- 99 Unknown

Rollover

This is repeated in the Person file.

2009 and later

Variable = ROLLOVER

Element = Blank

0 - No Rollover

1 - Rollover, Tripped by Object/Vehicle

2 - Rollover, Untripped

9 - Rollover, Unknown Type

1978 to 2008

Variable = ROLLOVER

Element = 0 - No Rollover

1 - First Event

2 - Subsequent Event

1975 to 1977

DATA NOT AVAILABLE

NHTSA'S Rollover		
	Data Year and Element	
Classification	1978 to 2008	2009 and later
No Rollover	0	0
Rollover	1, 2	1, 2, 9

Special Use

This is repeated in the Person file.

1975 and later

Except as noted

Variable = SPEC_USE

Element = 0 - No Special Use

- 1 Taxi
- 2 Vehicle Used as School Bus
- 3 Vehicle Used as Other Bus
- 4 Military
- 5 Police
- 6 Ambulance (since 1980)
- 7 Firetruck (since 1982)
- 8 Emergency Services Vehicle (since 2009)
- 9 Unknown

Speeding

2009 and later

Variable = SPEEDREL

Element = Blank

0 - No

1 - Yes

9 - Unknown

Check SPEEDREL if a fatal crash is speeding-related or if any of the following apply:

At least one driver involved in the crash had a speeding-related driver-related factor or at least one driver involved in the crash was charged with a speeding-related violation.

SPEEDING Revised Definition	
Data Year	Data Element
2009 and later	SPEEDREL = 1
2008	43 <= DR_CF1 <= 46 or 43 <= DR_CF2 <= 46 or 43 <= DR_CF3 <= 46 or 43 <= DR_CF4 <= 46 or (21 <= VIOLCHG1 <= 25) or (21 <= VIOLCHG2 <= 25) or (21 <= VIOLCHG3 <= 25) or VIOLCHG1=29 or VIOLCHG2=29 or VIOLCHG3=29
1998 to 2007	DR_CF1 = 44 or DR_CF2=44 or DR_CF3 = 44 or DR_CF4 = 44 or DR_CF1 = 46 or DR_CF2 = 46 or DR_CF3 = 46 or DR_CF3 = 46 or DR_CF4 = 46 or (21 <= VIOLCHG1 <= 25) or (21 <= VIOLCHG2 <= 25) or (21 <= VIOLCHG3 <= 25) or VIOLCHG1=29 or VIOLCHG2=29 or VIOLCHG3=29
1997	DR_CF1 = 44 or DR_CF2 = 44 or DR_CF3 = 44 or DR_CF4 = 44 or (21 <= VIOLCHG1 <= 25) or (21 <= VIOLCHG2 <= 25) or (21 <= VIOLCHG3 <= 25) or (VIOLCHG1 = 29) or (VIOLCHG3 = 29)
1982-1996	DR_CF1 = 44 or DR_CF2 = 44 or DR_CF3 =44 or (2 <= VIOL_CHG <= 3)

SPEEDING Old Definition	
Data Year	Data Element
1998 and later	DR_CF1 = 44 or DR_CF2=44 or DR_CF3 = 44 or DR_CF4 = 44 or DR_CF1 = 46 or DR_CF2 = 46 or DR_CF3 = 46 or DR_CF4 = 46
1982-1997	DR_CF1 = 44 or DR_CF2 = 44 or DR_CF3 =44

Note: Since the release of the 2001 Annual FARS file, this old definition has not been used by NHTSA.

State

STATE is repeated in the Accident file and Person file.

1975 and later

Variables = REG_STAT State in which the vehicle was registered

(Note values above 90 conflicted with L STATE variable see below)

STATE State in which the *crash* occurred, from Accident File

L STATE State in which the driver is licensed

(Note values above 90 conflicted with REG_STAT variable. See below)

Element = GSA State elements except for 43, Puerto Rico

If the object of the analysis is to examine the effects of the environment, e.g., salt corrosion of vehicles, then use REG_STAT rather than STATE.

00 - Not Applicable 30 - Montana 31 - Nebraska 01 - Alabama 02 - Alaska 32 - Nevada 04 - Arizona 33 - New Hampshire 05 - Arkansas 34 - New Jersey 06 - California 35 - New Mexico 08 - Colorado 36 - New York 09 - Connecticut 37 - North Carolina 10 - Delaware 38 - North Dakota 11 - District of Columbia

12 - Florida 13 - Georgia 15 - Hawaii 16 - Idaho 17 - Illinois 18 - Indiana 19 - Iowa 20 - Kansas 21 - Kentucky 22 - Louisiana 23 - Maine 24 - Maryland

25 - Massachusetts

26 - Michigan 27 - Minnesota 28 - Mississippi 29 - Missouri

39 - Ohio 40 - Oklahoma 41 - Oregon 42 - Pennsylvania 43 - Puerto Rico 44 - Rhode Island 45 - South Carolina 46 - South Dakota 47 - Tennessee 48 - Texas

50 - Vermont 51 - Virginia

49 - Utah

52 - Virgin Islands (since 2004)

53 - Washington 54 - West Virginia 55 - Wisconsin 56 - Wyoming

State (Continued)

1975 and later

Registration State Only:

- 92 No Registration
- 93 Multiple State Registrations In State (In 1997 level 93 and level 94 were combined into level 93. After 93 the level is Multiple State Registration)
- 94 U.S. Government Tags (Includes military, since 2008)
- 94 Multiple State Registration Out-of-State (1975 96 only, value=94, not valid after 1996)
- 95 Canada (since 2008)
- 95 U.S. Government Tags (1975 07)
- 96 Mexico (since 2008)
- 96 Military Vehicle (1975 07)
- 97 Other Foreign Country (since 2008)
- 97 Foreign Country (1975 07)
- 98 Other Registration (includes Native American Indian Nations, since 2008)
- 98 Other Registration (1975 07)
- 99 Unknown

Driver's License State only:

- 93 Indian Nation (since 2009)
- 94 U.S. Government (since 2007)
- 94 Military (1975 06)
- 95 Canada
- 96 Mexico
- 97 Other Foreign Country
- 99 Unknown

State Case

This is repeated in the Accident file and Person file.

1975 and later

Variable = ST_CASE

This variable is in each Accident, Vehicle, and Person record. It is a combination of the GSA State element and an assigned consecutive number. It is a unique identifier for the crash within the year. It is used as the key when any two of these files from the same year, are merged.

This variable is stored as a numeric variable of six characters; the first two characters are the State element, and the next four characters are the case number, with leading zeros if necessary.

Also see: VEH_NO, Vehicle Number, in the Vehicle File or Person File.

Towed Trailing Unit

This is repeated in the Person file.

2009 and later

Variable = TOW VEH

Element = Blank

- 0 No Trailing Unit
- 1 One Trailing Unit
- 2 Two Trailing Units
- 3 Three or More Trailing Units
- 4 Yes, Number of Trailing Units Unknown
- 5 Vehicle Towing another Motor Vehicle Fixed Linkage
- 6 Vehicle Towing another Motor Vehicle Non-Fixed Linkage
- 9 Unknown

2004 to 2008

Variable = TOW VEH

Element = Blank

- 0 No
- 1 Yes, One Trailer
- 2 Yes, Two Trailers
- 3 Yes, Three or More Trailers
- 4 Yes, Number of Trailers Unknown (since 1984)
- 5 Vehicle Towing another Motor Vehicle (since 2004)
- 9 Unknown

1983 and 2003

Variable = TOW VEH

Element = Blank

- 0 No
- 1 Yes, One Trailing Unit
- 2 Yes, Two Trailing Units
- 3 Yes, Three or More Trailing Units
- 4 Yes, Number of Trailing Units Unknown (since 1984)
- 9 Unknown

1982

Variable = TOW_VEH

Element = 0 - No

- 1 Yes, One Trailing Unit
- 4 Yes, Number of Trailing Units Unknown
- 5 Yes, Two or More Trailing Units

Towed Trailing Unit (Continued)

1975 to 1981

Variable = TOW_VEH

Element = 0 - No

1 - Yes

Note that the number of unknowns is 0 until 1982. From 1982 to 1984 the number of unknowns is approximately 2,500 per year. Starting in 1985 the number of unknowns falls to about 300 per year.

This variable not only applies to tractor trailers, but also to boats, cars, and U-Haul-type vehicles that are towed with a trailer hitch. Vehicles pulled by a rope or chain are not counted as towed vehicles.

Travel Speed

2009 and later

```
Variable = TRAV_SP

Element = Blanks

000 - Stopped Motor Vehicle in Transport

001 - 151 - Travel Speed in mph

997 - Greater than 151 mph

998 - Not Reported

999 - Unknown
```

1975 to 2008

Except 1980 & 1981 see note below

Variable = TRAV SP

Element = Blanks

- Stopped Motor Vehicle
- Travel Speed in mph
- Speed of 97 mph or Higher

98 - Not Reported 99 - Unknown

Note: This data is collected after the crash, and is an estimate of the travel speed, which is often a judgment, rather than a measurement. Computing the mean without removing the unknowns will increase the mean travel speed.

Note: For the years 1980 and 1981 travel speed was not collected. However, the variable is currently in the database for these two years with all data as missing. With this variable there have always been a high number of unknown cases. Since the data were considered somewhat "uncollectible," a decision was made not to collect the data for these two years. However, although the data were often unavailable, it was considered too important not to try to collect it.

Note: Since 2005, data have been collected for parked vehicles and vehicles not in transport. The value 00 above only applies to motor vehicles in transport, for example, a vehicle that is in transport, but stopped at a stop light.

Truck Fuel Element

1975 and later

Variable = FLDCD_TR

This is RLPolk VINA decode data.

Element =

- C Gasoline engine that can be easily converted to gaseous-powered engine (powered by natural gas, propane, etc.)
- D Diesel
- E Electric
- F Flexible Fuel
- G Gas
- H Ethanol Fuel Only
- M Methanol Gas Only
- N Compressed Natural Gas
- P Propane
- 9 Unknown

Unit Type

2005 and later

Variable = UNITTYPE

Element =

1 - Motor Vehicle in Transport (Inside or Outside the Trafficway, since 2008)

In Transport means any part of the vehicle's primary outline as defined by the four sides of the vehicle (excluding open doors or mirrors) is within the roadway.

1 - Motor Vehicle in Transport (2005 – 07 only)

In Transport means any part of the vehicle's primary outline as defined by the four sides of the vehicle (excluding open doors or mirrors) is within the roadway.

2 - Motor Vehicle Not in Transport within the Trafficway

Example, A vehicle parked in a designated curbside parking lane, even if a door is open, is a motor vehicle not in transport.

- 3 Motor Vehicle Not in Transport outside the Trafficway
- 4 Working Motor Vehicle (highway construction, maintenance, utility only)

Unknowns

This is repeated in the Person file.

1982 and later

Starting in 1982, in the case of a hit-and-run crash, a vehicle-driver form and a person level form for the driver are filled out. When the information about the vehicle driver or person is not known -- which is often the case with hit-and-runs -- the values are coded as unknown.

Example: Between 1982 and 1994, the number of drivers coded with unknown sex fluctuated between 700 and 1,000, approximately 1.5 percent of all drivers involved in fatal crashes. Reviewing the 768 people with sex coded as unknown in the 1994 Annual Report file, all were drivers and 90 percent of them were involved in hit-and-run crashes.

1975 to 1981

In the event of a hit-and-run crash, if the vehicle information was not known, then a vehicle form was not filled out. Likewise, in a hit-and-run crash, if there was no known information at the person level, usually the driver of the unknown vehicle, then a person level form was not filled out. The result is that the number of unknowns is much smaller for this time period than 1982 and later.

Example: From 1975 to 1980, there were 30 to 40 drivers coded with unknown sex, approximately 0.05 percent of all drivers involved in fatal crashes. In 1981 the number of drivers with unknown sex rose to over 300, approximately 0.5 percent of all drivers involved in fatal crashes.

Vehicle Configuration

(See BODY_TYP and CARGO_BT)

2001 and later

Variable = V_CONFIG

Element =

Blanks

00 - Not Applicable, not a medium/heavy truck or bus or vehicle displaying a hazardous material placard

This element should be used for automobiles, motorcycles, small buses (with less than 9 seats, including driver), and small trucks or vans (10,000 lbs. or less) not carrying hazardous cargo.

01 - Single-Unit Truck

This element is used for two-axle, single-unit trucks with six tires. A single-unit truck carrying hazardous cargo with four tires is coded 70.

02 - Single-Unit Truck

This element is used for single-unit trucks with three or more axles.

03 - Single-Unit Truck

This element is used for single-unit trucks over 10,000 lbs. when the number of axles or tires is unknown.

04 - Truck/Trailer(s)

This element is used for single-unit trucks pulling trailers.

05 - Truck Tractor (bobtail, i.e., tractor only, no trailer)

This element is used for cab-only vehicles (bobtail).

06 - Tractor/Semi-Trailer (one trailer)

This element is used for truck tractors with one trailer. NOTE: This element was used for truck tractors with any number of trailers before 2001. This element should not be for single-unit trucks pulling a trailer. Use Element 07 for two trailers

Use Element 08 for three trailers

07 - Tractor/Doubles (two trailers)

08 - Tractor/Triples (three trailers)

19 - Medium/Heavy Trucks, cannot classify

This element is used when you know the vehicle meets the definition of a medium/heavy truck, but you can't select from elements 01-08. An example is a vehicle with one trailer, but it is unknown whether it is a tractor-trailer or a single-unit truck pulling a trailer.

20 - Bus (seats for 9-15 people, including driver)

This element is used for smaller van-based buses (*less than 15 seats, including driver*), e.g., commuter vans, van-based school buses.

21 - Bus (seats for 16 or more people, including driver, since 2007)

21 - Bus (seats for more than 15 people, including driver, 2001 – 06)

This element is used for a van-based bus if it is configured to include enough seats. A CDL is required for the driver of this bus.

Vehicle Configuration (Continued)

(See BODY TYP and CARGO BT)

2001 and later

70 - Light Truck (van, mini-van, panel, pickup, sport utility vehicle displaying a hazardous material placard)

This element is only used for trucks 10,000 lbs. or less, vans, and sport utilities displaying hazardous materials placard. When vehicles in this category are not displaying a hazardous materials placard, use element 00 - Not Applicable.

80 - Passenger Car (only when displaying a hazardous material placard)

This element is used for passenger cars displaying a hazardous material placard; other wise, element 00 - Not Applicable.

99 - Unknown if Light or Medium/Heavy Truck/Bus

This element is used if the vehicle meets the definition of a medium/heavy truck or bus but there is reason to suspect that it may not qualify. This element differs from element 19 in that element 19 indicates that the vehicle is a medium/heavy truck, but the configuration is not known.

1995 to 2000

Variable = V_CONFIG

Element = 0 - Not Applicable, Not a Medium/Heavy Truck or Bus

1 - Single-Unit Truck (2 axles, 6 tires)

2 - Single-Unit Truck (3 or more axles)

3 - Single-Unit Truck (unknown number of axles, tires)

4 - Truck/Trailer(s)

5 - Truck Tractor (bobtail, i.e., tractor only, no trailer)

6 - Tractor/Semi-Trailer

7 - Medium/Heavy Trucks, Cannot Classify

8 - Bus

Unknown if Light or Medium/Heavy Truck/Bus

1991 to 1994

Variable = V CONFIG

Element = 0 - Not Applicable, Not a Medium/Heavy Truck or Bus

1 - Single-Unit Truck (2 axles, 6 tires)

2 - Single-Unit Truck (3 or more axles)

3 - Truck/Trailer(s)

4 - Truck Tractor (bobtail, i.e., tractor only, no trailer)

5 - Tractor/Semi-Trailer

6 - Medium/Heavy Trucks, Cannot Classify

7 - Bus

9 - Unknown

Vehicle Forms Submitted (Number of)

This is repeated in the Accident file and Person file.

2009 and later

Variable = VE FORMS

Element = 001 - 999

This counts the number of vehicles in transport involved in the crash. Legally parked vehicles are not included.

Note: The element has been changed to 3 numeric format from 2 numeric format.

1982 to 2008

Variable = VE FORMS

Element = 01 - 99

This counts the number of vehicles in transport involved in the crash. Legally parked vehicles are not included.

Note: In the case of a hit-and-run crash, a Vehicle-Driver form and a Person Level form for the driver are filled out. When the information about the vehicle-driver or person is not known -- which is often the case with hit-and-runs -- the values are coded as unknown.

1976 to 1981

Variable = VE FORMS

Element = 00 - 99

This counts the Vehicle forms submitted, see note on vehicles below. It is unlikely that the number of vehicles involved in the crash is greater than the Number of Vehicle Forms plus two.

Note: In the event of a hit-and-run crash, if the vehicle information was not known, then **no** vehicle form was filled out. Likewise, if no information was known on the person level, usually the driver of the unknown vehicle, then a Person Level form was **not** filled out. The result is that the number of unknowns is much smaller for this time period than 1982 and later.

1976 to 1981

Variable = VEHICLES

Element = 01 - 99

This counts the number of vehicles in transport involved in the crash. Legally parked vehicles are not included.

Vehicle Forms Submitted (Number of) (Continued)

Notes: The count includes only motor vehicles in transport. Motor vehicles are considered to be "in transport" when they are in motion on the trafficway or on the roadway. **Do not include legally parked vehicles.** Be careful; the police officer may incorrectly refer to a vehicle stopped or left on the roadway as "parked."

The count must be the number of motor vehicles involved in the crash; that is, a Vehicle Level form must be submitted for all motor vehicles involved in the crash regardless of whether the motor vehicle was a hit-and-run vehicle, an involved motor vehicle that had left the scene of the crash, etc. Refer to the instructions under HIT-AND-RUN.

2009 and later

Variable = VE_TOTAL

Element = 001 - 999

Note: The element has been changed to 3 numeric format from 2 numeric format for VE_FORMS.

2005 to 2008

Variable = VE_TOTAL

Element = 01 - 99

This counts the all of vehicles in the crash. This includes the vehicles in transport which are documented in the Vehicle File and the vehicles not in transport which are documented in the Vehnit File. This variable only appears in the Accident File. The Vehnit File does not exist prior to 2005.

Vehicle Identification Number

1975 and later

Variable =

VIN The first [12 (1994 and later)] [10 (1975 – 93)] characters of the vehicle identification number (VIN). The vehicle manufacturers use the VIN to describe certain characteristics of a vehicle and to assign a serial number to the vehicle. VINA is a software program, maintained by R. L. Polk & Co. that deciphers the VIN for 1966 and newer vehicles that are within the scope of the program. In FARS, the VINA program uses analyst-coded vehicle make, model year and the VIN as input values and returns decoded values for automobiles, trucks, and motorcycles. Vehicle type, determined by the analyst-coded body type, is also used as input to facilitate the program processing. Many variables decoded from the VIN have "VIN" as the first part of their names. Some of the results from the VINA program are used as edit checks for these data.

Element = 00000000000000000 - No VIN Required (since 2009)

Variables = VIN_1 ... VIN_12 The 1st to 12th character of the vehicle identification number

Starting in 1981, the Vehicle Identification Numbers were required to conform to an international standard. Some of the highlights of those standards appear in the following pages. For vehicles built prior to 1981 one may consult the National Automobile Theft Bureau's publication *Passenger Vehicle Identification Manual* for the year in question. The VINA program developed by R. L. Polk & Co. is capable of decoding the VIN for model years 1961 and later.

The first character of the VIN usually identifies the country or Nation of Origin; the most popular are:

```
VIN_1 = 1 - U.S.
2 - Canada
3 - Mexico
J - Japan
```

K - KoreaL - TaiwanS - England

VF - France (V for Europe, F for France)

W - West Germany

Y - SwedenZ - Italy

Vehicle Identification Number (Continued)

1981 and later

The second and third characters of the VIN, more or less, identify the make of the vehicle; the most popular **AUTOMOBILE** makes are:

 $VIN_2|VIN_3 =$

F3 - PEUGEOT 2A - AVANTI A3 - MITSUBISHI $FA - FORD (IF VIN_1 = 1)$ FA - FIAT (IF VIN 1 = Z)AB - ISUZU AJ - JAGUAR FF - FERRARI AM - MASERATI (IF VIN 1 = Z)FR - PININFARINA AM - AMERICAN MOTORS (IF G1 - CHEVROLET VIN 1 = 1**G2 - PONTIAC** AR - ALPHA ROMEO G3 - OLDSMOBILE AW - AUDI G4 - BUICK **AX - STERLING** G6 - CADILLAC B3 - DODGE **G8 - SATURN** BA - BMW H4 - ACURA **BB - BERTONE** HM - HONDA C3 - CHRYSLER JC - JEEP CA - ROLLS ROYCE LN - LINCOLN CC - LOTUS M1 - MAZDA CE - DELOREAN ME - MERCURY CF - ASTON MARTIN MH - HYUNDAI **DB - MERCEDES BENZ** N1 - NISSAN E3 - EAGLE P3 - PLYMOUTH F1 - EAGLE MEDALLION (IF PO - PORSCHE VIN 1 V SEE S3 - SAAB RENAULT) S3 - SUZUKI T2 - TOYOTA $F1 - MERKUR (IF VIN_1 = W)$ F1 - RENAULT (IF VIN 1 = VV1 - VOLVO SEE EAGLE **VW - VOLKSWAGEN** MEDALLION) $F1 - SUBARU (IF VIN_1 = J)$

Vehicle Identification Number (Continued)

1981 and later

The model year of the vehicle is usually the tenth character. The values are:

VIN_10 =		
	L - 1990	Y - 2000
A - 1980	M - 1991	1 - 2001
B - 1981	N - 1992	2 - 2002
C - 1982	P - 1993	3 - 2003
D - 1983	R - 1994	4 - 2004
E - 1984	S - 1995	5 - 2005
F - 1985	T - 1996	6 - 2006
G - 1986	V - 1997	7 - 2007
H - 1987	W - 1998	8 - 2008
J - 1988	X - 1999	9 - 2009
K - 1989		

1981 and later

Variable = VIN_LNGT This is the actual length of the vehicle identification number

Element = 1 - 17 - Actual value

99 - Unknown VIN length

Vehicle Make

This is repeated in the Person file.

1991 and later

Variable = MAKE

Element = [In numerical order]

01 - American Motors	32 - Audi	69 - Other Imports
02 - Jeep	33 - Austin/Austin Healey	Aston Martin
Kaiser-Jeep	34 - BMW	Bentley
Willys Jeep	35 - Datsun	Bertone
03 - AM General	Nissan	Bricklin
06 - Chrysler	36 - Fiat	Citroen
07 - Dodge	37 - Honda	DeLorean
08 - Imperial	38 - Isuzu	Desta
09 - Plymouth	39 - Jaguar	Ferrari
10 - Eagle	40 - Lancia	Gazelle
12 - Ford	41 - Mazda	Hillman
13 - Lincoln	42 - Mercedes-Benz	Jensen
14 - Mercury	43 - MG	Lada
18 - Buick	44 - Peugeot	Lamborghini
18 - Opel	45 - Porsche	Lotus
19 - Cadillac	46 - Renault	Maserati
20 - Chevrolet	47 - Saab	Maybach
21 - Oldsmobile	48 - Subaru	Mini Copper
22 - Pontiac	49 - Toyota	Morgan
23 - GMC	50 - Triumph	Morris
24 - Saturn	51 - Volvo	Reliant (British)
25 - Grumman	52 - Mitsubishi	Rolls-Royce
29 - Other Domestic	53 - Suzuki	Simca
Avanti	54 - Acura	Singer
Checker	55 - Hyundai	Spyker
DeSoto	56 - Merkur	Sunbeam
Excalibur	57 - Yugo	TVR
Hudson	58 - Infiniti	70 - BSA
Packard	59 - Lexus	71 - Ducati
Panoz	60 - Daihatsu	72 - Harley-Davidson
Saleen	61 - Sterling	73 - Kawasaki
Studebaker	62 - Land Rover	74 - Moto Guzzi
Stutz	63 - KIA	75 - Norton
30 - Volkswagen	64 - Daewoo	76 - Yamaha
31 - Alfa Romeo		

1991 and later

80 - Brockway	89 - White/Autocar	Divco
81 - Diamond Reo	White GMC	Hino
Reo	90 - Bluebird	Mid Bus
82 - Freightliner	91 - Eagle Coach	Neoplan
83 - FWD	92 - Gillig	Orion
84 - International Harvester	93 - MCI	Oshkosh
Navistar	94 - Thomas Built	Scania
85 - Kenworth	98 - Other Make	Sterling
86 - Mack	Auto-Union-DKW	UD
87 - Peterbilt	Carpenter	Van Hool
88 - Iveco Magirus	Collins Bus	Western Star
	DINA	99 - Unknown Make

1991 and later

Variable = MAKE

Element = [In alphabetical order]

71 - Ducati 54 - Acura 40 - Lancia 31 - Alfa Romeo 10 - Eagle 62 - Land Rover 03 - AM General 91 - Eagle Coach 59 - Lexus 29 - Excalibur 01 - American Motors 13 - Lincoln 69 - Ferrari 69 - Aston Martin 69 - Lotus 32 - Audi 36 - Fiat 86 - Mack 33 - Austin/Austin Healey 12 - Ford 69 - Maserati 29 - Avanti 82 - Freightliner 69 - Maybach 98 - Auto-Union-DKW 83 - FWD 41 - Mazda 69 - Bentley 69 - Gazelle 93 - MCI 92 - Gillia 42 - Mercedes-Benz 69 - Bertone 90 - Bluebird 23 - GMC 14 - Mercury 34 - BMW 25 - Grumman 56 - Merkur 98 - Mid Bus 69 - Bricklin 72 - Harley-Davidson 80 - Brockway 69 - Hillman 69 - Mini Cooper 70 - BSA 98 - Hino 43 - MG 37 - Honda 18 - Buick 52 - Mitsubishi 19 - Cadillac 29 - Hudson 69 - Morgan 98 - Carpenter 55 - Hyundai 69 - Morris 29 - Checker 08 - Imperial 74 - Moto Guzzi 20 - Chevrolet 58 - Infiniti 84 - Navistar 06 - Chrysler 84 - International Harvester 98 - Neoplan 69 - Citroen 38 - Isuzu 35 - Nissan 98 - Collins Bus 88 - Iveco Magirus 75 - Norton 39 - Jaguar 64 - Daewoo 21 - Oldsmobile 18 - Opel 60 - Daihatsu 69 - Jensen 35 - Datsun 02 - Jeep 98 - Orion 02 - Kaiser-Jeep 69 - DeLorean 98 - Oshkosh 29 - DeSoto 73 - Kawasaki 69 - Other Imports 85 - Kenworth 29 - Other Domestic 69 - Desta 81 - Diamond Reo 63 - KIA 98 - Other Make 29 - Packard 98 - DINA 69 - Lada 69 - Lamborghini 29 - Panoz 98 - Divco 07 - Dodge 87 - Peterbilt

1991 and later

44 - Peugeot	69 - Singer	69 - TVR
09 - Plymouth	69 - Spyker	98 - UD
22 - Pontiac	61 - Sterling	99 - Unknown Make
45 - Porsche	98 - Sterling	98 - Van Hool
69 - Reliant (British)	29 - Studebaker	30 - Volkswagen
46 - Renault	29 - Stutz	51 - Volvo
69 - Rolls-Royce	48 - Subaru	98 - Western Star
81 - Reo	69 - Sunbeam	89 - White/Autocar
47 - Saab	53 - Suzuki	89 - White GMC
29 - Saleen	94 - Thomas Built	02 - Willys Jeep
24 - Saturn	49 - Toyota	76 - Yamaha
98 - Scania	50 - Triumph	57 - Yugo
69 - Simca	•	_

1975 to 1990

Variable = MAKE

Element = [In numerical order]

01 - American Motors 02 - Jeep 03 - AM General 06 - Chrysler 07 - Dodge 08 - Imperial 09 - Plymouth	35 - Datsun 36 - Fiat 37 - Honda 38 - Isuzu 39 - Jaguar 40 - Lancia 41 - Mazda	58 - Infiniti (Not before 1988) 59 - Other Imports 60 - BSA 61 - Ducati 62 - Harley-Davidson 63 - Kawasaki
Ŭ ,	42 - Mercedes-Benz	64 - Moto Guzzi
1988) 12 - Ford 13 - Lincoln 14 - Mercury 18 - Buick 19 - Cadillac 20 - Chevrolet 21 - Oldsmobile 22 - Pontiac 23 - GMC 29 - Other Domestic 30 - Volkswagen 31 - Alfa Romeo	43 - MG 44 - Peugeot 45 - Porsche 46 - Renault 47 - Saab 48 - Subaru 49 - Toyota 50 - Triumph 51 - Volvo 52 - Mitsubishi (Not before 1982) 53 - Suzuki (Not before 1987)	65 - Norton 67 - Yamaha 69 - Other Motor Cycle 70 - Moped 80 - Brockway 81 - Diamond Reo 82 - Freightliner 83 - FWD 84 - International Harvester 85 - Kenworth 86 - Mack 87 - Peterbilt 88 - White
32 - Audi 33 - Austin-Healey	57 - Lexus (Not before 1988)	95 - Other Truck/Bus 98 - Other Make 99 - Unknown Make

Note: For 1986 and earlier data, one may have to refer to the first several values, 01-09, with a single digit rather than a double digit with a leading "0" zero, e.g., 6 for Chrysler rather than 06 for Chrysler. This may be system-dependent.

1975 to 1990

Variable = MAKE

Element = [In alphabetical order]

31 - Alfa Romeo 03 - AM General 01 - American Motors 32 - Audi 33 - Austin-Healey 34 - BMW 80 - Brockway 60 - BSA 18 - Buick 19 - Cadillac 20 - Chevrolet 06 - Chrysler 35 - Datsun 81 - Diamond Reo 07 - Dodge 61 - Ducati 10 - Eagle (Not before 1988) 36 - Fiat 12 - Ford 82 - Freightliner 83 - FWD 23 - GMC	1990) 84 - International Harvester 38 - Isuzu 39 - Jaguar 02 - Jeep 63 - Kawasaki 85 - Kenworth 40 - Lancia 57 - Lexus (Not before 1990) 13 - Lincoln 86 - Mack 41 - Mazda 42 - Mercedes-Benz 14 - Mercury 43 - MG 52 - Mitsubishi (Not before 1982) 70 - Moped	47 - Saab 48 - Subaru 53 - Suzuki (Not before 1987) 49 - Toyota 50 - Triumph 99 - Unknown Make 30 - Volkswagen 51 - Volvo 88 - White
23 - GMC 62 - Harley-Davidson	64 - Moto Guzzi 65 - Norton	67 - Yamaha

Note: For 1986 and earlier data, one may have to refer to the first several values, 01-09, with a single digit rather than a double digit with a leading "0" zero, e.g., 6 for Chrysler rather than 06 for Chrysler. This may be system-dependent.

Vehicle Maneuver

1982 and later

Variable = VEH_MAN

Element = 01 - Going Straight

02 - Slowing or Stopping in Traffic Lane

03 - Starting in Traffic Lane

04 - Stopped in Traffic Lane

05 - Passing or Overtaking another Vehicle

06 - Leaving a Parked Position

07 - Parked

08 - Entering a Parked Position

09 - Maneuvering to Avoid

10 - Turning Right: Right Turn on Red Permitted

11 - Turning Right: Right Turn on Red Not Permitted

12 - Turning Right: Right Turn on Red Not Applicable or Not Known if Permitted

13 - Turning Left

14 - Making a U-Turn

15 - Backing Up (not parking)

16 - Changing Lanes or Merging

17 - Negotiating a Curve

98 - Other

99 - Unknown

VEH_MAN is the maneuver that the driver was executing just prior to entering a crash situation. For the maneuver that the driver executed to attempt to avoid the crash, see the variable AVOID under Crash Avoidance Maneuver.

Vehicle Make/Vehicle Model

1991 and later

The make data is concatenated with the model data to form the make-model variable. The first two digits identify the make, the last three digits identify the model. If one needs to select cars based on make and model the variable of choice is VINA MOD rather than MAK MOD.

Variable = MAK MOD

Element =

01 American Motors* (AMER)	02 Jeep* (Includes Willys**/Kaiser-Jeep)	
*Note: Alliance, Encore, Premier (including L, DL	(Cont.) (AMER)	
and Limited) is coded under Renault (46).	*Note: Jeep DJ-Series are coded under Make 03,	
Automobiles	Model 466. **Note: Willys Jeep can be coded 401, or 999.	
01001 AMER Rambler/American		
01002 AMER Rebel/Matador/Marlin	SUV/Light Trucks (Cont.)	
01003 AMER Ambassador	02405 AMER Liberty	
01004 AMER Pacer	02406 AMER Commander	
01005 AMER AMX	02421 AMER Cherokee (thru 1983)	
01006 AMER Javelin	02431 AMER Grand Wagoneer	
01007 AMER Hornet/Concord	02481 AMER Pickup	
01008 AMER Spirit/Gremlin	02482 AMER Comanche	
01009 AMER Eagle	02498 AMER Other	
01010 AMER Eagle SX-4	02499 AMER Unknown	
01398 AMER Other		
01399 AMER Unknown	03 AM General (AMGN)	

02 Jeep* (Includes Willys**/Kaiser-Jeep) (AMER)

*Note: Jeep DJ-Series are coded under Make 03, 03402 AMGN Hummer Model 466.

SUV/Light Trucks

02401 AMER CJ-2/CJ-3/CJ-4 02402 AMER CJ-5/CJ-6/CJ-7/CJ-8 02403 AMER YJ Series/Wrangler 02404 AMER Cherokee (1984-on)

SUV/Light Trucks

03401 AMGN Dispatcher

03421 AMGN Hummer (SUV from 1993-2003: see 03431 for 2004-on)

(for Pickup see 03481)

03431 AMGN Hummer (2004-on; see 03421 for 1993-2003)

03466 AMGN Dispatcher

^{**}Note: Willys Jeep can be coded 401, or 999.

1991 and later

03 AM General (Cont.) (AMGN)	06 Chrysler/DaimlerChrysler (Cont.) (CHRY)
SUV/Light Trucks	
03481 AMGN Hummer (Pickup) (for SUV	Automobiles (Cont.)
see 03421 for 1993-2003;	06031 CHRY TC (Maserati Sport)
see 03431 for 2004-on)	06035 CHRY Conquest
03498 AMGN Other	06041 CHRY Concorde
03499 AMGN Unknown	06042 CHRY LHS
	06043 CHRY Sebring
Medium/Heavy Trucks	06044 CHRY Cirrus
	06050 CHRY Executive
(Military off-road)	06051 CHRY 300M 300/300C
03898 AMGN Utalia avia	06052 CHRY PT Cruiser
03899 AMGN Unknown	06053 CHRY Prowler (2002-on) (1997,
Buses	1999-2001 see 09 Plymouth) 06054 CHRY Pacifica
03983 AMGN Rear engine, flat front	06055 CHRY Crossfire
03988 AMGN Other	06398 CHRY Other
03989 AMGN Unknown	06399 CHRY Unknown
Vehicles	SUV/Light Trucks
03998 AMGN Other	06441 CHRY Town & Country
03999 AMGN Unknown (AM GENERAL)	06442 CHRY Voyager (2000-on) (1984-
	2000 see 09 Plymouth)
06 Chrysler/DaimlerChrysler (CHRY)	06499 CHRY Unknown
	Vahialaa
Automobiles	Vehicles 06999 CHRY Unknown (CHRYSLER)
06009 CHRY Cordoba	
06010 CHRY New Yorker (thru 1978)/	
Newport/5 th Avenue/ Imperial (1979-1983) (excludes all	or bodge (bobb)
(1979-1983) (excludes all FWD)	Automobiles
•	07001 DODG Dart
	07002 DODG Coronet/Magnum/Charger
5 th Avenue	(thru 1978)
06015 CHRY Laser	07003 DODG Polara/Monaco/Royal
06016 CHRY LeBaron	Monaco
06017 CHRY LeBaron GTS/GTC	

1991 and later

07 Dodge (Cont.) (DODG)	07 Dodge (Cont.) (DODG)
Automobiles (Cont.)	SUV/Light Trucks (Cont.)
07004 DODG Viper	07421 DODG Ramchager
07005 DODG Challenger	07422 DODG Durango (2004-on; see
07006 DODG Aspen	07402 for 1998-2003)
07007 DODG Diplomat	07441 DODG Vista Van
07008 DODG Omni/Charger (1983-on)	07442 DODG Caravan
07009 DODG Mirada	07461 DODG B-Series Van/Ram Van/
07010 DODG St. Regis	Ram Wagon
07011 DODG Aries (K)	07462 DODG Sprinter
07012 DODG 400	07470 DODG Van derivative
	07471 DODG D50, Colt Pickup,
pickup)	Ram 50/Ram 100
07014 DODG 600	07472 DODG Dakota
07015 DODG Daytona	07481 DODG D-W Series Pickup
07016 DODG Lancer	07482 DODG Ram Pickup
07017 DODG Shadow	07498 DODG Other
07018 DODG Dynasty	07499-DODG Unknown
07019 DODG Spirit 07020 DODG Neon	Motorhome
07020 DODG Neon	07850 DODG Motorhome
07021 DODG Magnum 07024 DODG Charger	07030 DODG Motornome
07025 DODG Caliber	Medium/Heavy Trucks
07033 DODG Challenger	07881 DODG CBE
07034 DODG Colt (includes 2WD Vista)	07882 DODG COE low-entry
07035 DODG Conquest	07883 DODG COE high-entry
07039 DODG Stealth	07884 DODG Unknown engine location
07040 DODG Monaco	07890 DODG COE entry position unknown
07041 DODG Intrepid	07898 DODG Other
07042 DODG Avenger	07899 DODG Unknown
07043 DODG Stratus	
07398 DODG Other	Buses
07399 DODG Unknown	07981 DODG Conventional (engine out front)
SUV/Light Trucks	07988 DODG Other
07401 DODG RaiderSport	
07402 DODG Durango (1998-2003 only;	Vehicles
see 07422 for 2004-on)	07998 DODG Other
·	07999 DODG Unknown (DODGE)

1991 and later

08 Imperial (CHRY)	09 Plymouth (Cont.) (PLYM)
Automobiles 08010 CHRY Imperial 08398 CHRY Other 08399 CHRY Unknown	SUV/Light Trucks 09421 PLYM Trailduster 09441 PLYM Vista Van 09442 PLYM Voyager (minivan) (2001-on, see 06 Chrysler)
09 Plymouth (PLYM)	09461 PLYM Van full-size (B-Series)
Automobiles 09001 PLYM Valiant/Scamp/ Duster (thru 1976) 09002 PLYM Satellite/Belvedere	09471 PLYM Arrow pickup (foreign) 09498 PLYM Other 09499 PLYM Unknown Vehicles 09998 PLYM Other
09003 PLYM Fury (Fury Gran thru 1978) 09004 PLYM Gran Fury (1980-on)	09999 PLYM Unknown (PLYMOUTH)
09005 PLYM Barracuda	
09006 PLYM Volare	10 Eagle* (EGIL)
09007 PLYM Caravelle	*Note: Eagle model listed under American Motors.
09008 PLYM Horizon/Turismo	Automobiles
09011 PLYM Reliant(K) 09013 PLYM Scamp (car-based pickup)	10034 EGIL Summit (excludes wagon)
09013 PLYM Scamp (car-based pickup)	10037 EGIL Talon
09019 PLYM Acclaim	10040 EGIL Premier
09020 PLYM Neon (since 2002, see 07	10041 EGIL Vision
Dodge)	10044 EGIL Medallion
09031 PLYM Cricket	10045 EGIL Summit Wagon
09032 PLYM Arrow	10398 EGIL Other
09033 PLYM Sapporo	10399 EGIL Unknown
09034 PLYM Champ/Colt import (includes	(5000)
2WD Vista)	12 Ford (FORD)
09035 PLYM Conquest 09037 PLYM Laser 09038 PLYM Breeze 09039 PLYM Prowler (2002-on, see 06 Chrysler) 09398 PLYM Other 09399 PLYM Unknown	Automobiles 12001 FORD Falcon 12002 FORD Fairlane 12003 FORD Mustang/Mustang II 12004 FORD Thunderbird (all sizes) 12005 FORD LTD II

1991 and later

12 Ford (Cont.) (FORD)	12 Ford (Cont.) (FORD)
Andrewal Ham (Oamt)	OLDVII in La Tarrella (Ocaria)
Automobiles (Cont.)	SUV/Light Trucks (Cont.)
· · · · · · · · · · · · · · · · · · ·	12442 FORD Windstar
sizes)	12443 FORD Freestar
12007 FORD Ranchero	12461 FORD E-Series Van/Econoline
12008 FORD Maverick	12470 FORD Van derivative
12009 FORD Pinto	12471 FORD Ranger 12472 FORD Courier
12010 FORD Torino/Gran Torino/Elite 12011 FORD Granada	
12011 FORD Granada 12012 FORD Fairmont	12473 FORD Explorer Sport Trac
12012 FORD Failmont 12013 FORD Escort/EXP/ZX2	12481 FORD F-Series Pickup 12498 FORD Other
12013 FORD ESCOIVEAP/2A2 12015 FORD Tempo	12499 FORD Unknown
12013 FORD Tempo 12016 FORD Crown Victoria	12499 FORD UTKNOWN
12010 FORD Clown Victoria 12017 FORD Taurus	Motorhome
12017 FORD Fadius 12018 FORD Probe	12850 FORD Motorhome
12010 FORD Flobe 12021 FORD Five Hundred	12030 I OND Motornome
12022 FORD Freestyle	Medium/Heavy Trucks
12023 FORD Fusion	12880 FORD Pickup (pickup-style only –
12031 FORD English Ford	over 10,000 lbs)
12032 FORD Fiesta	12881 FORD CBE
12033 FORD Festiva	12882 FORD COE low-entry
12034 FORD Laser	12883 FORD COE high-entry
12035 FORD Contour	12884 FORD Unknown engine location
12036 FORD Aspire	12890 FORD COE entry position unknown
12037 FORD Focus	12898 FORD Other
12038 FORD GT	12899 FORD Unknown
12398 FORD Other	
12399 FORD Unknown	Buses
	12981 FORD Conventional (engine out
SUV/Light Trucks	front)
12401 FORD Bronco (thru 1977)/ Bronco	12988 FORD Other
II/Explorer/ Explorer Sport	
12402 FORD Escape	Vehicles
12421 FORD Bronco fullsize (1978-on)	12998 FORD Other
12422 FORD Expediton	12999 FORD Unknown (FORD)
12423 FORD Excursion	
12441 FORD Aerostar	

1991 and later

13 Lincoln (LINC)

Automobiles

13001 LINC Continental (thru 1981)/ Town Car

13002 LINC Mark

13005 LINC Continental (1982-on)

13011 LINC Versailles

13012 LINC LS

13013 LINC Zephyr

13398 LINC Other

SUV/Light Trucks

13401 LINC Aviator

13421 LINC Navigator

13481 LINC Blackwood

13482 LINC Mark LT

13499 LINC Unknown

Vehicles

13999 LINC Unknown (LINCOLN)

14 Mercury (Merkur: See "56") (MERC)

Automobiles

14002 MERC Cyclone

14003 MERC Capri-domestic (1967 see

14008)

14004 MERC Cougar/XR7 (1967-1997)

14006 MERC Marquis/ Monterey (car

version; for van version 2004 on see code

14444) /Grand Marguis

14008 MERC Comet

14009 MERC Bobcat

14010 MERC Montego(prior to 1976; for

2005 on see code 14020)

14011 MERC Monarch

14012 MERC Zephyr

(Continued on Next Page)

14 Mercury (Merkur: See "56") (Cont.) (MERC)

Automobiles (Cont.)

14013 MERC Lynx/LN7 14015 MERC Topaz

14017 MERC Sable

14020 MERC Montego (2005 on)

14021 MERC Milan

14031 MERC Capri-foreign

14033 MERC Pantera-foreign

14036 MERC Tracer

14037 MERC Mystique

14038 MERC Cougar (1999-2002)

14039 MERC Marauder

14398 MERC Other

14399 MERC Unknown

SUV/Light Trucks (Cont.)

14401 MERC Mountaineer

14402 MERC Mariner

14443 MERC Villager

14444 MERC Monterey (van version; for car version prior to 2004 see code 14006.)

14498 MERC Other

14499 MERC Unknown

Vehicles

14999 MERC Unknown (MERCURY)

18 Buick (BUIC)

Automobile (Cont.)

18001 BUIC Special/Skylark

18002 BUIC LeSabre/Centurion/Wildcat

18003 BUIC Electra/Electra 225/ Park

Avenue (1991-on)

1991 and later

18 Buick (BUIC)	19 Cadillac	(Cont.)	(CADI)
------------	-------	-------------	---------	-------	---

Automobile	Automobiles (Cont.)
18004 BUIC Roadmaster	19006 CADI Commercial Series
18005 BUIC Riviera	19009 CADI Allante
18007 BUIC Century	19014 CADI Seville
18008 BUIC Apollo/Skylark	19016 CADI Cimarron
18010 BUIC Regal (RWD only)	19017 CADI Catera
18012 BUIC Skyhawk	19018 CADI CTS
18015 BUIC Skylark(1976-1985)	19019 CADI XLR
18018 BUIC Somerset/Skylark	19020 CADI SRX
18020 BUIC Regal (FWD)	19021 CADI STS
18021 BUIC Reatta	19022 CADI DTS
18022 BUIC LaCrosse	19398 CADI Other
18023 BUIC Lucerne	19399 CADI Unknown
18031 BUIC Opel Kadett	

SUV/Light Trucks

19421 CADI Escalade/ESV (from 2004-on; see 19431 for 2003) 19431 CADI Escalade ESV 19480 CADI Escalade EXT 19499 CADI Unknown

SUV/Light Trucks

18398 BUIC Other

18032 BUIC Opel Manta

18034 BUIC Opel Isuzu

18399 BUIC Unknown

18033 BUIC Opel GT

18401 BUIC Rendezvous	
18402 BUIC Rainier	
18441 BUIC Terraza	
18499 BUIC Unknown	

Vehicles

19999 CADI Unknown (CADILLAC)

20 Chevrolet (CHEV)

Vehicles Automobiles

18999 BUIC Unknown (BUICK)	20001 CHEV Chevelle/Malibu (thru 1983)
----------------------------	--

20002 CHEV Impala/Caprice 19 Cadillac (CADI) 20004 CHEV Corvette

13 Gadillac (GADI)	20004 OF ILV OUTVERS
	20006 CHEV Corvair
Automobiles	20007 CHEV El Camino

19003	CADI	Deville/Fleetwood	(except	20008 CHEV	′ Nova (thru ′	1979)
-------	------	-------------------	---------	------------	----------------	-------

19004 CADI Limousine	20010 CHEV Monte Carlo (thru 1988)
----------------------	------------------------------------

19005 CADI Eldorado 20011 CHEV Vega

1991 and later

20 Chevrolet (Cont.)	(CHEV)	20 Chev	rolet (Cont.)	(CHEV)	
Automobiles (Cont.)		SUV/Lig	ht Truc	ks (Cont.)		
20012 CHEV Monza		20444 0	NUEV/ A	atra Van		
20013 CHEV Chevette 20015 CHEV Citation				stro Van umina APV		
20016 CHEV Cavalier		20442 C 20443 C				
20017 CHEV Celebrity		20444 C				
20019 CHEV Beretta/Cors	sica			S-Series Var	า	
20020 CHEV Lumina				-Series Var		
20022 CHEV Cobalt		20470 C	HEV V	an derivativ	⁄e	
20023 CHEV HHR				-10/T-10 pi	ckup	
20031 CHEV Spectrum		20472 C				
20032 CHEV Nova/Geo P	-			olorado (sir	•	_
20033 CHEV Sprint/Geo S		20481	_	HEV	C,K,R,V-Se	ries
20034 CHEV Geo Metro/N	√letro	pickup/S				
20035 CHEV Geo Storm 20036 CHEV Monte Carlo	(1005 on)	20482 C 20498 C		valanche		
20037 CHEV Malibu/Malib		20498 C	_			
20038 CHEV SSR	ou iviann	20433 0		TIKITOWIT		
20039 CHEV Aveo		Motorho	me			
20398 CHEV Other			_	lotorhome		
20399 CHEV Unknown						
		Medium/	/Heavy	Trucks		
SUV/Light Trucks		20881 C	_			
20401 CHEV S-10 I					•	
(2002 only; for 2003-on, s				OE high-en		
20402 CHEV Geo Tracker					gine location	
20403 CHEV TrailBlaze	er (2003-on; for	20890 C 20898 C			osition unkno	wn
2002, see 20401) 20404 CHEV Equinox		20899 C				
20421 CHEV Fullsize Blaz	zer/Tahoe	20099 C		TIKITOWIT		
20422 CHEV Suburban (f		Buses				
20431 for 1950-2003)	2001 011, 000		CHEV	Convention	nal (engine	out
20431 CHEV Suburban	(from 1950-2003;				(=::3:::2	
see 20422 for 2004-on)	,	20988 C	CHEV O	ther		

1991 and later

20 Chevrolet (Cont.) (CHEV) 22 Pontiac (Cont.) (PONT)

Vehicles Automobiles

20998 CHEV Other 22002 PONT Bonneville/Catalina/

20999 CHEV Unknown (CHEVROLET) Parisienne

22005 PONT Fiero

21 Oldsmobile (OLDS) 22008 PONT Ventura/GTO

Automobiles 22009 PONT Firebird/Trans AM 22010 PONT Grand Prix (RWD)

21001 OLDS Cutlass (RWD-only) 22011 PONT Astre

21002 OLDS Delta 88/LSS 22012 PONT Sunbird (thru 1980; 1985-on,

21003 OLDS Ninety-Eight/Regency see 22016)

21005 OLDS Toronado 22013 PONT T-1000/1000 21006 OLDS Commercial Series 22015 PONT Phoenix

21012 OLDS Starfire 22016 PONT Sunbird (1985-1994)/ J-

 21015 OLDS Omega
 2000/Sunfire (1995-on)

 21016 OLDS Firenza
 22017 PONT 6000

 21017 OLDS Ciera
 22018 PONT Grand AM

21018 OLDS Calais 22020 PONT Grand Prix (FWD)

21020 OLDS Cutlass (FWD) 22022 PONT G6 21021 OLDS Achieva/Alero 22023 PONT Solstice

21022 OLDS Aurora 22031 PONT LeMans (1988-on)

21023 OLDS Intrigue 22032 PONT Vibe 21398 OLDS Other 22398 PONT Other 21399 OLDS Unknown 22399 PONT Unknown

SUV/Light Trucks
21401 OLDS Bravada
21441 OLDS Silhouette

SUV/Light Trucks
22401 PONT Aztek
22403 PONR Torrent

21499 OLDS Unknown 22441 PONT Trans Sport/Montana/SV6

22499 PONT Unknown

Vehicles

21999 OLDS Unknown (OLDSMOBILE) Vehicles

22999 PONT Unknown (**PONTIAC**)

22 Pontiac (PONT)

23 GMC (GMC)

Automobiles Automobiles

22001 PONT LeMans/Tempest (thru 1970) 23007 GMC Caballero

1991 and later

23 GMC (Cont.) (GMC)	23 GMC (Cont.) (GMC)
SUV/Light Trucks	Vehicles
23401 GMC Jimmy/Typhoon/Envoy	23998 GMC Other
23421 GMC Fullsize Jimmy/Yukon	23999 GMC Unknown (GMC)
23422 GMC Suburban/Yukon XL (2004-on; see 20431 for 1950-2003)	24 Saturn (STRN)
23431 GMC Suburban/Yukon XL (2000-	
on) (1950-2003 only; see 23422 for 2004-	Automobiles
on)	24001 STRN SL
23441 GMC Safari (Minivan)	24002 STRN SC
23461 GMC G-Series van/Savana	24003 STRN SW
23466 GMC P-Series van	24004 STRN EV1/EGV1
23470 GMC Van derivative	24005 STRN LS
23471 GMC S15/T15/Somona	24006 STRN LW
23472 GMC Canyon	24007 STRN Ion
23481 GMC C,K,R,V-Series pickup/Sierra	24008 STRN Sky
23498 GMC Other	24009 STRN Aura
23499 GMC Unknown	24398 STRN Other
	24399 STRN Unknown
Motorhome	
23850 GMC Motor Home	SUV/Light Trucks
	24401 STRN Vue
Medium/Heavy Trucks	24441 STRN Relay
23881 GMC CBE	24499 STRN Unknown
23882 GMC COE low-entry	
23883 GMC COE high-entry	Vehicles
23884 GMC Unknown engine location	24999 STRN Unknown (SATURN)
23890 GMC COE entry position unknown	OF Commence (Commence Olege (CDUM)
23898 GMC Other	25 Grumman/Grumman-Olson (GRUM)
23899 GMC Unknown	CUIV//Light Trucks
Buses	SUV/Light Trucks 25401 GRUM LLV
	25441 GRUM Step-in van
23981 GMC Conventional (engine out front)	25441 GROW Step-III van 25498 GRUM Other
23988 GMC Other	25499 GRUM Unknown
2000 GIVIO OTHEI	ZUTUU UIKIIUWII

1991 and later

25 Grumman/Grumman-Olson (Cont.) 30 Volkswagen (VOLK) (GRUM)

Automobiles

Medium/Heavy Trucks

25881 GRUM CBE

25882 GRUM COE low-entry

Automobiles

30032 VOLK Beetle 1300/1500

30033 VOLK Super Beetle

30034 VOLK 411/412

25883 GRUM COE high-entry 30035 VOLK Squareback/Fastback

30036 VOLK Rabbit
Medium/Heavy Trucks (Cont.)
30037 VOLK Dasher
30038 VOLK Scirocco
30038 VOLK Scirocco
30038 VOLK Scirocco
30040 VOLK Jetta
30041 VOLK Quantum

25899 GRUM Unknown 30042 VOLK Golf/Cabriolet/Cabrio/GTI

30043 VOLK Rabbit pickup

Buses 30044 VOLK Fox 25983 GRUM Flat front, rear engine 30045 VOLK Corrado 30046 VOLK Passat 30047 VOLK New Beetle Vehicles 30048 VOLK Phaeton 25999 GRUM Unknown 30051 VOLK Fos

25999 GRUM Unknown 30051 VOLK Eos (GRUMMAN/GRUMMAN-OLSON) 30398 VOLK Other 30399 VOLK Unknown

29 Other Domestic Manufacturers

(-----) SUV/Light Trucks 30401 VOLK The Thing (181)

Automobiles 30421 VOLK Touareg

29001 ----- Studebaker/Avanti 30441 VOLK Vanagon/Camper

 29002 ------ Checker
 30442 VOLK Eurovan

 29003 ----- Panoz
 30498 VOLK Other

 29004 ----- Saleen
 30499 VOLK Unknown

29399 ----- Unknown Make Vehicles

30998 VOLK Other

30 Volkswagen (VOLK) 30999 VOLK Unknown (VOLKSWAGEN)

Automobiles

29398 ----- Other

30031 VOLK Karmann Ghia

34031 BMW 1600/1800/2000/2002

Vehicle Make/Vehicle Model (Continued)

1991 and later

31 Alfa Romeo (ALFA) 33 Austin/Austin Healey (Cont.)(AUST)

AutomobilesAutomobiles (Cont.)31031 ALFA Spider (Spyder)33035 AUST Mini/Mini Cooper/Mini Moke31032 ALFA Sports Sedan33398-AUST Other31033 ALFA Sprint/Special33399 AUST Unknown31034 ALFA GTV-6

31035 ALFA 164 (Alpha 164) **34 BMW (BMW)**

31399 ALFA Unknown

31399 ALFA Unknown

Automobiles

2 V.14: (VIIDI)

 32 Audi
 (AUDI)
 34032 BMW Coupe (before 1975)

 34033 BMW Bavarian Sedan

 Automobiles
 34034 BMW 3-Series

 32031 AUDI Super 90
 34035 BMW 5-Series

 32032 AUDI 100
 34036 BMW 6-Series

32032 AUDI 100 34036 BMW 6-Series 32033 AUDI Fox 34037 BMW 7-Series 32034 AUDI 4000 34038 BMW 8-Series 32035 AUDI 5000 34039 BMW Z3 32036 AUDI 80/90 34040 BMW Z8

32037 AUDI 200 34042 BMW Z4 32038 AUDI V-8 Quattro 34398 BMW Other 32039 AUDI Coupe Quattro 34399 BMW Unknown

32040 AUDI S4/S6

32041 AUDI Cabriolet (1994-1998) SUV/Light Trucks 32042 AUDI A6 34401 BMW X5 32043 AUDI A4 34402 BMW X3

32044 AUDI A8 34499 BMW Unknown 32045 AUDI TT

Motorcycles

 33 Austin/Austin Healey (AUST)
 34703 BMW 125-349cc

 34705 BMW 450-749cc
 34706 BMW 750cc or greater

33031 AUST Marina 34709 BMW Unknown 33032 AUST America

33033 AUST Healey Sprite Vehicles

33034 AUST Healey 100/3000 34999 BMW Unknown (**BMW**)

1991 and later

35036 NISS 510

35 Nissan/Datsun (NISS-DATS) 35 Nissan/Datsun (Cont.) (NISS-DATS)

Automobiles SUV/Light Trucks (Cont.) 35031 NISS F-10 35499 NISS Unknown 35032 NISS 200SX/240SX

35033 NISS 210/1200/ B210
35034 NISS Z-car, ZX
35035 NISS 310

Medium/Heavy Trucks
35883 NISS COE high-entry
35898 NISS Other

35037 NISS 610 **Medium/Heavy Trucks** 35038 NISS 710 35899 NISS Unknown 35039 NISS 810/Maxima

35040 NISS Roadster
35041 NISS 311/411
35999 NISS Unknown (NISSAN/DATSUN)
35042-NISS Stanza

35043 NISS Sentra 36 Fiat (FIAT) 35044-NISS Pulsar

 35045 NISS Micra
 Automobiles

 35046 NISS NX 1600/2000
 36031 FIAT 124 (coupe/sedan)

 35047 NISS Altima
 36032 FIAT 124 Spider/Racer

 35048 NISS 350-Z
 36033 FIAT Brava/131

 35049 NISS Murano
 36034 FIAT 850 (coupe/Spider)

 35050 NISS Versa
 36035 FIAT 128

 35050 NISS Versa
 36035 FIAT 128

 35398 NISS Other
 36036 FIAT X-1/9

 35399 NISS Unknown
 36037 FIAT Strada

 36398 FIAT Other
 36399 FIAT Unknown

35401 NISS Pathfinder
35402 NISS Xterra
35421 NISS Pathfinder Amada
36882 FIAT COE low-entry
35441 NISS Van
36883 FIAT COE high-entry

35442 NISS Axxess 36890 FIAT COE entry position unknown 35443 NISS Quest 36898 FIAT Other

35443 NISS Quest 36898 FIAT Other 35444 NISS Altra EV 36899 FIAT Unknown 35471 NISS Datsun/Nissan pickup

(1955-1997) Vehicles

35472 NISS Frontier (1998-on)
36998 FIAT Other
35473 NISS Titan
36999 FIAT Unknown (FIAT)
35498 NISS Other

1991 and later

37 Honda (Acura: See "54") (HOND) 37 Honda (Acura: See "54") (Cont.) (HOND)

Automobiles

37031 HOND Civic/CRX, del Sol 37032 HOND Accord

37033 HOND Prelude

Automobiles (Cont.)

37034 HOND 600 37035 HOND S2000 37036 HOND EV Plus 37037 HOND Insight 37038 HOND FCX 37039 HOND Fit 37398 HOND Other

37399 HOND Unknown

SUV/Light Trucks

37401 HOND Passport 37402 HOND CR-V 37403 HOND Element

37421 HOND Pilot 37441 HOND Odyssey 37471 HOND Ridgeline

37499 HOND Unknown

Motorcycles

37701 HOND 0-50cc 37702 HOND 51-124cc 37703 HOND 125-349cc 37704 HOND 350-449cc 37705 HOND 450-749cc 37706 HOND 750cc or greater 37709 HOND Unknown

All-Terrain Vehicles 37732 HOND 51-124cc 37733 HOND 125-349cc All-Terrain Vehicles (Cont.) 37734 HOND 350cc or greater 37739 HOND Unknown

Vehicles

37998 HOND Other

37999 HOND Unknown (HONDA)

38 Isuzu (ISU)

Automobiles 38031 ISU I-Mark 38032 ISU Impulse 38033 ISU Stylus 38398 ISU Other 38399 ISU Unknown

SUV/Light Trucks

38401 ISU Trooper/Trooper II 38402 ISU Rodeo/Rodeo Sport

38403 ISU Amigo

38404 ISU VehiCROSS

38405 ISU Axiom 38421 ISU Ascender 38441 ISU Oasis

38471 ISU P'up (pickup) 38472 ISU Hombre 38473 ISU i-280 38474 ISU i-350

38498 ISU Other 38499 ISU Unknown

1991 and later

38 Isuzu (Cont.) (ISU) 40 Lancia* (LNCI) *Note: Lancia did not import in 1980. 1982 **Medium/Heavy Trucks** last year imported. 38881 ISU CBE 38882 ISU COE low-entry Automobiles 38883 ISU COE high-entry 40031 LNCI Beta Sedan - HPE 38884 ISU Unknown engine location 40032 LNCI Zagato 38890 ISU COE entry position unknown 40033 LNCI Scorpion 38898 ISU Other 40398 LNCI Other 38899 ISU Unknown 40399 LNCI Unknown **Buses** 41 Mazda (MAZD) 38981 ISU Conventional (engine out front) 38982 ISU Front engine, flat front Automobiles 38983 ISU Rear engine, flat front 41031 MAZD RX2 38988 ISU Other 41032 MAZD RX3 41033 MAZD RX4 **Vehicles** 41034 MAZD RX7 38999 ISU Unknown (ISUZU) 41035 MAZD 323/GLC//Protégé/ Protégé5 41036 MAZD Cosmo 41037 MAZD 626 39 Jaguar (JAGU) 41038 MAZD 808 41039 MAZD Mizer **Automobiles** 39031 JAGU XJ-S, XK8, Coupe 41040 MAZD R-100 39032 JAGU XJ/XJ6/12/XJR/XJ8/XJ8L 41041 MAZD 616/618 Sedan/ Coupe 41042 MAZD 1800 39033 JAGU XK-E 41043 MAZD 929 39034 JAGU S-Type 41044 MAZD MX-6 39035 JAGU XKR 41045 MAZD Miata//MX-5 39036 JAGU X-Type 41046 MAZD MX-3

(Continued on Next Page)

39398 JAGU Other

39399 JAGU Unknown

41047 MAZD Millenia

41048 MAZD MP3 41049 MAZD RX-8 41050 MAZD Mazda6 41051 MAZD Mazda3 41052 MAZD Mazda5 41053 MAZD CX-7

1991 and later

41 Mazda (Cont.) (MAZD)	42 Mercedes-Benz (Cont.) (MERZ)
Automobiles (Cont.	Automobiles (Cont.)
41398 MAZD Other	42046 MERZ CL Class
41399 MAZD Unknown	42047 MERZ CLK
	42048 MERZ E Class (1997-on)
SUV/Light Trucks	42049 MERZ SLR
41401 MAZD Navajo	42050 MERZ R Class
41402 MAZD Tribute	42051 MERZ CLS Class
41441 MAZD MPV	42398 MERZ Other
41471 MAZD Pickup/B-Series Pickup	42399 MERZ Unknown
41498 MAZD Other	
41499 MAZD Unknown	SUV/Light Trucks
	42401 MERZ M/ML Class
Vehicles	42402 MERZ G Class
41999 MAZD Unknown (MAZDA)	42421 GL Class
	42461 MERZ Sprinter
42 Mercedes-Benz (MERZ)	42470 MERZ Van derivative
	42498 MERZ Other
Automobiles	42499 MERZ Unknown
42031 MERZ 200/220/230/240/250/260/	
280/300/320/420	Medium/Heavy Trucks
42032 MERZ 230/280 SL	42881 MERZ CBE
42033 MERZ 300/350/380/450/500/560 SL	42882 MERZ COE low-entry
42034 MERZ 350/380/420/450/560 SLC	42883 MERZ COE high-entry
42035 MERZ 280/300 SEL	42884 MERZ Unknown engine location
42036 MERZ 300/380/420/450/500/560/	7 1
SEL & 500/560, 600 SEC & 300/350 SDL	42898 MERZ Other
42037 MERZ 300/380/450 SE	42899 MERZ Unknown
42038 MERZ 600, 6.9 Sedan	
42039 MERZ 190	Buses
42040 MERZ 300	42981 MERZ Conventional (engine out
42041 MERZ 400/500E	front)
42042 MERZ C Class (1994-on)	42988 MERZ Other
42043 MERZ S Class (1995-on)	42989 MERZ Unknown
42044 MERZ SL Class (1995-on)	Vehicles
42045 MERZ SLK	42998 MERZ Other
	42999 MERZ Unknown (MERCEDES-
	BENZ)

1991 and later

43 MG	(MG)	45 Porsche (Cont.)	(PORS)
V-8) 43033 MG M 43034 MG M 43035 MG T 43036 MG M	Midget MGB (MK I/II/IV, 600 Limited, MGB (GT/MK III) MGA A/TC/TD/TF MGC Magnette/Sports Sedans Other	Automobiles (Cont.) 45034 PORS 924 45035 PORS 928 45036 PORS 930 45037 PORS 944 45038 PORS 959 45039 PORS 968 45040 PORS 986/Boxter 45041 PORS Cayman 45398 PORS Other 45399 PORS Unknown	
44 Peugeot	(PEUG)	SVU/Light Trucks 45421 PORS Cayenne	
44031 PEUC 44032 PEUC 44033 PEUC 44034 PEUC	9 304 9 403 9 404	Vehicles 45999 PORS Unknown (I 46 Renault (RENA)	PORSCHE)
44034 PEUC 44035 PEUC 44036 PEUC 44398 PEUC 44399 PEUC	6 604 6 405 6 Other	Automobiles 46031 RENA LeCar 46032 RENA Dauphine/1 46033 RENA 12	0/R-8/Caravelle
Motorcycles 44701 PEUC 44702 PEUC 44709 PEUC	s 9 0-50cc 9 51-124cc	46034 RENA 15 46035 RENA 16 46036 RENA 17 46037 RENA 18i/Sportwa	agon
	G Unknown (PEUGEOT)	46039 RENA Alliand Converible 46041 RENA Alpine 46044 RENA Medallion*	ce/Encore GTA,
45 Porsche	(PORS)	46045 RENA Premier* 46398 RENA Other	
Automobile 45031 PORS 45032 PORS 45033 PORS	S 911/996 S 912	46399 RENA Unknown *Note: Medallion and Pre Eagle after 1987.	emier listed under

1991 and later

47 Saab	(SAA)	48 Subaru	(Cont.)	(SUBA)

Automobiles	Automobiles (Cont.)
47031 SAA 99/99E/900	48399 SUBA Unknown
47032 SAA Sonnet	
47033 SAA 95/96	SUV/Light Trucks
47034 SAA 9000	48401 SUBA Forester
47035 SAA 9-3	48402 SUBA B9 Tribeca
47036 SAA 9-5	48499 SUBA Unknown
47037 SAA 9-2x	
47398 SAA Other	Vehicles
47399 SAA Unknown	48999 SUBA Unknown (SUBARU)
	49 Toyota (TOYT)
SVU/Light Trucks	, ,
47401 SAA 9-7x	Automobiles
	49031 TOYT Corona
Vehicles	49032 TOYT Corolla
47999 SAA Unknown (SAAB)	49033 TOYT Celica
,	49034 TOYT Supra
48 Subaru (SUBA)	49035 TOYT Cressida
(002)	49036 TOYT Crown
Automobiles	49037 TOYT Carina
48031 SUBA Loyale (1990-on)/DL/FE/G/	
GF/GL/GLF/STD	49039 TOYT Starlet
48032 SUBA Star	49040 TOYT Camry
48033 SUBA 360	49041 TOYT MR-2/MR Spyder
	49042 TOYT Paseo
2003 only; see 48045 for 2003-on)	49043 TOYT Avalon
48035 SUBA XT/XT6	49044 TOYT Solara
48036 SUBA Justy	49045 TOYT ECHO
48037 SUBA SVX	49046 TOYT Pirus
48038 SUBA Impreza	49047 TOYT Matrix
48039 SUBA RX	49047 TOTT Matrix 49048 TOYT Scion xA
48043 SUBA Brat	49049 TOYT Scien xb
48044 SUBA Baja	49050 TOYT Scion tC
· · · · · · · · · · · · · · · · · · ·	49051 TOYT Yaris
48034 for prior to 2003)	49398 TOYT Other
48398 SUBA Other	49399 TOYT Unknown

1991 and later

49 Toyota (Cont.) (TOYT)	50 Triumph (Cont.) (TRIU)
SUV/Light Trucks	Motorcycles (Cont.)
49401 TOYT 4-Runner	50704 TRIU 350-449 cc
49402 TOYT RAV4	50705 TRIU 450-749 cc
49403 TOYT Highlander	50706 TRIU 750 cc or greater
49404 TOYT FJ Cruiser	50709 TRIU Unknown
49421 TOYT Land Cruiser	50799 TRIU Unknown (Motored cycle)
49422 TOYT Sequoia	
49441 TOYT Minivan (1984-1990)/Previa	Vehicles
(1991-on)	50999 TRIU Unknown (TRIUMPH)
49442 TOYT Sienna	
49471 TOYT Pickup	51 Volvo (VOLV)
49472 TOYT Tacoma	
49481 TOYT T-100	Automobiles
49482 TOYT Tundra	51031 VOLV 122
49498 TOYT Other	51032 VOLV 140/142/144/145
49499 TOYT Unknown	51033 VOLV 164
	51034 VOLV 240 series/DL/GL/GLT
Vehicles	51035 VOLV 260 series/GLE
49999 TOYT Unknown (TOYOTA)	51036 VOLV 1800
	51037 VOLV PV544
50 Triumph (TRIU)	51038 VOLV 760/780
	51039 VOLV 740
Automobiles	51040 VOLO 940
50031 TRIU Spitfire	51041 VOLO 960
50032 TRIU GT-6	51042 VOLO 850
50033 TRIU TR4	51043 VOLO 70 Series
50034 TRIU TR6	51044 VOLO 90 Series
50035 TRIU TR7/TR8	51045 VOLO 80 Series
50036 TRIU Herald	51046 VOLO 40 Series
50037 TRIU Stag	51047 VOLO 60 Series
50398 TRIU Other	51048 VOLO V50
50399 TRIU Unknown	51398 VOLV Other
	51399 VOLV Unknown
Motorcycles	
50701 TRIU 0-50 cc	SUV/Light Trucks
50702 TRIU 51-124 cc	51401 VOLV XC90
50703 TRIU 125-349 cc	

1991 and later

51 Volvo Cont.) (VOLV)	52 Mitsubishi (Cont.) (MITS)
Medium/Heavy Trucks 51881 VOLV CBE 51882 VOLV COE low-entry 51883 VOLV COE high-entry 51884 VOLV Unknown engine location 51890 VOLV entry position unknown 51898 VOLV Other 51899 VOLV Unknown	SUV/Light Trucks 52401 MITS Montero/Montero Sport 52402 MITS Endeavor 52441 MITS Minivan 52471 MITS Pickup 52472 MITS Raider 52498 MITS Other 52499 MITS Unknown
Buses 51981 VOLV Conventional (engine out front) 51988 VOLV Other	Medium/Heavy Trucks 52882 MITS COE low-entry 52898 MITS Other 52899 MITS Unknown
Vehicles 51999 VOLV Unknown (VOLVO)	Buses 52981 MITS Conventional (engine out front)
52 Mitsubishi (MITS) Automobiles	52982 MITS Front engine, flat Front 52983 MITS Rear engine, flat Front 52988 MITS Other
52031 MITS Starion 52032 MITS Tredia 52033 MITS Cordia 52034 MITS Galant	Vehicles 52999 MITS Unknown (MITSUBISHI)
52035 MITS Mirage 52036 MITS Precis	53 Suzuki (SUZI)
52037 MITS Eclipse 52038 MITS Sigma 52039 MITS 3000 GT 52040 MITS Diamonte	Automobiles 53031 SUZI Swift/SA310 53032 SUZI Esteem 53033 SUZI Aerio
52045 MITS Expo Wagon 52046 MITS Lancer/Lancer Sportback 52047 MITS Outlander 52398 MITS Other 52399 MITS Unknown	53034 SUZI Forenza 53035 SUZI Verona 53036 SUZI Reno 53398 SUZI Other
52045 MITS Expo Wagon 52046 MITS Lancer/Lancer Sportback 52047 MITS Outlander 52398 MITS Other	53034 SUZI Forenza 53035 SUZI Verona 53036 SUZI Reno

1991 and later

53 Suzuki (Cont.) (SUZI)

SUV/Light Trucks

53401 SUZI Samurai 53402 SUZI Sidekick/Vitara/Vitara V6

53403 SUZI X-90

53404 SUZI Grand Vitara (2003-on; see 54037 ACUR CL

53402 for prior to 2003)

53405 SUZI XL7 (2003-on; see 53402 for 54039 ACUR TSX

2002)

53498 SUZI Other

53499 SUZI Unknown

Motorcycles

53701 SUZI 0-50cc

53702 SUZI 51-124cc

53703 SUZI 125-349cc

53704 SUZI 350-499cc

53705 SUZI 450-749cc

53706 SUZI 750cc or greater

53709 SUZI Unknown

All-Terrain Vehicles

53731 SUZI 0-50cc

53732 SUZI 51-124cc

53733 SUZI 125-349cc

53734 SUZI 350cc or greater

53739 SUZI Unknown cc

Vehicles

53999 SUZI Unknown (**SUZUKI**)

54 Acura (ACUR)

Automobiles

54031 ACUR Integra

54032 ACUR Legend

54033 ACUR NSX

54034 ACUR Vigor

54 Acura (Cont.) (ACUR)

Automobiles (Cont.)

54035 ACUR TL

54036 ACUR RL

54038 ACUR RSX

54398 ACUR Other

54399 ACUR Unknown

SUV/Light Trucks

54401 ACUR SLX

54421 ACUR MDX

54499 ACUR Unknown

Vehicles

54999 ACUR Unknown (ACURA)

55 Hyundai (HYUN)

Automobiles

55031 HYUN Pony

55032 HYUN Excel

55033 HYUN Sonata

55034 HYUN Scoupe

55035 HYUN Elantra

55036 HYUN Accent

55037 HYUN Tiburon

55038 HYUN XG300 (2001)/XG350 (2002-

on)

55039 HYUN Azera

55398 HYUN Other

55399 HYUN Unknown

SUV/Light Trucks

55401 HYUN Santa Fe

55402 HYUN Tucson

1991 and later

55 Hyundai (Cont.) (HYUN) 58 Infiniti (INFI)

SUV/Light Trucks (Cont.)SUV/Light Trucks55441 HYUN Entourage58401 INFI QX455499 HYUN Unknown58421 INFI QX5658499 INFI Unknown

Vehicles

55999 HYUN Unknown (**HYUNDAI**) Vehicles
58999 INFI Unknown (**INFINITI**)

56 Merkur (MERK)
59 Lexus (LEXS)

Automobiles

56031 MERK XR4Ti Automobiles 56032 MERK Scorpio 59031 LEXS ES-250/ES-300/330 56398 MERK Other 59032 LEXS LS-400/430

56399 MERK Unknown 59033 LEXS SC-400/300 59034 LEXS GS-300/400/430

57 Yugo (YUGO) 59035 LEXS IS-250/300/350

59036 LEXS SC-430
Automobiles 59398 LEXS Other
57031 YUGO GV/GVL/GVX 59399 LEXS Unknown

58 Infiniti (INFI) SUV/Light Trucks

59401 LEXS RX300 **Automobiles**59402 LEXS GX470
58031 INFI M30
59403 LEXS RX330/400h

58032 INFI Q45 59421 LEXS LX450/LX470 58033 INFI G20 59499 LEXS Unknown

58035 INFI I30 Vehicles

58036 INFI I35 59999 LEXS Unknown (**LEXUS**)

58038 INFI M35/M45 **60 Daihatsu (DAIH)**

58039 INFI FX35/FX45 58398 INFI Other Automobiles

58399 INFI Unknown 60031 DAIH Charade

(Continued on Next Page)

58034 INFI J30

58037 INFI G35

Vehicle Make/Vehicle Model (Continued)

1991 and later

60 Daihatsu (Cont.)	(DAIH)	63 KIA (Cont.)	(KIA)
CUIV/Light Trucks		CHV/H inda Truck	_

SUV/Light Trucks SUV/Light Trucks 63401 KIA Sportage 60401 DAIH Rocky 63402 KIA Sorrento 63441 KIA Sedona Vehicles

60999 DAIH Unknown (**DAIHATSU**) 63499 KIA Unknown

61 Sterling (STLG) **Vehicles**

63999 KIA Unknown (KIA)

Automobiles 61031 STLG 827 64 Daewoo (DAEW) 61398 STLG Other

61399 STLG Unknown **Automobiles** 64031 DAEW Lanos 62 Land Rover (LNDR) 64032 DAEW Nubira

64033 DAEW Leganza **SUV/Light Trucks** 64398 DAEW Other 64399 DAEW Unknown 62401 LNDR Discovery

62402 LNDR Defender

62403 LNDR Freelander (2004-on; see **69 Other Import** 62422 for 2002-2003)

62421 LNDR Range Rover Automobiles 62422 LNDR Freelander (2002-2003 only; 69031 ----- Aston Martin

69032 ----- Bricklin see 62403 for 2004) 69033 ----- Citroen 62423 LNDR LR3 69034 ----- DeLorean 62498 LNDR Other 69035 ----- Ferrari 62499 LNDR Unknown 69036 ----- Hillman

69037 ----- Jensen **63 KIA** (KIA) 69038 ----- Lamborghini

69039 ----- Lotus Automobiles 63031 KIA Sephia 69040 ----- Maserati 69041 ----- Morris 63032 KIA Rio/Rio5

63033 KIA Spectra/Spectra5 69042 ----- Rolls-Royce/Bentley

69044 ----- Simca 63034 KIA Optima 69045 ----- Sunbeam 63035 KIA Amanti 69046 ----- TVR 63399 KIA Unknown

1991 and later

69 Other Import (Cont.)	()	72 Harley-Davidson	(HD)
-------------------------	----	--------------------	------

Automobiles (Cont.)	Motorcycle	S
69048 Desta	72701 HD 0	
69049 Reliant	72702 HD 5	1-124cc
69052 Bertone	72703 HD 1	25-349cc
69053 Lada	72704 HD 3	50-449cc
69054 Mini Cooper	72705 HD 4	50-749cc
69055 Morgan (2003-on; Prior	to 72706 HD 7	50cc or greater
2003 see 69398)	72709 HD L	Jnknown
69056 Maybach		
60057 Snykor	73 Kawasa	ri (KVMK.

69057 ------ Spyker **73 Kawasaki (KAWK)** 69398 ----- Other Imported Auto

70 BSA (BSA)

Motorcycles

70701 BSA 0-50cc 70702 BSA 51-124cc 70703 BSA 125-349cc 70704 BSA 350-449cc 70705 BSA 450-749cc 70706 BSA 750cc or greater 70709 BSA Unknown

69399 ----- Unknown Make

71 Ducati (DUCA)

Motorcycles

71701 DUCA 0-50cc 71702 DUCA 51-124cc 71703 DUCA 125-349cc 71704 DUCA 350-449cc 71705 DUCA 450-749cc 71706 DUCA 750cc or greater 71709 DUCA Unknown

Motorcycles

73701 KAWK 0-50cc 73702 KAWK 51-124cc 73703 KAWK 125-349cc 73704 KAWK 350-449cc 73705 KAWK 450-749cc 73706 KAWK 750cc or greater 73709 KAWK Unknown

All-Terrain Vehicles

73731 KAWK 0-50cc 73732 KAWK 51-124cc 73733 KAWK 125-349cc 73734 KAWK 350cc or greater 73739 KAWK Unknown

74 Moto Guzzi (MOGU)

Motorcycles 74704 MOGU 350-449cc 74705 MOGU 450-749cc 74706 MOGU 750cc or greater 74709 MOGU Unknown

1991 and later

75 Norton (NORT)

Motorcycles

75704 NORT 350-449cc 75705 NORT 450-749cc 75706 NORT 750cc or greater 75709 NORT Unknown

76 Yamaha (YAMA)

Motorcycles

76701 YAMA 0-50cc 76702 YAMA 51-124cc 76703 YAMA 125-349cc 76704 YAMA 350-449cc 76705 YAMA 450-749cc 76706 YAMA 750cc or greater 76709 YAMA Unknown

All-Terrain Vehicles

76731 YAMA 0-50cc 76732 YAMA 51-124cc 76733 YAMA 125-349cc 76734 YAMA 350cc or greater 76739 YAMA Unknown

Vehicles

76998 YAMA Other

80 Brockway (BROC)

Medium/Heavy Trucks

80881 BROC CBE 80882 BROC COE low-entry 80883 BROC COE high-entry

80884 BROC Unknown engine location

80890 BROC COE entry position unknown

80898 BROC Other 80899 BROC Unknown

80 Brockway (Cont.) (BROC)

Motorhome

80850 Motorhome

Buses

80981 BROC Conventional (engine out front)
80982 BROC Front engine, flat front
80983 BROC Rear engine, flat front
80988 BROC Other

Vehicles

80998 BROC Other 80999 BROC Unknown (**BROCKWAY**)

81 Diamond Reo or Reo (DIAR)

Medium/Heavy Trucks
81881 DIAM CBE
81882 DIAM COE low-entry
81883 DIAM COE high-entry
81884 DIAM Unknown engine location
81890 DIAM COE entry position unknown
81898 DIAM Other
81899 DIAM Unknown

Motorhome

81950 DIAM Motorhome

Buses

81981 DIAM Conventional (engine out front) 81982 DIAM Front engine, flat front 81983 DIAM Rear engine, flat front 81988 DIAM Other

1991 and later

Diamond Reo or Reo (Cont.) (DIAR) 83 FWD (FWD)

Vehicles Medium/Heavy Trucks

81998 DIAM Other 83881 FWD CBE

81999 DIAM Unknown (**DIAMOND REO or** 83882 FWD COE low-entry **REO**) 83883 FWD COE high-entry

83884 FWD Unknown engine location 82 Freightliner (FRHT) 83890 FWD COE entry position unknown

83898 FWD Other SUV/Light Trucks 83899 FWD Unknown

SUV/Light Trucks 82461 FRHT Sprinter/Advantage

Motorhome

Medium/Heavy Trucks 83850 FWD Motorhome 82881 FRHT CBE

82882 FRHT COE low-entry Buses

82883 FRHT COE high-entry 83981 FWD Conventional (engine out

82884 FRHT Unknown engine location front)

82890 FRHT COE entry position unknown 83982 FWD Front engine, flat front

82898 FRHT Other 83983 FWD Rear engine, flat front

82899 FRHT Unknown 83988 FWD Other

Motorhome Vehicles

82850 FRHT Motorhome 83998 FWD Other

83999 FWD Unknown (**FWD**)

Buses

82981 FRHT Conventional (Engine out 84 International Harvester/Navistar

front) (INTL) – (NAVI)

82982 FRHT Front engine, flat front SUV/Light Trucks

82988 FRHT Other 84421 INTL Scout

84431 INTL Travelall

Vehicles 84466 INTL Multistop Van

82998 FRHT Other 84481 INTL Pickup 82999 FRHT Unknown (**FREIGHTLINER**) 84498 INTL Other

84499 INTL Unknown

1991 and later

84 International Harvester/Navistar

(INTL) - (NAVI)

Medium/Heavy Truck

84881 INTL CBE

84882 INTL COE low-entry

84884 INTL Unknown engine location 84890 INTL COE entry position unknown

84898 INTL Other

84899 INTL Unknown

Motorhome

84850 INTL Motorhome

Buses

84981 INTL Conventional (engine of

front)

84982 INTL Front engine, flat front

84983 INTL Rear engine, flat front

84988 INTL Other

Vehicles

84998 INTL Other

84999 INTL Unknown

HARVESTER/ NAVISTAR)

85 Kenworth (KW)

Medium/Heavy Trucks

85881 KW CBE

85882 KW COE low-entry 85883 KW COE high-entry

85884 KW Unknown engine location

occorrect officion origina location

85890 KW COE entry position unknown

85898 KW Other

85899 KW Unknown

Motorhome

85850 KW Motorhome

(Continued on Next Page)

85 Kenworth (Cont.) (KW)

Buses

85981 KW Conventional (engine out front)

85982 KW Front engine, flat front 85983 KW Rear engine, flat front

85988 KW Other

Vehicles

85998 KW Other

85999 KW Unknown (KENWORTH)

86 Mack (MACK)

Medium/Heavy Trucks

out 86881 MACK CBE

86882 MACK COE low-entry

86883 MACK COE high-entry

86884 MACK Unknown engine location

86890 MACK COE entry position unknown

86898 MACK Other

86899 MACK Unknown

(INTL. Motorhome

86850 MACK Motorhome

Buses

86981 MACK Conventional (engine out

front)

86982 MACK Front engine, flat front

86983 MACK Rear engine, flat front

86988 MACK Other

Vehicles

86998 MACK Other

86999 MACK Unknown (MACK)

1991 and later

87 Peterbilt (PTRB)

Medium/Heavy Trucks

87881 PTRB CBE

87882 PTRB COE low-entry 87883 PTRB COE high-entry

87884 PTRB Unknown engine location

87890 PTRB COE entry position unknown

87898 PTRB Other 87899 PTRB Unknown

Motorhome

87850 PTRB Motorhome

Buses

87981 PTRB Conventional (engine out 89 White/GMC

front)

87982 PTRB Front engine, flat front 87983 PTRB Rear engine, flat front

87988 PTRB Other

Vehicles

87998 PTRB Other

87999 PTRB Unknown (**PETERBILT**)

88 Iveco Magirus* (IVEC)

*Magirus stopped production in 1985; Motorhome

Iveco stopped production in 1991.

Medium/Heavy Trucks

88881 IVEC CBE

88882 IVEC COE low-entry

88883 IVEC COE high-entry

88884 IVEC Unknown engine location

88890 IVEC COE entry position unknown

88898 IVEC Other

88899 IVEC Unknown

(Continued on Next Page)

88 Iveco Magirus (Cont.) (IVEC)

Motorhome

88850 IVEC Motorhome

Buses (Cont.)

88981 IVEC Conventional (engine out

front)

88982 IVEC Front engine, flat front

88983 IVEC Rear engine, flat front

88988 IVEC Other

Vehicles

88998 IVEC Other

88999 IVEC Unknown (IVECO/MAGIRUS)

(WHIT-WHGM)

Medium/Heavy Trucks

89881 WHIT CBE

89882 WHIT COE low-entry

89883 WHIT COE high-entry

89884 WHIT Unknown engine location

89890 WHIT COE entry position unknown

89898 WHIT Other

89899 WHIT Unknown

89850 WHIT Motorhome

Buses

89981 WHIT Conventional (engine out

89982 WHIT Front engine, flat front

89983 WHIT Rear engine, flat front

89988 WHIT Other

1991 and later

(WHIT-WHGM) 92 Gillig (Cont.) (-----) 89 White/GMC (Cont.)

Vehicles Buses

89998 WHIT Other 92983 ----- Rear engine, flat front

89999 WHIT Unknown 92988 ----- Other (WHITE/AUTOCAR-WHITE/GMC)

93 MCI (MCIN)

90 Bluebird (BLUI)

SUV/Light Trucks 93981 MCIN Conventional (engine out 90461 BLUI Van Based front)

Buses

93982 MCIN Front engine, flat front **Buses** 93983 MCIN Rear engine, flat front

90981 BLUI Conventional (engine out 93988 MCIN Other

94 Thomas Built (THMS)

90982 BLUI Front engine, flat front 90983 BLUI Rear engine, flat front **SUV/Light Trucks**

90988 BLUI Other 94461 THMS van-based

Vehicles Buses

90999 BLUI Unknown (BLUEBIRD) 94981 THMS Conventional (engine out

front) 91 Eagle Coach (-----)

94982 THMS Front engine, flat front 94983 THMS Rear engine, flat front

94988 THMS Other **Buses**

91981 ----- Conventional (engine out Vehicles

front) 94999 THMS Unknown (THOMAS BUILT) 91982 ----- Front engine, flat front

91983 ----- Rear engine, flat front 98 Other Make* (-----) 91988 ----- Other * Occurs when make is not explicitly listed

here.

Automobiles (unknown if DOMESTIC or Buses FOREIGN)*

92981 ----- Conventional (engine out 98398 ----- Other

* Do not use MAKE 98 if Other Domestic

92982 ----- Front engine, flat front (29) or Other Import (69) is applicable.

(Continued on Next Page)

(-----)

92 Gillig

1991 and later

98 Other Make (Cont.) ()	98 Other Make (Cont.) ()
SUV/Light Trucks	Motorhome
98498 Other	98850 Motorhome
Motorcycles	Buses
98701 0-50cc	98902 Neoplan
98702 51-124cc	98903 Carpenter
98703 125-349cc	98904 Collins Bus
98704 350-449cc	98905 DINA
98705 450-749cc	98906 Mid Bus
98706 750cc or greater	98907 Orion
98709 Unknown	98908 Van Hool
	98981 Conventional (engine out
All Terrain Vehicles	front
98731 0-50cc	98982 Front engine flat front
98732 51-124cc	98983 Rear engine, flat front
98733 125-349cc	98988 Other*
98734 350cc or greater	* Prior to 1999, MCI buses were coded
98739 Unknown	Other Make/Other Bus. Starting in 1999,
	MCI has its own Make Code 93.
Medium/Heavy Trucks	Vehicles
98802 Auto-Union-DKW	98998 Other
98803 Divco	98999 Unknown (OTHER MAKE)
98804 Western Star	,
98805 Oshkosh	99 Unknown Make ()
98806 Hino	,
98807 Scania	Automobiles
98808 UD	99399 Unknown
98809 Sterling	
98881 Medium/Heavy CBE	SUV/Light Trucks
98882 COE low-entry	99499 Unknown
98883 COE high-entry	
98884 Unknown engine location	Motorcycles
98890 COE entry position unknown	99701 0-50cc
98898 Other*	99702 51-124cc
* Do not use MAKE 98 if Other Domestic	
(29) or Other Import (69) is applicable.	120 0 .000
(, and,	

1991 and later

e out
obile,
Page)
n

1987 to 1990

The make data is concatenated with the model data to form the make-model variable. The first two digits identify the make, the next two digits identify the model. If one needs to select cars based on make and model the variable of choice is VINA_MOD rather than MAK_MOD.

Variable = MAK_MOD

Element =

01 American Motors* (AMER)*Note: Alliance/Encore (including L, DL and Limited) is coded under Renault (46).

0101 AMER Rambler/American 0102 AMER Rebel/Matador 0103 AMER Ambassador

0104 AMER Pacer 0105 AMER AMX 0106 AMER Javelin

0107 AMER Hornet/Concord 0108 AMER Spirit/Gremlin

0109 AMER Eagle

0110 AMER SX4/Kammback 0172 AMER Espace (minivan) 0197 AMER Other Vehicle 0198 AMER Other (automobile) 0199 AMER Unknown (automobile)

O2 Jeep* (Including Willys**) (AMER)

* Note that Jeep DJ-Series are coded 0301 AMGN Dispatcher under MAKE 03, MODEL 75. 0375 AMGN Dispatcher

** Willys Jeep can be coded 01, 73, 97 or 0387 AMGN Bus (rear engine) 00. 0388 AMGN Other (truck)

0201 AMER CJ-2/CJ-3/CJ-4 0202 AMER CJ-5/CJ-6/CJ-7/CJ-8 (thru 1986, YJ 1986-on) 0203 AMER Wrangler (YJ)

(Continued on Next Page)

02 Jeep* (Including Willys**) (Cont.) (AMER)

* Note that Jeep DJ-Series are coded under MAKE 03, MODEL 75.

** Willys Jeep can be coded 01, 73, 97 or 00.

0271 AMER Cherokee 0273 AMER Pickup 0276 AMER Wagoneer 0277 AMER Comanche

0278 AMER Other (SUV/light Truck)
0279 AMER Unknown (SUV/light Truck)

0297 AMER Other Vehicle 0298 AMER Other (automobile) 0299 AMER Unknown (automobile) 0200 AMER Unknown (**JEEP**)

03 AM General (AMGN)

0301 AMGN Dispatcher 0375 AMGN Dispatcher DJ 0387 AMGN Bus (rear engine) 0388 AMGN Other (truck) 0389 AMGN Unknown (truck) 0397 AMGN Other Vehicle

1987 to 1990

06 Chrysler (Cont.)	(CHRY)	07 Dodge	(DODG)
0397 AMGN Other Vehicle 0398 AMGN Other (autom 0399 AMGN Unknown (au 0300 AMGN (AM GENERA 06 Chrysler (CHRY) 0607 CHRY LeBaron 0609 CHRY Cordoba 0610 CHRY Newport/New 0614 CHRY E-Class 0615 CHRY Laser 0616 CHRY LeBaron GTS 0631 CHRY Maserati (TC) 0635 CHRY Conquest 0697 CHRY Other Vehicle 0698 CHRY Other (automot	obile) tomobile) AL) Yorker	0716 DODG 0717 DODG 0718 DODG 0719 DODG 0733 DODG 0734 DODG 0735 DODG 0770 DODG 0771 DODG 0771 DODG 0772 DODG 0774 DODG 0775 DODG 0777 DODG 0778 DODG 0778 DODG 0779 DODG	Lancer Shadow Dynasty ES Shelby Challenger-import Colt Conquest Colt-pickup/Vista Raider Ramchager Caravan:T-van/Voyager D,W-Series pickup Van Van derivative Dakota/D50 Other (SUV/light truck) Unknown (SUV/light truck)
0699 CHRY Unknown (aut	tomobile)	0782 D (medium/hea	
0701 DODG Dart 0702 DODG Coronet/Char 0703 DODG Polara/Monac 0704 DODG Royal Monac 0705 DODG Challenger 0706 DODG Aspen 0707 DODG Diplomat 0708 DODG Omni 0709 DODG Mirada 0710 DODG St. Regis 0711 DODG Aries (K) 0712 DODG 400 0713 DODG Rampage 0714 DODG 600 0715 DODG Daytona	CO	(medium/hea 0784 DODG (medium/hea 0785 DODG 0788 DODG 0789 DODG (medium/hea 0797 DODG 0798 DODG 0799 DODG	G Unknown engine location avy truck) Medium bus (not van-based) Other (truck Unknown (truck) COE: entry position unknown

1987 to 1990

0897 CHRY Other Vehicle 1037 E0 0898 CHRY Other (automobile) 1040 E0 0899 CHRY Unknown (automobile) 1044 E0 1098 E0	GIL Summit GIL Talon GIL Premier GIL Medallion GIL Other (automobile)
09 Plymouth (PLYM) 1099 E0	
	GIL Unknown (EAGLE)
0904 PLYM Gran Fury 1202 FC 0905 PLYM Barracuda 1203 FC 0906 PLYM Volare 1204 FC 0907 PLYM Caravelle 1205 FC 0908 PLYM Horizon 1206 FC 0911 PLYM Reliant (K) 1207 FC 0913 PLYM Scamp 1208 FC 0917 PLYM Sundance 1209 FC 0919 PLYM Acclaim 1210 FC 0931 PLYM Cricket 1211 FC 0932 PLYM Arrow 1212 FC 0933 PLYM Sapporo (import) 1213 FC 0934 PLYM Champ/Colt (import) 1214 FC 0935 PLYM Conquest 1215 FC 0937 PLYM Laser 1216 FC 0971 PLYM Trailduster 1217 FC 0972 PLYM Voyager T-van 1218 FC 0974 PLYM Van (Voyager) 1231 FC 0977 PLYM Arrow pickup 1232 FC 0978 PLYM Other (SUV/light truck) 1233 FC 0997 PLYM Unknown (SUV/light truck) 1234 FC 0998 PLYM Other (automobile) 1271 FC 0999 PLYM Unknown (automobile) 1272 FC	ORD Falcon ORD Fairlane ORD Mustang/Mustang II ORD Thunderbird ORD LTD II ORD LTD/Galaxy/Custom ORD Ranchero ORD Maverick ORD Pinto ORD Torino/Gran Torino ORD Granada ORD Fairmont ORD Escort ORD EXP ORD Tempo ORD Tempo ORD Torobe ORD Taurus ORD Fiesta ORD Fiesta ORD Fiesta ORD Fiesta Kia/Mazda ORD Bronco ORD Bronco ORD Aerostar ORD F-Series pickup

1987 to 1990

12 Ford (Cont.)	(FORD)	14 Mercury (Cont	t.) (MERC)
1281 FORD Ford truck) 1282 FORD F (medium/heavy truck) 1283 FORD F (medium/heavy truck) 1284 FORD Ford L (medium/heavy truck) 1285 FORD Medium 1288 FORD Other 1289 FORD Unknown	r (SUV/light truck) wn (SUV/light truck) d CBE (medium/heavy ford COE low-entry ck) ord COE high-entry ck) Inknown engine location ck) m bus (truck) wn (truck) entry position unknown ck) Vehicle (automobile) wn (automobile)	1410 MERC Monto 1411 MERC Mona 1412 MERC Zepho 1413 MERC Lynx 1414 MERC LN7 1415 MERC Topa 1416 MERC Grand 1417 MERC Sable 1431 MERC Capri 1433 MERC Panto	yar XR7 uis/Monterey et at ego arch yr z d Marquis ei-import era ur oio er/Mazda r Vehicle r (automobile)
13 Lincoln (LINC	5)	18 Buick (BUI	C)
1301 LINC Contine 1302 LINC Mark 1305 LINC Contine 1311 LINC Versaille 1397 LINC Other V 1398 LINC Other (a 1399 LINC Unknow	ntal es ehicle automobile)	1803 BUIC Electra 1805 BUIC Riviera 1808 BUIC Apollo 1810 BUIC Regal/ 1812 BUIC Skyhav	re/Wildcat/Centurion a/Electra 225 a (Century (1978-1981) wk (S)
14 Mercury (MER	C)	1815 BUIC Skylari 1816 BUIC Skyhav	wk (J)
1402 MERC Cyclor 1403 MERC Capri-		1817 BUIC Centur 1818 BUIC Somer 1821 BUIC Reatta	set

1987 to 1990

18 Buick (Cont.)	(BUIC)	20 Chevrolet (Cont.)	(CHEV)
1831 BUIC Opel Ka 1832 BUIC Opel Ma 1833 BUIC Opel GT 1834 BUIC Opel Isu 1897 BUIC Other V 1898 BUIC Other (a 1899 BUIC Unknow	anta/1900 - izu ehicle iutomobile)	2017 CHEV Celebrity 2019 CHEV Baretta/Cors Lumina 2031 CHEV Spectrum (Isu 2032 CHEV Nova (Toyota 2033 CHEV Sprint 2034 CHEV Geo Metro	ızu)
19 Cadillac (CADI)	2035 CHEV Geo Storm 2050 CHEV Geo Tracker 2070 CHEV S-10 Blazer	
1903 CADI Deville/I 1904 CADI Limousi 1905 CADI Eldorad 1906 CADI Comme 1909 CADI Allante 1914 CADI Seville 1916 CADI Cimarro 1997 CADI Other V 1998 CADI Other (a 1999 CADI Unknow	ne o rcial Series n ehicle utomobile)	2071 CHEV Blazer 2072 CHEV Astrovan 2073 CHEV C, K-Series pi 2074 CHEV G-Series van 2075 CHEV Van derivative 2076 CHEV Suburban 2077 CHEV S-10 Luv Pick 2078 CHEV Other (SUV/lig 2079 CHEV Unknown (SU 2080 CHEV Lumina 2081 CHEV CBE (medium	es sup ght truck) IV/light truck)
20 Chevrolet	(CHEV)	2082 CHEV COE low-entr	,
2001 CHEV Malibur 2002 CHEV Caprice 2004 CHEV Corvett 2006 CHEV Corvain 2007 CHEV El Cam 2008 CHEV Nova 2009 CHEV Camare 2010 CHEV Monte 2011 CHEV Vega 2012 CHEV Monza 2013 CHEV Chevet 2015 CHEV Citation 2016 CHEV Cavalie	e/Impala e ino Carlo	2083 CHEV CO (medium/heavy truck) 2084 CHEV Unknown (medium/heavy truck) 2085 CHEV Bus 2088 CHEV Other (truck) 2089 CHEV Unknown (truck) 2090 CHEV COE: entry proceeding (medium/heavy truck) 2097 CHEV Other Vehicle 2098 CHEV Other (automore) 2099 CHEV Unknown (CHEV)	engine location ck) cosition unknown cbile) tomobile)

1987 to 1990

21 Oldsmobile (OLDS)	23 GMC (GMC)
2101 OLDS Cutlass	2307 GMC Caballero/Sprint
2102 OLDS Delta 88	2370 GMC Jimmy/S-15-based
2103 OLDS Ninety-Eight	2371 GMC Jimmy full-based
2105 OLDS Toronado	2372 GMC Safari
2106 OLDS Commercial Series	2373 GMC C, K-Series pickup
2112 OLDS Starfire	2374 GMC G Van/Vandura, Rally Van
2115 OLDS Omega	2375 GMC Van derivatives
2116 OLDS Firenza	2376 GMC Suburban
2117 OLDS Ciera	2377 GMC S15
2118 OLDS Calais	2378 GMC Other (SUV/light truck)
2180 OLDS Silhouette	2379 GMC Unknown (SUV/light truck)
2197 OLDS Other Vehicle	2381 GMC CBE (medium/heavy truck)
2198 OLDS Other (automobile) 2199 OLDS Unknown (automobile)	2382 GMC COE low-entry (medium/heavy truck)
2199 OLDS Offkriowif (automobile)	2383 GMC COE high-entry (medium/heavy
22 Pontiac (PONT)	truck)
22 i Olliac (i Olvi)	2384 GMC Unknown engine location
2201 PONT LeMans/Tempest	(medium/heavy truck)
2202 PONT Bonneville/Catalina/Parisienne	,
2205 PONT Fiero	2388 GMC Other (truck)
2208 PONT Ventura	2389 GMC Unknown (truck)
2209 PONT Firebird/Trans AM	2390 GMC COE entry position unknown
2210 PONT Grand Prix	(medium/heavy truck)
2211 PONT Astre	2397 GMC Other Vehicle
2212 PONT Sunbird	2398 GMC Other (automobile)
2213 PONT T1000/1000	2399 GMC Unknown (automobile)
2215 PONT Phoenix	2300 GMC Unknown (GMC)
2216 PONT J-2000/2000	
2217 PONT 6000	29 Other Domestic Manufacturers
2218 PONT Gran AM	()
2280 PONT Trans Sport	
2297 PONT Other Vehicle	2901 Studebaker/Avanti
2298 PONT Other (automobile)	2902 Checker
2299 PONT Unknown (automobile)	2998 Other (automobile)

1987 to 1990

30 Volkswagen (VOLK)	32 Audi (AUDI)
3031 VOLK Karmann Ghia 3032 VOLK Beetle 3033 VOLK Super Beetle 3034 VOLK 411/412 3035 VOLK Squareback/Fastback 3036 VOLK Rabbit 3037 VOLK Dasher 3038 VOLK Scirocco 3039 VOLK The Thing 3040 VOLK Jetta 3041 VOLK Quantum 3042 VOLK Golf	3231 AUDI Super 90 3232 AUDI 100 3233 AUDI Fox 3234 AUDI 4000 3235 AUDI 5000 3236 AUDI 80/90 3237 AUDI 200 3238 AUDI Quattro 3297 AUDI Other Vehicle 3298 AUDI Other (automobile) 3299 AUDI Unknown (automobile)
3043 VOLK Rabbit pickup 3044 VOLK Fox 3045 VOLK Corrado 3074 VOLK Van/Vanagon/Camper 3078 VOLK Other (SUV/light truck) 3079 VOLK Unknown (SUV/light truck) 3097 VOLK Other Vehicle 3098 VOLK Other (automobile) 3099 VOLK Unknown (automobile) 3000 VOLK Unknown (VOLKSWAGEN)	33 Austin/Austin Healery (AUST) 3331 AUST Marina 3332 AUST America 3333 AUST Healey Sprite 3334 AUST Healey 3000 3335 AUST Mini 3397 AUST Other Vehicle 3398 AUST Other (automobile) 3399 AUST Unknown (automobile)
31 Alfa Romeo (ALFA) 3131 ALFA Spider 3132 ALFA Sports Sedan 3133 ALFA Sprint Veloce 3134 ALFA GTV-6 3135 ALFA 164 3197 ALFA Other Vehicle 3198 ALFA Other (automobile) 3199 ALFA Unknown (automobile)	34 BMW (BMW) 3431 BMW 1600/2002 3432 BMW Coupe 3433 BMW Bavaria Sedan 3434 BMW 630/633 3435 BMW 318i/320i/325E 3436 BMW 524i/528i/530i/533i/535 3437 BMW 733i 3461 BMW 0-50cc 3462 BMW 51-124cc 3463 BMW 125-349cc

1987 to 1990

34 BMW (Cont.)	(BMW)	35 Nissan/Datsur	(Cont.)	(NISS-DATS)
3464 BMW 350-449cc		3599 NISS Unknow	wn (autom	obile)
3465 BMW 450-749cc		3500 NISS Unknow	•	•
3466 BMW 750cc & over		COCC THICE CIMITE	WII (INIOOAI	14)
3469 BMW Unknown (cc)				
3497 BMW Other Vehicle		36 Fiat (FIA	T)	
3498 BMW Other (automobile)		(117)	• ,	
3499 BMW Unknown (automobi	ile)	3631 FIAT 124 Co	una/Sadai	n
3400 BMW Unknown (BMW)	,	3632 FIAT 124 Sp	•	11
,		3633 FIAT Brava/1		
35 Nissan/Datsun (N	ISS-DATS)	3634 FIAT 850 Co		r
	,	3635 FIAT 128	аролоріас	·•
3531 NISS F-10		3636 FIAT X-1/9		
3532 NISS 200 SX/240 SX		3637 FIAT Strada		
3533 NISS B210/210/1200		3697 FIAT Other \	/ehicle	
3534 NISS 240/260/280/300 Z,	ZX	3698 FIAT Other (automobile	e)
3535 NISS 310		3699 FIAT Unknow	vn (autom	obile)
3536 NISS 510			•	
3537 NISS 610		37 Honda (HO	ND)	
3538 NISS 710		37 Honda (HO	ND)	
3538 NISS 710 3539 NISS 810/Maxima		37 Honda (HOND Sivic	ND)	
3538 NISS 710 3539 NISS 810/Maxima 3540 NISS Roadster-SPL/SR	L 311/SRL	,	Í	
3538 NISS 710 3539 NISS 810/Maxima 3540 NISS Roadster-SPL/SR 341)	L 311/SRL	3731 HOND Civic	rd	
3538 NISS 710 3539 NISS 810/Maxima 3540 NISS Roadster-SPL/SR 341) 3541 NISS PL/RL 411	L 311/SRL	3731 HOND Civic 3732 HOND Accor	rd	
3538 NISS 710 3539 NISS 810/Maxima 3540 NISS Roadster-SPL/SR 341) 3541 NISS PL/RL 411 3542 NISS Stanza	L 311/SRL	3731 HOND Civic 3732 HOND Accor 3733 HOND Prelu	rd de	
3538 NISS 710 3539 NISS 810/Maxima 3540 NISS Roadster-SPL/SR 341) 3541 NISS PL/RL 411 3542 NISS Stanza 3543 NISS Sentra	L 311/SRL	3731 HOND Civic 3732 HOND Accor 3733 HOND Prelu 3734 HOND 600	rd de ·CRX	
3538 NISS 710 3539 NISS 810/Maxima 3540 NISS Roadster-SPL/SR 341) 3541 NISS PL/RL 411 3542 NISS Stanza 3543 NISS Sentra 3544 NISS Pulsar	L 311/SRL	3731 HOND Civic 3732 HOND Accor 3733 HOND Prelu 3734 HOND 600 3735 HOND Civic- 3736 HOND Acura 3761 HOND 0-500	rd de -CRX a cc	
3538 NISS 710 3539 NISS 810/Maxima 3540 NISS Roadster-SPL/SR 341) 3541 NISS PL/RL 411 3542 NISS Stanza 3543 NISS Sentra 3544 NISS Pulsar 3570 NISS MPV	L 311/SRL	3731 HOND Civic 3732 HOND Accor 3733 HOND Prelu 3734 HOND 600 3735 HOND Civic- 3736 HOND Acura 3761 HOND 0-500 3762 HOND 51-12	rd de -CRX a sc 24cc	
3538 NISS 710 3539 NISS 810/Maxima 3540 NISS Roadster-SPL/SR 341) 3541 NISS PL/RL 411 3542 NISS Stanza 3543 NISS Sentra 3544 NISS Pulsar 3570 NISS MPV 3572 NISS Van	L 311/SRL	3731 HOND Civic 3732 HOND Accor 3733 HOND Prelu 3734 HOND 600 3735 HOND Civic- 3736 HOND Acura 3761 HOND 0-500 3762 HOND 51-12 3763 HOND 125-3	rd de CRX a cc 24cc 349cc	
3538 NISS 710 3539 NISS 810/Maxima 3540 NISS Roadster-SPL/SR 341) 3541 NISS PL/RL 411 3542 NISS Stanza 3543 NISS Sentra 3544 NISS Pulsar 3570 NISS MPV 3572 NISS Van 3577 NISS Pickup		3731 HOND Civic 3732 HOND Accor 3733 HOND Prelu 3734 HOND 600 3735 HOND Civic- 3736 HOND Acura 3761 HOND 0-500 3762 HOND 51-12 3763 HOND 125-3 3764 HOND 350-4	rd de CRX a cc 24cc 349cc 449cc	
3538 NISS 710 3539 NISS 810/Maxima 3540 NISS Roadster-SPL/SR 341) 3541 NISS PL/RL 411 3542 NISS Stanza 3543 NISS Sentra 3544 NISS Pulsar 3570 NISS MPV 3572 NISS Van 3577 NISS Pickup 3578 NISS Other (SUV/light true)	ck)	3731 HOND Civic 3732 HOND Accor 3733 HOND Prelu 3734 HOND 600 3735 HOND Civic- 3736 HOND Acura 3761 HOND 0-500 3762 HOND 51-12 3763 HOND 125-3 3764 HOND 350-4 3765 HOND 450-7	rd de CRX a cc 24cc 349cc 449cc 749cc	
3538 NISS 710 3539 NISS 810/Maxima 3540 NISS Roadster-SPL/SR 341) 3541 NISS PL/RL 411 3542 NISS Stanza 3543 NISS Sentra 3544 NISS Pulsar 3570 NISS MPV 3572 NISS Van 3577 NISS Pickup 3578 NISS Other (SUV/light true) 3579 NISS Unknown (SUV/light)	ck)	3731 HOND Civic 3732 HOND Accor 3733 HOND Prelu 3734 HOND 600 3735 HOND Civic- 3736 HOND Acura 3761 HOND 0-500 3762 HOND 51-12 3763 HOND 125-3 3764 HOND 350-4 3765 HOND 450-7 3766 HOND 750cc	rd de CRX a cc 24cc 349cc 149cc 749cc c & over	
3538 NISS 710 3539 NISS 810/Maxima 3540 NISS Roadster-SPL/SR 341) 3541 NISS PL/RL 411 3542 NISS Stanza 3543 NISS Sentra 3544 NISS Pulsar 3570 NISS MPV 3572 NISS Van 3577 NISS Pickup 3578 NISS Other (SUV/light true 3579 NISS Unknown (SUV/light)	ck)	3731 HOND Civic 3732 HOND Accor 3733 HOND Prelu 3734 HOND 600 3735 HOND Civic- 3736 HOND Acura 3761 HOND 0-500 3762 HOND 51-12 3763 HOND 125-3 3764 HOND 350-4 3765 HOND 450-7 3766 HOND 750cc 3769 HOND Unkn	rd de CRX acc 24cc 349cc 449cc 749cc c & over own (cc)	
3538 NISS 710 3539 NISS 810/Maxima 3540 NISS Roadster-SPL/SR 341) 3541 NISS PL/RL 411 3542 NISS Stanza 3543 NISS Sentra 3544 NISS Pulsar 3570 NISS MPV 3572 NISS Van 3577 NISS Pickup 3578 NISS Other (SUV/light true) 3579 NISS Unknown (SUV/light) 3580 NISS Axxess 3583 NISS COE (large truck)	ck)	3731 HOND Civic 3732 HOND Accor 3733 HOND Prelu 3734 HOND 600 3735 HOND Civic- 3736 HOND Acura 3761 HOND 0-500 3762 HOND 51-12 3763 HOND 125-3 3764 HOND 350-4 3765 HOND 450-7 3766 HOND 75000 3769 HOND Unknows	rd de CRX a cc 24cc 349cc 449cc 749cc c & over own (cc)	silo)
3538 NISS 710 3539 NISS 810/Maxima 3540 NISS Roadster-SPL/SR 341) 3541 NISS PL/RL 411 3542 NISS Stanza 3543 NISS Sentra 3544 NISS Pulsar 3570 NISS MPV 3572 NISS Van 3577 NISS Pickup 3578 NISS Other (SUV/light true 3579 NISS Unknown (SUV/light)	ck)	3731 HOND Civic 3732 HOND Accor 3733 HOND Prelu 3734 HOND 600 3735 HOND Civic- 3736 HOND Acura 3761 HOND 0-500 3762 HOND 51-12 3763 HOND 125-3 3764 HOND 350-4 3765 HOND 450-7 3766 HOND 750co 3769 HOND Unknows 3797 HOND Other	rd de CRX a cc 349cc 49cc c & over own (cc) c (automob	
3538 NISS 710 3539 NISS 810/Maxima 3540 NISS Roadster-SPL/SR 341) 3541 NISS PL/RL 411 3542 NISS Stanza 3543 NISS Sentra 3544 NISS Pulsar 3570 NISS MPV 3572 NISS Van 3577 NISS Pickup 3578 NISS Other (SUV/light true 3579 NISS Unknown (SUV/light 3580 NISS Axxess 3583 NISS COE (large truck) 3588 NISS Other (truck)	ck)	3731 HOND Civic 3732 HOND Accor 3733 HOND Prelu 3734 HOND 600 3735 HOND Civic- 3736 HOND Acura 3761 HOND 0-500 3762 HOND 51-12 3763 HOND 125-3 3764 HOND 350-4 3765 HOND 450-7 3766 HOND 75000 3769 HOND Unknows	rd de CRX acc 24cc 349cc 449cc 749cc c & over own (cc) Vehicle (automob	mobile)

1987 to 1990

38 Isuzu (ISU)	41 Mazda (Cont.)	(MAZD)		
3831 ISU I-Mark 3832 ISU Impulse 3833 ISU Stylus 3839 ISU Amigo 3870 ISU Trooper II 3877 ISU Pup pickup/Rodeo 3878 ISU Other (SUV/light truck) 3879 ISU Unknown (SUV/light truck) 3897 ISU Other Vehicle 3898 ISU Other (automobile) 3899 ISU Unknown (automobile) 3800 ISU Unknown (ISUZU)	4134 MAZD RX7 4135 MAZD GLC/323 4136 MAZD Cosmo 4137 MAZD 626 4138 MAZD 808 4139 MAZD Mizer 4140 MAZD R-100 4141 MAZD 618/616 4142 MAZD 1800 4143 MAZD 929 4144 MAZD MX-6 4145 MAZD Mista 4172 MAZD MPV			
39 Jaguar (JAGU)	4177 MAZD pickup			
3931 JAGU XJ-S Coupe 3932 JAGU XJ6/XJ12 Sedan/Coupe 3933 JAGU XK-E 3997 JAGU Other Vehicle 3998 JAGU Other (automobile) 3999 JAGU Unknown (automobile)	4178 MAZD Other (SUV/light truck) 4179 MAZD Unknown (SUV/light truck) 4197 MAZD Other Vehicle 4198 MAZD Other (automobile) 4199 MAZD Unknown (automobile) 4100 MAZD Unknown (MAZDA)			
4210	42 Mercedes-Benz	(MERZ)		
40 Lancia (LNCI) 4031 LNCI Beta Sedan/HPE 4032 LNCI Beta Coupe/Zagato 4033 LNCI Scorpion 4097 LNCI Other Vehicle 4098 LNCI Other (automobile) 4099 LNCI Unknown (automobile)	- 4231 MERZ 200/220/230/ 280/300 (sedan a 5-passenger Con 4232 MERZ 230SL/280SL (2-p 4233 MERZ 350 SL/450 SL, SL, 300 SL/500 S 4234 MERZ 350 SLC/450 SLC 4235 MERZ 280 SEL/300 SEL	and upe 'C' only) passenger) 380 SL/560 SL C/380 SLC		
41 Mazda (MAZD)	4236 MERZ 450 SEL/38SEL/500 SEC/4			
4131 MAZD RX2 4132 MAZD RX3 4133 MAZD RX4	SEL/560 SEC 4237 MERZ 300 SE/380 SE/4 4238 MERZ 600/6.9 sedan			

1987 to 1990

42 Mercedes-Benz (Cont.) (MERZ)	44 Peugeot (Cont.) (PEUG)
4239 MERZ 190	4434 PEUG 505/504
4275 MERZ Van derivative	4435 PEUG 604
4281 MERZ CBE (medium/heavy truck)	4436 PEUG 405
•	4461 PEUG 0-50cc
(medium/heavy truck)	4462 PEUG 51-124cc
	4469 PEUG Unknown cc
(medium/heavy truck)	4497 PEUG Other Vehicle
4284 MERZ Unknown engine location	· · · · · · · · · · · · · · · · · · ·
(medium/heavy truck)	4499 PEUG Unknown (automobile)
4285 MERZ Medium Bus	
4288 MERZ Other (truck)	45 Porsche (PORS)
4289 MERZ Unknown (truck)	
4290 MERZ COE: entry position unknown	4531 PORS 911
(medium/heavy truck)	4532 PORS 912/912E
4297 MERZ Other Vehicle	4533 PORS 914
4298 MERZ Other (automobile)	4534 PORS 924
4299 MERZ Unknown (automobile)	4535 PORS 928
4200 MERZ Unknown (MERCEDES-BENZ)	4536 PORS 930/Turbo
	4537 PORS 944
43MG (MG)	4538 PORS 959
	4597 PORS Other Vehicle
4331 MG MG Midget	4598 PORS Other (automobile)
4332 MG MGB	4599 PORS Unknown (automobile)
4333 MG MGB-GT	,
4334 MG MGA	46 Renault (RENA)
4335 MG TA/TC/TD/TF	
4336 MG MGC	4631 RENA LeCar
4397 MG Other Vehicle	4632 RENA 10/Dauphine/Caravelle/R-8
4398 MG Other (automobile)	4633 RENA 12
4399 MG Unknown (automobile)	4634 RENA 15
	4635 RENA 16
44 Peugeot (PEUG)	4636 RENA 17
	4637 RENA R18i
4431 PEUG 304	4638 RENA Fuego
4432 PEUG 403	4639 RENA Alliance
4433 PEUG 404	4640 RENA Encore
	10 10 INELWY ELHOOF

1987 to 1990

46 Renault (Cont.) (RENA)	49 Toyota (TOYT)
4641 RENA Alpine	4933 TOYT Celica
4644 RENA Medallion	4934 TOYT Celica Supra
4697 RENA Other Vehicle	4935 TOYT Cressida
4698 RENA Other (automobile)	4936 TOYT Crown
4699 RENA Unknown (automobile)	4937 TOYT Carina
	4938 TOYT Tercel
47 Saab (SAA)	4939 TOYT Starlet
	4940 TOYT Camry
4731 SAA 99/99E/900	4941 TOYT MR2
4732 SAA Sonnet	4970 TOYT 4-Runner
4733 SAA 95/96/97	4971 TOYT Land Cruiser
4734 SAA 9000	4972 TOYT Minivan
4797 SAA Other Vehicle	4977 TOYT Chinook (pickup)
4798 SAA Other (automobile)	4978 TOYT Other (SUV/light truck)
4799 SAA Unknown (automobile)	4979 TOYT Unknown (SUV/light truck)
,	4997 TOYT Other Vehicle
48 Subaru (SUBA)	4998 TOYT Other (automobile)
(00211)	4999 TOYT Unknown (automobile)
4831 SUBA FE/GF/DL/STD/GL/G/GLF	4900 TOYT Unknown (TOYOTA)
4832 SUBA Star	
4833 SUBA 360	50 Triumph (TRIU)
4834 SUBA Legacy	
4835 SUBA XT	5031 TRIU Spitfire
4836 SUBA Justy	5032 TRIU GT6
4843 SUBA Brat	5033 TRIU TR4
4878 SUBA Other (SUV/light truck)	5034 TRIU TR6
4879 SUBA Unknown (SUV/light truck)	5035 TRIU TR7/TR8
4897 SUBA Other Vehicle	5036 TRIU Herald
4898 SUBA Other (automobile)	5037 TRIU Stag
4899 SUBA Unknown (automobile)	5061 TRIU 0-50cc
4800 SUBA Unknown (SUBARU)	5062 TRIU 51-124 cc
	5063 TRIU 125-349 cc
49 Toyota (TOYT)	5064 TRIU 350-449 cc
TO TOYOLA (TOTT)	5065 TRIU 450-749 cc
4021 TOVT Corona	5066 TRIU 750cc & more
4931 TOYT Corolla	5069 TRIU Unknown (cc)
4932 TOYT Corolla	

1987 to 1990

50 Triumph (Cont.)	(TRIU)	52 Mitsubishi	(MITS)
FOOT TRUL Other Vehicle		5222 MITC Tradia	
5097 TRIU Other Vehicle		5232 MITS Cordin	
5098 TRIU Other (automobile)		5233 MITS Cordia	
5099 TRIU Unknown (automobile)		5234 MITS Galant/Sigma	
5000 TRIU Unknown (TRIUMPH)		5235 MITS Mirage	
		5336 MITS Precis	
51 Volvo (VOLV)		5237 MITS Eclipse	
		5270 MITS Montero	
5131 VOLV 122		5272 MITS Minivan	
5132 VOLV 142/144/145		5277 MITS pickup Mighty Max/SPX	
5133 VOLV 164		5278 MITS Other (SUV/light truck)	
5134 VOLV 240/242/244/245		5298 MITS Other (automobile)	
5135 VOLV 262/264/265		5299 MITS Unknown (automobile)	
5136 VOLV 1800		5200 MITS Unknown (MITSUBISHI)
5137 VOLV P-544			
5138 VOLV 760/780 GLE		53 Suzuki (SUZI)	
5139 VOLV 740 GLE			
5181 VOLV CBE (medium/heavy tru	ıck)	5331 SUZI SA 310/GLX	
5182 VOLV COE los	w-entry:	5334 SUZI Swift	
(medium/heavy truck)		5339 SUZI Sidekick	
5183 VOLV COE hig	h-entry:	5361 SUZI 0-0cc	
(medium/heavy truck)		5362 SUZI 51-124cc	
5184 VOLV Unknown engine	location	5363 SUZI 125-349cc	
(medium/heavy truck)		5364 SUZI 350-449cc	
5185 VOLV Medium bus		5365 SUZI 450-749cc	
5188 VOLV Other (truck)		5366 SUZI 750cc & over	
5189 VOLV Unknown (truck)		5369 SUZI Unknown (cc)	
5190 VOLV COE: entry position u	nknown	5370 SUZI SJ-410/Samurai	
(medium/heavy truck)		5378 SUZI Other (SUV/light truck)	
5197 VOLV Other Vehicle		5388 SUZI Other (truck)	
5198 VOLV Other (automobile)		5397 SUZI Other Vehicle	
5199 VOLV Unknown (automobile)		5300 SUZI Unknown (suzuki)	
5100 VOLV Unknown (VOLVO)		. ,	
		57 Lexus (LEXS)	
52 Mitsubishi	(MITS)		
		5731 LEXS-250	
5231 MITS Starion		5732 LEXS LS-400	

1987 to 1990

58 Infiniti (INFI)	60 BSA (Cont.) (B				
5831 INFI M30 5832 INFI Q45 59 Other Import ()	6065 BSA 450-749cc 6066 BSA 750cc and over 6069 BSA Unknown (cc) 6097 BSA Other Vehicle				
5931 Aston Martin	61 Ducati (DUCA)				
5932 Bricklin					
5933 Citroen	6161 DUCA 0-50cc				
5934 DeLorean	6162 DUCA 51-124cc				
5935 Ferrari	6163 DUCA 125-349cc				
5936 Hillman	6164 DUCA 350-449cc				
5937 Jensen	6165 DUCA 450-749cc				
5938 Lamborghini	6166 DUCA 750cc and over				
5939 Lotus	6169 DUCA Unknown (cc)				
5940 Maserati	6197 DUCA Other Vehicle				
5941 Morris					
5942 Rolls-Royce/Bentley	62 Harley-Davidson	(HD)			
5943 Rover 5944 Simca					
5945 Sunbeam	6261 HD 0-50cc				
5946 TVR	6262 HD 51-124cc				
5947 Daihatsu (Charade)	6263 HD 125-349cc				
5948 Desta (APV-utility)	6264 HD 350-449cc				
5949 Reliant (British)	6265 HD 450-749cc 6266 HD 750cc and over				
5950 Yugo `	6269 HD Unknown (cc)				
5951 Hyundai	6297 HD Other Vehicle				
5952 Sterling	0237 TID Other Vehicle				
5998 Other (automobile) (e.g.,	63 Kawasaki(KAWK)				
Morgan, Singer)	03 Rawasaki(RAWK)				
	6361 KAWK 0-50cc				
60 BSA (BSA)	- 6362 KAWK 51-124cc				
	6363 KAWK 125-349cc				
6061 BSA 0-50cc	6364 KAWK 350-449cc				
6062 BSA 51-124cc	6365 KAWK 450-749cc				
6063 BSA 125-349cc	6366 KAWK 750cc and over				
6064 BSA 350-449cc					

1987 to 1990

63 Kawasaki (Cont.)	(KAWK)	69 Other Motorcycle	()
6369 KAWK Unknown (cc) 6397 KAWK Other Vehicle		6961 0-50cc 6962 51-124cc 6963 125-349cc	
64 Moto Guzzi	(MOGU)	6964 350-449cc	
6461 MOGU 0-50cc 6462 MOGU 51-124cc 6463 MOGU 125-349cc 6464 MOGU 350-449cc		6965 450-749cc 6966 750cc and over 6969 Unknown (cc) 6997 Other Vehicle	
6465 MOGU 450-749cc		70 Moped – Use if Make Not listed	1
6466 MOGU 750cc and over 6469 MOGU Unknown (cc)		()	
6497 MOGU Other Vehicle		7061 0-50cc	
o lor mode outer verment		7062 51-124cc	
65 Norton (NORT)		7069 Unknown (cc)	
		OO Dro slavey	DDOC)
6561 NORT 0-50cc		80 Brockway	BROC)
6562 NORT 51-124cc 6563 NORT 125-349cc		8080 BROC Motorhome	
6564 NORT 350-449cc		8081 BROC CBE (medium/heavy tr	uck)
6565 NORT 450-749cc		· · · · · · · · · · · · · · · · · · ·	w-entry
6566 NORT 750cc and over		(medium/heavy truck)	,
6569 NORT Unknown (cc)		· · · · · · · · · · · · · · · · · · ·	h-entry:
6597 NORT Other Vehicle		(medium/heavy truck)	
		8084 BROC Unknown engine	
67 Yamaha (YAMA)		(medium/heavy truck) 8085 BROC Bus (Conventional (eng	
6761 YAMA 0-50cc 6762 YAMA 51-124cc 6763 YAMA 125-349cc 6764 YAMA 350-449cc 6765 YAMA 450-749cc 6766 YAMA 750cc and over 6769 YAMA Unknown (cc) 6797 YAMA Other Vehicle		front) 8086 BROC Bus (flat front, front eng 8087 BROC Bus (flat front, rear eng 8088 BROC Other (truck) 8089 BROC Unknown (truck) 8090 BROC COE entry position u (medium/heavy truck) 8097 BROC Other Vehicle	gine) gine) nknown

1987 to 1990

81 Diamond Reo or Reo (DIAR)	83 FWD (FWD)
8180 DIAR Motorhome	8380 FWD Motorhome
8181 DIAR CBE (medium/heavy truck)	8381 FWD CBE (medium/heavy truck)
8182 DIAR COE low-entry: (medium/heavy truck)	8382 FWD COE low-entry (medium/heavy truck)
8183 DIAR COE high-entry (medium/heavy truck)	8383 FWD COE high-entry (medium/heavy truck)
8184 DIAR Unknown engine location (medium/heavy truck)	8384 FWD Unknown engine location (medium/heavy truck)
8185 DIAR Bus	8385 FWD Bus
8186 DIAR Bus (flat front, front engine)	8386 FWD Bus (flat front, front engine)
8187 DIAR Bus (flat front, rear engine)	8387 FWD Bus (flat front, rear engine)
8188 DIAR Other (truck)	8388 FWD Other (truck)
8189 DIAR Unknown (truck)	8389 FWD Unknown (truck)
8190 DIAR COE entry position unknown	8390 FWD COE entry position unknown
(medium/heavy truck)	8397 FWD Other Vehicle
8197 DIAR Other Vehicle	
	84 International Harvester (INTL)
82 Freightliner or White Freightliner	
(FRHT)	8471 INTL Scout
	8473 INTL Pickup/panel
8280 FRHT Motorhome	8475 INTL Multistop
8281 FRHT CBE (medium/heavy truck)	8476 INTL Travellall
9292 EDUT COE low ontry (modium/hoovy)	0470 HVIE Havellall
6262 FRATI COE low-entry (medium/neavy	8478 INTL Other (SUV/light truck)
truck)	8478 INTL Other (SUV/light truck) 8479 INTL Unknown (SUV/light truck)
truck) 8283 FRHT COE high-entry	8478 INTL Other (SUV/light truck) 8479 INTL Unknown (SUV/light truck) 8480 INTL Motorhome
truck) 8283 FRHT COE high-entry (medium/heavy truck)	8478 INTL Other (SUV/light truck) 8479 INTL Unknown (SUV/light truck) 8480 INTL Motorhome 8481 INTL CBE (medium/heavy truck)
truck) 8283 FRHT COE high-entry (medium/heavy truck) 8284 FRHT Unknown engine location	8478 INTL Other (SUV/light truck) 8479 INTL Unknown (SUV/light truck) 8480 INTL Motorhome
truck) 8283 FRHT COE high-entry (medium/heavy truck)	8478 INTL Other (SUV/light truck) 8479 INTL Unknown (SUV/light truck) 8480 INTL Motorhome 8481 INTL CBE (medium/heavy truck) 8482 INTL COE low-entry (medium/heavy
truck) 8283 FRHT COE high-entry (medium/heavy truck) 8284 FRHT Unknown engine location (medium/heavy truck)	8478 INTL Other (SUV/light truck) 8479 INTL Unknown (SUV/light truck) 8480 INTL Motorhome 8481 INTL CBE (medium/heavy truck) 8482 INTL COE low-entry (medium/heavy truck)
truck) 8283 FRHT COE high-entry (medium/heavy truck) 8284 FRHT Unknown engine location (medium/heavy truck) 8285 FRHT Bus	8478 INTL Other (SUV/light truck) 8479 INTL Unknown (SUV/light truck) 8480 INTL Motorhome 8481 INTL CBE (medium/heavy truck) 8482 INTL COE low-entry (medium/heavy truck) 8483 INTL COE high-entry (medium/heavy
truck) 8283 FRHT COE high-entry (medium/heavy truck) 8284 FRHT Unknown engine location (medium/heavy truck) 8285 FRHT Bus 8286 FRHT Bus (flat front, front engine)	8478 INTL Other (SUV/light truck) 8479 INTL Unknown (SUV/light truck) 8480 INTL Motorhome 8481 INTL CBE (medium/heavy truck) 8482 INTL COE low-entry (medium/heavy truck) 8483 INTL COE high-entry (medium/heavy truck)
truck) 8283 FRHT COE high-entry (medium/heavy truck) 8284 FRHT Unknown engine location (medium/heavy truck) 8285 FRHT Bus 8286 FRHT Bus (flat front, front engine) 8287 FRHT Bus (flat front, rear engine)	8478 INTL Other (SUV/light truck) 8479 INTL Unknown (SUV/light truck) 8480 INTL Motorhome 8481 INTL CBE (medium/heavy truck) 8482 INTL COE low-entry (medium/heavy truck) 8483 INTL COE high-entry (medium/heavy truck) 8484 INTL Unknown engine location (medium/heavy truck) 8485 INTL Bus (conventional)
truck) 8283 FRHT COE high-entry (medium/heavy truck) 8284 FRHT Unknown engine location (medium/heavy truck) 8285 FRHT Bus 8286 FRHT Bus (flat front, front engine) 8287 FRHT Bus (flat front, rear engine) 8288 FRHT Other (truck) 8289 FRHT Unknown (truck) 8290 FRHT COE entry position unknown	8478 INTL Other (SUV/light truck) 8479 INTL Unknown (SUV/light truck) 8480 INTL Motorhome 8481 INTL CBE (medium/heavy truck) 8482 INTL COE low-entry (medium/heavy truck) 8483 INTL COE high-entry (medium/heavy truck) 8484 INTL Unknown engine location (medium/heavy truck) 8485 INTL Bus (conventional) 8486 INTL Bus (flat front, front engine)
truck) 8283 FRHT COE high-entry (medium/heavy truck) 8284 FRHT Unknown engine location (medium/heavy truck) 8285 FRHT Bus 8286 FRHT Bus (flat front, front engine) 8287 FRHT Bus (flat front, rear engine) 8288 FRHT Other (truck) 8289 FRHT Unknown (truck)	8478 INTL Other (SUV/light truck) 8479 INTL Unknown (SUV/light truck) 8480 INTL Motorhome 8481 INTL CBE (medium/heavy truck) 8482 INTL COE low-entry (medium/heavy truck) 8483 INTL COE high-entry (medium/heavy truck) 8484 INTL Unknown engine location (medium/heavy truck) 8485 INTL Bus (conventional)

1987 to 1990

84 International Hearvester (Cont.)	86 Mack (Cont.) (MACK)
HARVESTER)	8685 MACK Bus 8686 MACK Bus (flat front, front engine) 8687 MACK Bus (flat front, rear engine) 8688 MACK Other (truck) 8689 MACK Unknown (truck) 8690 MACK COE entry position unknown (medium/heavy truck) 8697 MACK Other Vehicle
85 Kenworth (KW)	OT D (1 11 (DTDD)
8580 KW Motorhome 8581 KW CBE (medium/heavy truck) 8582 KW COE low-entry (medium/heavy truck) 8583 KW COE high-entry (medium/heavy truck) 8584 KW Unknown engine location (medium/heavy truck) 8585 KW Bus 8586 KW Bus (flat front, front engine) 8587 KW Bus (flat front, rear engine) 8588 KW Other (truck) 8589 KW Unknown (truck) 8590 KW COE entry position unknown 8597 KW Other Vehicle	8780 PTRB Motorhome 8781 PTRB CBE (medium/heavy truck) 8782 PTRB COE low-entry (medium/heavy truck) 8783 PTRB COE high-entry (medium/heavy truck) 8784 PTRB Unknown engine location (medium/heavy truck) 8785 PTRB Bus 8786 PTRB Bus (flat front, front engine) 8787 PTRB Bus (flat front, rear engine) 8788 PTRB Other (truck) 8789 PTRB Unknown (truck) 8790 PTRB COE entry position unknown 8797 PTRB Other Vehicle
86 Mack (MACK)	00 \A/L:40 (\A/LIIT)
8680 Mack MACK Motorhome 8681 MACK CBE (medium/heavy truck) 8682 MACK COE low-entry (medium/heavy truck) 8683 MACK COE high-entry (medium/heavy truck) 8684 MACK Unknown engine location (medium/heavy truck)	8880 WHIT Motorhome 8881 WHIT CBE (medium/heavy truck) 8882 WHIT COE low-entry (medium/heavy truck) 8883 WHIT COE high-entry (medium/heavy truck)

1987 to 1990

88 White (Cont.) (WHIT)	98 Other Make ()		
8884 WHIT Unknown engine location (medium/heavy truck) 8885 WHIT Bus 8886 WHIT Bus (flat front, front engine)	9800 Other Unknown 9897 Other Vehicle 9899 Other Unknown auto		
8887 WHIT Bus (flat front, rear engine)	99 Unknown Make ()		
8888 WHIT Other (truck) 8889 WHIT Unknown (truck) 8890 WHIT COE entry position unknown (medium/heavy truck) 8897 WHIT Other Vehicle	9900 Unknown (automobile/motored cycle/ light truck/ truck) 9969 Unknown (motored cycle) 9979 Unknown (SUV/light truck) 9989 Unknown (truck)		
95 Other (truck or bus) ()	9997 Unknown (e.g., snowmobile/		
9501 Autocar 9502 Auto-Union-DKW 9503 Divco 9504 Western Star 9578 Other (SUV/light truck) 9588 Other (truck)	go-cart) 9999 Unknown (automobile)		

1982 to 1986

The make data is concatenated with the model data to form the make-model variable. The first two digits identify the make the next two digits identify the model. If one needs to select cars based on make and model the variable of choice is VINA MOD rather than MAK MOD.

Variable = MAK_MOD

Element =

01 American Motors * (AMER)	02 Jeep* (AMER)
Limited) is coded under Renault (46)	* Note that Jeep DJ-Series are coded under Make 03, Model 75.
0101 AMER Rambler/American	0298 AMER Other (automobile)
0102 AMER Rebel/Matador	0299 AMER Unknown (automobile)
0103 AMER Ambassador	0200 AMER Unknown (JEEP)
0104 AMER Pacer	, ,
0105 AMER AMX	03 AM General (AMGN)
0106 AMER Javelin 0107 AMER Hornet/Concord	
	0301 AMGN Dispatcher
0108 AMER Spirit/Gremlin 0109 AMER Eagle	0375 AMGN Dispatcher DJ-Series
0110 AMER SX4/Kammback	0387 AMGN Bus (rear engine)
0172 AMER Espace (minivan)	0388 AMGN Other (truck)
0198 AMER Other (automobile)	0389 AMGN Unknown (truck)
0199 AMER Unknown (automobile)	0397 AMGN Other Vehicle
o roo ranii (addonio ono)	0398 AMGN Other (automobile)
02 Jeep* (AMER)	0399 AMGN Unknown (automobile)
	0300 AMGN Unknown (AM GENERAL)
* Note that Jeep DJ-Series are coded under Make	

03, Model 75.

0201 AMER CJ-2/CJ-3/CJ-4 0202 AMER CJ-5/CJ-6/CJ-7/CJ-8 0271 AMER Cherokee 0273 AMER Pickup 0276 AMER Wagoneer 0277 AMER Comanche 0278 AMER Other (SUV/light truck) 0279 AMER Unknown (SUV/light truck)

0607 CHRY LeBaron 0609 CHRY Cordoba 0610 CHRY Newport/New Yorker 0614 CHRY E-Class 0615 CHRY Laser 0616 CHRY LeBaron GTS

06 Chrysler (CHRY)

0631 CHRY Maserati

1982 to 1986

06 Chrysler (Cont.)	CHRY)	07 Do	dge (Co	ont.)		(DODG)
0698 CHRY Other (automobile) 0699 CHRY Unknown (automobile)		0782 0783		DG (mediu DG	COE m/heavy COE	low-entry truck) high-entry
07 Dodge (DODG)					m/heavy	
0701 DODG Dart 0702 DODG Coronet/Charger/Magn 0703 DODG Polara/Monaco 0704 DODG Royal Monaco 0705 DODG Challenger 0706 DODG Aspen 0707 DODG Diplomat 0708 DODG Omni 0709 DODG Mirada 0710 DODG St. Regis 0711 DODG Aries (K) 0712 DODG 400 0713 DODG RAMPAGE 0714 DODG 600 0715 DODG Daytona 0716 DODG Lancer 0717 DODG Shadow 0732 DODG Arrow	um	0785 [0788 [0789 [0790] 0797 [0798 [0799] 0700 [0810 [0897] 0898 [DODG NODG COODG CO	(medium) Medium Other (t) Jnknov COE, e (mediu) Other V Other (a) Jnknov (CHRY mperial Other V Other (a)	m/heavy n Bus (no- ruck) vn (truck) entry posi m/heavy rehicle automobil vn (autom vn (DODG	t van-based) ition unknown truck) ie) nobile) E)
0733 DODG Challenger (import)		09 Ply	mouth			(PLYM)
0734 DODG Colt 0735 DODG Conquest 0743 DODG Colt pickup, Vista Van 0771 DODG Ramcharger 0772 DODG Caravan 0773 DODG D, W-Series Pickup 0774 DODG Van 0777 DODG Dakota/D50 0778 DODG Other (SUV/light truck) 0779 DODG Unknown (SUV/light truck) 0781 DODG CBE (medium/heavy true)	,	0902 F 0903 F 0904 F 0905 F 0906 F 0907 F 0908 F 0911 F 0913 F		Satellite Fury Gran Fu Sarracu Volare Caravell Horizon Celiant (Scamp	da e (K)	•

1982 to 1986

09 Plymouth (Cont.) (PLYM)	12 Ford (Cont.) (FORD)
09 Plymouth (Cont.) (PLYM) 0931 PLYM Cricket 0932 PLYM Arrow 0933 PLYM Sapporo (import) 0934 PLYM Champ/Colt (import) 0935 PLYM Conquest 0971 PLYM Trailduster	12 Ford (Cont.) (FORD) 1232 FORD Fiesta 1233 FORD Laser 1270 FORD Bronco II 1271 FORD Bronco 1272 FORD Aerostar 1273 FORD F-Series pickup
0972 PLYM Voyager 0974 PLYM Van (Voyager) 0977 PLYM Arrow pickup 0978 PLYM Other (SUV/light truck) 0979 PLYM Unknown (SUV/light truck) 0997 PLYM Other Vehicle 0998 PLYM Other (automobile)	1274 FORD Van 1275 FORD Van Derivative 1277 FORD Ranger 1278 FORD Other (SUV/light truck) 1279 FORD Unknown (SUV/light truck) 1281 FORD CBE (medium/heavy truck) 1282 FORD COE low-entry
0999 PLYM Unknown (automobile) 0900 PLYM Unknown (PLYMOUTH) 12 Ford (FORD)	(medium/heavy truck) 1283 FORD COE high-entry (medium/heavy truck) 1284 FORD Unknown engine location
1201 FORD Falcon 1202 FORD Fairlane 1203 FORD Mustang/Mustang II 1204 FORD Thunderbird 1205 FORD LTD II 1206 FORD LTD/Galaxy/Torino 1207 FORD Ranchero 1208 FORD Maverick 1209 FORD Pinto	(medium/heavy truck) 1285 FORD Medium Bus 1288 FORD Other (truck) 1289 FORD Unknown (truck) 1290 FORD COE, entry position unknown 1297 FORD Other Vehicle 1298 FORD Other (automobile) 1299 FORD Unknown (automobile) 1200 FORD Unknown (FORD)
1210 FORD Torino/Gran Torino	13 Lincoln (LINC)
1211 FORD Granada 1212 FORD Fairmont 1213 FORD Escort 1214 FORD EXP 1215 FORD Tempo 1216 FORD Crown Victoria 1217 FORD Taurus 1231 FORD English Ford	1301 LINC Lincoln Continental 1302 LINC Mark 1311 LINC Versailles 1397 LINC Other Vehicle 1398 LINC Other (automobile) 1399 LINC Unknown (LINCOLN)

1982 to 1986

14 Mercury (MERC)	18 Buick (Cont.)	(BUIC)
1402 MERC Cyclone 1403 MERC Capri-Domestic 1404 MERC Cougar 1405 MERC Cougar XR7 1406 MERC Marquis/Monterey 1408 MERC Bobcat 1409 MERC Bobcat 1410 MERC Montego 1411 MERC Montego 1411 MERC Zephyr 1413 MERC Lynx 1414 MERC LN7 1415 MERC Topaz 1416 MERC Grand Marquis 1417 MERC Sable 1431 MERC Capri - Import 1433 MERC Pantera 1434 MERC Merkur 1435 MERC Scorpio 1497 MERC Other Vehicle 1498 MERC Other (automobile	1831 BUIC Opel Kadette 1832 BUIC Opel Manta/1900 1833 BUIC Opel GT 1834 BUIC Opel Isuzu 1397 BUIC Other Vehicle 1898 BUIC Other (automobile) 1899 BUIC Unknown (automobile) 19 Cadillac (CADI) 1903 CADI DeVille/Brougham 1904 CADI Limousine 1905 CADI Eldorado 1906 CADI Commercial Series 1909 CADI Allante 1914 CADI Seville 1916 CADI Cimarron 1997 CADI Other Vehicle 1998 CADI Other (automobile) 1999 CADI Unknown (automobile)	
18 Buick (BUIC)	20 Chevrolet	(CHEV)
1801 BUIC Regal/Century/Special 1802 BUIC LeSabre/Wildcat/Centurion 1803 BUIC Electra, Electra 225 1805 BUIC Riviera 1808 BUIC Apollo 1810 BUIC Regal 1812 BUIC Skyhawk 1815 BUIC Skylark 1816 BUIC Skylark J/T 1817 BUIC Centruy A/T 1818 BUIC Somerset	- 2001 CHEV Malibu/Chevelle 2002 CHEV Caprice/Impala 2004 CHEV Corvette 2006 CHEV Corvair 2007 CHEV El Camino 2008 CHEV Nova 2009 CHEV Camaro 2010 CHEV Monte Carlo 2011 CHEV Vega 2012 CHEV Monza 2013 CHEV Chevette 2015 CHEV Citation 2016 CHEV Cavalier	

1982 to 1986

20 Chevrolet (Cont.) (CHEV)	21 Oldsmobile (Cont.) (OLDS)	
2017 CHEV Celebrity 2019 CHEV Baretta/Corsica 2031 CHEV Spectrum (Isuzu-made) 2032 CHEV Nova (Toyota) 2033 CHEV Sprint 2070 CHEV Blazer S-10 2071 CHEV Blazer 2072 CHEV Astrovan 2073 CHEV G-Series pickup 2074 CHEV G-Series Van 2075 CHEV Van Derivatives 2078 CHEV Other (SUV/light truck) 2079 CHEV Unknown (SUV/light truck) 2081 CHEV CBE (medium/heavy truck) 2082 CHEV COE low-entry (medium/heavy truck) 2083 CHEV COE high-entry (medium/heavy truck) 2084 CHEV Unknown engine location (medium/heavy truck) 2085 CHEV BUS 2088 CHEV Other (truck) 2089 CHEV Unknown (truck) 2090 CHEV COE, entry position unknown 2097 CHEV Other (automobile	2112 OLDS Starfire 2115 OLDS Omega 2116 OLDS Firenza 2117 OLDS Ciera 2118 OLDS Calais 2197 OLDS Other Vehicle 2198 OLDS Other (automobile) 2199 OLDS Unknown (automobile) 22 Pontiac (PONT) 2201 PONT LeMans/Tempest 2202 PONT Bonneville/Cataline/Parisienne 2205 PONT Fiero 2208 PONT Ventura 2209 PONT Firebird/Trans Am 2210 PONT Grand Prix 2211 PONT Astre 2212 PONT Sunbird 2213 PONT T1000/1000 2215 PONT Phoenix 2216 PONT J-2000 2217 PONT 6000 2218 PONT Grand AM 2297 PONT Other Vehicle 2298 PONT Other (automobile)	
2099 CHEV Unknown (automobile) 2000 CHEV Unknown (CHEVROLET)	2299 PONT Unknown (automobile)	
21 Oldsmobile (OLDS)	23 GMC (GMC)	
2101 OLDS Cutclass 2102 OLDS Delta 88 2103 OLDS Ninety-Eight 2105 OLDS Toronado 2106 OLDS Commercial Series	2307 GMC Caballero/Sprint 2370 GMC Jimmy S-15 2371 GMC Jimmy (full-size truck based) 2372 GMC Safari (minivan) 2373 GMC C, K-Series pickup 2374 GMC G Van/Vandura, Rally Van	

1982 to 1986

23 GMC (Cont.) (GMC)	30 Volkswagen (Cont.) (VOLK)		
2375 GMC Van Derivatives 2376 GMC Suburban 2277 GMC S15 2378 GMC Other (SUV/light truck) 2379 GMC Unknown (SUV/light truck) 2381 GMC CBE (medium/heavy truck) 2382 GMC COE low-entry (medium/heavy truck) 2383 GMC COE high-entry (medium/heavy truck) 2384 GMC Unknown engine location (medium/heavy truck) 2385 GMC BUS 2388 GMC Other (truck) 2389 GMC Unknown (truck)	3037 VOLK Dasher 3038 VOLK Scirocco 3039 VOLK The Thing 3040 VOLK Jetta 3041 VOLK Quantum 3042 VOLK Golf 3072 VOLK Rabbit pickup 3074 VOLK Van/Vanagon/Camper 3078 VOLK Other (SUV/light truck) 3079 VOLK Unknown (SUV/light truck) 3097 VOLK Other Vehicle 3098 VOLK Other (automobile) 3099 VOLK Unknown (automobile) 3090 VOLK Unknown (volkswagen)		
2390 GMC COE, entry position unknown	31 Alfa Romeo (ALFA)		
(medium/heavy truck) 2397 GMC Other Vehicle 2398 GMC Other (automobile) 2399 GMC Unknown (automobile) 2300 GMC Unknown (GMC)	3131 ALFA Spider 3132 ALFA Sports Sedan 3133 ALFA Sprint Veloce 3134 ALFA GTV-6 3197 ALFA Other Vehicle		
29 Other Domestic ()	3198 ALFA Other (automobile)		
2901 Studebaker/Avanti	3199 ALFA Unknown (automobile)		
2902 Checker 2998 Other (automobile)	32 Audi (AUDI)		
30 Volkswagen (VOLK)	3231 AUDI Super 90 3232 AUDI 100		
3031 VOLK Karmann Ghia 3032 VOLK Beetle 3033 VOLK Super Beetle 3034 VOLK 411/412 3035 VOLK Squareback/Fastback 3036 VOLK Rabbit	3232 AUDI 100 3233 AUDI Fox 3234 AUDI 4000 3235 AUDI 5000 3236 AUDI Quattro 3297 AUDI Other Vehicle 3298 AUDI Other (automobile) 3299 AUDI Unknown (automobile)		

1982 to 1986

33 Austin/Austin Healey	/Aligt\	35 Nissan/Datsun (Cont.)	(NISS)
33 Austin/Austin Healey	(AU31)	33 Missail/Datsuil (Colit.)	(14133)
3331 AUST Marina		3535 NISS 310	
3332 AUST America		3536 NISS 510	
3333 AUST Healey Sprite		3537 NISS 610	
3334 AUST Healey 3000		3538 NISS 710	
3335 AUST Mini		3539 NISS 810 Maxima	
3397 AUST Other Vehicle		3540 NISS Roadster (SPL 311/SRL 341)	
3398 AUST Other (automobile)		3541 NISS PL 411/RL 411	
3399 AUST Unknown (automobile	e)	3542 NISS Stanza	
		3543 NISS Sentra	
34 BMW (BMW)		3544 NISS Pulsar	
		3570 NISS MPV	
3431 BMW 1600, 2002		3572 NISS Pickup	
3432 BMW Coupe		3578 NISS Other (SUV/ligh	
3433 BMW Bavaria Sedan		3579 NISS Unknown suv/li	• ,
3434 BMW 630, 633		3583 NISS COE (large truc	CK)
3435 BMW 318i, 320i, 325E		3597 NISS Other Vehicle	silo)
3436 BMW 524i, 528i, 530i, 533i		3598 NISS Other (automob	
3437 BMW 733i		3599 NISS Unknown (automobile) 3500 NISS Unknown (DATSUN)	
3461 BMW 0-50cc		3300 MISS CHRIOWII (DATA	JON)
3462 BMW 51-124cc		36 Fiat (FIAT)	
3463 BMW 125-349cc		30 Flat (FIAT)	
3464 BMW 350-449cc 3465 BMW 450-749cc		2621 FIAT 124 (Coupe/See	don)
3466 BMW 750cc or over		3631 FIAT 124 (Coupe/Sedan)	
3469 BMW Unknown (cc)		3632 FIAT 124 Spider 3633 FIAT Brava/131	
3497 BMW Other Vehicle		3634 FIAT 850 (Coupe & S	Spyder)
3498 BMW Other (automobile)		3635 FIAT 128	, p y a.c. /
3499 BMW Unknown automobile)		3636 FIAT X-1/9	
3400 BMW Unknown (BMW)		3637 FIAT Strada	
· ,		3697 FIAT Other Vehicle	
35 Nissan/Datsun	(NISS)	3698 FIAT Other (automob	ile)
-	, ,	3699 FIAT Unknown (autor	mobile)
3531 NISS F-10			
3532 NISS 200 SX		37 Honda (HOND	
3533 NISS B210/210/1200			
3534 NISS 240/260/280/300		3731 HOND Civic	

1982 to 1986

37 Honda (Cont.)	(HOND	39 Jaguar (Cor	nt.)	(JAGU)
3732 HOND Accord 3733 HOND Prelude 3734 HOND 600 3735 HOND Civic-Crx		3997 JAGU Oth 3998 JAGU Oth 3999 JAGU Unk)
3736 HOND Acura		40 Lancia (L	.NCI)	
3761 HOND 0-50cc 3762 HOND 51-124cc 3763 HOND 125-349cc 3764 HOND 350-449cc 3765 HOND 450-749cc 3766 HOND 750cc or over 3769 HOND Unknown (cc) 3797 HOND Other Vehicle		4031 LNCI Beta 4032 LNCI Beta 4033 LNCI Scor 4097 LNCI Othe 4098 LNCI Othe 4099 LNCI Unki	a Coupe/Zagato rpion er Vehicle	
3798 HOND Other (automobile)				
3799 HOND Unknown (automobile	e)	41 Mazda (M	1AZD)	
38 Isuzu (ISU) 38 Isuzu (ISU) 3831 ISU I-Mark 3832 ISU Impulse 3833 ISU Aska 3870 ISU Trooper II 3877 ISU P'up (Rodeo pickup) 3878 ISU Other (SUV/light truck) 3879 ISU Unknown (SUV/light truck) 3897 ISU Other Vehicle) 3898 ISU Other (automobile) 3899 ISU Unknown (automobile) 3800 ISU Unknown (ISUZU)	ck)		33 44 47 .C/323 smo 6 8 zer 100 8/616 00	
39 Jaguar (JAGU)		4197 MAZD Oth	`	i doit <i>j</i>
3931 JAGU XJ-S Coupe 3932 JAGU XJ6/XJ12 Sedan/Cou 3933 JAGU XK-E	pe	4198 MAZD Oth	ner (automobile) known (automobile	e)

1982 to 1986

42 Mercedes-Benz	(MERZ)	43 MG (Cont.)	(MG)	
4224 MEDZ 200/220/220/240/25	·n/200/	4224 NAC NACA		
4231 MERZ 200/220/230/240/25		4334 MG MGA		
•	passenger	4335 MG TA/TC/TD/TF		
Coupe 'C' only)	222222221	4336 MG MGC		
4232 MERZ 230 SL/280 SL (2 P 4233 MERZ 350 SL/450 SL/380	• ,	4397 MG Other Vehicle		
4234 MERZ 350 SL/450 SL/360 4234 MERZ 350 SLC/450 SLC/3		,		
	80 SLC	4399 MG Unknown (automobile)		
4235 MERZ 300 SEL/280 SEL 4236 MERZ 450 SEL/380	SEL/500	44 B 4 (BEUG)		
SEL/500 SEC/420		44 Peugeot (PEUG)		
SEL/500 SEC/420 SEL/560 SEC	3EL/300			
4237 MERZ 380 SE/450 SE		4431 PEUG 304		
4237 MERZ 380 SE/430 SE 4238 MERZ 600/6.9 SEDAN		4432 PEUG 403		
4239 MERZ 190		4433 PEUG 404		
4275 MERZ Van Derivative		4434 PEUG 505/504		
	v truok)	4435 PEUG 604		
4281 MERZ CBE (medium/heav	•	4461 PEUG 0-50cc		
4282 MERZ COE low entry (med	ilum/neavy	4462 PEUG 51-124cc		
truck) 4283 MERZ COE hig	h entry	4469 PEUG Unknown (cc)		
(medium/heavy tru	-	4497 PEUG Other Vehicle		
4284 MERZ Unknown engin	,	4498 PEUG Other (automobile)		
(medium/heavy tru		4499 PEUG Unknown (automobile)		
4285 MERZ Medium Bus	J. 1,			
4288 MERZ Other (truck)		45 Porsche (PORS)		
4289 MERZ Unknown (truck)				
4290 MERZ COE, entry position	n unknown	4531 PORS 911		
(medium/heavy tru		4532 PORS 912/912E		
4297 MERZ Other Vehicle	,	4533 PORS 914		
4298 MERZ Other (automobile)		4534 PORS 924		
4299 MERZ Unknown (automobile)		4535 PORS 928		
4200 MERZ Unknown (MERCEDE	S-BENZ)	4536 PORS 930/Turbo		
`	,	4537 PORS 944		
43 MG (MG)		4538 PORS 959		
()		4597 PORS Other Vehicle		
4331 MG MG Midget		4598 PORS Other (automobile)		
4332 MG MGB		4599 PORS Unknown (automobile)		
4333 MG MGB GT				
1000 1110 1110 0 1				

1982 to 1986

46 Renault (RENA)	49 Toyota (TOYT)
4624 DENIA LoCor	4931 TOYT Corona
4631 RENA LeCar 4632 RENA 10/Dauphine/Caravelle/R-8	4932 TOYT Corolla
4633 RENA 12	4933 TOYT Colona 4933 TOYT Celica
4634 RENA 15	4934 TOYT Celica 4934 TOYT Celica Supra
4635 RENA 16	4935 TOYT Celica Supra
4636 RENA 17	4936 TOYT Cressida 4936 TOYT Crown
4637 RENA R18i	4937 TOYT Carina
4638 RENA Fuego	4938 TOYT Tercel
4639 RENA Alliance	4939 TOYT Starlet
4640 RENA Encore	4940 TOYT Camry
4641 RENA Alpine	4941 TOYT MR2
4697 RENA Other Vehicle	4970 TOYT 4-Runner
4698 RENA Other (automobile)	4971 TOYT Landcruiser
4699 RENA Unknown (automobile)	4972 TOYT Mini-Van
(2000)	4974 TOYT Chinook
47 Saab (SAA)	4977 TOYT Pickup
(6701)	4978 TOYT Other (SUV/light truck)
4731 SAA 99/99E/900/9000	4779 TOYT Unknown (SUV/light truck)
4732 SAA Sonnet	4798 TOYT Other Vehicle
4733 SAA 95/96/97	4998 TOYT Other (automobile)
4797 SAA Other Vehicle	4999 TOYT Unknown (automobile)
4798 SAA Other (automobile)	4900 TOYT Unknown (TOYOTA)
4799 SAA Unknown (automobile)	
(44.6.1.6.1.6.1.6.1.6.1.6.1.6.1.6.1.6.1.6	50 Triumph (TRIU)
48 Subaru (SUBA)	<u> </u>
	─ 5001 TRIU Spitfire
4831 SUBA FE/GF/DL/STD/GL/G/GLF	5002 TRIU GT6
4832 SUBA Star	5003 TRIU TR4
4833 SUBA 360	5004 TRIU TR6
4843 SUBA Brat	5005 TRIU TR7/TR8
4878 SUBA Other (SUV/light truck)	5036 TRIU Herald
4879 SUBA Unknown (SUV/light truck)	5037 TRIU Stag
4897 SUBA Other Vehicle	5061 TRIU 0-50cc
4898 SUBA Other (automobile)	5062 TRIU 51-124cc
4899 SUBA Unknown (automobile)	5063 TRIU 125-349cc
4800 SUBA Unknown (SUBARU)	

1982 to 1986

50 Triumph (Cont.)	(TRIU)	52 Mitsubishi	(MITS)
	<u> </u>		
5064 TRIU 350-449cc		5231 MITS Starion	
5065 TRIU 450-749cc		5232 MITS Tredia	
5066 TRIU 750cc or more		5233 MITS Cordia	
5069 TRIU Unknown (cc)		5234 MITS Galant	
5097 TRIU Other Vehicle		5235 MITS Mirage	
5098 TRIU Other (automobile)		5270 MITS Montero	
5099 TRIU Unknown (automobile)		5272 MITS Mini-Van	
5000 TRIU Unknown (тriuмрн)		5277 MITS Pickup	
		5298 MITS Other (automobile)	
51 Volvo (VOLV)		5299 MITS Unknown (automobile)	
		5200 MITS Unknown (MITSUBISHI)	
5131 VOLV 122			
5132 VOLV 142/144/145		53 Suzuki (SUZI)	
5133 VOLV 164			
5134 VOLV 242/244/245		5331 SUZI SA 310	
5135 VOLV 262/264/265		5361 SUZI 0-50cc	
5136 VOLV 1800		5362 SUZI 51-124cc	
5137 VOLV P-544		5363 SUZI 125-349cc	
5138 VOLV 760/780 GLE		5364 SUZI 350-449cc	
5139 VOLV 740 GLE		5365 SUZI 450-749cc	
5181 VOLV CBE (medium/heavy tru	,	5366 SUZI 750cc or over	
5182 VOLV COE low-entry (medium	n/heavy	` '	
truck)		5370 SUZI SJ-410	
_	h-entry	5397 SUZI Other Vehicle	
(medium/heavy truck)		5300 SUZI Unknown (SUZUKI)	
5184 VOLV Unknown engine I	ocation		
(medium/heavy truck)		59 Other Import	()
5185 VOLV Medium Bus			
5188 VOLV Other (truck)		5931 Aston Martin	
5189 VOLV COE contra position us	مبدوماده	5932 Bricklin	
5190 VOLV COE, entry position ur	iknown	5933 Citroen	
(medium/heavy truck) 5197 VOLV Other Vehicle		5934 Delorean	
		5935 Ferrari	
5198 VOLV Other (automobile)		5936 Hillman	
5199 VOLV Unknown (automobile) 5100 VOLV Unknown (voLvo)		5937 Jensen	
STOO VOLV OHKHOWH (VOLVO)		5938 Lamborghini	

1982 to 1986

59 Other Import (Cont.) ()	61 Ducati (Cont.)	(DUCA)
5939 Lotus 5940 Maserati 5941 Morris	6169 DUCA Unknown (cc) 6197 DUCA Other Vehicle	
5942 Rolls Royce/Bentley	62 Harley-Davidson	(HD)
5943 Rover 5944 Simca 5945 Sunbeam 5946 TVR 5947 Daihatsu (Charade) 5948 Desta (APV-utility) 5949 Reliant (British) 5950 Yugo 5951 Hyundai 5998 Other (automobile) (e.g.,	6261 HD 0-50cc 6262 HD 51-124cc 6263 HD 125-349cc 6264 HD 350-449cc 6265 HD 450-749cc 6266 HD 750cc and over 6269 HD Unknown (cc) 6297 HD Other Vehicle	
Morgan, Singer)	63 Kawasaki	(KAWK)
60 BSA (BSA) 6061 BSA 0-50cc 6062 BSA 51-124cc 6063 BSA 125-349cc 6064 BSA 350-449cc 6065 BSA 450-749cc 6066 BSA 750cc and over 6069 BSA Unknown (cc) 6097 BSA Other Vehicle	6361 KAWK 0-50cc 6362 KAWK 51-124cc 6363 KAWK 125-349cc 6364 KAWK 350-449cc 6365 KAWK 450-749cc 6366 KAWK 750cc and over 6369 KAWK Unknown (cc) 6397 KAWK Other Vehicle	
	64 Moto-Guzzi	(MOGU)
61 Ducati (DUCA) 6161 DUCA 0-50cc 6162 DUCA 51-124cc 6163 DUCA I 125-349cc 6164 DUCA 350-449cc 6165 DUCA I 450-749cc 6166 DUCA 750cc and over	6461 MOGU 0-50cc 6462 MOGU 51-124cc 6463 MOGU 125-349cc 6464 MOGU 350-449cc 6465 MOGU 450-749cc 6466 MOGU 750cc and over 6469 MOGU Other (cc) 6497 MOGU Other Vehicle	

1982 to 1986

65 NORTON (NORT)	80 Brockway (BROC)
6561 NORT 0-50cc 6562 NORT 51-124cc 6563 NORT 125-349cc 6564 NORT 350-449cc 6565 NORT 450-749cc 6566 NORT 750cc and over 6569 NORT Unknown (cc) 6597 NORT Other Vehicle	8080 BROC Motorhome 8081 BROC CBE (medium/heavy truck) 8082 BROC COE low-entry (medium/heavy truck) 8083 BROC COE high-entry (medium/heavy truck) 8084 BROC Unknown engine location (medium/heavy truck) 8085 BROC Bus 8086 BROC Bus (flat front, front engine)
6761 YAMA 0-50cc 6762 YAMA 51-124cc 6763 YAMA 125-349cc 6764 YAMA 350-449cc 6765 YAMA 450-749cc 6766 YAMA 750cc and over 6769 YAMA Unknown (cc) 6797 YAMA Other Vehicle	8087 BROC Bus (flat front, rear engine) 8088 BROC Other (truck) 8089 BROC Unknown (truck) 8090 BROC COE, entry position unknown (medium/heavy truck) 8097 BROC Other Vehicle 81 Diamond Reo or Reo (DIAR)
69 Other Motored Cycle ()	8180 DIAR Motorhome 8181 DIAR CBE (medium/heavy truck)
6961 0-50cc 6962 51-124cc 6963 125-349cc 6964 350-449cc 6965 450-749cc 6966 750cc and over 6969 Other (cc) 6997 Other Vehicle	(medium/heavy truck) 8183 DIAR COE high-entry (medium/heavy truck) 8184 DIAR Unknown engine location (medium/heavy truck) 8185 DIAR Bus 8186 DIAR Bus (flat front, front engine) 8187 DIAR Bus (flat front, rear engine) 8188 DIAR Other (truck) 8189 DIAR Unknown (truck) 8390 DIAR COE, entry position unknown
7061 0-50cc 7062 51-124cc 7069 Unknown (cc)	(medium/heavy truck) 8197 DIAR Other Vehicle

1982 to 1986

	84 International Harvester (INTL)-(NAVI)
(FRHT)	
	8471 INTL Scout
8280 FRHT Motorhome	8473 INTL Pickup/Panel
8281 FRHT CBE (medium/heavy truck)	8475 INTL Multistop
	8476 INTL Travellall
(medium/heavy truck)	8478 INTL Other (SUV/light truck)
` '	8479 INTL Unknown (SUV/light truck)
(medium/heavy truck)	8480 INTL Motorhome
8284 FRHT Unknown engine location	
(medium/heavy truck)	8482 INTL COE low-entry
8285 FRHT Bus	(medium/heavy truck)
8286 FRHT Bus (flat front, front engine)	8483 INTL COE high-entry
8287 FRHT Bus (flat front, rear engine)	(medium/heavy truck)
8288 FRHT Other (truck)	8484 INTL Unknown engine location
8289 FRHT Unknown (truck)	(medium/heavy truck)
8290 FRHT COE, entry position unknown	
(medium/heavy truck)	8486 INTL Bus (flat front, front engine)
8297 FRHT Other Vehicle	8487 INTL Bus (flat front, rear engine)
CEST THAT CARS VOLIGIE	8488 INTL Other (truck)
83 FWD (FWD)	8489 INTL Unknown (truck)
031 WD (1 WD)	8490 INTL COE, entry position unknown
0000 FMD Mataria area	(medium/heavy truck)
8380 FWD Motorhome	8497 INTL Other Vehicle
8381 FWD CBE (medium/heavy truck)	8400 INTL Unknown
8382 FWD COE low-entry	(INTERNATIONAL HARVESTER)
(medium/heavy truck)	,
8383 FWD COE high-entry	85 Kenworth (KW)
(medium/heavy truck)	OS Reliworth (RW)
8384 FWD Unknown engine location	0500 I/M Mastanla ana
(medium/heavy truck)	8580 KW Motorhome
8385 FWD Bus	8581 KW CBE (medium/heavy truck)
8386 FWD Bus (flat front, front engine)	8582 KW COE low-entry
8387 FWD Bus (flat front, rear engine)	(medium/heavy truck)
8388 FWD Other (truck)	8583 KW COE high-entry
8389 FWD Unknown (truck)	(medium/heavy truck)
8390 COE, entry position unknown	<u> </u>
(medium/heavy truck)	(medium/heavy truck)
8397 FWD Other Vehicle	

1982 to 1986

85 Kenworth (Cont.) (KW)	87 Peterbilt (Cont.) (PTRB)
	(1.112)
8585 KW Bus 8586 KW Bus (flat front, front engine) 8587 KW Bus (flat front, rear engine) 8588 KW Other (truck) 8589 KW Unknown (truck) 8590 KW COE, entry position unknown (medium/heavy truck) 8597 KW Other Vehicle	8782 PTRB COE low-entry (medium/heavy truck) 8783 PTRB COE high-entry (medium/heavy truck) 8784 PTRB Unknown engine location (medium/heavy truck) 8785 PTRB Bus 8786 PTRB Bus (flat front, front engine) 8787 PTRB Bus (flat front, rear engine)
86 Mack (MACK)	8788 PTRB Other (truck)
8680 MACK Motorhome 8681 MACK CBE (medium/heavy truck) 8682 MACK COE low-entry (medium/heavy truck) 8683 MACK COE high-entry	8789 PTRB Unknown (truck) 8790 PTRB COE, entry position unknown (medium/heavy truck) 8797 PTRB Other Vehicle
(medium/heavy truck) 8684 MACK Unknown engine location (medium/heavy truck) 8685 MACK Bus 8686 MACK Bus (flat front, front engine) 8687 MACK Bus (flat front, rear engine) 8688 MACK Other (truck) 8689 MACK Unknown (truck) 8690 MACK COE, entry position unknown (medium/heavy truck) 8697 MACK Other Vehicle	8880 WHIT Motorhome 8881 WHIT CBE (medium/heavy truck) 8882 WHIT COE low-entry
87 Peterbilt (PTRB)	8888 WHIT Other (truck)
8780 PTRB Motorhome 8781 PTRB CBE (medium/heavy truck)	8889 WHIT Unknown (truck) 8890 WHIT COE, entry position unknown (medium/heavy truck) 8897 WHIT Other Vehicle

1982 to 1986

95 Other (Truck or Bus)	()	99 Unknown Make	()
9501 Autocar 9502 Auto-Union-DKW 9503 Divco 9504 Western Star 9578 Other (SUV/light truck) 9588 Other (truck) 9597 Other Vehicle (bus)		9900 Unknown (as motored cycle truck) 9969 Unknown (motor 9979 Unknown (SUV/ 9989 Unknown (truck) 9999 Unknown (autor	light truck, or red cycle) light truck)
98 Other Make	()	•	
9800 Unknown 9897 Other Vehicle 9899 Unknown (automobile)		

1975 to 1981

The make data is concatenated with the model data to form the make-model variable. The first digit or two identifies the make, the last two digits identifies the model. The early years of data had different values but have been changed to the values listed here. If one needs to select cars based on make and model the variable of choice is VINA_MOD rather than MAK_MOD.

Variable = MAK_MOD

Values =

01 American Motors	(AMER)	03 AM General	(AMGN)
101 AMER Rambler/American 102 AMER Rebel/Matador 103 AMER Ambassador 104 AMER Pacer 105 AMER AMX 106 AMER Javelin 107 AMER Hornet/Concord 108 AMER Spirit/Gremlin 109 AMER Eagle 110 AMER SX4/Kammback	(AWEK)	301 AMGN Dispatcher 375 AMGN Dispatcher (DJ-Series 387 AMGN Bus (rear engine) 388 AMGN Other (truck) 389 AMGN Unknown (truck) 398 AMGN Other (automobile) 399 AMGN Unknown (automobile) 300 AMGN Unknown (AM GENERA	s) e) AL)
198 AMER Other (automobile)		06 Chrysler	(CHRY)
199 AMER Unknown (automobile))	607 CHRY LeBaron	
		609 CHRY Cordoba	
02 Jeep (AMER)		610 CHRY Newport/NewYorker	
		698 CHRY Other (automobile)	
201 AMER CJ-2/CJ-3/CJ-4		699 CHRY Unknown (automobile	•)
202 AMER CJ-5/CJ-6/CJ-7/CJ-8			
271 AMER Cherokee		07 Dodge (DODG)	
273 AMER Pickup			
276 AMER Wagoneer		701 DODG Dart	
278 AMER Other (SUV/light truck		702 DODG Coronet/Charger/Mag	gnum
279 AMER Other (outemphile)	uck)	703 DODG Polara/Monaco	
298 AMER Other (automobile) 299 AMER Unknown (automobile)	١	704 DODG Royal Monaco	
200 AMER Unknown (JEEP))	705 DODG Challenger	
ZOU AMEN OHRHOWH (JEEP)		706 DODG Aspen	

1975 to 1981

07 Dodge (DODG)	09 Plymouth (PLYM)
707 DODG Diplomat 708 DODG Omni 709 DODG Mirada 710 DODG St. Regis 711 DODG Aries 732 DODG Arrow 733 DODG Challenger-Import 734 DODG Colt 771 DODG Ramcharger 772 DODG D50/Colt Pickup 773 DODG D, W-Series Pickup 774 DODG Van 778 DODG Other (SUV/light truck) 779 DODG Unknown (SUV/light truck) 781 DODG CBE (medium/heavy truck) 782 DODG COE low-entry (medium/heavy truck)	901 PLYM Valiant/Duster/Scamp 902 PLYM Satellite/Belvedere 903 PLYM Fury 904 PLYM Gran Fury 905 PLYM Barracuda 906 PLYM Volare 907 PLYM Caravelle 908 PLYM Horizon 911 PLYM Reliant 931 PLYM Cricket 932 PLYM Arrow 933 PLYM Sapporo 934 PLYM Champ 971 PLYM Trailduster 972 PLYM Arrow pickup 974 PLYM Van (Voyager) 978 PLYM Other (SUV/light truck) 979 PLYM Unknown (SUV/light truck)
785 DODG Medium Bus (not van-based) 788 DODG Other (truck)	12 Ford (FORD)
789 DODG Unknown (truck) 798 DODG Other (automobile) 799 DODG Other (automobile) 700 DODG Unknown (DODGE) 810 CHRY Imperial 898 CHRY Other (automobile) 899 CHRY Unknown (automobile)	1201 FORD Falcon 1202 FORD Fairlane 1203 FORD Mustang/Mustang II 1204 FORD Thunderbird 1205 FORD LTD II 1206 FORD LTD/Galaxy/Custom 1207 FORD Ranchero 1208 FORD Maverick 1209 FORD Pinto

1975 to 1981

12 Ford (Cont.) (FORD)	14 Mercury (MERC)
1210 FORD Torino/Gran Torino 1211 FORD Granada 1212 FORD Fairmont 1213 FORD Escort 1231 FORD English Ford 1232 FORD Fiesta 1233 FORD Pantera 1271 FORD Bronco 1272 FORD Courier Pickup 1273 FORD Van 1275 FORD Van derivative 1278 FORD Van derivative 1278 FORD Unknown (SUV/light truck) 1279 FORD Unknown (SUV/light truck) 1281 FORD CBE (medium/heavy truck) 1282 FORD COE low-entry (medium/heavy truck) 1283 FORD COE high-entry (medium/heavy truck) 1284 FORD Unknown engine location (medium/heavy truck) 1285 FORD Medium Bus 1286 FORD Wedium Bus 1287 FORD Unknown (truck) 1289 FORD Unknown (truck) 1299 FORD Unknown (automobile) 1299 FORD Unknown (automobile) 1200 FORD Unknown (FORD)	1402 MERC Cyclone 1403 MERC Capri-Domestic 1404 MERC Cougar 1405 MERC Cougar XR7 1406 MERC Marquis/Monterey 1408 MERC Comet 1409 MERC Bobcat 1410 MERC Montego 1411 MERC Monarch 1412 MERC Zephyr 1413 MERC Lynx 1431 MERC Capri-Import 1498 MERC Other (automobile) 1499 MERC Unknown (automobile) 1801 BUIC Regal/Century/Special 1802 BUIC LeSabre/Wildcat/Centurion 1803 BUIC Electra, Electra 225 1805 BUIC Riviera 1808 BUIC Apollo 1812 BUIC Skyhawk 1815 BUIC Skylark 1831 BUIC Opel Kadette 1832 BUIC Opel Manta/1900 1833 BUIC Opel GT 1834 BUIC Opel Isuzu 1898 BUIC Other (automobile) 1899 BUIC Unknown (automobile)
1302 LINC Mark 1311 LINC Versailles 1398 LINC Other (automobile) 1399 LINC Unknown (automobile)	19 Cadillac (CADI) 1903 CADI DeVille/Brougham 1904 CADI Limousine
	1905 CADI Eldorado

1975 to 1981

19 Cadillac (Cont.)	CADI)	20 Chevrolet (Cont.) (CHEV)
1906 CADI Commercial Series 1914 CADI Seville 1916 CADI Cimarron 1998 CADI Other (automobile) 1999 CADI Unknown (automobile)		2084 CHEV Unknown engine location (medium/heavy truck) 2085 CHEV Bus 2088 CHEV Other (truck) 2089 CHEV Unknown (truck) 2098 CHEV Other (automobile)
20 Chevrolet (C	HEV)	2099 CHEV Unknown (automobile)
2001 CHEV Malibu/Chevelle 2002 CHEV Caprice/Impala		2000 CHEV Unknown (CHEVROLET) 21 Oldsmobile (OLDS)
2004 CHEV Corvette		(0130)
2004 CHEV Corvette 2006 CHEV Corvair 2007 CHEV El Camino 2008 CHEV Nova 2009 CHEV Camaro 2010 CHEV Monte Carlo 2011 CHEV Vega 2012 CHEV Monza 2013 CHEV Chevette 2015 CHEV Citation 2016 CHEV Cavalier		2101 OLDS Cutlass 2102 OLDS Delta 88 2103 OLDS Ninety-Eight 2105 OLDS Toronado 2106 OLDS Commercial Series 2112 OLDS Starfire 2115 OLDS Omega 2198 OLDS Other (automobile) 2199 OLDS Unknown (automobile)
2071 CHEV Blazer		22 Pontiac (PONT)
(medium/heavy truck)		2201 PONT LeMans/Tempest 2202 PONT Bonneville, Catalina 2208 PONT Ventura 2209 PONT Firebird/Trans Am 2210 PONT Grand Prix 2211 PONT Astra 2212 PONT Sunbird 2215 PONT Phoenix 2216 PONT J-2000 2298 PONT Other (automobile)

1975 to 1981

23 GMC (GMC)	30 Volkswagen (VOLK)
2307 GMC Caballero/Sprint 2371 GMC Jimmy 2373 GMC C, K-Series Pickup 2374 GMC G Van/Vandura, Rally Van 2375 GMC Van Derivatives 2376 GMC Suburban 2378 GMC Other (SUV/light truck) 2379 GMC Unknown (SUV/light truck) 2381 GMC CBE (medium/heavy truck) 2382 GMC COE low-entry (medium/heavy truck)	3007 VOLK Dasher 3008 VOLK Scirocco 3009 VOLK The Thing 3010 VOLK Jetta 3072 VOLK Rabbit pickup 3074 VOLK Van/Vanagon/Camper 3078 VOLK Other (SUV/light truck) 3079 VOLK Unknown (SUV/light truck) 3098 VOLK Other (automobile) 3099 VOLK Unknown (automobile) 3000 VOLK Unknown (VOLKSWAGEN)
2383 GMC COE high-entry (medium/heavy truck) 2384 GMC Unknown engine location (medium/heavy truck)	31 Alfa Romeo (ALFA) 3101 ALFA Spider
2385 GMC Bus 2388 GMC Other (truck) 2389 GMC Unknown (truck) 2398 GMC Other (automobile) 2399 GMC Unknown (automobile)	3102 ALFA Sports Sedan 3103 ALFA Sprint Veloce 3198 ALFA Other (automobile 3199 ALFA Unknown (automobile)
2300 GMC Unknown (GMC)	32 Audi (AUDI)
Other Domestic () 2901 Studebaker/Avanti 2902 Checker 2998 Other (automobile)	3201 AUDI Super 90 3202 AUDI 100 3203 AUDI Fox 3204 AUDI 4000 3205 AUDI 5000 3298 AUDI Other (automobile)
30 Volkswagen (VOLK)	3299 AUDI Unknown (automobile)
3001 VOLK Karmann Ghia 3002 VOLK Beetle 3003 VOLK Super Beetle 3004 VOLK 411/412 3005 VOLK Squareback/Fastback 3006 VOLK Rabbit	33 Austin/Austin Healey (AUST) 3301 AUST Marina 3302 AUST America 3303 AUST Healey Sprite 3304 AUST Healey 3000

1975 to 1981

33 Austin/Austin Healey (A	AUST)	35 Datsun (Cont.)	(DATS)
				,
3305 AUST Mini			PL 411/RL 411	
3398 AUST Other (automobile)		3572 DATS	•	
3399 AUST Unknown (automobile)			Other (SUV/light truck	
			Unknown (SUV/light t	ruck)
34 BMW (BMW)			Other (automobile)	
			Unknown (automobile	!)
3401 BMW 1600, 2002		3500 DATS	Unknown (datsun)	
3402 BMW Coupe				
3403 BMW Bavaria Sedan		36 Fiat	(FIAT)	
3404 BMW 630, 633				
3405 BMW 320i		3601 FIAT 1	24 (Coupe/Sedan)	
3406 BMW 528i, 530i		3602 FIAT 1	24 (Spider)	
3407 BMW 733i		3603 FIAT B	Brava/131	
3461 BMW 0-50 cc		3604 FIAT 8	50 (Coupe/Spyder)	
3462 BMW 51-124 cc		3605 FIAT 128		
3463 BMW 125-349 cc		3606 FIAT X-1/9		
3464 BMW 350-449 cc		3607 FIAT Strada		
3465 BMW 450-749 cc		3698 FIAT Other (automobile)		
3466 BMW 750 cc or over		3699 FIAT Unknown (automobile)		
3469 BMW Unknown (cc)				
3498 BMW Other (automobile)		37 Honda	(HOND)	
3499 BMW Unknown (automobile)				
3400 BMW Unknown (BMW)		3701 HOND	Civic	
		3702 HOND	Accord	
35 Datsun (DATS)		3703 HOND	Prelude	
		3704 HOND	600	
3501 DATS F-10		3761 HOND		
3502 DATS 200 SX		3762 HOND		
3503 DATS B210/210/1200		3763 HOND		
3504 DATS 240/260/280		3764 HOND		
3505 DATS 310		3765 HOND		
3506 DATS 510			750 cc or over	
3507 DATS 610			Unknown (cc)	
3508 DATS 710			Other (automobile)	
3509 DATS 810	044)		Unknown (automobile	e)
3510 DATS Roadster (SPL 311/SRL	_ 311)	3/00 HOND	Unknown (HONDA)	

1975 to 1981

38 Isuzu (ISU)	41 Mazda (MAZD)	
3801 ISU Gemini 3872 ISU Rodeo (pickup) 3878 ISU Other (SUV/light truck) 3879 ISU Unknown (SUV/light truck) 3898 ISU Other (automobile) 3899 ISU Unknown (automobile) 3800 ISU Unknown (ISUZU)	4111 MAZD 618/616 4112 MAZD 1800 4172 MAZD Pickup 4178 MAZD Other (SUV/light truck) 4179 MAZD Unknown (SUV/light truck) 4198 MAZD Other (automobile) 4199 MAZD Unknown (automobile) 4100 MAZD Unknown (MAZDA)	
39 Jaguar (JAGU)	42 Mercedes-Benz (MERZ)	
3901 JAGU XJ-S Coupe 3902 JAGU XJ6/XJ12 Sedan/Coupe 3903 JAGU XK-E 3998 JAGU Other (automobile) 3999 JAGU Unknown (automobile)	4201 MERZ 200/220/230/240/250/280/300 (Sedan and 5-passenger Coupe "C" only) 4202 MERZ 230 SL/280 SL (2-passenger) 4203 MERZ 350 SL/450 SL/380 SL 4204 MERZ 350 SLC/450 SLC/380 SLC	
40 Lancia (LNCI)	4205 MERZ 300 SEL/280 SEL	
4001 LNCI Beta Sedan/HPE 4002 LNCI Beta Coupe/Zagato 4003 LNCI Scorpion 4098 LNCI Other (automobile) 4099 LNCI Unknown (automobile)	4206 MERZ 450 SEL/380 SEL 4207 MERZ 450 SE 4208 MERZ 600/6.9 Sedan 4281 MERZ CBE (medium/heavy truck) 4282 MERZ COE low-en (medium/heavy truck) 4283 MERZ COE high-en	
41 Mazda (MAZD)	(medium/heavy truck) - 4284 MERZ Unknown engine location	
4101 MAZD RX2 4102 MAZD RX3 4103 MAZD RX4 4104 MAZD RX7 4105 MAZD GLC 4106 MAZD Cosmo 4107 MAZD 626 4108 MAZD 808 4109 MAZD Mizer 4110 MAZD R-100	(medium/heavy truck) 4285 MERZ Medium Bus 4288 MERZ Other (truck) 4289 MERZ Unknown (truck) 4298 MERZ Other (automobile) 4299 MERZ Unknown (automobile) 4200 MERZ Unknown (MERCEDES-BENZ)	

1975 to 1981

4603 RENA 12

43 MG (MG)	46 Renault (Cont.)	(RENA)
4301 MG MG Midget	4604 RENA 15	
4302 MG MGB	4605 RENA 16	
4303 MG MGB-GT	4606 RENA 17	
4304 MG MGA	4607 RENA RI8i	
4305 MG TA/TC/TD/TF	4698 RENA Unknown (automobile)	vilo)
4306 MG MGC 4398 MG Other (automobile)	4699 RENA Unknown (automob	nie)
4399 MG Unknown (automobile)	47 Saab (SAA)	
44 Peugeot (PEUG)	4701 SAA 99/99E/900	
	4702 SAA Sonnet	
4401 PEUG 304	4703 SAA 95/96/97	
4402 PEUG 403	4772 SAA Pickup	
4403 PEUG 404	4774 SAA Chinook	
4404 PEUG 505/504	4778 SAA Other (SUV/light truc	k)
4405 PEUG 604	4779 SAA Unknown (SUV/light	truck)
4498 PEUG Other (automobile)	4798 SAA Other (automobile)	
4499 PEUG Unknown (automobile)	4799 SAA Unknown (automobile	e)
45 Porsche (PORS)	48 Subaru (SUBA)	
4501 PORS 911	4801 SUBA FE/GF/DL/STD/GL/	/G/GLF
4502 PORS 912/912E	4802 SUBA Star	
4503 PORS 914	4803 SUBA 360	
4504 PORS 924	4872 SUBA Brat	
4505 PORS 928	4878 SUBA Other (SUV/light tru	,
4506 PORS 930/Turbo	4879 SUBA Unknown (SUV/ligh	it truck)
4598 PORS Other (automobile)	4898 SUBA Other (automobile)	
4599 PORS Unknown (automobile)	4899 SUBA Unknown (automob	oile)
46 Renault (RENA)	- -	
4601 RENA LeCar		
4602 RENA 10/Dauphine/Caravelle/R-8		

1975 to 1981

49 Toyota (Cont.)	(TOYT)	51 Vc	olvo (Cont.)	(VOLV)
4901 TOYT Corona		5102	VOLV 142/144/14	5
4902 TOYT Corolla			VOLV 142/144/14.	3
4903 TOYT Celica			VOLV 104 VOLV 242/244/24	5
4904 TOYT Celica Supra			VOLV 242/244/24	
4905 TOYT Cressida			VOLV 202/204/203	J
4906 TOYT Crown			VOLV 1000 VOLV P-544	
4907 TOYT Carina			VOLV CBE (mediu	ım/heavy truck)
4908 TOYT Tercel		5182		COE low-entry
4909 TOYT Starlet		0102		neavy truck)
4971 TOYT Land Cruiser		5183		COE high-entry
4998 TOYT Other (automobile)		0.00		neavy truck)
4999 TOYT Unknown (automobile)	5184		n engine location
4900 TOYT Unknown (TOYOTA)	,	0.0.		neavy truck)
(,		5185	VOLV Medium Bu	
50 Triumph (TRIU)		5188	VOLV Other (truck	()
oo mampir (mo)			VOLV Unknown (t	
5001 TRIU Spitfire			VOLV Other (auto	,
5002 TRIU GT6			VOLV Unknown (a	
5002 TRIO GT0 5003 TRIU TR4		5100	VOLV Unknown (v	/OLVO)
5004 TRIU TR6			·	•
5005 TRIU TR7/TR8		59 Ot	her Import	()
5006 TRIU Herald				, ,
5007 TRIU Stag		5931	Aston Marti	n
5061 TRIU 0-50 cc			Bricklin	
5062 TRIU 51-124 cc			Citroen	
5063 TRIU 125-349 cc			DeLorean	
5064 TRIU 350-449 cc			Ferrari	
5065 TRIU 450-749 cc			Hillman	
5066 TRIU 750 cc or more		5937	Jensen	
5069 TRIU Unknown (cc)		5938	Lamborghin	ni
5098 TRIU Other (automobile)			Lotus	
5099 TRIU Unknown (automobile)		5940	Maserati	
5000 TRIU Unknown (TRIUMPH)		5941	Morris	
,		5942	Rolls-Royce	e/Bentley
51 Volvo (VOLV)			Rover	-
		5944	Simca	
5101 VOLV 122		5945	Sunbeam	

1975 to 1981

59 Other Import (Cont.)	()	63 Kawasaki	(KAWK)
5946 TVR		6361 KAWK 0-50 cc	
5998 Other (automobile)	(e.g.,		
Morgan, Singer)	(c.g.,	6363 KAWK 125-349 cc	
Worgan, Omger)		6364 KAWK 350-449 cc	
60 BSA (BSA)		6365 KAWK 450-749 cc	
OU BOA (BOA)		6366 KAWK 750 cc and over	
6061 BSA 0-50 cc		6369 KAWK Unknown (cc)	
6062 BSA 51-124 cc		,	
6063 BSA 125-349 cc		64 Moto Guzzi	(MOGU)
6064 BSA 350-449 cc		<u> </u>	(
6065 BSA 450-749 cc		6461 MOGU 0-50 cc	
6066 BSA 750 cc and over		6462 MOGU 51-124 cc	
6069 BSA Unknown (cc)		6463 MOGU 125-349 cc	
(,		6464 MOGU 350-449 cc	
61 Ducati (DUCA)		6465 MOGU 450-749 cc	
		6466 MOGU 750 cc and over	
6161 DUCA 0-50 cc		6469 MOGU Unknown (cc)	
6162 DUCA 51-124 cc			
6163 DUCA 125-349 cc		65 Norton (NORT)	,
6164 DUCA 350-449 cc			
6165 DUCA 450-749 cc		6561 NORT 0-50 cc	
6166 DUCA 750 cc and over		6562 NORT 51-124 cc	
6169 DUCA Unknown (cc)		6563 NORT 125-349 cc	
(3)		6564 NORT 350-449 cc	
62 Harley-Davidson	(HD)	6565 NORT 450-749 cc	
OZ Harley Davidson	(110)	6566 NORT 750 cc and over	
6261 HD 0-50 cc		6569 NORT UNKNOWN (cc)	
6262 HD 51-124 cc		` ,	
6263 HD 125-349 cc		66 Suzuki (SUZI)	
6264 HD 350-449 cc		(00	
6265 HD 450-749 cc		6661 SUZI 0-50 cc	
6266 HD 750 cc and over		6662 SUZI 51-124 cc	
6269 HD Unknown (cc)		6663 SUZI 125-349 cc	
5255 FID GIRAIGHII (60)		6664 SUZI 350-449 cc	
		000 / 002. 000 110 00	

1975 to 1981

66 Suzuki (Cont.) (SUZ	ZI) 80 Brockway (BROC)
6665 SUZI 450-749 cc 6666 SUZI 750 cc and over 6669 SUZI Unknown (cc)	8083 BROC COE high-entry (medium/heavy truck) 8084 BROC Unknown engine location (medium/heavy truck)
67 Yamaha (YAMA)	8085 BROC Bus (flat front front anging)
6761 YAMA 0-50 cc 6762 YAMA 51-124 cc 6763 YAMA 125-349 cc 6764 YAMA 350-449 cc	8086 BROC Bus (flat front, front engine) 8087 BROC Bus (flat front, rear engine) 8088 BROC Other (truck) 8089 BROC Unknown (truck)
6765 YAMA 450-749 cc	81 Diamond Reo (DIAR)
6766 YAMA 750 cc and over 6769 YAMA Unknown (cc)	8180 DIAR Motorhome 8181 DIAR CBE (medium/heavy truck)
69 Other Motored Cycle (,
6961 0-50 cc 6962 51-124 cc 6963 125-349 cc 6964 350-449 cc 6965 450-749 cc 6966 750 cc and over 6969 unknown (cc)	(medium/heavy truck) 8183 DIAR COE high-entry (medium/heavy truck) 8184 DIAR Unknown engine location (medium/heavy truck) 8185 DIAR Bus 8186 DIAR Bus (flat front, front engine) 8187 DIAR Bus (flat front, rear engine) 8188 DIAR Other (truck) 8189 DIAR Unknown (truck)
7061 0-50 cc 7062 51-124 cc 7069 Unknown (cc)	82 Freightliner or White Freightliner (FRHT) 8280 FRHT Motorhome
80 Brockway (BRO	8281 FRHT CBE (medium/heavy truck)
8080 BROC Motorhome 8081 BROC CBE (medium/heavy truck) 8082 BROC COE low-en (medium/heavy truck)	(medium/heavy truck) 8283 FRHT COE low-entry 8283 FRHT COE high-entry (medium/heavy truck)

1975 to 1981

82 Freightliner or White Freightliner (Cont.) (FRHT)	84 International Harvester (Cont.) (INTL)	
· · · · · · · · · · · · · · · · · · ·	8483 INTL COE high-entry	
8284 FRHT Unknown engine location	(medium/heavy truck)	
	8484 INTL Unknown engine location (medium/heavy truck)	
8286 FRHT Bus (flat front, front engine)	8485 INTL Bus	
8287 FRHT Bus (flat front, rear engine)	8486 INTL Bus (flat front, front engine)	
8288 FRHT Other (truck)	8487 INTL Bus (flat front, rear engine)	
8289 FRHT Unknown (truck)	8488 INTL Other (truck)	
	8489 INTL Unknown (truck)	
83 FWD (FWD)	8400 INTL Unknown (INTERNATIONAL	
	HARVESTER)	
8380 FWD Motorhome		
8381 FWD CBE (medium/heavy truck)	85 Kenworth (KW)	
8382 FWD COE low-entry (medium/heavy		
truck)	8580 KW INTL Motorhome	
8383 FWD COE high-entry (medium/heavy	8581 KW CBE (medium/heavy truck)	
truck)	8582 KW COE low-entry (medium/heavy	
8384 FWD Unknown engine location	truck)	
(medium/heavy truck) 8385 FWD Bus	8583 KW COE high-entry (medium/heavy truck)	
8386 FWD Bus (flat front, front engine)	8584 KW Unknown engine location	
8387 FWD Bus (flat front, rear engine)	(medium/heavy truck)	
8388 FWD Other (truck)	8585 KW Bus	
8389 FWD Unknown (truck)	8586 KW Bus (flat front, front engine)	
cocc i ii 2 cimaicimi (a don)	8587 KW Bus (flat front, rear engine)	
84 International Harvester (INTL)	8588 KW Other (truck)	
04 International rial vester (IIVIE)	8589 KW Unknown (truck)	
8471 INTL Scout	,	
8473 INTL Pickup/Panel	86 Mack (MACK)	
8475 INTL Multistop		
8476 INTL Travellall	8680 MACK Motorhome	
8478 INTL Other (SUV/light truck)	8681 MACK CBE (medium/heavy truck)	
8479 INTL Unknown (SUV/light truck)	8682 MACK COE low-entry	
8480 INTL Motorhome	(medium/heavy truck)	
8481 INTL CBE (medium/heavy truck)	, , , , , , , , , , , , , , , , , , , ,	
8482 INTL COE low-entry (medium/heavy		
truck)		
•		

1975 to 1981

86 Mack (Cont.) (MACK)	88 White (Cont.) (WHIT)
8683 MACK COE high-entry (medium/heavy truck)	8883 WHIT COE high-entry (medium/heavy truck) 8884 WHIT Unknown engine location
(medium/heavy truck)	(medium/heavy truck)
8685 MACK Bus 8686 MACK Bus (flat front, front engine)	8885 WHIT Bus
8687 MACK Bus (flat front, rear engine)	8886 WHIT Bus (flat front, front engine)
8688 MACK Other (truck)	8887 WHIT Bus (flat front, rear engine)
8689 MACK Unknown (truck)	8888 WHIT Other (truck)
OZ Dataskit (DTDD)	8889 WHIT Unknown (truck)
87 Peterbilt (PTRB)	95 Other (Truck or Bus) ()
8780 PTRB Motorhome	33 Other (Truck of Bus)
8781 PTRB CBE (medium/heavy truck)	9501 Autocar
8782 PTRB COE low-entry (medium/heavy	
truck)	9503 Divco
·	9504 Western Star 9578 Other (SUV/light truck)
(medium/heavy truck) 8784 PTRB Unknown engine location	` ,
(medium/heavy truck)	Curer (arabit)
8785 PTRB Bus	98 Other Make ()
8786 PTRB Bus (flat front, front engine)	
8787 PTRB Bus (flat front, rear engine) 8788 PTRB Other (truck)	9800 Unknown
8789 PTRB Unknown (truck)	9899 Unknown (automobile)
	99 Unknown Make ()
88 White (WHIT)	99 OTIKITOWIT Make ()
8880 WHIT Motorhome 8881 WHIT CBE (medium/heavy truck)	9900 Unknown (as to automobile, motored cycle, light truck, or truck)
8882 WHIT COE low-entry (medium/heavy truck)	9979 Unknown (SUV/light truck) 9989 Unknown (truck) 9999 Unknown (automobile)

Vehicle Number

This is repeated in the Person file.

2009 and later

Variable = VEH NO

Element = 000 – 999 - Actual Number of Motor Vehicle

1975 to 2008

Variable = VEH NO

Element = 00 - 99 - Actual Number of Motor Vehicle

All vehicles will have a positive integer value. The value 0 is only used for pedestrians, cyclists, etc., in the Person File.

This variable is in each Vehicle and Person record. Together with the State Case, ST_CASE, it forms a unique identifier for the vehicle within the year. VEH_NO and ST_CASE **ARE OFTEN** used together as a key, when a Vehicle File and Person File, are merged, from the same year. This is done to insure that the correct occupants are placed in the proper vehicle. When non-occupants must be counted one should merge by VEH_NO, but do not merge with the VEHICLE File. For example, to obtain information on the day of the week, injury severity, and race merge the Accident File with the Person File using ST_CASE and merge that result with the Multiple Cause of Death (MCOD) data [this data is generally not available to the public] using ST_CASE, VEH_NO and PER_NO. Note: If this data is merged with the Vehicle File, then one loses all non-occupants. So there is a difference between merging with the VEH_NO and with the Vehicle File.

Also see: ST CASE, State Case, in any file.

Non-Occupants have VEH_NO = 00, in this case see N_MOT_NO under Non-Motorist Striking Vehicle Number in the Person File.

Vehicle Removal

Note: The element name was "Manner of Leaving Scene" from 1975 to 2008. The element name has been changed to "Vehicle Removal" since 2009.

2009 and later

Variable = TOWED

Element = Blank

- 1 Driven Away
- 2 Towed Due to Disabling Damage
- 3 Towed Not Due to Disabling Damage
- 4 Abandoned/Left Scene
- 9 Unknown if Towed

1976 to 2008

Variable = TOWAWAY

Element = Blank

- 1 Driven
- 2 Towed Away
- 3 Abandoned/Left Scene
- 9 Unknown

1975 only

Variable = TOWAWAY

Element = 2 - Towed Away

- 4 Not Towed Away
- 9 Unknown

Note: The early years are not consistent with the documentation of the time.

Vehicle Role

This is repeated in the Person file.

1975 and later

Variable = IMPACTS

Element = Blank

- 0 Non-Collision
- 1 Striking
- 2 Struck
- 3 Both
- 9 Unknown

Note when a vehicle is both striking and struck, i.e., Value = 3, the event cannot simultaneously be at the same point of the vehicle. A vehicle must have at least one striking impact point and a struck impact point. A classic example is a chain reaction rear-end crash, where a vehicle which is both striking and struck is located within the chain.

VIN Body Type

This is repeated in the Person file.

1982 and later

except as noted

Variable = VIN_BT

This is a **CHARACTER** variable in **UPPER CASE**.

The VINA program decodes these data and partitions vehicles into three classes, passenger vehicles, trucks, and motorcycles.

Element =

2D - Passenger Vehicle Sedan 2-Door 2F - Passenger Vehicle Formal Hardtop 2-Door 2H - (81-03) Passenger Vehicle 2-Door	BU - Bus CB - Truck Chassis and Cab CB - Passenger Vehicle Cab & Chassis (Luv)
2L - Passenger Vehicle Liftback 3-Door	CC - Truck Conventional Cab
2P - Passenger Vehicle Pillard Hardtop 2-Door	CG - Truck Cargo Van CH - Truck Crew Chassis
2T - Passenger Vehicle Hardtop 2-Door	CL - Truck Club Chassis
2W - Truck 2-Door Wagon/Sport Utility	CM - Truck Concrete or Transit Mixer
2W - Passenger Vehicle Wagon 2-Door	CP - Truck Crew Pickup
3D - Passenger Vehicle Runabout 3-Door	CP - Passenger Vehicle Coupe
4D - Passenger Vehicle Sedan 4-Door	CR - Truck Crane
4H - (81-03) Passenger Vehicle Hatchback	
4-Door	CU - Truck Custom Pickup
4L - Passenger Vehicle Liftback 5-Door	CV - Truck Convertible (Jeep Commando,
4P - Passenger Vehicle Pillard Hardtop 4-Door	Suzuki Samurai, Dodge Dakota) CV - Passenger Vehicle Convertible
4T - Passenger Vehicle Hardtop 4-Door	CY - Fassenger Vehicle Conventible CY - Truck Cargo Cutaway
4W - Truck 4-Door Wagon/Sport Utility	DP - Truck Dump
4W - Passenger Vehicle Wagon 4-Door	DS - Truck Tractor Truck (diesel)
5D - Passenger Vehicle Sedan 5-Door	EC - Truck Extended Cargo Van
8V - Truck 8-Passenger Sport Van	EN - Motorcycle Enduro
AC - Truck Auto Carrier	ES - Truck Extended Sport Van
AM - Passenger Vehicle Ambulance	EV - Truck Extended Van
AR - Truck Armored Truck	EW - Truck Extended Window Van
AT - Motorcycle All-Terrain	FB - Truck Flat-bed or Platform

VIN Body Type (Continued)

This is repeated in the Person File.

1982 and later

except as noted

FC - Truck Forward Control

FT - Truck Fire Truck

GG - Truck Garbage or Refuse

GL - Truck Gliders

GN - Truck Grain

HB -Passenger Vehicle number doors unknown

HO - Truck Hopper

HR - Passenger Vehicle Hearse

HT - Passenger Vehicle Hardtop number RD - Passenger Vehicle Roaster

doors unknown

IC - Truck Incomplete Chassis

IE - Truck Incomplete Ext Van

LB - Passenger Vehicle Liftback

LG - Truck Logger

LL - Truck Suburban & Carry-All

LM - Passenger Vehicle Limousine

MH - Truck Motorized Home

MK - Motorcycle Mini-Bike

MN - Motorcycle Mini Moto Class

MM - Motorcycle Moped

MP - Truck Multipurpose

MR - Motorcycle Mini Road/Trail

MS - Motorcycle Motor Scooter

MV - Truck Maxi-Van

MX - Motorcycle Moto Cross

MY - Truck Motorized Cutaway

MY - Motorcycle Mini-Cycle

NB - Passenger Vehicle Notchback

PC - Truck Club Cab Pickup

PD - Truck Parcel Delivery

PK - Truck Pickup

PK - Passenger Vehicle Pickup, Truck TR - Motorcycle Trails

commonly registered passengers

PM - Truck Pickup with Camper Mounted

on Bed

PN - Truck Panel

PS - Truck Super Cab Pickup

RC - Motorcycle Racer

Hatchback PN - Passenger Vehicle Panel, Truck commonly registered as passengers

> RD Truck Roadster (Jeep, Jeep

> > Commando)

RS - Motorcycle Road/Street

RT - Motorcycle Road/Trail

S1 - Truck One-Seat

S2 - Truck Two-Seat

SB - Passenger Vehicle Sport Hatchback

SC - Passenger Vehicle Sport Coupe

SD - Passenger Vehicle Sedan, number

doors unknown

SN - Truck Step Van

SP - Truck Sport Pickup ST - Truck Stake or Rack

SV - Truck Sports Van

SV - Passenger Vehicle Sport Van

SW - Passenger Vehicle Station Wagon

SW Truck Station Wagon

(Jeep Wagoneer etc.)

T - Motorcycle Dirt

TB - Truck Tilt Cab

TL - Truck Tilt Tandem

TL - Motorcycle Trail/Dirt

TM - Truck Tandem

TN - Truck Tank

TR - Truck Tractor (gasoline)

VIN Body Type (Continued)

This is repeated in the Person File.

1982 and later

except as noted

UT - Passenger Vehicle Utility, truck commonly registered as passenger

UT - Truck Utility (Blazer, Jimmy, Scout, etc.)

VC - Truck Van Camper VD - Truck Display Van

VN - Truck Van

VT - Truck Vanette (includes Metro and Handy Van)

VW - Truck Window Van

WK - Truck Tow Truck Wrecker WW - Truck Wide Wheel Wagon

WW - Passenger Vehicle Wide-Wheel Wagon

XT - Truck Travel-all YY - Truck Cutaway

99 - Unknown

VIN Chassis-Truck

1975 to 1981

Variable = CHAS_TR

Element = 99

This seems to be a useless variable in FARS. When it has a value, the value is 99. This variable may have had a use in the early versions of FARS, but I have not been able to find any documentation on its use

VIN Model

This is repeated in the Person file.

1975 and later

Variable = VINA_MOD

The VIN Model, for automobiles, is obtained from the VINA program for automobiles of model year 1966 and later that have verifiable VIN numbers. If one needs to select cars based on make and model the variable of choice is VINA_MOD rather than MAK_MOD.

This is a **CHARACTER** variable in **UPPER CASE** three characters long.

The VINA_MOD is only unique within the vehicle make. That is, different makes of vehicles can have the same VINA_MOD. To ensure that the correct vehicle is selected the variable MAKE must be used in conjunction with VINA_MOD. Both variables, VINA MOD and MAKE, are in both the Vehicle file and the Person File.

The values for VINA_MOD are contained in Appendix F of *PC VINA User's Manual, and are* 183 pages long in the 1994 edition.

There are two columns headed VINA CODE. For passenger cars, or what Polk calls passenger vehicles, the FARS variable VINA_MOD can be set to either the VINA code for the series name, i.e., the first column, or it can be set to the value of the sub-series name, the last column. Therefore one must search for values in both columns.

For trucks the first column labeled VINA CODE, series name, is the FARS variable SER_TR. When using the variable SER_TR all model names, last column are included. If one wishes to select a specific truck model one uses the FARS variable VINA_MOD set to the value in the last VINA CODE column.

VIN Series Truck

This is repeated in the Person file.

1975 and later

Variable = SER_TR

This is an element that identifies the type of truck, i.e., body style. This material comes from analysis of the Vehicle Identification Number.

This is a CHARACTER variable in UPPER CASE three characters long.

The values for SER_TR are contained in Appendix F of *PC VINA User's Manual, and are* 183 pages long in the 1994 edition. The values for SER_TR are in the truck section of Appendix F. They are the first column headed VINA CODE for the series name. When using the variable SER_TR all model names, in the last column are included. If one wishes to select a specific truck model one uses the FARS variable VINA_MOD set to the value in the last column headed VINA CODE.

Violations Charged

1997 and later

Variables = VIOLCHG1 or VIOLCHG2 or VIOLCHG3

Element =

RECKLESS/CARELESS/HIT-AND-RUN OFFENSES

- 01 Manslaughter or Homicide
- Willful Reckless Driving; Driving to Endanger; Negligent Driving
- Unsafe Reckless (Not Willful, Wanton Reckless) Driving
- Inattentive, Careless, Improper Driving
- 05 Fleeing or Eluding Police
- Fail to Obey Police, Fireman, Authorized Person Directing Traffic
- 07 Hit-and-Run, Fail to Stop After Crash
- Fail to Give Aid, Information, Wait for Police after Crash
- Serious Violation Resulting in Death

IMPAIRMENT OFFENSES

- Driving While Intoxicated (Alcohol or Drugs) or BAC above Limit
 (Any Detectable BAC for CDLs)
- Driving While Impaired; Driving Under Influence of Substance Not Intended to Intoxicate
- Driving under Influence of Substance not intended to intoxicate
- 14 Drinking While Operating
- 15 Illegal Possession of Alcohol or Drugs
- 16 Driving With Detectable Alcohol
- 18 Refusal to Submit to Chemical Test
- 19 Alcohol, Drug, or Impairment Violations Generally

SPEED-RELATED OFFENSES

- 21 Racing
- 22 Speeding (Above the Speed Limit)
- Speed Greater Than Reasonable and Prudent (Not Necessarily Over the Limit)
- Exceeding Special Speed Limit (e.g., for Trucks, Buses, Cycles, or on Bridge, in School Zone, etc.)
- 25 Energy Speed (Exceeding 55 mph, Non-Pointable)
- 26 Driving Too Slowly
- 29 Speed-Related Violations Generally

Violations Charged (Continued)

1997 and later

Variables = VIOLCHG1 or VIOLCHG2 or VIOLCHG3

Element =

RULES OF THE ROAD – TRAFFIC SIGN & SIGNALS

- 31 Fail to Stop for Red Signal
- Fail to Stop for Flashing Red
- Violation of Turn on Red (Fail to Stop & Yield, Yield to Pedestrians before Turning)
- Fail to Obey Flashing Signal (Yellow or Red)
- 35 Fail to Obey Signal Generally
- Violate RR Grade Crossing Device/Regulations
- Fail to Obey Stop Sign
- 38 Fail to Obey Yield Sign
- Fail to Obey Traffic Control Device Generally

RULES OF THE ROAD – TURNING, YIELDING, SIGNALING

- Turn in Violation of Traffic Control (*Disobey Signs, Turn Arrow or Pavement Markings; this is not a Right-on-Red violation*)
- Improper Method & Position of Turn (*Too Wide, Wrong Lane*)
- Fail to Signal for Turn or Stop
- 45 Fail to Yield to Emergency Vehicle
- 46 Fail to Yield Generally
- 48 Enter Intersection When Space Insufficient
- 49 Turn, Yield, Signaling Violations Generally

RULES OF THE ROAD - WRONG SIDE, PASSING & FOLLOWING

- 51 Driving Wrong Way on One-Way Road
- 52 Driving on Left, Wrong Side of Road Generally
- 53 Improper, Unsafe Passing
- Pass on Right (*Drive off Pavement to Pass*)
- 55 Pass Stopped School Bus
- Fail to Give Way When Overtaken
- 58 Following Too Closely
- Wrong Side, Passing, Following Violations Generally

Violations Charged (Continued)

1997 and later

Variables = VIOLCHG1 or VIOLCHG2 or VIOLCHG3

Element =

RULES OF THE ROAD - LANE USAGE

- Unsafe or Prohibited Lane Change
- Improper Use of Lane (Enter of 3-Lane Road, HOV Designated Lane)
- Certain Traffic to Use Right Lane (*Trucks*, *Slow Moving*, *etc.*)
- Motorcycle Lane Violations (*More than two per Lane, Riding Between Lanes, etc.*)
- 67 Motorcyclist Attached to another Vehicle
- 69 Lane Violations Generally

NON-MOVING - LICENSE & REGISTRATION VIOLATIONS

- 71 Driving While License Withdrawn
- 72 Other Driver License Violations
- 73 Commercial Driver Violations
- 74 Vehicle Registration Violations
- 75 Fail to Carry Insurance Card
- 76 Driving Uninsured Vehicle
- 79 Non-Moving Violations Generally

EQUIPMENT

- 81 Lamp Violations
- 82 Brake Violations
- Failure to Require Restraint Use (by Self or Passenger)
- Motorcycle Equipment Violations (Helmet, Special Equipment)
- Violation of Hazardous Cargo Regulations
- 86 Size. Weight, Load Violations
- 89 Equipment Violations Generally

OTHER VIOLATIONS

- 91 Parking
- 92 Theft, Unauthorized Use of Motor Vehicle
- Driving Where Prohibited (Sidewalk, Limited Access, Off Truck Route)
- 98 Other Moving Violation
- 99 Unknown Violation

Violations Charged (Continued)

1982 to 1996

Variable = VIOL_CHG Element = 0 - None 1 - Alcohol or Drugs 2 - Speeding 3 - Alcohol or Drugs and Speeding 4 - Reckless Driving 5 - Driving With Suspended or Revoked License - Other Moving Violation 6 7 - Non-Moving Violation - Violation, Type Unknown or Other Violation 8

1975 to 1981

Variable = VIOL_CHG Element = 0 - None

1

2 - Pending9 - Unknown

- Yes

- Unknown

Weight (Auto)

This is repeated in the Person file.

1975 and later

Variable = VIN_WGT

Element = 0 - Not available

Up to 9998 - Actual weight of automobile in pounds

9999 - Value not coded

The Fatality Analysis Reporting System collects information on the weight of cars involved in fatal crashes. Vehicle weight is not generally available for light trucks, however, the weight element, WGTCD_TR, is. NHTSA often partitions car weight into six classes. This has been done in *An Analysis of Fires in Passenger Cars, Light Trucks, and Vans*, Tessmer, DOT HS 808 208, 1994; *Passenger Car Weight and Injury Severity in Single-Vehicle Nonrollover Crashes*, Partyka and Boehly, 1989; ESV Report 89-2b-O-005 and *Development of Databases in Support of an Analysis of Fire Incidence Using the Fatal Accident Reporting System*, Walz and Klein, September 14, 1993. The partition is defined as:

CAR WEIGHT CLASSES

Class	Weight Range in Pounds
Class 1	Car Weight < 1,950
Class 2	1,950 ≤ Car Weight < 2,450
Class 3	2,450 ≤ Car Weight < 2,950
Class 4	2,950 ≤ Car Weight < 3,450
Class 5	3,450 ≤ Car Weight < 3,950
Class 6	3,950 ≤ Car Weight

Note: If you are going to use this variable as a continuous variable, consider defining a new variable, say AUTO_WT as AUTO_WT = VIN_WT/1000. That is, AUTO_WT is the weight of the car in 1,000s of lbs. Its coefficient is less likely to be zero.

Weight Element (Trucks)

This is repeated in the Person file.

1975 and later

Variable = WGTCD_TR (for model year 1966 and newer trucks)

Element = 1 - 6,000 lbs or less

2 - 6,001 - 10,000 lbs

3 - 10,001 - 14,000lbs

4 - 14,001 - 16,000 lbs

5 - 16,001 - 19,500 lbs

6 - 19,501 - 26,000 lbs

7 - 26,001 - 33,000 lbs

8 - 33,001 and up

9 - Unknown

WGTCD_TR is often coded as 9 for buses.

Wheelbase (Auto)

This is repeated in the Person file.

1975 and later

Variables = WHLBS_LG (longest wheelbase)
WHLBS_SH (shortest wheelbase)

The longest and shortest wheelbase respectively for the manufactured model as determined by the VINA program for automobiles made since 1966.

Element = 0000 - Value not available from the VINA program

Up to 9998 - Actual value in inches 9999 - Value not coded

THE

PERSON

FILE

Person File X-Ref

SAS 1975-2009 2009 **Contents Reference Guide Coding and Validation Manual** Variable (Bold) Heading Page # Name Page 1 **AGE** Age P-1 P6 Age 525 (1975 to 2008) (2009 and later) AIR_BAG Protection System Use P-63 P11 Air Bag Deployed 555 (1975 to 1990 - no data collection) (1991 to 1997) (1998 to 2008) (2009 and later)

ALC_DET	Alcohol	P-2	P17	Method of Alcohol Determination	571
				by Police	
(1975 to 1986 - no	data collection) (1987 and later)			•	

4 P-2 **ALC RES** P18 Alcohol Test Alcohol 577 (1975 to 1990 - see TEST_RES) (1991 and later)

P-2

Ambulance Body Type (39 & 45) P-7, P-74 (1975-1979),Special Use (since 1980)

ALC DET

Roadway Function Class P-67

Arterial 5 ALC_STATUS Alcohol P18 Alcohol Test P-2 577 (1975 to 2008 - no data collection) (2009 and later)

ATST_TYP Alcohol (Continued) P-3 P18 Alcohol Test 577 (1975 to 1997 – no data collection) (1998 to 2003) (2004 and later)

AUT_REST Protection System Use (Continued) P-63 (1975 to 1989) (1990) (1991 and later - no data collection)

P-52 **Bicyclist** Person Type P-42 Bike path Location **BODY TYP Body Type** P-7, V-2 V10 Body Type 275 (1975 to 1981) (1982 to 1990) (1991 and later) **Buses Body Type** P-7, P-9, P-11, P-14

Cars **Body Type** P-7, P-9, P-11, P-12 **CERT NO** SP1 Death Certificate Number Death Certificate Number P-19 641 (1975 to 1990 - no data collection) (1991 and later)

Collector Roadway Function Class P-67 SAS 1975-2009 Contents Reference Guide

2009 Coding and Validation Manual

(Bold)	Heading F	Page #	N	lame	<u>Page</u>
10					
COUNTY (1975 and later)	City/County	P-16, A-2	C6	County	31
Crosswalk	Location	P-42			
Cyclist 11	Person Type	P-52			
DAY (1975 and later) 12	Date	P-17, A-4	C8	Crash Date	33
DEATH_DA (1975 to 2008) (20	Date 009 and later)	P-17	P25	Death Date	619
DEATH_HR (1975 to 2008) (20	Time 009 and later)	P-81	P26	Death Time	623
DEATH_MN (1975 to 2008) (20	Time 009 and later)	P-81	P26	Death Time	623
15 DEATH_MO (1975 to 2008) (20	Date 009 and later)	P-17	P25	Death Date	619
16 DEATH_TM (1975 to 2008) (20	Time 009 and later)	P-81	P26	Death Time	623
DEATH_YR (1975 to 1997) (19	Date 998 and later)	P-17	P25	Death Date	619
DOA	Transported for Treatmen data collection) (2001 and later)	t by P-84	P23	Transported for Treatment by	613
DRINKING (1975 and later)	Alcohol	P-2	P18	Alcohol Test	577
Driver 20	Person Type	P-52			
DRUGRES1	Drugs o data collection) (1991 to 1992 –	P-20 see DRUG_RES) (199	P21 93 and la	Drug Test ter)	589
DRUGRES2	Drugs o data collection) (1991 to 1992 –	P-20 see DRUG_RES) (199	P21 93 and la	Drug Test ter)	589
DRUGRES3	Drugs o data collection) (1991 to 1992 –	P-20 see DRUG_RES) (199	P21 93 and la	Drug Test ter)	589
DRUGS	Drugs (Continued) o data collection) (1991 and later)	P-22	P19	Police-Reported Drug Involvement	583

2009

SAS 1975-2009 Contents **Reference Guide Coding and Validation Manual**

(Bold)	Heading	Page) #	ŧ .		Name	Page
24							
DRUGTEST (1975 to 1990 – no	Drugs (Continued) data collection) (1991 to 1992) (1993 a	nd lat	P-21 er – see DF	P21 RUGTS	Drug Test T1, DRUGTST2, and DRUGTST3)	589
25 DRUGTST1 (1975 to 1990 – no 26	Drugs (Continued) data collection) (1991 to 1992)	– see DR	RUGTI	P-21 EST) (1993	P21 and la	Drug Test ter)	589
DRUGTST2	Drugs (Continued) data collection) (1991 to 1992)	– see DR	RUGTI	P-21 EST) (1993	P21 and la	Drug Test ter)	589
DRUGTST3	Drugs (Continued) data collection) (1991 to 1992	– see DR	RUGTI	P-21 EST) (1993	P21 and la	Drug Test ter)	589
DRUG_DET	Drugs (Continued) data collection) (1991 and late	er)		P-22	P20	Method of Drug Determination by Police	587
DRUG_RES	Drugs (Continued) data collection) (1991 to 1992)) (1993 a	nd lat	P-20 er – see DF	P21 RUGRE	Drug Test S1, DRUGRES2, and DRUGRES3)	589
DSTATUS (1975 to 2008 – no	Drugs data collection) (2009 and late	er)		P-20	P21	Drug Test	589
31 EJECTION (1975 and later)	Ejection Extrication			P-23	P12	Ejection	557
32 EJ_PATH (1975 to 1990 – no 33	Ejection Extrication data collection) (1991 and late	er)		P-23	P13	Ejection Path	559
EMER_USE	Emergency Use data collection) (1977 and late		P-25	, V-29	V15	Emergency Use	309
EXTRICAT	Ejection Extrication (Continued)			P-24	P14	Extrication	561
(1975 and later)							
Female	Sex			P-77			
Fire Truck	Body Type <i>(42)</i> (1975-1979), Special Use (since 19		P-11,	, P-76			
35 FIRE_EXP (1975 and later)	Fire Occurrence	,	P-27	, V-32	V36	Fire Occurrence	429
36 HARM_EV (1975 to 1981) (198	Harmful Event 82 to 2003) (2004 and later)	P-28, /	A-15	, V-34	C17	First Harmful Event	67

SAS Contents	1975-2009 Reference Gui	de		C	Coding and Validation Ma	2009 Inual
Variable (Bold)	Heading	Page	#	N	Name	Page
Head-on	Manner of Collision	P-	43, P-47			
Helmet	Protection System Use	P-	63, P-67			
Highway 37	Roadway Function Class	8	P-67			
HISPANIC	Race/Hispanic Origin data collection) (1999 to 2000)	(2001 and	P-54 I later)	SP3	Race/Hispanic Origin	647
HOSPITAL (1975 to 1976 – no	Transported for Treatme data collection) (1977 to 2000)		P-84 I later)	P23	Transported for Treatment by	5613
39 HOUR (1975 and later)	Time	P-	81, A-61	C9	Crash Time	37
Ice	Related Factors Person Level (83) (Continued)		P-56			
40	, ,					
IMPACT1 (1975 to 1993) (19 41	Impact 94 and later)	P-	40, V-51	V22	Impact Point Initial/Principal	335
IMPACT2 (1975 to 1993) (19 42	Impact 94 and later)	P-	40, V-51	V22	Impact Point Initial/Principal	335
IMPACTS (1975 and later)	Vehicle Role	P-9	5, V-184	V23	Vehicle Role	343
43 INJ_SEV (1975 and later)	Injury Severity		P-41	P22	Injury Severity	607
44 Interstate 45	Roadway Function Class	s P-	67, P-71			
LAG_HRS (1975 and later)	Time		P-81	P25	Death Date	619
46 LAG_MINS (1975 and later)	Time		P-81	P25	Death Date	619
Light trucks	Body Type P-7, P-8, P-1	0 P-12	and P-13			
47	20a) . , po , o,	0,	and i			
LOCATION (1975 to 1981) (19	Location (Non-Motorist) 82 and later)		P-42	P15	Non-Occupant Location	563
MAKE (1975 to 1990) (19	Vehicle Make 91 and later)	P-	88, V-98	V8	Vehicle Make	181
Male	Sex		P-77			

SAS Contents	1975-2009 Reference Gu	ıide		C	oding and Validation	2009 on Manual
Variable (Bold)	Heading	Page	#	N	Name	Page
49						
MAK_MOD	Vehicle Make/Vehicle N 32 to 1986) (1987 to 1990) (19		3, V-105			
MAN_COLL	Manner of Collision 78 to 2001) (2002 and later)	P-43, A-3	80, V-58	C18	Manner of Collision	83
MAN_REST (1975 to 1990) (199	Protection System Use 91 and later – see REST_USE	(Continue	ed) P-67	P10	Protection System Use	549
MCYCL_DS (1975 and later)	Motorcycle Data	P-4	19, V-66			
Merge files	Person Number, P-5 State Case, and Vehicle Number	1, P-80, a	nd P-94			
Military	Special Use		P-78			
53	5,7 5 5 5 5 5 5 5 5 5 5 5 5 5 5 5 5 5 5					
MINUTE (1975 and later) 54	Time	P-8	81, A-61	C9	Crash Time	37
MOD_YEAR (1975 and 1997) (1 55	Model Year 998 and later)	P-4	18, V-63	V11	Model Year	281
MONTH (1975 and later)	Date	P-17, A-	-4, V-17	C8	Crash Date	33
Motorcycles	Body Type P-7, P-8 or Motorcycle Data	8, P-9, P-1	1, P-14 P-49			
56			5			
N_MOT_NO (1975 to 1981 – no	Non-Motorist/Non-Occu Striking Vehicle Num data collection) (1982 to 2008	nber	P-50 later)	P5	Non-Occupant Striking Vehicle Number	523
Override	Impact		P-40			
Passenger Vehicles	Body Type	P-1	4, P-15			
Pedestrian 57	Person Type		P-52			
PER_NO (1975 to 2008) (200 58	Person Number 09 and later)		P-51	P4	Person Number	521
PER_TYP	Person Type 32 to 1993) (1994 and later)		P-52	P8	Person Type	529

SAS 1975-2009 2009 Contents Reference Guide Coding and Validation Manual

(Bold)	Heading I	Page	#		Name	<u>Page</u>
Pickups	Body Type P-7,	P-8, P-1	10, P-13			
Police	Special Use		P-78			
59 P_CF1 (1975 to 1981) (19	Related Factors Person L 982 and later)	_evel	P-56	P27	Related Factors – Person Level	625
60 P_CF2 (1975 to 1981) (19	Related Factors Person L 982 and later)	_evel	P-56	P27	Related Factors – Person Level	625
P_CF3 (1975 to 1981) (1962	Related Factors Person L 982 and later)	_evel	P-56	P27	Related Factors – Person Level	625
RACE	Race/Hispanic Origin o data collection) (1999 to 2000) (2001 and	P-54 later)	SP3	Race/Hispanic Origin	647
Rain	Related Factors Person Level (60) & (83	·)	P-60			
Rear-end 63	Manner of Collision		P-43			
REST_USE (1975 to 1990 – s	Protection System Use ee MAN_REST) (1991 to 1993) (1	994 and la	P-63 ater)	P10	Protection System Use	549
64 ROAD_FNC (1975 to 1980 – n	Roadway Function Class o data collection) (1981 to 1986) (67, A-49 later)	C11	Roadway Function Class	43
ROLLOVER (1975 to 1977 – n	Rollover o data collection) (1978 to 2008) (71, V-79 later)	V19	Rollover	323
Rural	Roadway Function Class		P-67			
66 SCH_BUS (1975 to 1976 – n	School-Bus-Related o data collection) (1977 and later)	P-7	72, A-55	C33	School-Bus-Related	135
School bus	School-Bus-Related or Special Use	P-7	72, P-78			
Seat belt 67	Protection System Use		P-63			
SEAT_POS (1975 to 1981) (1968	Seating Position 982 and later)		P-74	P9	Seating Position	541
SER_TR (See VIN Manual	VIN Series Truck for Level)	P-100), V-190	V12	Vehicle Identification Number	283

2009

Cantonto	1973-2009					2009 January Manusal
Contents	Reference G	uiae		C	oding and val	idation Manual
Variable (Bold)	Heading	Page	#	ľ	Name	Page
69 SEX (1975 and later)	Sex		P-77	P7	Sex	527
Shoulder (road)	Location		P-42			
Sideswipe	Manner of Collision		P-43			
Snow	Related Factors Person Level (60) &	(83)	P-60			
70 SPEC_USE (1975 to 2008) (200	Special Use 09 and later)	P-7	'8, V-80	V14	Special Use	303
Speeding	Related Factors (44) Person Level	P-5	66, P-71			
71 STATE (1975 and later)	State	P-79, A-5	59, V-82	P1	State Number	17
Striking Vehicle (i.e., vehicle the 72	Vehicle Role nat hit something)		P-95			
ST_CASE (1975 and later)	State Case	P-80, A-6	60, V-84	P1	State Number	17
Taxi 73	Special Use		P-78			
TEST_RES (1975 to 1990) (19	Alcohol (Continued) 91 and later see ALC_RES)		P-3	P18	Alcohol Test	577
74 TOW_VEH (1975 to 1981) (1975	Towed Trailing Unit 82) (1983 to 2003) (2004 to 2		2, V-85 d later)	V29	Vehicle Trailer	367
TOXCLGY	Drugs (Continued) data collection) (1987 to 199	90) (1991 and I	P-22 later – no da	ata collec	tion)	
Trucks	Body Type P-8	P-10, P-16, P-16, P-14, ar				
Unknowns	Unknowns	P-8	5, V-90			
Urban	Roadway Function Cla	ass	P-67			
Utility vehicles	Body Type P	P-7, P-10, ar	nd P-13			

SAS

1975-2009

SAS 1975-2009 2009 Contents Reference Guide Coding and Validation Manual

(Bold)	Heading	Page	#	1	Name	<u>Page</u>
Vans	Body Type P-7,	P-10, P-12, a	nd P-14			
VEH_NO (1975 to 2008) (20	Vehicle Number 009 and later)	P-94	4, V-182	P3	Vehicle Number	519
VE_FORMS	Vehicle Forms Submitted ollection) (1976 to 1981) (19	P-86, A-7	70, V-93	C4	Number of Vehicle Forms Submitted	25
VINA_MOD (1975 and later) 80	VIN Model	P-99	9, V-189	V12	Vehicle Identification Number	283
VIN_BT (1975 to 1981) (1981)	VIN Body Type 982 and later)	P-96	6, V-185	V12	Vehicle Identification Number	283
VIN_WGT (1975 and later)	Weight (Auto)	P-10 ⁻	1, V-195			
Weight	Weight (Auto) or Weight Element (T		1, P-102			
82 WGTCD_TR (1975 and later)	Weight Element (Tr	ucks) P-102	2, V-196			
WHLBS_LG (1975 and later)	Wheelbase (Auto)	P-103	3, V-197			
WHLBS_SH (1975 and later)	Wheelbase (Auto)	P-103	3, V-197			
85 WORK_INJ (1975 to 1986 – ne	Fatal Injury at Work o data collection) (1987 and		P-26	SP2	Fatal Injury at Work	645

This is a note for the table/matrix below. This note applies to all three tables/matrices (i.e., the Accident file table/matrix, the Vehicle file table/matrix, and the Person file table/matrix).

The first row in which the letter "A" appears is the first year that variable was coded. If the letter "A" appears through the column there have been no significant changes in the way in which the variable has been coded. If the letter "B" appears in a column, there has been a significant change in the way the variable has been coded. The first row, which contains the letter "B," indicates which year the first change was made. The letter "C" indicates the year the second change was made, and so on.

Year	AGE	AIR BAG	ALC DET	ACL RES	ACL_STATUS	ATST TYP	AUT REST	BODY TYP	CERT NO	COUNTY	DAY	DEATH DA	DEATH HR
1975		-	-	-	-	-	A	A	-	Α	Α	A	
1976		-	-	-	=	-	Α	Α	-	Α	Α	Α	Α
1977	Α	-	-	-	-	-	В	А	-	Α	Α	Α	Α
1978	Α	-	-	-	-	-	В	Α	-	Α	Α	Α	Α
1979	Α	-	-	-	-	=	В	Α	-	Α	Α	Α	Α
1980	Α	-	-	-	-	-	С	Α	-	Α	Α	Α	Α
1981	Α	-	-	-	-	-	С	Α	-	Α	Α	Α	Α
1982	Α	-	-	-	-	-	С	В		Α	Α	Α	Α
1983	Α	-	-	-	-	-	С	В	-	Α	Α	Α	Α
1984	Α	-	-	-	=	-	С	В	-	Α	Α	Α	Α
1985	Α	-	-	-	=	-	С	В	-	Α	Α	Α	Α
1986	Α	-	-	-	-	-	С	В	-	Α	Α	Α	Α
1987	Α	-	Α	-	-	-	С	В	-	Α	Α	Α	Α
1988	Α	-	Α	-	ı	=	С	В	-	Α	Α	Α	Α
1989	Α	-	Α	•	1	-	С	В	-	Α	Α	Α	Α
1990	Α	-	Α	-	-	-	D	В	-	Α	Α	Α	Α
1991	Α	Α	Α	Α	-	-	-	С	Α	Α	Α	Α	Α
1992	Α	Α	Α	Α	-	-	-	С	Α	Α	Α	Α	Α
1993	Α	Α	Α	Α	-	-	-	D	Α	Α	Α	Α	Α
1994	Α	Α	Α	Α	-	-	-	D	Α	Α	Α	Α	Α
1995	Α	Α	Α	В	-	-	-	D	Α	Α	Α	Α	Α
1996	Α	Α	Α	В	-	-	-	D	Α	Α	Α	Α	Α
1997	Α	Α	Α	В	-	-	-	D	Α	Α	Α	Α	Α
1998	Α	В	Α	В	-	Α	-	D	Α	Α	Α	Α	Α
1999	Α	В	Α	В	-	Α	-	D	Α	Α	Α	Α	Α
2000		В	Α	В	-	Α	-	D	Α	Α	Α	Α	Α
2001	Α	В	Α	В	-	В	-	D	Α	Α	Α	Α	Α
2002	Α	В	Α	В	-	В	-	D	Α	Α	Α	Α	Α
2003	Α	В	В	В	-	В	-	D	Α	Α	Α	Α	Α
2004	Α	В	С	С	-	С	-	D	Α	Α	Α	Α	Α
2005	Α	В	С	С	-	С	-	D	Α	Α	Α	Α	Α
2006	Α	В	С	С	-	С	-	D	Α	Α	Α	Α	Α
2007	Α	В	С	С	-	С	-	D	Α	Α	Α	Α	Α
2008	Α	В	С	С	-	С	-	D	Α	Α	Α	А	Α
2009	В	С	С	С	Α	D	-	D	Α	Α	В	В	В

Year	DEATH_MN	DEATH_MO	DEATH_TM	DEATH_YR	DOA	DRINKING	DRUGRES1, DRUGRES2, DRUGRES3	DRUGS	DRUGTEST
1975	Α	Α	Α	Α	-	Α	-	-	-
1976	Α	Α	Α	Α	-	Α	-	-	-
1977	Α	Α	Α	Α	-	Α	-	-	-
1978	Α	Α	Α	Α	-	Α	-	-	-
1979	Α	Α	Α	Α	-	Α	-	-	-
1980	Α	Α	Α	Α	-	Α	-	-	-
1981	Α	Α	Α	Α	-	Α	-	-	-
1982	Α	Α	Α	Α	-	Α	-	-	-
1983	Α	Α	Α	Α	-	Α	-	-	-
1984	Α	Α	Α	Α	-	Α	-	-	-
1985	Α	Α	Α	Α	-	Α	-	-	-
1986	Α	Α	Α	Α	-	Α	-	-	-
1987	Α	Α	Α	Α	-	Α	-	-	-
1988	Α	Α	Α	Α	-	Α	-	-	-
1989	Α	Α	Α	Α	-	Α	-	-	-
1990	Α	Α	Α	Α	-	Α	-	-	-
1991	Α	Α	Α	Α	-	Α	-	Α	Α
1992	Α	Α	Α	Α	-	Α	-	Α	Α
1993	Α	Α	Α	Α	-	Α	Α	Α	-
1994	Α	Α	Α	Α	-	Α	A	Α	-
1995	Α	Α	Α	Α	-	Α	A	Α	-
1996	Α	Α	Α	Α	-	Α	A	Α	-
1997	Α	Α	Α	Α	-	Α	A	Α	-
1998	Α	Α	Α	В	-	Α	Α	Α	-
1999	Α	Α	Α	В	-	Α	A	Α	-
2000	Α	Α	Α	В	-	Α	A	Α	-
2001	Α	Α	Α	В	Α	Α	A	Α	-
2002	Α	Α	Α	В	Α	Α	A	Α	-
2003	Α	Α	Α	В	Α	Α	A	Α	-
2004	Α	Α	Α	В	Α	Α	A	А	-
2005	Α	Α	Α	В	Α	Α	A	Α	-
2006	Α	Α	Α	В	Α	Α	A	Α	-
2007	Α	Α	А	В	Α	Α	A	Α	-
2008	Α	Α	Α	В	Α	Α	A	Α	-
2009	В	В	В	С	Α	Α	A	В	-

Year	DRUGTST1, DRUGTST2, DRUGTST3	DRUG DET	DRUG RES	DSTATUS	F.IECTION	F.I PATH	EMER USE	FXTRICAT	FIRE EXP	HARM EV
1975	-	-	-	-	A	-	-	A	A	Α
1976	-	_	_	-	A	-	_	A	A	A
1977	-	_	_	-	A	-	А	A	A	A
1978	-	_	_	-	A	_	A	A	Α	A
1979	-	-	-	_	A	-	A	A	Α	A
1980	-	-	-	_	A	-	A	A	Α	Α
1981	-	-	-	-	Α	-	Α	Α	Α	Α
1982	-	-	-	-	А	-	Α	Α	Α	В
1983	-	-	-	-	Α	-	Α	Α	Α	В
1984	-	-	-	-	Α	-	Α	Α	Α	В
1985	-	-	-	-	А	-	Α	Α	Α	В
1986	-	-	-	-	Α	-	Α	Α	Α	В
1987	-	-	-	-	Α	-	Α	Α	Α	В
1988	-	-	-	-	Α	-	Α	Α	Α	В
1989	-	-	-	-	Α	-	Α	Α	Α	В
1990	-	-	-	-	Α	-	Α	Α	Α	В
1991	-	Α	Α	-	Α	Α	Α	Α	Α	В
1992	-	Α	Α	-	Α	Α	Α	Α	Α	В
1993	A	Α	-	-	А	Α	Α	Α	Α	С
1994	A	Α	-	-	Α	Α	Α	Α	Α	D
1995	A	Α	-	-	Α	Α	Α	Α	Α	D
1996	A	Α	-	-	Α	Α	Α	Α	Α	D
1997	A	Α	-	-	Α	Α	Α	Α	Α	E
1998	A	Α	-	-	Α	Α	Α	Α	Α	F
1999	А	Α	-	-	Α	Α	Α	Α	Α	F
2000	A	Α	-	-	Α	Α	Α	Α	Α	F
2001	A	Α	-	-	Α	Α	Α	Α	Α	F
2002	A	Α	-	-	Α	Α	Α	Α	Α	F
2003	A	Α	-	-	Α	Α	Α	Α	Α	F
2004	A	А	-	-	А	Α	Α	Α	Α	G
2005	A	А	-	-	А	Α	Α	Α	Α	Н
2006	A	Α	-	-	Α	Α	Α	Α	Α	Н
2007	A	Α	-	-	В	Α	Α	Α	Α	Н
2008	A	Α	-	-	С	Α	Α	Α	Α	Н
2009	А	Α	-	Α	D	Α	В	Α	В	Н

Year	HISPANIC	HOSPITAL	HOUR	IMPACT1, IMPACT2	IMPACTS	INJ_SEV	LAG_HRS	LAG_MINS	LOCATION	MAKE	MAK_MOD
1975	-	-	Α	A	Α	Α	Α	Α	Α	Α	Α
1976	-	-	Α	A	Α	Α	Α	Α	Α	Α	Α
1977	-	Α	Α	A	Α	Α	Α	Α	Α	Α	Α
1978	-	Α	Α	А	Α	Α	Α	Α	Α	Α	Α
1979	-	Α	Α	А	Α	Α	Α	Α	Α	Α	Α
1980	-	Α	Α	А	Α	Α	Α	Α	Α	Α	Α
1981	-	Α	Α	А	Α	Α	Α	Α	Α	Α	Α
1982	-	Α	Α	А	Α	Α	Α	Α	В	В	В
1983	-	Α	Α	Α	Α	Α	Α	Α	В	В	В
1984	-	Α	Α	Α	Α	Α	Α	Α	В	В	В
1985	-	Α	Α	Α	Α	Α	Α	Α	В	В	В
1986	-	Α	Α	Α	Α	Α	Α	Α	В	В	В
1987	-	Α	Α	Α	Α	Α	Α	Α	В	С	С
1988	-	Α	Α	Α	Α	Α	Α	Α	В	С	С
1989	-	Α	Α	Α	Α	Α	Α	Α	В	С	С
1990	-	Α	Α	Α	Α	Α	Α	Α	В	D	С
1991	-	Α	Α	Α	Α	Α	Α	Α	В	E	D
1992	-	Α	Α	Α	Α	Α	Α	Α	В	E	D
1993	-	Α	Α	Α	Α	Α	Α	Α	В	E	D
1994	-	Α	Α	В	Α	Α	Α	Α	В	Е	D
1995	-	Α	Α	В	Α	Α	Α	Α	В	Е	D
1996	-	Α	Α	В	Α	Α	Α	Α	В	E	D
1997	-	Α	Α	В	Α	Α	Α	Α	В	Е	D
1998	-	Α	Α	В	Α	Α	Α	Α	В	Е	D
1999	Α	В	Α	В	Α	Α	Α	Α	В	Е	D
2000	В	В	Α	В	Α	Α	Α	Α	В	E	D
2001	С	С	Α	В	Α	Α	Α	Α	В	Е	D
2002	С	С	Α	В	Α	Α	Α	Α	В	Е	D
2003	С	С	Α	В	Α	Α	А	Α	В	Е	D
2004	С	С	Α	В	Α	Α	Α	Α	В	Е	D
2005	С	С	Α	В	Α	Α	Α	Α	В	Е	D
2006	С	С	Α	В	Α	Α	А	Α	С	Е	D
2007	С	D	Α	В	Α	Α	Α	Α	С	Е	D
2008	С	D	Α	В	Α	Α	Α	Α	С	Е	D
2009	С	D	В	В	Α	В	В	В	С	Е	D

Year	MAN_COLL	MAN_REST	MCYCL_DS	MINUTE	MOD_YEAR	MONTH	N MOT NO	PER_NO	PER_TYP	P_CF1, P_CF2, P_CF3
1975	A	A A	A	A	A A	A	14_IVIO1_IVO	A	A	A
1976	A	A	A	A	A	A	-	A	A	В
1977	A	A	A	A	A	A	-	A	A	В
1978	В	A	A	A	A	A	-	A	A	В
1979	В	A	A	A	A	A	-	A	A	В
1980	В	A	A	A	A	A	_	A	A	В
1981	В	A	A	A	A	A	-	A	A	В
1982	В	A	A	A	A	A	Α	A	В	C
1983	В	A	A	A	A	A	A	A	В	C
1984	В	А	A	Α	A	Α	Α	Α	В	C
1985	В	А	A	Α	A	Α	Α	Α	В	C
1986	В	А	A	Α	А	Α	Α	Α	В	C
1987	В	Α	А	Α	А	Α	Α	Α	В	С
1988	В	Α	Α	Α	Α	Α	Α	Α	В	С
1989	В	Α	Α	Α	Α	Α	Α	Α	В	С
1990	В	Α	Α	Α	Α	Α	Α	Α	В	С
1991	В	-	Α	Α	Α	Α	Α	Α	В	С
1992	В	-	Α	Α	Α	Α	Α	Α	В	С
1993	В	-	А	Α	Α	Α	Α	Α	В	С
1994	В	-	Α	Α	Α	Α	Α	Α	С	С
1995	В	-	Α	Α	Α	Α	Α	Α	С	D
1996	В	ī	Α	Α	Α	Α	Α	Α	С	D
1997	В	-	Α	Α	Α	Α	Α	Α	С	D
1998	В	-	Α	Α	В	Α	Α	Α	С	D
1999	В	-	Α	Α	В	Α	Α	Α	С	D
2000	В	-	Α	Α	В	Α	Α	Α	С	E
2001	В	-	Α	Α	В	Α	Α	Α	С	F
2002	С	-	Α	Α	В	Α	Α	Α	С	G
2003	С	-	Α	Α	В	Α	Α	Α	С	G
2004	С	-	Α	Α	В	Α	Α	Α	С	G
2005	С	-	Α	Α	В	Α	Α	Α	С	G
2006	С	-	Α	Α	В	Α	Α	Α	С	G
2007	С	-	Α	Α	В	Α	Α	Α	D	Н
2008	С	=	Α	Α	В	Α	Α	Α	D	l
2009	D	-	Α	В	В	В	В	В	D	

Year	RACE	REST_USE	ROAD_FNC	ROLLOVER	SCH_BUS	SEAT_POS	SER_TR	SEX	SPEC_USE	STATE	ST_CASE	TEST_RES
1975	-	-	-	-	-	Α	Α	Α	Α	Α	Α	Α
1976	-	-	-	-	-	Α	Α	Α	Α	Α	Α	Α
1977	-	-	-	-	Α	Α	Α	Α	Α	Α	Α	Α
1978	-	-	-	Α	Α	Α	Α	Α	Α	Α	Α	Α
1979	-	-	ı	Α	Α	Α	Α	Α	Α	Α	Α	Α
1980	-	-	-	Α	Α	Α	Α	Α	Α	Α	Α	Α
1981	-	-	Α	Α	Α	Α	Α	Α	Α	Α	Α	Α
1982	-	=	Α	Α	Α	В	Α	Α	Α	Α	Α	Α
1983	-	-	Α	Α	Α	В	Α	Α	Α	Α	Α	Α
1984	-	=	Α	Α	Α	В	Α	Α	Α	Α	Α	Α
1985	-	=	Α	Α	Α	В	Α	Α	Α	Α	Α	Α
1986	-	-	Α	Α	Α	В	Α	Α	Α	Α	Α	Α
1987	-	=	В	Α	Α	В	Α	Α	Α	Α	Α	Α
1988	-	-	В	Α	Α	В	Α	Α	Α	Α	Α	Α
1989	-	=	В	Α	Α	В	Α	Α	Α	Α	Α	Α
1990	-	=	В	Α	Α	В	Α	Α	Α	Α	Α	Α
1991	-	Α	В	Α	Α	В	Α	Α	Α	Α	Α	-
1992	-	Α	В	Α	Α	В	Α	Α	Α	Α	Α	-
1993	-	Α	В	Α	Α	В	Α	Α	Α	Α	Α	-
1994	-	В	В	Α	Α	В	Α	Α	Α	Α	Α	-
1995	-	В	В	Α	Α	В	Α	Α	Α	Α	Α	-
1996	-	В	В	Α	Α	В	Α	Α	Α	Α	Α	-
1997	-	В	В	Α	Α	В	Α	Α	Α	Α	Α	-
1998	-	В	В	Α	Α	В	Α	Α	Α	Α	Α	-
1999	Α	В	В	Α	Α	В	Α	Α	Α	Α	Α	-
2000	В	В	В	Α	Α	В	Α	Α	Α	Α	Α	-
2001	С	В	В	Α	Α	В	Α	Α	Α	Α	Α	-
2002	С	В	В	Α	Α	В	Α	Α	Α	Α	Α	-
2003	G	В	В	Α	Α	В	Α	Α	Α	Α	Α	-
2004	G	В	В	Α	Α	В	Α	Α	Α	Α	Α	-
2005	G	В	В	Α	Α	В	Α	Α	Α	Α	Α	-
2006	G	В	В	Α	Α	В	Α	Α	Α	Α	Α	-
2007	G	В	В	Α	Α	В	Α	Α	Α	Α	Α	-
2008	G	С	В	Α	Α	В	Α	Α	Α	Α	Α	-
2009	G	С	В	В	В	С	Α	Α	В	Α	Α	-
					•					•		

	1						,				1
Year	TOW_VEH	TOXCLGY	VEH_NO	VE_FORMS	VINA_MOD	VIN_BT	VIN_WGT	WGTCD_TR	WHLBS_LG	WHLBS_SH	WORK_INJ
1975	-	-	Α	-	Α	-	Α	Α	Α	Α	-
1976	-	-	Α	Α	Α	-	Α	Α	Α	Α	-
1977	Α	-	Α	Α	Α	-	Α	Α	Α	Α	-
1978	Α	-	Α	Α	Α	-	Α	Α	Α	Α	-
1979	Α	-	Α	Α	Α	-	Α	Α	Α	Α	-
1980	В	-	Α	Α	Α	-	Α	Α	Α	Α	-
1981	В	-	Α	Α	Α	-	Α	Α	Α	Α	-
1982	С	-	Α	В	Α	Α	Α	Α	Α	Α	-
1983	С	-	Α	В	Α	Α	Α	Α	Α	Α	-
1984	С	-	Α	В	Α	Α	Α	Α	Α	Α	-
1985	С	-	Α	В	Α	Α	Α	Α	Α	Α	-
1986	С	-	Α	В	Α	Α	Α	Α	Α	Α	-
1987	С	Α	Α	В	Α	Α	Α	Α	Α	Α	Α
1988	С	Α	Α	В	Α	Α	Α	Α	Α	Α	Α
1989	С	Α	Α	В	Α	Α	Α	Α	Α	Α	Α
1990	С	Α	Α	В	Α	Α	Α	Α	Α	Α	Α
1991	С	-	Α	В	Α	Α	Α	Α	Α	Α	Α
1992	С	-	Α	В	Α	Α	Α	Α	Α	Α	Α
1993	С	-	Α	В	Α	Α	Α	Α	Α	Α	Α
1994	С	-	Α	В	Α	Α	Α	Α	Α	Α	Α
1995	С	-	Α	В	Α	Α	Α	Α	Α	Α	Α
1996	С	-	Α	В	Α	Α	Α	Α	Α	Α	Α
1997	С	-	Α	В	Α	Α	Α	Α	Α	Α	Α
1998	С	-	Α	В	Α	Α	Α	Α	Α	Α	Α
1999	С	-	Α	В	Α	Α	Α	Α	Α	Α	Α
2000	С	-	Α	В	Α	Α	Α	Α	Α	Α	Α
2001	С	-	Α	В	Α	Α	Α	Α	Α	Α	Α
2002	С	-	Α	В	Α	Α	Α	Α	Α	Α	Α
2003	С	-	Α	В	Α	Α	Α	Α	Α	Α	Α
2004	С	-	Α	В	Α	Α	Α	Α	Α	Α	Α
2005	С	-	Α	В	Α	Α	Α	Α	Α	Α	Α
2006	С	-	Α	В	Α	Α	Α	Α	Α	Α	Α
2007	С	-	Α	В	Α	Α	Α	Α	Α	Α	Α
2008	С	-	Α	В	Α	Α	Α	Α	Α	Α	Α
2009	E	-	В	С	Α	Α	Α	Α	Α	Α	Α

Age

2009 and later

Variable = AGE

Element = Blanks

000 - Less than one year

001 – 120 - Age of the Individual in Years

999 - Unknown

1975 to 2008

Variable = AGE

Element = Blanks

00 - Up to one year

01 – 96 - Age of the Individual in Years

97 - 97 Years Old or Older

99 - Unknown

Alcohol

2009 and later

Variable = ALC_STATUS (Alcohol Test Status)

Element = Blanks

- 0 Test Not Given
- 1 Test Refused
- 2 Test Given
- 9 Unknown if Tested/Not Reported

1987 and later

Variable = ALC_DET (Method of Alcohol Determination by Police)

Element = 1 - Evidential Test (*Breath, Blood, Urine*)

- 2 Preliminary Breath Test (PBT)
- 3 Behavioral
- 4 Passive Alcohol Sensor (PAS)
- 5 Observed
- 8 Other (e.g., saliva test)
- 9 Not Reported

Note: 1975 to 1979 data on the type of blood alcohol test were collected, but this data has since been removed from the analysis files.

1991 and later

Variable = ALC_RES (Alcohol Test Result)

Element = Blanks

- of 10 is a BAC of .10. The decimal is implied before first digit. The BAC is expressed in grams per deciliter or a clinical evaluation of the same.)
- 94 .94 or Greater (since 1995 the value 94 should be interpreted as .94 or greater)
- 95 Test Refused (1991 2008 only)
- 96 None Given
- 97 AC Test Performed, Results Unknown
- 98 PBT Positive Reading with No Actual Value (since 2004)
- 99 Unknown if Tested/Not Reported

1975 to 1990

Variable = TEST_RES (Alcohol Test Result)

Element = 00 - 94 - Actual Value of BAC test

95 - Test Refused 96 - None Given

97 - AC Test Performed, Results Unknown

99 - Unknown

2004 and later

Variable = ATST_TYP (Alcohol Test Type)

Element = 00 - Not Tested for Alcohol

01 - Blood Test

02 - Breathalyzer "BAC"

03 - Urine

04 - Vitreous

05 - Blood Plasma/Serum

06 - Blood Clot

07 - Liver

08 - Other Test Type

09 - Unknown/Not Reported

10 - Preliminary Breath Test (PBT)

98 - Unknown Test Type (since 2009)

98 - Positive Reading with No Actual Value (2006 - 08 only)

99 – Unknown if Tested/Not Reported (since 2009)

1998 to 2003

Variable = ATST_TYP (Alcohol Test Type)

Element = 0 - Not Tested for Alcohol

1 - Whole Blood

2 - Breath "BAC"

3 - Urine

4 - Vitreous

5 - Blood Plasma/Serum

6 - Blood Clot

7 - Liver

8 - Other Test Type

9 - Unknown/Not Reported (since 2001)

1975 and later

Variable = DRINKING

Element = 0 - No (Alcohol Not Involved)

1 - Yes (Alcohol Involved)

8 - Not Reported

9 - Unknown (Police Reported)

Alcohol Multiple Imputation Code Example:

```
Alcohol data in FARS is often missing. NHTSA uses an imputation process to
scientifically create sound statistical estimates for the missing ALCOHOL
         NHTSA uses a variety of characteristics including police-reported
drinking, age, gender, Protection system use, type of crash, time of day, and
driver of striking or struck vehicle to determine a distribution of alcohol
consumption for each missing data point.
The program below is an example of how NHTSA uses the imputed values.
     THIS PROGRAM CREATES
/*
     FIGURE 2 OF ALCOHOL REPORT
     ALCOHOL-RELATED FATALITIES BY YEAR */
     NATIONAL ESTIMATES
     PATH NAMES AER SYSTEM SPECIFIC */
OPTIONS NODATE NONUMBER PS=66 LS=165 MISSING='0' nofmterr;
PROC DATASETS LIBRARY=WORK;
DELETE MIDATA;
RUN;
QUIT;
** THE BY VARIABLE LIST, CAN BE YEAR STATE, ETC.;
%LET DO_VAR=YEAR;
/*USE YOUR PATH NAME FOR THE LOCATION OF THE DRIVER IMPUTED BAC DATA */
libname drvbac 'O:\TONJAL\DRVBAC';
%MACRO RUN_FATALS;
     This example is for a single year 2004 to 2004 */
%LET YR=%SUBSTR(&Y,3,2);
    USE YOUR PATH NAMES FOR THE FARS ACCIDENT DATA */
LIBNAME FARS&YR "L:\FARSSAS\FARS&YR";
     STEP 1: MERGE FARS ACCIDENT FILE WITH THE */
     DRIVER IMPUTED BAC DATA */
```

```
DATA MULT_IMP;
     MERGE FARS&YR..ACCIDENT (KEEP=ST_CASE FATALS &DO_VAR month
                                                                        IN=A)
drvbac.drvbac&yr (IN=B);
     BY ST_CASE;
     IF A AND B;
     WEIGHT=FATALS;
      %MACRO MI;
     %DO I=1 %TO 10;
     IF A\&I=0 THEN APC\&I=1; /*(BAC = 0.00)
     ELSE APC&I=0;
     IF (1<=A&I<=14) THEN BPC&I=1; /*(0.01<=BAC<=0.04)
     ELSE BPC&I=0;
     IF (A&I>=15) THEN CPC&I=1; /*(0.05<=BAC<=0.07)
                                                        * /
     YEAR=&Y;
      %END;
      %MEND MI;
      %MI;
RUN;
     STEP 2: APPEND FOR MULTIPLE YEARS;
PROC APPEND BASE=MIDATA DATA=MULT_IMP FORCE;
RUN;
%END;
PROC SORT DATA=MIDATA;
BY &DO_VAR;
RUN;
     STEP 3: SUMMARY STATS ALONG THE BY VARIABLES;
%MACRO MI;
%DO I=1 %TO 10;
PROC MEANS NOPRINT DATA=MIDATA;
     VAR APC&I BPC&I CPC&I;
     BY &DO_VAR;
     FREQ FATALS;
     OUTPUT OUT=CASE&I N=TOTAL SUM=ASBAC&I BSBAC&I CSBAC&I
           MEAN=AS_PP&I BS_PP&I CS_PP&I;
RUN;
%END;
%MEND MI;
%MI;
RUN;
```

```
STEP 4: COMBINE RESULTS FROM 10 ESTIMATES;
DATA COMBINE_IMPS;
      %MACRO COMBINE;
      %DO I=1 %TO 10;
            SET CASE&I;
      SBAC0=MEAN(ASBAC1,ASBAC2,ASBAC3,ASBAC4,ASBAC5,ASBAC6,ASBAC7,ASBAC8,ASBA
C9, ASBAC10);
      SBAC1=MEAN(BSBAC1,BSBAC2,BSBAC3,BSBAC4,BSBAC5,BSBAC6,BSBAC7,BSBAC8,BSBA
C9, BSBAC10);
      SBAC2=MEAN(CSBAC1,CSBAC2,CSBAC3,CSBAC4,CSBAC5,CSBAC6,CSBAC7,CSBAC8,CSBA
C9, CSBAC10);
            SBAC3=SBAC1+SBAC2;
      %END;
      %MEND COMBINE;
      %COMBINE;
      FATALS=1; /*SINCE THIS HAS FINAL RESULTS, SET WEIGHT TO 1 */
RUN;
DATA FINAL;
      SET COMBINE_IMPS;
RUN;
     STEP 5: TABULATE RESULTS;
     USE YOUR PATH NAME FOR THE OUTPUT PDF FILE */
ODS PDF FILE='C:\ANALYSIS\ALCOHOL\RUNS\ALCOHOL-RELATED FATALITIES.PDF';
PROC TABULATE DATA=FINAL MISSING out=test;
      CLASS &DO VAR;
      VAR SBACO SBAC1 SBAC2 SBAC3 TOTAL;
      TABLE (YEAR=''), (TOTAL='Total'*(sum*f=comma6.)
                                    (SBAC2='0.15+')*(SUM*F=COMMA6.
PCTSUM<TOTAL>*F=5.1))/
      RTS=20 BOX='';
      KEYLABEL N=' ' ALL='Total' SUM='Num' PCTSUM='Percent';
      TITLE1 'FATALITIES IN MOTOR VEHICLE TRAFFIC CRASHES';
      TITLE2 'alcohol-related ';
RUN;
ODS PDF CLOSE;
%MEND RUN FATALS;
%RUN_FATALS;
```

Body Type

This is repeated in the Vehicle file.

(Also see V_CONFIG and CARGO_BT for trucks and buses as well as VIN_BT, VIN body type.)

1991 and later

Except as noted By numerical order

Variable = BODY_TYP

- Element = 01 Convertible (excludes sunroof, T-bar)
 - 02 2-Door Sedan/Hardtop/Coupe
 - 03 3-Door/2-Door Hatchback
 - 04 4-Door Sedan/Hardtop
 - 05 5-Door/4-Door Hatchback
 - 06 Station Wagon (excluding van and truck-based)
 - 07 Hatchback, number of doors unknown
 - 08 Other auto (1991 93 only)
 - 08 Sedan/Hardtop, number of doors unknown (since 1994)
 - 09 Unknown auto type (1991 93 only)
 - 09 Other or Unknown automobile type (since 1994)
 - 10 Auto-Based Pickup
 - 11 Auto-Based Panel (cargo station wagon, auto-based ambulance or hearse)
 - 12 Large Limousine more than four side doors or stretch chassis
 - 13 Three-Wheel Automobile or Automobile Derivative
 - 14 Compact Utility (ANSI D-16 Utility Vehicle Categories "Small" and "Midsize")
 - 15 Large Utility (ANSI D-16 Utility Vehicle Categories "Full Size" and "Large")
 - 16 Utility Station Wagon
 - 19 Utility Unknown Body
 - 20 Minivan
 - 21 Large Van Includes van-based buses
 - 22 Step Van or Walk-In Van
 - 23 Van Motorhome (deleted in 2003 and later)
 - 24 Van-Based School Bus (1993 02 only)
 - 25 Van-Based Transit Bus (1993 02 only)
 - 28 Other Van Type (Hi-Cube Van)
 - 29 Unknown Van Type
 - 30 Compact Pickup (Gross Vehicle Weight, GVWR, < 4,500 lbs)
 - 31 Standard Pickup (4,500 lbs GVWR < 10,000 lbs)
 - 32 Pickup with Slide-In Camper
 - 33 Convertible Pickup

1991 and later

Except as noted By numerical order

- 39 Unknown (pickup style) Light Conventional Truck Type
- 40 Cab Chassis-Based (includes light stake, light dump, light tow, rescue vehicles)
- 41 Truck-Based Panel
- 42 Light-Truck-Based motorhome (chassis mounted)
- 45 Other Light Conventional Truck Type (includes stretched suburban limousine)
- 48 Unknown Light-Truck Type (not a pickup)
- 49 Unknown Light-Vehicle Type (automobile, utility vehicle, van or light truck)
- 50 School Bus
- 51 Cross-Country/Intercity Bus (i.e., Greyhound)
- 52 Transit Bus (city Bus)
- 58 Other Bus Type
- 59 Unknown Bus Type
- 60 Step Van
- 61 Single-Unit Straight Truck (10,000 lbs<GVWR< or =19,500 lbs.)
- 62 Single-Unit Straight Truck (19,500 lbs<GVWR< or =26,000 lbs.)
- 63 Single-Unit Straight Truck (GVWR>26,000 lbs)
- 64 Single-Unit Straight Truck (GVWR unknown)
- 65 Medium/Heavy Truck-Based Motorhome
- 66 Truck/Tractor (cab only, or with any number of trailing units: any weight)
- 67 Medium/Heavy Pickup (GVWR > 10,000 lbs, since 2001)
- 71 Unknown if single-unit or combination-unit Medium Truck (10,000 lbs < GVWR < 26,000 lbs)
- 72 Unknown if single-unit or combination-unit Heavy Truck (GVWR>26,000 lbs.)
- 73 Camper or Motorhome, Unknown Truck Type
- 78 Unknown Medium/Heavy Truck Type
- 79 Unknown Truck Type
- 80 Motorcycle
- 81 Moped (motorized bicycle)
- 82 Three-Wheel Motorcycle/Moped Not All-Terrain Vehicle (Continued on Next Page)

1991 and later

Except as noted By numerical order

- 83 Off-Road Motorcycle (2-wheel, since 1993)
- 88 Other Motored Cycle Type (mini-bikes, motor scooters, pocket motorcycles, pocket bikes. since 2008)
- 88 Other Motored Cycle Type (mini-bikes, motor scooters, 1991 07)
- 89 Unknown Motored Cycle Type
- 90 ATV (All-Terrain Vehicle; includes 3 or 4 wheels)
- 91 Snowmobile
- 92 Farm Equipment Other Than Trucks
- 93 Construction Equipment Other Than Trucks (includes graders)
- 94 Motorized Wheel Chair (since 1997)
- 97 Other Vehicle Type (includes go-cart, fork-lift, city street sweeper, dune/swamp buggy, golf cart)
- 99 Unknown Body Type

1982 to 1990

By numerical order

Variable = BODY_TYP

Element = 01 - Convertible

- 02 2-Door Sedan/HT/Coupe
- 03 3-Door/2-Door Hatchback
- 04 4-Door Sedan/HT
- 05 5-Door/4-Door Hatchback
- 06 Station Wagon
- 07 Hatchback/number of doors unknown
- 08 Other Auto
- 09 Unknown Auto Type
- 10 Auto Pickup
- 11 Auto Panel
- 12 Short Utility/Not Truck-Based
- 13 Large Limousine
- 14 3-Wheel vehicle unknown body type
- 20 Motorcycle
- 21 Moped
- 27 3-Wheel Motorcycle or Moped
- 28 Other Cycle
- 29 Unknown Cycle

1982 to 1990

By numerical order

- 30 School Bus
- 31 Cross-Country/Intercity
- 32 Transit Bus
- 38 Other Bus
- 39 Unknown Bus
- 40 Van
- 41 Van Commercial Cutaway
- 42 Van Motorhome
- 48 Other Van type
- 49 Unknown Van type
- 50 Pickup
- 51 Pickup w/Slide-In Camper
- 52 Pickup-Based Motorhome
- 53 Cab Chassis Based
- 54 Truck-Based Panel
- 55 Truck-Based SW
- 56 Truck-Based Utility
- 58 Other Light Conventional Truck
- 59 Unknown Light Convent Truck
- 67 Utility, Base Body Unknown
- 69 Unknown Light Truck
- 70 Straight Truck, low GVW
- 71 Straight Truck, medium GVW
- 72 Straight Truck, high GVW
- 73 Medium/Heavy Truck Motorhome
- 74 Truck/Tractor
- 75 Unknown Medium Truck
- 76 Unknown Heavy Truck
- 77 Camper/Motorhome
- 78 Single Unit Straight Truck GVW Unknown
- 79 Unknown Truck Type
- 80 Snowmobile
- 81 Farm Equipment/Not Trucks
- 82 ATV, Dune/Swamp Buggy
- 83 Construction Equipment/Not Trucks
- 88 Other
- 89 Unknown Other Vehicle
- 90 3-Wheel Vehicle Unknown Body Type
- 99 Unknown Body Type

1975 to 1981

By numerical order

Variable = BODY TYP

Element = 01 - Convertible

- 02 2-Door Sedan HT/Coupe
- 03 4-Door Sedan HT
- 04 Hatchback
- 05 Car-Pickup Body
- 06 Station Wagon
- 07 On/Off Road Vehicle Jeep CJ-S, Bronco, Blazer, Scout, etc. (1975 79)
- 08 Other Auto
- 09 Unknown Auto Type
- 15 Motorcycle
- 16 Moped
- 17 Other Cycle
- 18 Unknown Cycle
- 25 School Bus
- 26 Cross-County
- 27 Transit Bus
- 28 Other Bus
- 29 Unknown Bus
- 35 Snowmobile
- 36 Farm Equipment
- 37 Dune/Swamp Buggy
- 38 Construction Equipment
- 39 Ambulance/Hearse Type
- 40 Large Limousine
- 41 Camper/Motorhome
- 42 Fire Truck
- 43 On/Off-Road Vehicle Jeep CJ-S, Bronco, Blazer, Scout, etc. (1980 81)
- 44 Other Special Vehicle
- 45 Ambulance EMS
- 50 Pickup
- 51 Van
- 52 Truck-Based Station Wagon
- 53 Straight Truck, Low GVW
- 54 Straight Truck, Medium GVW

1975 to 1981

By numerical order

55 - Straight Truck, High GVW

56 - Straight Truck, Unknown GVW

57 - Two-Unit Truck

58 - Multi-Unit Truck

59 - Truck-Tractor

60 - Unknown Type Truck

99 - Unknown

Vehicle (Body Type) Classification

Variable = BODY_TYP by NHTSA vehicle category

NHTSA has precise definitions for several vehicle categories, such as passenger cars, pickups, buses, etc. For some categories, one will also need the variable TOW_VEH.

LE is less than or equal EQ is equal

Vehicle Body Type Data Year and Code						
1975-1981	1982-1990	1991 and later				
01 LE BODY_TYP LE 09	01 LE BODY_TYP LE 11 OR BODY_TYP EQ 67	01 LE BODY_TYP LE 11				
BODY_TYP EQ 43 OR BODY_TYP EQ 50 OR BODY_TYP EQ 52 OR (BODY_TYP EQ 60 AND TOW_VEH EQ 0)	BODY_TYP LE 56 OR 58 LE BODY_TYP LE 59 OR 68 LE BODY_TYP LE 69 OR	14 LE BODY_TYP LE 19 OR 30 LE BODY_TYP LE 41 OR 45 LE BODY_TYP LE 49 OR (BODY_TYP EQ 79 AND [TOW_VEH EQ 0 OR TOW_VEH EQ 9])				
BODY_TYP EQ 43	14 LE BODY_TYP LE 19 BODY_TYP EQ 12 OR BODY_TYP EQ 56 OR BODY_TYP EQ 68	14 LE BODY_TYP LE 19				
	1975-1981 01 LE BODY_TYP LE 09 BODY_TYP EQ 43 OR BODY_TYP EQ 50 OR BODY_TYP EQ 52 OR (BODY_TYP EQ 60 AND TOW_VEH EQ 0)	1975-1981 1982-1990 01 LE BODY_TYP LE 09 01 LE BODY_TYP LE 11 OR BODY_TYP EQ 43 OR BODY_TYP EQ 43 OR BODY_TYP EQ 50 OR BODY_TYP EQ 52 OR (BODY_TYP EQ 60 AND TOW_VEH EQ 0) BODY_TYP LE 59 OR 68 LE BODY_TYP LE 69 OR (BODY_TYP LE 69 OR (BODY_TYP LE 69 OR (BODY_TYP EQ 79 AND (BODY_TYP EQ 79 AND (BODY_TYP EQ 00 OR TOW_VEH EQ 9]) 14 LE BODY_TYP LE 19 BODY_TYP EQ 12 OR BODY_TYP EQ 12 OR BODY_TYP EQ 56 OR				

Vehicle (Body Type) Classification

Variable = BODY_TYP BY NHTSA vehicle category

		Vehicle Body Type Data Year a	nd Code		
Classification (BODY_TYP)	1975-1981	1982-1990	1991 and later		
Pickups	BODY_TYP EQ 50	50 LE BODY_TYP LE 51	30 LE BODY_TYP LE 39 {See BODY_TYP value 67 from 2001}		
Vans		40 LE BODY_TYP LE 41 OR 48 LE BODY_TYP LE 49	20 LE BODY_TYP LE 22 OR 28 LE BODY_TYP LE 29 {OR 24 LE BODY_TYP LE 25 since 1993}		
Light Trucks & Vans	BODY_TYP EQ 43 OR 50 LE BODY_TYP LE 52 OR (BODY_TYP EQ 60 AND TOW_VEH EQ 0)	BODY_TYP EQ 12 OR 40 LE BODY_TYP LE 41 OR 48 LE BODY_TYP LE 51 OR 53 LE BODY_TYP LE 56 OR 58 LE BODY_TYP LE 59 OR 68 LE BODY_TYP LE 69 OR (BODY_TYP EQ 79 AND [TOW_VEH EQ 0 OR TOW_VEH EQ 9])	14 LE BODY_TYP LE 22 OR 28 LE BODY_TYP LE 41 OR 45 LE BODY_TYP LE 49 OR (BODY_TYP EQ 79 AND [TOW_VEH EQ 0 OR TOW_VEH EQ 9]) {OR 24 LE BODY_TYP LE 25 since 1993}		
Passenger Vehicles	01 LE BODY_TYP LE 09 OR BODY_TYP EQ 43 OR 50 LE BODY_TYP LE 52 OR (BODY_TYP EQ 60 AND TOW_VEH	01 LE BODY_TYP LE 12 OR 40 LE BODY_TYP LE 41 OR 48 LE BODY_TYP LE 51 OR 53 LE BODY_TYP LE 56 OR 58 LE BODY_TYP LE 59 OR 67 LE BODY_TYP LE 69 OR (BODY_TYP EQ 79 AND [TOW_VEH EQ 0 OR TOW_VEH EQ 9])	LE BODY_TYP LE 22 OR 28 LE BODY_TYP LE 41 OR 45 LE BODY_TYP LE 49 OR (BODY_TYP EQ 79 AND		
Medium Trucks	IN 10 0/1110 1013 E/1 E/2	70 LE BODY_TYP LE 71 OR BODY_TYP EQ 75 OR BODY_TYP EQ 78	60 LE BODY_TYP LE 62 OR BODY_TYP EQ 64 OR BODY_TYPEQ 67 BODY_TYP EQ 71		

Vehicle (Body Type) Classification

Variable = BODY_TYP BY NHTSA vehicle category

Classification	Vehicle Body Type Data Year and Code							
(BODY_TYP)	1975-1981	1982-1990	1991 and later					
Heavy Trucks	BODY_TYP EQ 55 OR 57 LE BODY_TYP LE 59 OR (BODY_TYP EQ 60 AND TOW_VEH EQ 1)	BODY_TYP EQ 72 OR BODY_TYP EQ 74 OR BODY_TYP EQ 76 OR (BODY_TYP EQ 79 AND [1 LE TOW_VEH LE 5])	BODY_TYP EQ 63 OR BODY_TYP EQ 66 OR BODY_TYP EQ 72 OR BODY_TYP EQ 78 OR (BODY_TYP EQ 79 AND [1 LE TOW_VEH LE 4])					
Large Trucks	53 LE BODY_TYP LE 59 OR (BODY_TYP EQ 60 AND TOW_VEH EQ 1)	LE BODY_TYP LE 72 OR 74 LE BODY_TYP LE 76 OR BODY_TYP EQ 78 OR (BODY_TYP EQ 79 AND [1 LE	60 LE BODY_TYP LE 64 OR 66 LE BODY_TYP LE 67 OR 71 LE BODY_TYP LE 72 OR BODY_TYP EQ 78 OR (BODY_TYP EQ 79 AND [1 LE TOW_VEH LE 4])					
Combination Trucks	OR 57 LE BODY_TYP LE 59 OR (BODY_TYP EQ		(60 LE BODY_TYP LE 64 AND [1 LE TOW_VEH LE 4]) OR (71 LE BODY_TYP LE 72 AND [1 LE TOW_VEH LE 4]) OR (78 LE BODY_TYP LE 79 AND [1 LE TOW_VEH LE 4]) OR BODY_TYP EQ 66					
Single-Unit Trucks		[70 LE BODY_TYP LE 72 OR 75 LE BODY_TYP LE 76 OR BODY_TYP EQ 78] AND [TOW_VEH EQ 0 OR TOW_VEH EQ 9]	[60 LE BODY_TYP LE 64 OR 71 LE BODY_TYP LE 72 OR BODY_TYP EQ 78 OR BODY_TYP EQ 67] AND [TOW_VEH EQ 0 OR TOW_VEH EQ 9] See V_CONFIG					
Motorcycles	15 LE BODY_TYP LE 18	20 LE BODY_TYP LE 29	80 LE BODY_TYP LE 89					
Buses	25 LE BODY_TYP LE 29	30 LE BODY_TYP LE 39	50 LE BODY_TYP LE 59 See V_CONFIG					

1991 and later

* Within the yearly NHTSA publication <u>Traffic Safety Facts</u>, the term "Light Trucks" includes "Vans."

Note: BODY_TYP 12, large limousines and BODY_TYP 13, three-wheel automobiles or automobile derivatives, are not included as part of Passenger Cars or Passenger Vehicles.

When defining **School Buses** 1993 and later be sure to include the **new** body type **24** (van-based school bus), However, body type 24 is not part of Buses

When defining **Transit Buses** 1993 and later be sure to include the **new** body type **25** (van-based transit bus), However, body type 25 is not part of Buses

Note: A single-unit truck that tows another vehicle, or a bobtail, is considered a combination truck.

1982 to 1990

* Within the yearly NHTSA report <u>Fatal Accident Report System</u>, the term "Light Truck" includes vans. Utility vehicles are also part of the light-truck category.

Note: BODY_TYP 13, large limousines and BODY_TYP 14, three-wheel automobiles or automobile derivatives, are not included as part of Passenger Cars or Passenger Vehicles.

Note: A single-unit truck that tows another vehicle, or a bobtail by itself, is considered a combination truck.

1975 to 1981

- * Within the yearly NHTSA report <u>Fatal Accident Reporting System</u>, the term "Light Trucks" includes Vans.
- ** Note that utility vehicles are also part of the light truck category

The body type data does not track with the original documentation. For example, the documentation states that BODY_TYP EQ 7 is for utility vehicles. However, when the files are examined one sees that BODY_TYP EQ 43 is the value that will provide the desired result. The files have been modified to make the early years for this variable compatible with 1981.

Note: BODY_TYP 40, large limousines, are not included as part of Passenger Cars or Passenger Vehicles.

City/County

This is repeated in the Accident file.

1975 and later

Variable = CITY

Element = Blanks

0000 - Not Applicable

0001 – 9996 - Use GSA Geographical Codes

9997 - Other 9999 - Unknown

Variable = COUNTY

Element = Blanks

000 - Not Applicable

001 – 996 - Use GSA Geographical Codes

997 - Other 999 - Unknown

Note: GSA geographical codes are some what stable. Occasionally one code will be divided into two codes.

If you need a copy of the current city/county codes contact GSA at 202-501-0176 or 202-219-0077.

Date

1975 and later

Variables = DAY (of the crash/accident, also in the Accident File)

Element = 01 - 31 - The Day of the Month 99 - Unknown (since 2008)

1975 and later

Variables = MONTH (of the crash/accident also in the Accident file)

Element = 01 - 12 - The Month (01 = January ... 12 = December) - Unknown (since 2008)

2009 and later

Variables = DEATH_DA (Day of the month of the death)

Element = 01 – 31 - The Day of the Month - Not Applicable (Non-Fatal)

99 - Unknown

1975 to 2008

Variables = DEATH_DA (Day of the month of the death)

Element = 00 - Not Applicable

01 – 31 - The Day of the Month 99 - Unknown (since 2008)

2009 and later

Variables = DEATH_MO (Month of the death)

Element = 01 - 12 - The Month (01 = January ... 12 = December)

88 - Not Applicable (Non-Fatal)

99 - Unknown

1975 to 2008

Variables = DEATH_MO (Month of the death)

Element = 00 - Not Applicable

01 - 12 - The Month (01 = January ... 12 = December)

99 - Unknown (since 2008)

Date (Continued)

2009 and later

Variable = DEATH_YR

Element = ALL four digits of the year, e.g., 1998 for 1998. 8888 - Not Applicable (Non-Fatal)

1998 to 2008

Variable = DEATH_YR

Element = 0000 - Not Applicable
ALL four digits of the year, e.g., 1998 for 1998.

1975 to 1997

Variable = DEATH_YR

Element = Last two digits of the year, e.g., 92 for 1992.

Note: A person can die the year after the crash year

Death Certificate Number

1991 and later

Variable = CERT_NO

Element = Blanks

00000000000 - Not Applicable (not a fatality) 12 0's

Any Numeric Characters

First four digits is the GSA City element where the death occurred

9997 - No element for this city

9999 - City where death occurred cannot be found on death certificate

Digits 5 & 6 is GSA State Element

Last 6 digits are Sequence Number (as assigned by State Vital Statistics Department)

Drugs

2009 and later

Variable = DSTATUS (Drug Test Status)

Element = Blanks

- 0 Test Not Given
- 1 Test Refused
- 2 Test Given
- 9 Unknown if Tested/Not Reported

1993 and later

Note: The FARS coder may have used any of the three variables to code a result of a drug test. One must test all three variables to insure that the selected result is included.

Variables = DRUGRES1, or DRUGRES2, or DRUGRES3

Element =

000 - Not Tested for Drugs

001 - No Drugs Reported/Negative

100 – 295 - Narcotic* 300 – 395 - Depressant* 400 – 495 - Stimulant* 500 – 595 - Hallucinogen* 600 – 695 - Cannabinoid*

700 – 795 - Phencyclidine (*PCP*) *

800 – 895 - Anabolic Steroid* 900 – 995 - Inhalant*

900 – 995 - Inhalant* 996 - Other Drugs

997 - Tested for Drugs, Results Unknown

998 - Tested for Drugs, Drugs Found, Type Unknown/Positive

999 - Unknown if Tested/Not Reported

^{*}See Specific Drug Listing in the "FARS Coding and Validation Manual" (Continued on Next Page)

Drugs (Continued)

1991 to 1992

Variable = DRUG_RES

Element = 00 - Not Tested for Drugs

01 - No Drugs Reported

02 - Narcotic

03 - Depressant

04 - Stimulant

05 - Hallucinogen

06 - Cannabinol

07 - Phencyclidine (PCP)

08 - Inhalant

09 - Multiple Drugs (From elements 02 to 08)

10 - Other Drugs (all other drugs excluding nicotine, aspirin, alcohol)

97 - Tested for Drugs, Results Unknown

98 - Tested for Drugs, Drugs Found, Type Unknown

99 - Unknown if Tested for Drugs

1993 and later

Variables = DRUGTST1 or DRUGTST2 or DRUGTST3

Element = 0 - Not Tested for Drugs

1 - Blood Test

2 - Urine Test

3 - Both: Blood and Urine Tests (since 1993)

7 - Unknown Test Type

8 - Other Test Type

9 - Unknown if Tested/Not Reported

1991 to 1992

Variable = DRUGTEST

Element = 0 - Not Tested For Drugs

1 - Blood Test

2 - Urine Test

7 - Unknown Test Type

8 - Other Type Test

9 - Unknown if Tested for Drugs

Drugs (Continued)

1991 and later

Variable = DRUGS (Police Reported Drug Involvement)

Element = 0 - No (Drug Not Involved)

- 1 Yes (Drug Involved)
- 8 Not Reported
- 9 Unknown (since 2009)
- 9 Unknown (Police Reported, 1991 08 only)

1991 and later

Variable = DRUG_DET (Method of Other Drug Determination by Police)

Element =Blanks

- 1 Evidential Test (Blood, Urine)
- 2 Drug Recognition Technician (DRT) determination
- 3 Behavioral
- 7 Other
- 8 Not Reported

1987 to 1990

Variable = TOXCLGY

Element =

0 - No blood test given

BLOOD TEST GIVEN, RESULTS KNOWN

- 1 No Drugs Reported
- 2 Drugs Reported (excluding nicotine, aspirin)
- 3 Not tested for Drugs

BLOOD TEST GIVEN, RESULTS UNKNOWN

- 7 Test for Drugs, Results, Unknown
- 8 Unknown if Tested for Drugs
- 9 Unknown if Drug Test Given

Ejection Extrication

2007 and later

Variable = EJECTION

Element = Blank

- 0 Not Ejected
- 1 Totally Ejected
- 2 Partially Ejected
- 3 Ejected Unknown Degree (since 2008)
- 8 Not Applicable
- 9 Unknown if Ejected (since 2009)
- 9 Unknown (2007 08 only)

1975 to 2006

Variable = EJECTION

Element = Blank

- 0 Not Ejected or Not Applicable
- 1 Totally Ejected
- 2 Partially Eiected
- 9 Unknown

In the mid 70s there were a large number of people coded as ejection unknown and a corresponding small number of people coded as not ejected. However, the totally ejected and partially ejected counts are the same magnitude as in later years.

1991 and later

Variable = EJ PATH

Element = Blank

- 0 Not Ejected/Not Applicable
- 1 Through Side Door Opening (all side doors)
- 2 Through Side Window (all side windows, bus side windows)
- 3 Through Windshield (front windshield only)
- 4 Through Back Window (standard rear window, back window of Bronco, van)
- 5 Through Back Door/Tailgate (station wagon tailgate, back door of truck, back door of Bronco, van)
- 6 Through Roof Opening (sun roof, convertible top down, t-top, targa top)
- 7 Through Roof (convertible top up)
- 8 Other Path (e.g., back of pickup truck, torn-off roof, car cut in half)
- 9 Unknown/Unknown Path

Ejection Extrication (Continued)

1975 and later

Variable = EXTRICAT

Element = Blank

0 - Not Extricated

1 - Extricated

9 - Unknown

From 1975 to 1976 the EXTRICAT and EJECTION variables were combined in a single field. The files were changed in 1977 to the current format. In 1975 and 1976 there are fewer persons identified as not extricated than in later years. Both the count of extricated persons and unknowns seem high for these years. From 1977 to 1981 there was not an edit check to prevent one coding an occupant as being both ejected and extricated. There are 69, 48, 83, 98, and 88 persons coded as both totally ejected and extricated in the 1977, 1978, 1979, 1980, and 1981 respectively.

In Massachusetts, if an occupant is not injured, data for Protection system use and ejection are not coded on the police crash report.

	NHTSA'S Ejection			
Classification (EJECTION)	Data Year and Element			
	1975 to 2006	2007 and later		
Not Ejected	0	0, 8		
Ejected	1, 2	1, 2, 3		
Unknown	9	9		

Emergency Use

This is repeated in the Vehicle file.

1977 and later

Variable = EMER_USE

Element = 0 - No

1 - Yes (Only if the vehicle was being used as an emergency vehicle at the time of the crash.)

Fatal Injury at Work

1987 and later

Variable = WORK_INJ

Element = Blank

- 0 No (the injury was not at work)
- 1 Yes (the injury was on the job)
- 8 Not Applicable (the victim was not a fatality use)
- 9 Unknown

Fire Occurrence

This is repeated in the Vehicle file.

1975 and later

Variable = FIRE_EXP

Element =Blank

- 0 No Fire
- 1 Fire Occurred in Vehicle during Crash

From 1975 to 1979 if an explosion occurred in the vehicle, with or without a fire, this variable would also be set to 1.

Harmful Event

This is repeated in the Accident file and Vehicle file.

2004 and later

Variable = HARM_EV

First harmful event applies to the crash. The most harmful event variable M_HARM applies to the vehicle. Harmful events are judgment calls of the FARS analysts based on the data within the police crash report. Note that Most Harmful Event M_HARM was not collected prior to 1979.

Element =

01 - Overturn/Rollover

This element is used if a vehicle rotates 90 degrees or more, side-to-side or end-to-end, producing the first damage or injury. For motorcycles, laying the motorcycle down on its side is sufficient to code overturn if damage or injury is produced.

02 - Fire/Explosion

03 - Immersion

04 - Gas Inhalation

This element includes injury or death from carbon monoxide fumes leaking from a motor vehicle in transport.

05 - Fell/Jumped from Vehicle

The element is used when falling or jumping (not suicide) from the vehicle is the first event causing damage or injury. For example, a passenger of a motor vehicle in transport leans against the car door, it opens and the passenger falls out and is injured by the fall.

06 - Injured in Vehicle

Use where an occupant is injured during an unstabilized situation without a collision, Examples: a pickup truck stops short and its load crashes through the passenger compartment, injuring or killing the driver, or a part of the engine comes loose and bounces back into its own vehicle.

07 - Other Non-Collision

As an example, driving off a cliff where damage is not the result of an overturn or collision with an object

- 08 Pedestrian
- 09 Pedalcycle
- 10 Railway Train
- 11 Animal

This element is used for collisions with animals (domesticated or wild) that are not themselves being used as transportation or to draw a wagon, cart, or other transport device. See element 49 for ridden animals and animals drawing transport devices. See Driver Level-Related Factor. - 83 – Live Animal in Road to determine if it applies.

12 - Motor Vehicle in Transport on Same Roadway

Use this element when one motor vehicle collides with another motor vehicle on an undivided highway or the same side of a divided highway.

13 - Motor Vehicle in Transport on Other Roadway

This element differs from Element 12 in that it applies to events where a vehicle leaves one roadway and enters a different roadway, having a collision with a motor vehicle in transport in a different roadway. Example: one vehicle travels across the median of a divided highway, enters oncoming traffic, and is struck; or when a vehicle traveling on an overpass leaves the trafficway and strikes or is stuck by vehicle traveling on a trafficway below.

Element 13 should not be used in an "at intersection crash" (where the First Harmful Event occurs in the intersection).

2004 and later

14 - Parked Motor Vehicle (not In Transport)

This element refers to the collision of a motor vehicle in transport with a motor vehicle not in transport. Parked motor vehicle includes vehicles parked outside the roadway and those parked in the roadway in lanes not designed for travel at the time of crash. (Do not include Vehicle/Driver Level information for the parked vehicle. Do include Person Level information if there were occupants in the vehicle.). Occupants of parked motor vehicles are coded Non-motorists.

15 - Non-Motorist on Personal Conveyance

A personal conveyance is (1) a human-powered, non-motorized device not propelled by pedaling, (2) such devices even when motorized. Includes ride-able toys (roller skates, inline skates, skateboards, skates, baby carriages, scooters, toy wagons), motorized ride-able toys (motorized skateboard, motorized scooter, motorized toy car), devices for personal mobility assistance (Segway-style devices, motorized and non-motorized wheelchairs, handicapped scooters).

Exclusions: Golf carts, low-speed vehicles (LSV), go-carts, mini-bikes are excluded because they are motor vehicles (see Collision with Motor Vehicle Elements.)

16 - Thrown or Falling Object

This element is a non-collision event and, unless there is another collision during the crash, IMPACT POINTS for the vehicle involved must be coded 00 Examples: falling tree/rock, dropping/throwing something off bridge, throwing a snowball. However, it does not have to come from above, excludes cataclysms.

17 - Boulder

This element is a rock of sufficient mass that when struck by a motor vehicle moves very little and remains basically intact. It may be considered as a fixed object.

18 - Other Object (not fixed)

This element is used for fallen trees, already lying in roadway; construction cones or barrels on road (temporary).

See Element 45- Working Construction, Maintenance or Utility Vehicles for transport devices used as equipment (i.e., cherry picker at work, paint striper at work, etc.).

19 - Building

20 - Impact Attenuator/Crash Cushion

This element is used if a device for controlling the absorption of energy is released during vehicle collision ("crash cushions"). Its most common application involves the protection of fixed roadside objects such as bridge piers, elevated gores at exit ramps, etc. Examples include barrels filled with water or sand, and plastic collapsible structures.

21 - Bridge Pier or Abutment

This element refers to support structures most likely to be struck by vehicles passing under bridges (see element 43-Other Fixed Object for vehicles striking the bottom of a bridge while traveling on a trafficway underneath it). If the vehicle first strikes a concrete barrier protecting a bridge pier or abutment, use element 25-Concrete Traffic Barrier.

Bridge Pier – a square or round column of stone, concrete, brick, steel, or wood for supporting a bridge between abutments.

Bridge Abutment – wall supporting the ends of a bridge generally retaining or supporting the embankment under bridge ends and composed of stone, concrete, brick, or wood. (*Includes wing-walls*.)

22 - Bridge Parapet End

This element is used for components of the upper portion of bridges. The end of a low wall which runs along the outer most edge of the roadway or sidewalk on the bridge and usually composed of brick, stone, or concrete. The term "balustrade" is often used synonymously with "parapet."

2004 and later

23 - Bridge Rail

This element is for components of the upper portion of bridges. A wooden, brick, stone, concrete, or metal fence-like wall which runs along the outermost edge of the roadway or sidewalk on the bridge or a rail constructed along the top of a parapet.

- g) A bridge does not need to support another roadway. It may be an overpass for a train or even for a viaduct (water conduit).
- h) See bridge components diagram for bridge elements 21, 22 and 23.
- i) Barriers as in elements 24, 25 and 26 refer to a physical structure such as a guardrail, a concrete safety barrier or a rock wall that has the primary function of preventing cross-median travel by deflecting and redirecting vehicles along the roadway on which they were traveling. Therefore, trees, curbing, rumble strips, and drain depressions are not barriers.

Element 50 (Bridge Overhead Structure) is used when striking the bottom of a bridge while traveling on a trafficway underneath it.

24 - Guardrail Face

This element represents a low barrier running along the edge of a road shoulder either on the right or the left and which has the primary longitudinal structure composed of metal (plates, cable, mesh, box beam, etc.).

A guardrail is differentiated from element 25-Concrete Traffic Barrier by the material making up the greatest part of the longitudinal portion of the structure. In the case of guardrails, these are metal whereas in concrete barriers these are concrete (including concrete rails). Guardrails that serve as bridge rails should be coded 23 - Bridge Rail.

25 - Concrete Traffic Barrier

Refers to the longitudinal traffic barriers constructed of concrete and located on the outside of the road surface, in a median, or in gore areas. This includes all temporary concrete barriers regardless of location (i.e., temporary Jersey barrier on a bridge being used to control traffic during bridge repair/construction). Concrete walls (vertical side surfaces) do not apply here; see element 39-Wall. When a vehicle is traveling under a bridge and strikes a concrete barrier used to protect the bridge pier or abutment, use element 25.

26 - Other Traffic Barrier

This element is used for all other longitudinal barriers such as wood or rock and unknown barrier composition types.

27 - Highway/Traffic Sign Post

This element is used when the post supporting a traffic sign, or the sign itself, is hit by a motor vehicle in transport. Includes mile markers. (See element 46 for traffic signal supports.)

28 - Overhead Sign Support/Sign

This element is used when the sign supported is above the highway. The difference between elements 27 and 28 is the location of the sign (overhead or the side of the road).

29 - Luminary/Light Support

This element refers to supports for highway lighting systems, not including other private lighting systems (e.g., parking lot lights). Support does not include other fixed objects to which lighting is affixed (e.g., telephone poles).

30 - Utility Pole

Electrical, telephone, cable and other utility pole supports.

2004 and later

31 - Other Post, Other Pole, or Other Support

This element is used for posts other than highway signs. (e.g., reflectors on poles along side of roadway, parking meters, flag poles, etc.). (For mailbox posts, use element 53 – Mail Box (since 2004))

32 - Culvert

This element is any structure entirely under the roadway (*driveway or entranceway*) and less than 20 feet in span measured along the center line of the roadway.

33 - Curb

This element is a concrete or asphalt structure up to 12 inches in height, which borders the roadway. It provides drainage control and pavement edge delineation. The face of the curb may be sloped or vertical. Be careful that the PAR provides some indication that damage has occurred when a vehicle strikes a curb.

- 34 Ditch
- 35 Embankment Earth
- 36 Embankment Rock, Stone, or Concrete

37 - Embankment - Material Type Unknown

Element 35-37 (Embankments) are raised structures to hold back water, to carry a roadway, or the result of excavation or washout (including erosion) that may be faced with earth (element 35) or rock (sometimes called a berm), stone or concrete (element 36). An embankment can usually be differentiated from a wall by its incline, whereas a wall is usually vertical. However, there are exceptions such as a retaining wall which may be inclined or a vertical embankment caused by a natural event such as a washout.

In crashes involving a field approach or crossing, if in doubt about when to use elements 32, 34 (*Culvert/Ditch*) or elements 35-37 (*Embankment*), use this criteria:

- m) Use element 32, 34 if the driver would not have been able to recover from the ditch even if there had been no field approach *(crossing)*.
- n) Use element 35, 36, 37 if the driver would have been able to recover from the ditch, but struck the field approach *(crossing)* prior to doing so.
- o) Use element 35, 36, 37 if it is not known whether or not the driver would have been able to recover from the ditch and a field approach *(crossing)* is involved.

38 - Fence

This element includes the fence posts. A fence can be made of wood, chain link, stone, etc. (not shrub hedges serving as containment for property).

39 - Wall

This element is a primarily vertical (\pm 15 degrees from vertical) structure composed of concrete, metal, timber, or stone which is not part of a building or a fence but typically is used for retaining earth, abating noise, and separating areas but not for containment as in the primary function of a fence. Also not included as walls are wing-walls, which are attached to ends of bridge abutments and extend back at an angle from the roadway. Wing-walls should be coded as element 21.

- 40 Fire Hydrant
- 41 Shrubbery

42 - Tree (Standing Tree Only)

This element is used when a vehicle strikes a standing tree. If a vehicle strikes a tree lying in the roadway, use element 18 – Other Object (Not Fixed). If a tree falls on a vehicle as it is passing by, use element 16 – Thrown or Falling Object.

2004 and later

43 - Other Fixed Object

This is used when the object is fixed *(considered a permanent structure)* and is not described by any of the other fixed object elements, includes utility wires and guy wires attached to utility poles.

44 - Pavement Surface Irregularity

Potholes, grooves, and grates are examples.

45 - Working Construction, Maintenance or Utility Vehicles

This element is used when the motor vehicle in transport strikes a construction, maintenance, or utility vehicle, which is working and not "in transport." Examples: cherry picker working on the telephone lines, a paint striper vehicle painting lines on the road, a tractor mowing grass on trafficway, a county/state snow plow plowing snow, a highway dump truck dumping asphalt for a new travel lane, etc.

Note: Before 2004, this element was called "Transport Device Used as Equipment." It included other working activities in addition to construction, maintenance, and utility work on trafficways. From 2004 forward, element 45 excludes working activities other than highway construction, maintenance or utility vehicles (e.g., garage truck picking up trash, mail/delivery trucks while making deliveries, personal vehicles plowing snow, police vehicles at a construction work site, etc.). Use Related Factors Vehicle Level element 42-Other Working Vehicle (Not Construction, Maintenance, Utility, Police, Fire, or EMS Vehicle) to identify these vehicles.

If a police, fire, or emergency medical vehicle is struck on the roadway while at the scene of a crash, at a traffic stop, as traffic control, or at a construction/maintenance site. The question becomes, Has its function changed from being a motor vehicle in transport to a working vehicle?" The answer is "No." These situations are treated as motor vehicles in transport striking another motor vehicle in transport (elements 12 or 13 are used). Use Related Factors – Vehicle Level element 41 – Police, Fire, or EMS Vehicle Working at the Scene of an Emergency or Performing Other Traffic Control Activities to identify that this vehicle was struck while performing these work activities.

Taxis/limousines and commercial buses, etc., are always considered to be "in transport" because their primary work function is to transport people from one place to another. (See elements 12, 13, or 14.)

46 - Traffic Signal Support/Signal

47 - Vehicle Occupant Struck or Run Over by Own Vehicle (since 1997)

Use this element when an occupant falls or comes out of a vehicle and is struck or run over by that vehicle. This does not apply to occupants ejected during overturns.

48 - Collision With Snow Bank

Used when snowfall and/or road plowing creates essentially fixed barriers of snow/ice which are not snow-covered earth or rock embankments.

49 - Ridden Animal or Animal-Drawn Conveyance

This element is used for collisions with animals being used as transportation. This includes ridden animals and animals (or teams of animals) drawing a transport device (e.g., a horse drawing a sleigh, a team of horses drawing a stagecoach, etc.).

50 - Bridge Overhead Structure

This element is used when a vehicle strikes the bottom of a bridge while traveling on a trafficway underneath the bridge.

2004 and later

51 - Jackknife

This element applies to a condition that occurs to an articulated vehicle, (any vehicle with a trailing unit(s) connected by a hitch, e.g., truck tractor or single-unit truck with one or more trailers, articulated bus, car pulling a boat on a trailer, etc.) while in motion. The condition reflects a loss of control of the vehicle by the driver in which the trailer(s) yaws from its normal straight-line path behind the power unit.

52 - Guardrail End

This element is coded if a vehicle strikes the end of a guardrail. Guardrails can have a separate flat or rounded piece of metal attached to the end of an expanse of guardrail face.

53 - Mail Box

54 - Motor Vehicle Struck by Falling/Shifting Cargo or Anything Set in Motion by Another Motor Vehicle in Transport

- 55 Other Not in-Transport Motor Vehicle (2005 07)
- 55 Motor Vehicle in Motion Ouside the Trafficway (since 2008)
- 57 Cable Barrier (since 2008)

60 - Cargo/Equipment Loss or Shift

This element should not be used for the vehicle setting the object in motion in a collision crash. Element 60 is only used as a first harmful event for non-collision crashes.

61 - Equipment Failure (blown tire, brake failure, etc.)

62 - Separation of Units

This element is used when a trailing unit separates from its power unit or another trailing unit(s) This applies to truck tractors with trailers, a single-unit truck with a trailer, and other vehicles pulling trailers (e.g., car pulling a boat or motorhome).

63 - Ran Off Road - Right

64 - Ran Off Road - Left

These elements 63 and 64 are used if a driver loses control of vehicle and runs off road. Identification of running off road can be determined from diagram. These elements can be used anytime in the event sequence before or after any harmful events.

65 - Cross Median/Centerline

This element is used when a vehicle completely crosses the median and enters the shoulder or travel lanes on the opposite side of a divided highway. It also includes crossing over the enter line of a two-way, undivided highway.

66 - Downhill Runaway

67 - Vehicle Went Airborne

Officer must indicate by narrative or diagram that the vehicle left the ground (excludes simple rollover) because vehicle drove off cliff, propelled into air after striking another vehicle or traversing a berm. Officer states, "launched, vaulted or went airborne." Driving off bridge and landing on road or vehicle below.

99 - Unknown

1982 to 2003

Variables = HARM_EV

Element = 01 - Overturn/Rollover

This element is used if a vehicle rotates 90 degrees or more, side-to-side or end-to-end, producing the first damage or injury. For motorcycles, laying the motorcycle down on its side is sufficient to code overturn if damage or injury is produced.

02 - Fire/Explosion

03 - Immersion

04 - Gas Inhalation

This element includes injury or death from carbon monoxide fumes leaking from a motor vehicle in transport.

05 - Fell from Vehicle (Other Than Cargo/Equipment Loss or Shift)

The element is used when falling or jumping (not suicide) from the vehicle is the first event causing damage or injury. For example, a passenger of a motor vehicle in transport leans against the car door, it opens, and the passenger falls out, and is injured by the fall.

06 - Injured in Vehicle (Other Than Cargo/Equipment Loss or Shift)

Use where an occupant is injured during an un-stabilized situation without a collision, Examples: a pickup truck stops short and its load crashes through passenger compartment, injuring or killing the driver, or a part of the engine comes loose and bounces back into its own vehicle.

07 - Other Non-Collision

As an example, driving off a cliff where damage is not the result of an overturn or collision with an object

- 08 Pedestrian
- 09 Pedalcycle
- 10 Railway Train
- 11 Animal

This element is used for collisions with animals (domesticated or wild) that are not themselves being used as transportation or to draw a wagon, cart or other transport device. See element 49 for ridden animals and animals drawing transport devices. See Driver Level-Related Factor. - 83 – Live Animal in Road to determine if it applies.

12 - Motor Vehicle in Transport on Same Roadway

Use this element when one motor vehicle collides with another motor vehicle on an undivided highway or the same side of a divided highway.

13 - Motor Vehicle in Transport on Other Roadway

This element differs from element 12 in that it applies to events where a vehicle leaves one roadway and enters a different roadway, having a collision with a motor vehicle in transport in a different roadway. Example: One vehicle travels across the median of a divided highway, enters oncoming traffic and is struck; or, when a vehicle traveling on an overpass, leaves the trafficway and strikes or is stuck by a vehicle traveling on a trafficway below.

Element 13 should not be used in an "at intersection crash" (where the First Harmful Event occurs in the intersection).

14 - Parked Motor Vehicle (Not in Transport)

This element refers to the collision of a motor vehicle in transport with a motor vehicle not in transport. Parked motor vehicles include vehicles parked outside the roadway and those parked in the roadway in lanes not designed for travel at the time of crash. (Do not include Vehicle/Driver Level information for the parked vehicle. Do include Person Level information if there were occupants in the vehicle.) Occupants of parked motor vehicles are coded "Non-Motorists."

1982 to 2003

15 - Other Type Non-Motorist

Wheelchair occupants, skateboarders, human-propelled sled riders, as an example.

16 - Thrown or Falling Object

This element is a non-collision event and, unless there is another collision during the crash, IMPACT POINTS for the vehicle involved must be coded "00" Examples: Falling tree/rock, dropping/throwing something off bridge, throwing a snowball. However, it does not have to come from above. Excludes Cataclysms

17 - Boulder

This element is a rock of sufficient mass that when struck by a motor vehicle moves very little and remains basically intact. It may be considered as a fixed object.

18 - Other Object (not fixed)

This element e.g., fallen tree, already laying in roadway; construction cones or barrels on road *(temporary)*.

See element 45- Working Construction, Maintenance or Utility Vehicles for transport devices used as equipment (i.e., cherry picker at work, paint striper at work, etc.).

19 - Building

20 - Impact Attenuator/Crash Cushion

This element is used if a device for controlling the absorption of energy is released during vehicle collision ("crash cushions"). Its most common application involves the protection of fixed roadside objects such as bridge piers, elevated gores at exit ramps, etc. Examples include barrels filled with water or sand, and plastic collapsible structures.

21 - Bridge Pier or Abutment

This element refers to support structures most likely to be struck by vehicles passing under bridges (see element 43-Other Fixed Object for vehicles striking the bottom of a bridge while traveling on a trafficway underneath it). If the vehicle first strikes a concrete barrier protecting a bridge pier or abutment, use element 25-Concrete Traffic Barrier.

Bridge Pier – a square or round column of stone, concrete, brick, steel, or wood for supporting a bridge between abutments

Bridge Abutment – wall supporting the ends of a bridge generally retaining or supporting the embankment under bridge ends and composed of stone, concrete, brick, or wood, (*Includes wing-walls.*)

22 - Bridge Parapet End

This element is used for components of the upper portion of bridges. The end of a low wall which runs along the outer most edge of the roadway or sidewalk on the bridge and usually composed of brick, stone, or concrete. The term "balustrade" is often used synonymously with "parapet."

23 - Bridge Rail

This element is for components of the upper portion of bridges. A wooden, brick, stone, concrete, or metal fence-like wall which runs along the outermost edge of the roadway or sidewalk on the bridge or a rail constructed along the top of a parapet.

- g) A Bridge does not need to support another roadway. It may be an overpass for a train or even for a viaduct (water conduit).
- h) See bridge components diagram for bridge elements 21, 22 and 23.
- i) Barriers as in elements 24, 25 and 26 refer to a physical structure such as a guardrail, a concrete safety barrier or a rock wall that has the primary function of preventing cross-median travel by deflecting and redirecting vehicles along the roadway on which they were traveling. Therefore, trees, curbing, rumble strips, and drain depressions are not barriers.

Element 50 (*Bridge Overhead Structure*) is used when striking the bottom of a bridge while traveling on a trafficway underneath it.

1982 to 2003

24 - Guardrail Face

This element represents a low barrier running along the edge of a road shoulder either on the right or the left and which has the primary longitudinal structure composed of metal (plates, cable, mesh, box beam, etc.).

A guardrail is differentiated from element 25-Concrete Traffic Barrier by the material making up the greatest part of the longitudinal portion of the structure. In the case of guardrails, this is metal whereas in concrete barriers this is concrete (including concrete rails).

Guardrails, which serve as bridge rails, should be coded 23 - Bridge Rail.

25 - Concrete Traffic Barrier

Refers to the longitudinal traffic barriers constructed of concrete and located on the outside of the road surface, in a median, or in gore areas. This includes all temporary concrete barriers regardless of location (i.e., temporary Jersey barrier on a bridge being used to control traffic during bridge repair/construction). Concrete walls (vertical side surfaces) do not apply here; see element 39-Wall. When a vehicle is traveling under a bridge and strikes a concrete barrier used to protect the bridge pier or abutment, use element 25.

26 - Other Traffic Barrier

This element is used for all other longitudinal barriers such as wood or rock and unknown barrier composition types.

27 - Highway/Traffic Sign Post

This element is used when the post supporting a traffic sign, or the sign itself, is hit by a motor vehicle in transport, includes mile markers. (See Element 46 for traffic signal supports.)

28 - Overhead Sign Support/Sign

This element is used when the sign supported is above the highway. The difference between elements 27 and 28 is the location of the sign (overhead or the side of the road).

29 - Luminary/Light Support

This element refers to supports for highway lighting systems, not including other private lighting systems (e.g., parking lot lights). Support does not include other fixed objects to which lighting is affixed (e.g., telephone poles).

30 - Utility Pole

Electrical, telephone, cable and other utility pole supports.

31 - Other Post, Other Pole, or Other Support

This element is used for posts other than highway signs (e.g., reflectors on poles along side of roadway, parking meters, flag poles, etc.). (For mailbox posts, use element 53 – Mail Box (since 2004).)

32 - Culvert

This element is any structure entirely under the roadway (*driveway or entranceway*) and less than 20 feet in span measured along the centerline of the roadway.

33 - Curb

This element is a concrete or asphalt structure up to 12 inches in height, which borders the roadway. It provides drainage control and pavement edge delineation. The face of the curb may be sloped or vertical. Be careful that the PAR provides some indication that damage has occurred when a vehicle strikes a curb.

34 - Ditch

35 - Embankment - Earth

36 - Embankment - Rock, Stone, or Concrete

1982 to 2003

37 - Embankment - Material Type Unknown

Element 35-37 (Embankments are raised structures to hold back water, to carry a roadway, or the result of excavation or washout (including erosion) that may be faced with earth (element 35) or rock (sometimes called a berm), stone or concrete (element 36). An embankment can usually be differentiated from a wall by its incline, whereas a wall is usually vertical. However, there are exceptions; such as a retaining wall which may be inclined or a vertical embankment caused by a natural event such as a washout.

In crashes involving a field approach or crossing, if in doubt about when to use elements 32, 34 (*Culvert/Ditch*) or elements 35-37 (*Embankment*) then use these criteria:

- p) Use element 32, 34 if the driver would not have been able to recover from the ditch even if there had been no field approach *(crossing)*.
- q) Use element 35, 36, 37 if the driver would have been able to recover from the ditch, but struck the field approach *(crossing)* prior to doing so.
- r) Use element 35, 36, 37 if it is not known whether the driver would have been able to recover from the ditch and a field approach *(crossing)* is involved.

38 - Fence

This element includes the fence posts. A fence can be made of wood, chain link, stone, etc. (not shrub hedges serving as containment for property).

39 - Wall

This element is a primarily vertical (\pm 15 degrees from vertical) structure composed of concrete, metal, timber, or stone which is not part of a building or a fence but typically is used for retaining earth, abating noise, and separating areas but not for containment as in the primary function of a fence, also not included as walls are wing-walls, which are attached to ends of bridge abutments and extend back at an angle from the roadway. Wing-walls should be coded as element 21.

40 - Fire Hydrant

41 - Shrubbery

42 - Tree (Standing Tree Only)

This element is used when a vehicle strikes a standing tree. If a vehicle strikes a tree lying in the roadway, use element 18 – Other Object (Not Fixed). If a tree falls on a vehicle as it is passing by, use element 16 – Thrown or Falling Object.

43 - Other Fixed Object

This is used when the object is fixed *(considered a permanent structure)* and is not described by any of the other fixed object elements, includes utility wires and guy wires attached to utility poles.

44 - Pavement Surface Irregularity (1993 only)

Potholes, grooves, and grates, are examples.

45 - Transport Device Used as Equipment (1993 – 03 only)

This element includes a cherry picker at work, a paint striper vehicle striping road, tractor mowing grass on trafficway, snow plow plowing snow, etc.

45 - Working Construction, Maintenance or Utility Vehicles (since 2004)

This element is used when the motor vehicle in transport strikes a construction, maintenance or utility vehicle, which is working and not "in transport." Examples: cherry picker working on the telephone lines, a paint striper vehicle painting lines on the road, a tractor mowing grass on trafficway, a county/state snow plow plowing snow, a highway dump truck dumping asphalt for a new travel lane, etc.

Note: Before 2004, this element was called "Transport Device Used as Equipment." It included other working activities in addition to construction, maintenance and utility work on trafficways. From 2004 forward, element 45 excludes working activities other than highway construction, maintenance or utility vehicles (e.g., garage truck picking up trash, mail/delivery trucks while making deliveries, personal vehicles plowing snow, police vehicles at a construction work site, etc.).

1982 to 2003

Use Related Factors Vehicle Level element 42-Other Working Vehicle (Not Construction, Maintenance, Utility, Police, Fire, or EMS Vehicle) to identify these vehicles.

If a police, fire, or emergency medical vehicle is struck on the roadway while at the scene of an crash, at a traffic stop, as traffic control, or at a construction/maintenance site the question becomes, "Has its function changed from being a motor vehicle in transport to a working vehicle?" The answer is "No." These situations are treated as motor vehicles in transport striking another motor vehicle in transport (elements 12 or 13 are used.) Use Related Factors – Vehicle Level element 41 – Police, Fire, or EMS Vehicle Working at the Scene of an Emergency or Performing Other Traffic Control Activities to identify that this vehicle was stuck while performing these work activities.

Taxis/limousines and commercial buses, etc, are always considered to be "in transport" because their primary work function is to transport persons from one place to another. (See elements 12, 13, or 14).

46 - Traffic Signal Support/Signal

47 - Vehicle Occupant Struck or Run Over by Own Vehicle (since 1997)

Use this element when an occupant falls or comes out of a vehicle and is struck or run over by that vehicle. This does not apply to occupants ejected during overturns.

48 - Collision With Snow Bank (since 1997)

Used when snow fall and/or road plowing creates essentially fixed barriers of snow/ice which are not snow-covered earth or rock embankments.

49 - Ridden Animal or Animal-Drawn Conveyance (since 1998)

This element is used for collisions with animals being used as transportation. This includes ridden animals and animals (or teams of animals) drawing a transport device (e.g., a horse drawing a sleigh, a team of horses drawing a stage coach, etc.).

50 - Bridge Overhead Structure

This element is used when a vehicle strikes the bottom of a bridge while traveling on a trafficway underneath the bridge.

51 - Jackknife (causing injury or damage) (since 2004)

This element applies to a condition that occurs to an articulated vehicle (any vehicle with one or more trailing units connected by a hitch, e.g., truck tractor or single-unit truck with one or more trailers, an articulated bus, a car pulling a boat on a trailer, etc.) while in motion. The condition reflects a loss of control of the vehicle by the driver in which the trailer yaws from its normal straight-line path behind the power unit.

52 - Guardrail End (since 2004)

This element is coded if a vehicle strikes the end of a guardrail. Guardrails can have a separate flat or rounded piece of metal attached to the end of an expanse of guardrail face.

53 - Mail Box (since 2004)

54 - Motor Vehicle Struck by Falling/Shifting Cargo or Anything Set in Motion by Another Motor Vehicle In Transport (since 2004)

60 - Cargo/Equipment Loss or Shift (causing injury or damage, since 2004)

This element should not be used for the vehicle setting the object in motion in a collision crash. Element "60" is only used as a first harmful event for non-collision crashes.

99 - Unknown

This is used when it is not known what the First Harmful Event was. For example, if a series of harmful events occurred, and it's unclear which one was first.

If either first harmful event, HARM_EV, or most harmful event, M_HARM, is used, it is often a good idea to construct a two-way table of harmful events by State and check for consistency. For example, in the 1989 FARS data in the cases where a vehicle fire was identified, that is FIRE_EXP =1, Virginia coded M_HARM as 02 Fire/Explosion for all cases.

In the same year for the crashes where a vehicle fire was identified, that is FIRE_EXP =1, Connecticut, Delaware, Idaho, Kansas, Mississippi, New Hampshire, Oklahoma, Rhode Island, South Dakota, and Wyoming never coded M_HARM as 02 Fire/Explosion. That is, different states code harmful events differently.

1975 to 1981

Variable = HARM_EV

Element = 01 - Overturn

02 - Fire/Explosion

03 - Immersion

04 - Gas Inhalation

05 - Fell from Vehicle

06 - Injured in Vehicle

07 - Other Non-Collision

08 - Pedestrian

09 - Pedalcycle

10 - Railway Train

11 - Animal

12 - Motor Vehicle in Transport

13 - Motor Vehicle in Transport in Other Roadway

14 - Parked Motor Vehicle

15 - Other Type Non-Motorist

16 - Other Object

17 - Bridge or Overpass (1975 - 78 only)

18 - Building

19 - Culvert

20 - Curb or Wall

21 - Divider

22 - Embankment

23 - Fence

24 - Guard Rail

25 - Light Support

26 - Sign Post

27 - Tree/Shrubbery

28 - Utility Pole

29 - Other Pole/Support

30 - Impact Attenuator

31 - Other Fixed Object

32 - Bridge or Overpass [Passing Under] (1979 – 81 only)

33 - Bridge or Overpass [Passing Over] (1979 – 81 only)

99 - Unknown

Impact

This is repeated in the Vehicle file.

1994 and later

Variables = IMPACT1 Initial (or first) impact point IMPACT2 Principal impact point

Element = Blanks

00 - Non-Collision

01 – 12 - Clock Points (See coding manual)

13 - Top

14 - Undercarriage

- This Vehicle Set Something in Motion Causing Injury or Damage (Not a Clock Point, since 2004)

A vehicle that **propels part of its load or** has set something in motion striking another vehicle, person, or property and causing injury or damage may not have a normal impact point: **only the load has made contact with the person or other property**. However, a **value** must be coded. **Use Impact Point element 18 for these set-in-motion conditions.**

99 - Unknown

Note: The striking vehicle, not the vehicle struck, determines the underride/override condition. After the crash, in the case of an override or underride one vehicle is over the other. If the striking vehicle is over the other, then the crash is an override. If the striking vehicle is under the other, the crash is an underride. See Vehicle Role variable = IMPACTS.

See the note on the page about using and interpreting the variable UNDERIDE.

1975 to 1993

Variables = IMPACT1 Initial (or first) impact point IMPACT2 Principal impact point

Element = 00 - Non-Collision

01-12 - Clock points (See coding manual)

13 - Top

14 - Undercarriage

15 - Underride (1980 – 93 only)

16 - Override (1982 – 93 only)

99 - Unknown

Injury Severity

1975 and later

Variable = INJ_SEV

Element = Blank

- 0 No Injury (O)
- 1 Possible Injury (C)
- 2 Nonincapaciting Evident Injury (B)
- 3 Incapaciting Injury (A)
- 4 Fatal Injury (K)
- 5 Injured, Severity Unknown (since 1978)
- 6 Died Prior to Crash

This code refers to non-motor vehicle fatalities that are involved in a crash resulting in a motor vehicle fatality. Examples include heart attack victims, homicide victims, and suicides.

9 - Unknown

Data from 1979 and earlier have been modified to conform to the structure above. It is important to realize that some States some time do not collect data on persons who were in a crash but were not injured. If the analysis being performed depends on non-injured occupants -- for example some paired comparisons -- check the data at the State level.

Location (Non-Motorist)

1982 and later

Variable = LOCATION

Element = Blank

- 00 Not Applicable Vehicle Occupant (Includes Railway Train Occupants since 2006)
- 01 Intersection In Crosswalk
- 02 Intersection On Roadway, Not in Crosswalk
- 03 Intersection On Roadway, Crosswalk not Available
- 04 Intersection On Roadway, Crosswalk Availability Unknown
- 05 Intersection Not on Roadway
- 09 Intersection Unknown
- 10 Non-Intersection In Crosswalk
- 11 Non-Intersection On Roadway, Not in Crosswalk
- 12 Non-Intersection On Roadway, Crosswalk not Available
- 13 Non-Intersection On Roadway, Crosswalk Availability Unknown
- 14 Non-Intersection In Parking Lane
- 15 Non-Intersection On Road Shoulder
- 16 Non-Intersection Bike Path
- 17 Non-Intersection Outside Trafficway
- 18 Non-Intersection Other, Not a Roadway
- 19 Non-Intersection Unknown
- 99 Unknown

1975 to 1981

Variable = LOCATION

- Element = 00 Not Applicable Vehicle Occupant
 - 01 Intersection In Crosswalk
 - 02 Intersection Sidewalk, Median, Island, Shoulder, Other
 - 03 Intersection On Roadway
 - 04 Intersection Unknown
 - 05 Non-Intersection In Crosswalk
 - 06 Non-Intersection Sidewalk, Median, Island, Shoulder, Other
 - 07 Non-Intersection Bike Path
 - 08 Non-Intersection On Road Shoulder
 - 09 Non-Intersection Outside Trafficway
 - 10 Non-Intersection On Roadway
 - 11 Non-Intersection In Parking Lane (since 1980)
 - 12 Non-Intersection Unknown
 - 99 Unknown

Manner of Collision

This is repeated in the Accident file and Vehicle file.

See the note at the end of this section, on the change in the interpretation of Manner of Collision from 2001 to 2002

2002 and later

Variable = MAN_COLL

Element = Blanks

00 - Not Collision with Motor Vehicle (in Transport 2002 – 04 only)

Starting in 2005 crashes with any vehicle in transport or parked are coded 00.

01 - Front-to-Rear (Includes Rear-End)

A rear-end collision is one in which the front end of one vehicle collides with the back of another vehicle, while the two vehicles are traveling in the same direction. Use element 01 for all rear-end crashes and all crashes in which the front of one vehicle comes in contract with the rear of another in the First Harmful Event, regardless of the original direction of travel.

With these crashes a portion of the front bumper, grill, or headlights of one vehicle (*Clockpoint 12*) made contact with a portion of the rear bumper, taillights, or rear of the other vehicle (*Clockpoint 06*) in the First Harmful Event."

02 - Front-to-Front (Includes Head-On)

A "head-on" collision is one in which the front end of one vehicle collides with the front end of another vehicle, while the two vehicles are traveling in toward each other.

This element 02 is used for all head-on crashes and all crashes in which the fronts of both vehicles make contact as the First Harmful Event, regardless of the original direction of travel. Since 2002 direction of force is no longer used in determining head-on collisions.

03 - Angle - Front-to-Side, Same Direction

Used for angle crashes where the front of one vehicle makes contact with any point along the side of another in the First Harmful Event and the orientation of the vehicles at impact is in the same direction. This does not include right angles or broadside crashes (See element 05).

04 - Angle - Front-to-Side, Opposite Direction

This element is used for angle crashes where the front of one vehicle makes contact with any point along the side of another in the First Harmful Event and the orientation of the vehicles at impact is in the opposing directions. This does not include right angles or broadside crashes (See element 05).

05 - Angle - Front-to-Side, Right Angle (Includes Broadside)

Used for "broadside" or "T-bone" crashes in which front-to-side contact is made, and the vehicles are at a right-angle position. The front of one vehicle can make contact anywhere along the side of the other, not just Clockpoints 03 or 09.

06 - Angle - Front-to-Side/Angle-Direction Not Specified

Used when the police indicate that it is an "angle" crash without providing enough detail in the narrative and diagram to determine the orientation of the vehicles in the First Harmful Events.

07 - Sideswipe - Same Direction

<u>See the note at the end of this section, on the change in the interpretation of</u> *Manner of Collision from 2001 to 2002*

2002 and later

08 - Sideswipe - Opposite Direction

Sideswipe, elements 07 or 08 is used if the following are true for both vehicles involved in the First Harmful Event.

- 9 The initial engagement does not overlap the corner of either vehicle by more than four inches, so there is no significant involvement of the front or rear surface areas.
- 10 There is no pocketing of the impact in the suspension areas. The impact then swipes along the surface of the vehicle parallel to the direction of travel.
- 11 There is low retardation of the force along the surface of the vehicle.
- 12 End-swipes are coded as element 11 Other.

09 - Rear-to-Side

This element is used for crashes where the rear of a vehicle, and not the front, makes contact with the side of another. This happens when a vehicle backs up into the side of another vehicle.

10 - Rear-to-Rear

11 - Other (End-Swipes and Others)

This element is used for collisions where one vehicle's end swipes another vehicle instead of their sides swiping. Also, this element is used for any collision between two motor vehicles where the collision is not described by elements 01-10. An example is when one vehicle is airborne and makes contact with its front to the other vehicle's hood or top.

99 - Unknown

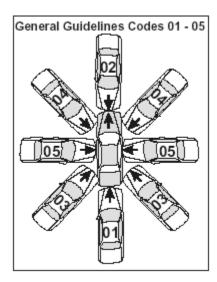
<u>See the note at the end of this section on the change in the interpretation of Manner of Collision from 2001 to 2002</u>

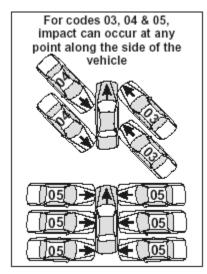
2002 and later

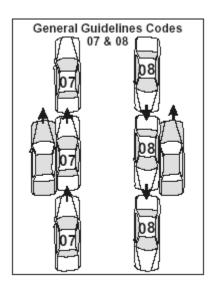
Notes:

Refers only to crashes in which the FIRST HARMFUL EVENT is a collision between two motor vehicles in transport (codes 12 and 13).

Use the Diagrams below to help determine Manner of Collision codes 01-05, 07-08







Since 2002, this element has been based on the impact location (front, side or rear) and vehicle orientation (facing in the same or opposite directions) of the contact vehicles in the First Harmful Event. The use of "direction of force" will no longer be used in determining this element. Prior to 2002, the "direction of force" immediately preceding the collision was allowed to be considered, especially in head-on collisions. (Continued on Next Page)

<u>See the note at the end of this section on the change in the interpretation of Manner of Collision from 2001 to 2002</u>

1978 to 2001

Variable = MAN COLL

Element = 0 - Not Collision With Motor Vehicle in Transport

- 1 Rear-End
- 2 Head-On
- 3 Rear-to-Rear
- 4 Angle
- 5 Sideswipe, Same Direction
- 6 Sideswipe, Opposite Direction
- 9 Unknown

1975 to 1977

Variable = MAN_COLL

Element = 0 - Not Collision With Motor Vehicle in Transport

- 1 Rear-End
- 2 Head-On
- 3 Rear-to-Rear
- 4 Angle
- 7 Sideswipe (May either be same or opposite direction)
- 9 Unknown

Note: In the original files, from 1975 to 1977 sideswipe was coded as 5 but has since been changed to 7. These years are not consistent with the documentation of the time. (Continued on Next Page)

<u>See the note below on the change in the interpretation of Manner of Collision</u> <u>from 2001 to 2002</u>

Note: From 1975 to 2001, the manner of collision is totally dependent on the directions of travel of the vehicles involved. The directions of travel of the vehicles is often misunderstood. The direction of a vehicle is determined by the **pre-crash condition** direction of travel, just before the vehicle goes out of control. Example (1): Assume two vehicles are heading toward each other on the same roadway, one going north and the other going south. If the southbound vehicle skids on a patch of ice and turns 180^o and immediately is struck in the rear by the vehicle going north, then the manner of collision is

"Head-On" not "Rear-End." Example (2): Had the vehicle going north sideswiped the southbound vehicle, which after the ice skid was pointed north, the manner of collision would be "Sideswipe **Opposite** Direction," even though both vehicles are pointed north at the time of the sideswipe. **The pre-crash condition directions of travel, for both vehicles, determine the outcome.** These examples involve a rotation of a vehicle just before the crash and can account for 20 to 30 percent of the coded cases. See "Impact" in the vehicle section of this guide.

Starting in 2002 and later, the manner of collision is dependent on the geometry of the points of impact. That is, Example (1) above is now coded 01, Front-to-Rear (includes **Rear-End**) and Example (2), is now coded 07, Sideswipe, **Same** Direction. This is a major change in the MAN_COLL variable. Care must be taken when using this variable over a time period that spans 2001 to 2002.

Classification (MAN, COLL)	Data Year and Code			
Classification (MAN_COLL)	1975-1977	1978-2001	2002 and later	
Not Collision with Motor Vehicle in Transport	0	0	00	
Rear-End	1	1	01	
Head-On	2	2	02	
Angle	4	4	03-06	
Sideswipe	7	5, 6	07-08	
Other	3	3	09-11	
Unknown	9	9	99	

Model Year

This is repeated in the Vehicle file.

1998 and later

Variable = MOD_YEAR

Element = 0000 - 9998 (A 4 Digit Field)

9999 - Unknown

A vehicle manufactured as a 1985 model is coded as 1985.

1975 to 1997

Variable = MOD_YEAR

Element = 00 - 98

99 - Unknown

A vehicle manufactured as a 1985 model is coded as 85.

Motorcycle Data

This is repeated in the Vehicle file.

1975 and later

Variable = MCYCL_DS - This variable is repeated in the Person file.

Element = Motorcycle Displacement - This is the piston bore measured in cubic centimeters. This is a numeric value (example, Honda 160 cc engine). This field is 4 positions long.

1975 to 1981

Variable = MCYCL_TY

Element = Motorcycle Type (*or Bike Type*). This is the VINA Body Type (*example, Dirt Bike*). This information is in the VINA documentation.

Non-Motorist/Non-Occupant Striking Vehicle Number

This element applies only to non-motorists/non-occupants and reflects the vehicle that made contact with the non-motorist/non-occupant being coded.

The number must match the vehicle number of the striking vehicle. This number is similar to VEH_NO, except that the non-motorist/non-occupant was struck by the vehicle, rather than being within the vehicle.

2009 and later

```
Variable = N_MOT_NO

Element = 000 - Not Applicable - Vehicle Occupant
001 - 998 - (Assigned Vehicle Number)
999 - Unknown
```

1982 to 2008

```
Variable = N_MOT_NO

Element = 00 - Not Applicable - Vehicle Occupant
01 - 98 - (Assigned Vehicle Number)
99 - Unknown
```

Person Number

Each occupant of the vehicle is numbered and each non-occupant is numbered, in the case of a non-occupant the vehicle number is zero. The numbers for occupants are consecutive, for each vehicle, beginning with 001. Numbers are never skipped. Drivers do not have to be coded 001. Non-Occupants are identified by vehicle number 0 and are numbered consecutively starting with 01 for each non-motorist. To get drivers see variable PER_TYP, under Person Type.

2009 and later

Variable = PER_NO

Element = 001 - 999

1975 to 2008

Variable = PER_NO

Element = 01 - 99

PER_NO can be used in merges, e.g., when merging the FARS person file with the multiple cause of death file.

Person Type

1994 and later

Variable = PER_TYP

Element = 01 - Driver

- 02 Passenger of a Motor Vehicle in Transport
- 03 Occupant of a Motor Vehicle Not in Transport
- 04 Occupant of a Non-Motor Vehicle Transport Device
- 05 Pedestrian
- 06 Bicyclist
- 07 Other Cyclist
- 08 Persons on Personal Conveyances (since 2007)
- 08 Other Pedestrian (includes Persons on Personal Conveyances, 1994 06)
- 09 Unknown Occupant Type in a Motor Vehicle in Transport
- 10 Persons In/On Buildings (since 2007)
- 19 Unknown Type of Non-Motorist
- 99 Unknown

1982 to 1993

Variable = PER TYP

- Element = 1 Driver of a Motor Vehicle in Transport
 - 2 Passenger of a Motor Vehicle in Transport
 - 3 Occupant of a Motor Vehicle Not in Transport
 - 4 Occupant of a Non-Motor Vehicle Transport Device e.g., horse and buggy
 - 5 Non-Occupant Pedestrian
 - 6 Non-Occupant Bicyclist
 - 7 Non-Occupant Other Cyclist
 - 8 Non-Occupant Other or Unknown
 - 9 Unknown Occupant Type in a Motor Vehicle in Transport

1975 to 1981

Variable = PER TYP

Element = 1 - Driver

- 2 Passenger
- 3 Non-Motorist: Pedestrian
- 4 Non-Motorist: Pedalcylist
- 5 Non-Motorist: Occupant of Non-Traffic-Unit Vehicle
- 8 Non-Motorist: Other or Unknown
- 9 Occupant: Unknown Type

Person Type (Continued)

Note: The early data has been modified to fit this format. For example, from 1975 to 1977 there was a value for fatal crashes involving a non-motorist in an animal drawn vehicle. This data has been reclassified into one of the values above.

NHTSA'S Person Type							
Classification (PER_TYP)	Data Year and Element						
	1975-1981	1982-1993	1994 to 2006	2007 and later			
Motorists (Occupants)							
Driver	1	1	01	01			
Passenger	2, 9	2, 9	02, 09	02, 09			
Non-Motorists (Non-Occupants)							
Pedestrian	3	5	05	05			
Pedalcyclist	4	6,7	06, 07	06, 07			
Other non-occupant	5	3, 4	03, 04, 08	03, 04, 08, 10			
Other/Unknown non-occupant	8	8	-	-			
Unknown non-occupant type	-	-	19	19			
Unknown							
Unknown	-	-	99	99			

Race/Hispanic Origin

2001 and later

Variable = HISPANIC

[This variable is only coded for fatalities]

Element = Blanks

00 - Not a Fatality (Not Applicable)

01 - Mexican

02 - Puerto Rican

03 - Cuban

04 - Central or South American

05 - European Spanish

06 - Hispanic - Origin Not Specified or Other Origin

07 - Non-Hispanic

99 - Unknown

2001 and later

Variable = RACE

[This variable is only coded for fatalities]

Element = Blanks

00 - Not a Fatality (Not Applicable)

01 - White

02 - Black

03 - American Indian (includes Aleuts and Eskimos)

04 - Chinese

05 - Japanese

06 - Hawaiian (includes part-Hawaiian)

07 - Filipino

18 - Asian Indian

19 - Other Indian (includes South and Central America)

28 - Korean

38 - Samoan

48 - Vietnamese

58 - Guamanian

68 - Other Asian or Pacific Islander

78 - Asian or Pacific Islander, No Specific (Individual) Race

97 - Multiple Races (individual races not specified; ex., "mixed")

98 - All Other Races

99 - Unknown

Race/Hispanic Origin (Continued)

1999 to 2000

Variable = HISPANIC

[This variable is only coded for fatalities]

Element = 00 - Not a Fatality, Not Applicable

01 - Mexican

02 - Puerto Rican

03 - Cuban

04 - Central or South American

05 - Other or Unknown Hispanic (1999)

05 - European Spanish (2000)

06 - Hispanic - Not Specified (1999)

06 - Other Hispanic Origin (2000)

07 - Non-Hispanic

99 - Unknown

1999 to 2000

Variable = RACE

[This variable is only coded for fatalities]

Element = 00 - Not a Fatality, Not Applicable

01 - White

02 - Black

03 - American Indian (includes Aleuts and Eskimos)

04 - Chinese

05 - Japanese

06 - Hawaiian (includes part-Hawaiian)

07 - Filipino

18 - Asian Indian

19 - Other Indian (includes South and Central America, 2000)

28 - Korean

38 - Samoan

48 - Vietnamese

58 - Guamanian

68 - Other Asian or Pacific Islander in Areas Reporting 18-58

78 - Combined Other Asian or Pacific Islander, includes elements 18-68 for areas that do not report them separately

97 - Multiple Races (individual races not specified; ex., "mixed", 2000 only)

98 - All Other Races

99 - Unknown

Related Factors - Person Level

Note: There are also vehicle-level-related factors in the Vehicle File, VEH_CF1 and VEH_CF2 and driver-related-factors, also in the Vehicle File, namely DR_CF1, DR_CF2, DR_CF3 and (DR_CF4 since 1997). There are also crash-related-factors CF1, CF2, and CF3 in the Accident File.

Note the FARS coder may have used any of the three variables to code a related factor. One must test all three variables to insure that the selected related factor is included.

Person-related-factors for all drivers are coded 00. Person-related-factors for non-drivers can have non-zero values as listed below.

1982 and later

except as noted

Variables = P_CF1 or P_CF2 or P_CF3

Element =

00 - Not Applicable - Driver/None

01 - Not Visible

Hidden by curve of road, vegetation, darkness, and glare, Dressed in dark clothing

02 - Darting, Running or Stumbling (since 1995) into Roadway

Condition denotes "entering from off roadway."

Walking included. Bicyclist can be used.

03 - Improper Crossing or Roadway or Intersection

The intention is to cross roadway and crossing improperly, Includes jaywalking

04 - Walking/Riding with or Against Traffic, Playing, Working, Sitting, Lying, Standing etc. in Roadway

Condition denotes "in the roadway"

Does not include "riding a bike in roadway, Does not include construction or maintenance personnel

05 - Interfering with Driver

Obstructing driver's view

Striking driver with body or object

Rambunctious individuals who make driver inattentive, even without touching driver or controls Motorcycle passenger (*or other cyclist*) shifting weight or affecting driver control

06 - III, Passed Out (since 1995)/Blackout

Diabetic reactions, seizure, heart attack, high/low blood pressure, fainting

07 - Emotional (e.g., Depression, Angry, Disputed)

Fighting, disagreements, depressed, and emotionally upset.

08 - Mentally Challenged (since 1995)

Mental illness/retardation may be included.

09 - Construction/Maintenance/Utility Worker (since 1995) Highway department, contractor, utility company personnel, etc

10 - Inattentive

Reading, talking, eating

11 - Walking With Cane or Crutches

Can only be used to describe pedestrian or occupant of non-motor vehicle transport device

12 - Restricted to Wheelchair

This is primarily non-motorized wheelchair occupants outside of vehicle.

Only for occupants of non-motorized vehicle transport devices

1982 and later

except as noted

13 - Paraplegic (1982 – 94 only)

13 - Motorized Wheelchair Rider (since 1998)

Pedestrian riding in a motorized wheelchair

14 - Impaired Due to Previous Injury

Includes only person injured from previous crash at this scene

See element 11 on Driver Level and element 17 on Related Factors-Person Level.

Element 19 on Crash Level is used with this element.

15 - Deaf (1982 – 94)

15 - Under the Influence of Alcohol, Drugs, or Medication (since 2008)

16 - Blind

Legally blind.

17 - Other Physical Impairment

Individuals missing a limb, an eye, or with hearing impairment/deaf

Also includes individuals with injuries resulting from previous incident, not a previous crash (at this scene) which is then coded under 14.

Paraplegic

18 - Mother of Dead Fetus

Fetus dies in or as a result of this crash.

19 - Pedestrian

This pedestrian is jogging.

NON-MOTOR-VEHICLE-OPERATOR-RELATED FACTORS:

- 20 Leaving Vehicle Unattended in Roadway (1982 94)
- 20 Running off Road (2000 and 2001 only)
- 21 Overloading or Improper Loading of Vehicle with Passengers or Cargo

Overloading bicycle, passenger, or handlebars

- 22 Towing or Pushing Vehicle Improperly (before 2003)
- 23 Failing to [Dim Lights or, since 1995] Have Lights on When Required

Vehicle being used as equipment or bicyclist fails to have lights on when required.

24 - Operating Without Required Equipment

Bicyclists operating without required equipment; helmets, reflectors, lights, or equipment is defective.

25 - Creating Unlawful Noise or Using Equipment Prohibited by Law

26 - Following Improperly

Bicyclist following too closely or attempting to grab on to vehicle, Also applies to skateboard riders, rollerbladers, etc.

27 - Improper or Erratic Lane Changing

Bicyclists, rollerbladers, skateboard riders, etc., weaving in and out of traffic.

28 - Failure to Keep in Proper Lane or Running off Road (1982 – 99)

28 - Failure to Keep in Proper Lane (2000 and later)

Bicyclist fails to keep in bicycle lane.

Non-Motorist or a vehicle that is acting as equipment fails to stay in proper lane. Going straight in a turn lane

1982 and later

except as noted

NON-MOTOR-VEHICLE-OPERATOR-RELATED FACTORS:

29 - Illegal Driving on Road Shoulder, in Ditch, on Sidewalk, on Median

Non-Motorists driving off pavement or roadway, physically driving on shoulder, etc

30 - Making Improper Entry to or Exit from Trafficway

Non-Motorist entering highway from adjacent pasture, field.

Non-Motorist entering highway on exit ramp, or exiting on entrance ramp, going the wrong way **Note:** not to be confused with element50-Driving on Wrong Side of Road.

32 - Opening Vehicle Closure into Moving Traffic or While Vehicle is in Motion (since 2001)

Opening trunk while vehicle is moving

Opening door into moving traffic

33 - Passing where Prohibited by Posted Signs, Pavement Markings, Hill or Curve, or School Bus Displaying Warning not to Pass Line

Passing stopped school bus.

Crossing over solid line to pass

Passing uphill, mainly violations as designated by traffic controls

34 - Passing on Wrong Side

35 - Passing with Insufficient Distance or Inadequate Visibility or Failing to Yield to Overtaking Vehicle

Mainly passing violations based on faulty judgment.

36 - Operating the Vehicle in Other Erratic, Reckless, Careless or Negligent Manner (or Operating at Erratic or Suddenly Changing Speeds, since 1995)

Acceleration followed by sudden braking.

37 - Traveling on Prohibited Trafficway (since 1995)

Pedestrians and non-motorists on areas prohibited by law, such as interstates

38 - Failure to Yield Right of Way

Primarily intersection-related

Care should be used to distinguish yield violations from lane violations.

39 - Failure to Obey Actual Traffic Signs, Traffic Control Devices or Traffic Officers; Failure to Obey Safety Zone Traffic Laws

Oftentimes incorrectly coded in conjunction with 38-Failure to Yield. Care must be used to distinguish from 38. When non-motorist does not stop when required by traffic control, code in 39

When non-motorist stops, but fails to yield, code as '38' (4-way stops)

Violating yield sign, code as 38 and 39.

Non-motorist passing around railroad gates

40 - Passing Through or Around Barrier Positioned to Prohibit or Channel Traffic

Denotes demarcated area

41 - Failure to Observe Warnings or Instructions on Vehicles Displaying Them

Failure to follow construction instructions (i.e., arrows directing traffic mounted on vehicle), instructions on emergency vehicles (ambulances, fire trucks, police cars).

Failure to observe right – turn warning on trucks, buses.

Failure to heed hazard lights on disabled vehicle, school bus arm

1982 and later

except as noted

NON-MOTOR-VEHICLE-OPERATOR-RELATED FACTORS:

42 - Failure to Signal Intentions

Failure to signal either by vehicle turn signal or by hand

43 - Giving Wrong Signal

44 - Driving Too Fast for Conditions or in Excess of Posted Maximum

Conditions denote: weather, sharp curves, bridges, tunnels, school zone, traffic, person or road. Speed greater than reasonable or prudent

45 - Driving Less Than Posted Maximum

Driving too slowly, so as to impede traffic

46 - Operating at Erratic or Suddenly Changing Speeds

47 - Making Right Turn From Left-Turn Lane, Left Turn From Right-Turn Lane

To distinguish from 27-Improper Lane Change; police officer must have knowledge of driver's intention.

48 - Making Other Improper Turn

To distinguish from 39-Failure to Obey Traffic Controls, element 48 implies judgment-oriented actions, not those explicitly stated by the law (too wide at right or left turn, unsafe U-turns).

49 - Driving Wrong Way on One-Way Trafficway

To distinguish from 50-Driving on Wrong Side of Road, On a divided highway, although each side is "one-way," driving against traffic should be coded as 50 not 49.

50 - Driving on Wrong Side of Road (intentional or unintentional, since 1995)

To distinguish from 28-Failure to Keep in Proper Lane; when a vehicle loses control, crosses a divided highway, it is coded as 28 not 50.

51 - Operator Inexperience

Non-Motorist unfamiliar with vehicle

52 - Unfamiliar with Roadway

Non-Motorist unfamiliar with roadway, based on the judgment of the police officer

53 - Stopping in Roadway (vehicle not abandoned)

53 signifies vehicles both in the process of stopping and already stopped. This code usually implies unusual condition and excludes stopping in traffic or stopping for a traffic control device.

54 - Underriding a Parked Truck

55 - Getting off/out of or on/Into Moving Transport Vehicle

Only describes passenger of a transport vehicle, occupant of a non-motor vehicle transport device, pedestrian, and "Other Pedestrian."

56 - Getting off/out of or on/Into Non-Moving Transport Vehicle (1982 – 01 only)

56 - Non-Driver Flees Scene (since 2005)

57 - Improper Tire Pressure (since 1995)

Signifies that improper tire pressure is not a defect, but rather the irresponsibility of non-motorist

58 - Locked Wheel (since 1995)

Occurs when braking too suddenly as noted by police officer

59 - Overcorrecting (since 1995)

Based on the judgment of the police officer, with knowledge of non-motorist' intention Over steering

1982 and later

except as noted

VISION OBSCURED BY

- 60 Rain, Snow, Fog, Smoke, Sand, Dust
- 61 Reflected Glare, Bright Sunlight, Headlights
- 62 Curve, Hill, or Other Design Features (including traffic signs, embankment)
- 63 Building, Billboard, [other structure, since 1995]
- 64 Trees, Crops, Vegetation
- 65 Motor Vehicle (including load)

Vision obscured by: Car stopped on roadway.

Tractor-trailer moving on road and School bus stopped, loading or unloading children.

66 - Parked Vehicle

Vision obscured by: Vehicle stopped on shoulder, in parking lane.

- 67 Splash or Spray or Passing Vehicle
- 68 Inadequate Lighting System
- 69 Obstructing Angles on Vehicle

Vision obscured by: Obstructing angles on the driver's vehicle

Not to be confused with visual obstructions from other vehicles. (See elements 65 and 66.)

70 - Mirrors

Vision obscured by: Rear view, Side mirrors, and Others

71 - Mirrors - Other

72 - Other Visual Obstruction

Example, trailer (only) left parked.

AVOIDING, SWERVING, OR SLIDING DUE TO

- 73 Severe Crosswind
- 74 Wind From Passing Truck
- 75 Slippery or Loose Surface

Refers to actual condition of roadway surface, i.e., loose gravel roadway

Slippery or old worn blacktop, Newly paved surface

76 - Tire Blow-Out or Flat

77 - Debris or Objects in Road

Nails, glass, trash cans, tire retread, trash, dead animals, pile of sand, etc.

- 78 Ruts, Holes, Bumps in Road
- 79 Live Animals in Road
- 80 Vehicle in Road

Includes both contact and non-contact vehicles that remain at the scene

81 - Phantom Vehicle

Non-contact vehicle that leaves the scene as described by the police officer

82 - Pedestrian, Pedalcyclist, or Other Non-Motorist

83 - Ice, Snow, Slush, Water, (sand, dirt, oil, wet leaves, since 1995) on Road

This is for the substances on roadway that causes roadway to be slick, which may interfere with traction. These are not part of the roadway design (see element "75").

1982 and later

except as noted

OTHER NON-MOTORIST FACTORS

84 - Jay Walk (1982 – 94)

85 - Jog (1982 – 94 only)

86 - Emergency Services Personnel (since 2007)

87 - Police or Law Enforcement Officer (since 2002)

Federal, State or local law enforcement officer working at the time of the crash includes: Military and Park Police, Border Patrol and all other sworn law enforcement officers

88 - Seat Back Not in Normal Upright Position, Seat Back Reclined (since 2002)

90 - Non-Motorist Pushing a Vehicle

Not part of "Avoiding, Swerving or Sliding" section.

99 - Portable Electronic Devices (since 2008)

99 - Unknown

1975 to 1981

Note Values 02 to 06 correspond to 01 to 05 for the 1982 and later data. Values of 20 and higher correspond directly the same values for 1982 and later.

Variables = P CF1 or P CF2 or P CF3

Element = 00 - Not Applicable - Driver/None - All Other Persons

01 - Physical Impairments

02 - Not Visible

03 - Darting or Running into Road

04 - Improper Crossing of Roadway or Intersection

 05 - Walking/Riding With or Against Traffic, Playing, Working, Sitting, Lying, Standing, etc., in Roadway

06 - Interfering with Driver (since 1976)

NON-MOTOR-VEHICLE-OPERATOR-RELATED FACTORS:

- 20 Leaving Vehicle Unattended in Roadway
- 21 Overloading or Improper Loading of Vehicle with Passengers or Cargo
- 22 Towing or Pushing Vehicle Improperly
- 23 Failing to Have Lights on When Required
- 24 Operating Without Required Equipment
- 25 Creating Unlawful Noise or Using Equipment Prohibited by Law
- 26 Following Improperly
- 27 Improper or Erratic Lane-Changing
- 28 Failure to Keep in Proper Lane or Running off Road
- 29 Illegal Driving on Road Shoulder, in Ditch, on Sidewalk, on Median (Continued on Next Page)

1975 to 1981

NON-MOTOR-VEHICLE-OPERATOR-RELATED FACTORS:

- 30 Making Improper Entry to or Exit from Trafficway
- 33 Passing Where Prohibited by Posted Signs, Pavement Markings, Hill, or Curve, or School Bus Displaying Warning Not to Pass
- 34 Passing on Wrong Side
- 35 Passing with Insufficient Distance or Inadequate Visibility or Failing to Yield to Overtaking Vehicle
- 36 Operating the Vehicle in Other Erratic, Reckless, Careless or Negligent Manner
- 38 Failure to Yield Right of Way
- 39 Failure to Obey Traffic Signs, Traffic Control Devices or Traffic Officers, Failure to Observe Safety Zone
- 40 Passing Through or Around Barrier Positioned to Prohibit or Channel Traffic
- 41 Failure to Observe Warnings or Instructions on Vehicles Displaying Them
- 42 Failure to Signal Intentions
- 43 Giving Wrong Signal
- 44 Driving Too Fast for Conditions or in Excess of Posted Speed Limit
- 45 Driving Less Than Posted Maximum
- 46 Operating at Erratic or Suddenly Changing Speeds
- 47 Making Right Turn From Left Turn Lane or Making Left Turn From Right Turn Lane
- 48 Making Improper Turn
- 49 Driving Wrong Way on One-Way Roadway
- 50 Driving on Wrong Side of Road
- 51 Operator Inexperience
- 52 Unfamiliar with Roadway
- 99 Unknown

Protection System Use

1994 and later

Variable = REST_USE

Element = Blanks

- 00 None Used/Not Applicable Not a Motor Vehicle Occupant (since 2005)
- 00 None Used Vehicle Occupant; Not Applicable (1994 04 only)
- 01 Shoulder Belt
- 02 Lap Belt
- 03 Lap and Shoulder Belt
- 04 Child Safety Seat (1994 07 only)
- 04 Child Safety Seat/Booster Seat Type Unknown/Not Reported (since 2008)
- 05 Motorcycle Helmet
- 06 Bicycle Helmet
- 08 Restraint Used Type Unknown
- 10 Child Safety Seat Forward Facing (since 2008)
- 11 Child Safety Seat Rear Facing (since 2008)
- 12 Booster Seat with lap/shoulder belt used properly (since 2008)
- 13 Safety Belt Used Improperly
- 14 Child Safety Seat Used Improperly (1994 07 only)
- 14 Child Safety Seat/Booster Seat Used Improperly (since 2008)
- 15 Helmets Used Improperly
- 99 Unknown

Note: Bicycle helmets are sometimes worn while riding a variety of personal conveyances.

1991 to 1993

Variable = REST_USE

Element = 0 - None Used - Vehicle Occupant/Not Applicable-Non-Motorist

- 1 Shoulder Belt
- 2 Lap Belt
- 3 Lap and Shoulder Belt
- 4 Child Safety Seat
- 5 Motorcycle Helmet
- 8 Restraint Used Type Unknown or Other Including Other Helmet
- 9 Unknown

Protection System Use (Continued)

2009 and later

Air Bag Deployed

Variable = AIR BAG

Element = Blanks

- 00 Nonmotorist (Not a Motor Vehicle Occupant)
- 01 Deployed: Front
- 02 Deployed: Side (door, seatback)
- 03 Deployed: Curtain (roof)
- 07 Deployed: Other (knee, air belt, etc.)
- 08 Deployed: Combination
- 09 Deployed: Unknown Direction
- 20 Not Deployed
- 28 Switched Off
- 99 Deployment or Availablity Unknown

1998 to 2008

Variable = AIR BAG

Element = Blanks

00 - Nonmotorist (Not a Motor Vehicle Occupant, since 2005)

DEPLOYED (for This Seat)

- 01 From Front (steering wheel, dashboard, since 2007)
- 01 Deployed Air Bag From Front (1998 06 only)
- 02 From Side (door, seat, canopy, since 2007)
- 02 Deployed Air Bag From Side (1998 06 only)
- 07 From Other Direction (knee, airbelt, etc., since 2007)
- 07 Deployed Air Bag Other Direction (1998 06 only)
- 08 Deployed Air Bag Multiple Directions
- 09 Deployed Air Bag Direction Unknown

NOT DEPLOYED (for This Seat)

- 20 Air Bag Available but Not Deployed for This Seat
- 28 Air Bag Available and Switched Off

UNKNOWN IF DEPLOYED

29 - Air Bag Available, Deployment Not Known for This Seat

NOT AVAILABLE

- 30 Air Bag Not Available for This Seat
- 31 Air Bag Previously Deployed and Not Replaced
- 32 Air Bag Disabled or Removed
- 99 Unknown (If Airbag Available)

Protection System Use (Continued)

1991 to 1997

Variable = AIR_BAG

Element = 0 - Non-Motorist

- 3 Deployed Air Bag
- 4 Non-Deployed Air Bag
- 9 Unknown or Not Applicable

1990 only

Variable = AUT_REST (Also see MAN_REST, manual restraint)

Element = 0 - Non-Motorist

- 3 Deployed Air Bag
- 4 Non-Deployed Air Bag
- 9 Unknown

1975 to 1989

Variable = AUT_REST (Also see MAN_REST, manual restraint)

Element = 0 - Non-Motorist or Not Applicable

- 1 Automatic Belt in Use
- 2 Automatic Belt Not in Use
- 3 Deployed Air Bag (*no data 1983 85*)
- 4 Non-Deployed Air Bag (no data 1983 87)
- 5 Passive Belt (i.e., Passive Belt in Use, 1977 79 only)
- 9 Unknown

From 1975 to 1979 the variable AUT_REST had a different coding structure. It has since been changed to the structure above.

1975 to 1990

Variable = MAN REST (Also see AUT REST, automatic restraint above)

Element = 0 - None Used - Vehicle Occupant; Not Applicable - Non-Motorist

- 1 Shoulder Belt
- 2 Lap Belt
- 3 Lap and Shoulder Belt
- 4 Child Safety Seat
- 5 Motorcycle Helmet
- 8 Restraint Used Type Unknown or Other Including Other Helmet
- 9 Unknown

Protection System Use (Continued)

1975 to 1990

Variable = MAN_REST (Also see AUT_REST, automatic restraint above)

Element = 0 - None Used - Vehicle Occupant; Not Applicable - Non-Motorist

- 1 Shoulder Belt
- 2 Lap Belt
- 3 Lap and Shoulder Belt
- 4 Child Safety Seat
- 5 Motorcycle Helmet
- 8 Restraint Used Type Unknown or Other Including Other Helmet
- 9 Unknown

Note: From 1975 to 1985 in Mississippi MAN_REST was always coded as 0. In Massachusetts, if an occupant is not injured, data for restraint use and ejection are not coded on the police crash report.

NHTSA'S Protection System Use			
Data Year and Element			
1975-1990 (MAN_REST)	1991-1993 (REST_USE)	1994 to 2007 (REST_USE)	2008 and later (REST_USE)
0	0	00, 15	00, 15
1-5, 8	1-5, 8	01-06, 08, 13-14	01-06, 08, 10-14
9	9	99	99
	1975-1990 (MAN_REST) 0 1-5, 8	Data Year 1975-1990 1991-1993 (REST_USE) 0 0 1-5, 8 1-5, 8	Data Year and Element 1975-1990 (MAN_REST) 1991-1993 (REST_USE) 1994 to 2007 (REST_USE) 0 0 00, 15 1-5, 8 1-5, 8 01-06, 08, 13-14

Note: Historically, child safety seat used improperly was classified as "Not Used." In June 2003, this attribute was re-classified as USED. All other improperly used protection systems were placed in categories as appropriate.

Roadway Function Class

This is repeated in the Accident file.

1987 and later

Variable = ROAD FNC

Element = Blanks

- 00 None
- 01 Rural Principal Arterial Interstate
- 02 Rural Principal Arterial Other
- 03 Rural Minor Arterial
- 04 Rural Major Collector
- 05 Rural Minor Collector
- 06 Rural Local Road or Street
- 09 Rural Unknown
- 11 Urban Principal Arterial Interstate
- 12 Urban Principal Arterial Other Freeways or Expressways
- 13 Urban Other Principal Arterial
- 14 Urban Minor Arterial
- 15 Urban Collector
- 16 Urban Local Road or Street
- 19 Urban Unknown
- 99 Unknown

1987 and later

Variable = ROUTE

- Element = 1 Interstate
 - 2 U.S. Highway
 - 3 State Highway
 - 4 County Road

LOCAL STREET

- 5 Township
- 6 Municipality
- 7 Frontage Road (since 1994)
- 8 Other
- 9 Unknown

Roadway Function Class (Continued)

1981 to 1986

Variable = ROAD_FNC

Element = 1 - Principal Arterial - Interstate

- 2 Principal Arterial Other Urban Freeways and Expressways
- 3 Principal Arterial Other
- 4 Minor Arterial
- 5 Urban Collector
- 6 Major Rural Collector
- 7 Minor Rural Collector
- 8 Local Road or Street
- 9 Unknown

Variable = LAND_USE

Element = 1 - Urban

- 2 Rural
- 9 Unknown

1975 to 1980

Variable = ROAD_FNC

Element = This variable is included in the format, but is not initialized. Do not use it.

1982 to 1986

Variable = CL_TWAY (see LAND_USE next page)

Element = 1 - Interstate

- 2 Other U.S. Route
- 3 Other State Route
- 4 County Road
- 5 Local Street
- 8 Other Road
- 9 Unknown

1981

Variable = CL_TWAY

Data were not available for this variable in 1981

Roadway Function Class (Continued)

1975 to 1980

Variable = CL_TWAY (see LAND_USE below)

Element = 1 - Interstate

2 - Other Limited Access

3 - Other U.S. Route

4 - Other State Route

5 - Other Major Artery

6 - County Road

7 - Local Street

8 - Other Road

9 - Unknown

1975 to 1980

Variable = LAND_USE

The variable LAND_USE is defined by the Federal Highway Administration and does not necessarily coincide with the U.S. Census Bureau's definition or any other definition of urban or rural. It has been determined there are errors in the 1975 and 1976 data for this variable; consequently, care should be taken when comparing data over several years.

Element = 1 - Urban

2 - Rural

9 - Unknown

An interesting visual of rural and urban roadways can be found at:

http://ntl.bts.gov/lib/23000/23100/23121/09RoadFunction.pdf (Continued on Next Page)

Roadway Function Class (Continued)

NHTSA'S Roadway Function Class Convention		
Classification (ROAD_FNC)	Data Year and Element	
	1981-1986	1987and later
Interstate, principal arterial	1	01, 11
Freeway and expressway, principal arterial	2	12
Principal arterial, other	3	02, 13
Minor arterial	4	03, 14
Collector	5, 6, 7	04, 05, 15
Local	8	06, 16
Unknown	9	09, 19, 99

NHTSA'S Land Use (Rural/Urban) Convention			
	Data Year and Element		
Classification	1981-1986 (LAND_USE)	1987and later (ROAD_FNC)	
Rural	2	01-06, 09	
Urban	1	11-16, 19	
Unknown	9	99	

NHTSA'S Interstate and Non-Interstate Convention			
	Data Year and Element		
Classification	1975-1980 (CL_TWAY)	1981-1986 (ROAD_FNC)	1987 and later (ROAD_FNC)
Interstate	1	1	01, 11
Non-Interstate	2-8	2-8	02-06, 12-16
Unknown	9	9	09, 19, 99

Rollover

This is repeated in the Vehicle file.

2009 and later

Variable = ROLLOVER

Element = Blank

0 - No Rollover

1 - Rollover, Tripped by Object/Vehicle

2 - Rollover, Untripped

9 - Rollover, Unknown Type

1978 to 2008

Variable = ROLLOVER

Element = 0 - No Rollover

1 - First Event

2 - Subsequent Event

1975 to 1977

DATA NOT AVAILABLE

NHTSA'S Rollover		
Classification (DOLLOWER)	Data Year and Element	
Classification (ROLLOVER)	1978 to 2008	2009 and later
No Rollover	0	0
Rollover	1, 2	1, 2, 9
	-, -	-, -, -

School-Bus-Related

This is repeated in the Accident file.

1977 and later

Variable = SCH_BUS

School Bus - refers to a motor vehicle which satisfies the following criteria:

- externally identifiable to other traffic units as a school/pupil transport vehicle:
- operated or owned by a public school or private school:
- where the institution's students may range from pre-school through high school;
- whose occupants, if any, are associated with the institution; and,
- the vehicle is in operations at the time of the crash to and from the school or on a school-sponsored activity or trip.

Element =

0 - No

This element is used if it cannot be determined that a school bus or a vehicle functioning as a school bus was involved or if the "school bus" was merely a "phantom" vehicle in the crash and was not engaged in activity or movement related to boarding or discharging passengers (e.g., a motorist claims a school bus ran him off the road but made no contact; a school bus in the left lane blocks the view of a motorist making a right-turn-on-red; etc.)

1 - Yes

Crashes in which a vehicle functioning as a school bus was directly or indirectly involved. This element applies to crashes in which a school bus or a **vehicle functioning as a school bus** was directly or indirectly involved. Vehicles functioning as a school bus may not be externally identifiable as a school/ pupil transport vehicle, but do meet all of the other criteria above and, therefore, qualify as vehicles used as school buses.

Examples:

- 1. A transit bus at the time of the crash, used exclusively *(no other passengers except students)* to transport students to/from school or school-related activity.
- 2. Vans or station wagons used by schools to pick up/drop off students only (does not include parents in private vehicles picking up/dropping off students).

The "school bus" does not have to be a traffic unit in the crash, but it must have been involved in some school-related activity (e.g., children boarding or alighting from the bus; bus stopping at or pulling away from the location of such activity; etc.).

Note: Also check the variable SPEC_USE in the Vehicle File. When the variable SPEC_USE is set to the value 2 then the vehicle is used as a school bus.

This element applies to crashes in which a vehicle functioning as a school bus was directly or indirectly involved. The "school bus" does not have to be a traffic unit in the crash, but it must have been involved in some school-related activity (e.g., children boarding or alighting from the bus, bus stopping at or pulling from a location of such activity, etc.)

School-Bus-Related (Continued)

If school-bus-related is yes, then the crash and <u>all</u> fatalities in that crash are school-bus-related.

A school bus crash is (1) a motor vehicle crash in which a school bus, with or without a pupil on board, is involved directly as a contact vehicle, or (2) a motor vehicle crash or an other-road-vehicle crash in which a school bus, with or without a pupil or board, is involved indirectly as a non-contact vehicle.

Additional explanation inclusions:

A collision involving a motor vehicle in transport in which one (or more) school bus strikes or *is* struck by another road vehicle (*directly involved*).

A collision involving a pedestrian in which a child approaching or leaving a school bus, stopped and with its red lights flashing, is struck and injured by a motor vehicle (indirectly involved).

A collision crash or non-collision crash involving a motor vehicle in transport passing a school bus stopped and with its red lights flashing (the school bus is a non-contact vehicle indirectly involved).

A collision crash in which a child approaching or leaving a school bus, stopped and with its red light flashing, is struck and injured by a pedalcyclist (school bus indirectly involved).

Additional explanation exclusions:

A collision crash or non-collision crash involving a motor vehicle which is normally used as a school bus, but is carrying only senior citizens when the collision occurs.

Seating Position

1982 and later

Variable = SEAT_POS

Element = 00 - Non-Motorist (1982 - 04)

00 - Not a Motor Vehicle Occupant (since 2005)

11 - Front Seat - Left Side (Driver's Side)

12 - Front Seat - Middle

13 - Front Seat - Right Side

18 - Front Seat - Other

19 - Front Seat - Unknown

21 - Second Seat - Left Side (Driver's Side)

22 - Second Seat - Middle

23 - Second Seat - Right Side

28 - Second Seat - Other

29 - Second Seat - Unknown

31 - Third Seat - Left Side (Driver's Side)

32 - Third Seat - Middle

33 - Third Seat - Right Side

38 - Third Seat - Other

39 - Third Seat - Unknown

41 - Fourth Seat - Left Side (Driver's Side)

42 - Fourth Seat - Middle

43 - Fourth Seat - Right Side

48 - Fourth Seat - Other

49 - Fourth Seat - Unknown

50 - Sleeper Section of Cab (Truck)

51 - Other Passenger in enclosed passenger or cargo area (since 2009)

51 - Other Passenger in enclosed passenger or cargo area [Includes passengers in 5th row of 15-seat, 5-row vans] [Includes injured full-size-bus occupants] (2002 – 08 only)

52 - Other Passenger in unenclosed passenger or cargo area

53 - Other Passenger in passenger or cargo area, unknown whether or not enclosed

54 - Trailing Unit

55 - Riding on Vehicle Exterior

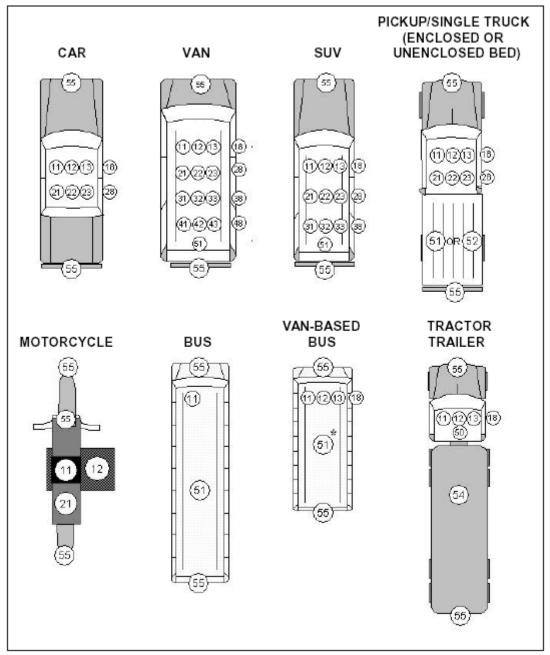
99 - Unknown

Note: Starting in 2003 Person Level Forms are submitted for uninjured occupants of van-based buses.

Seating Position (Continued)

1982 and later

Seating Position



^{*} For van-based buses, use the actual seating position if known, or use element 51 for the second, third, and fourth rows, if actual seating position is not known.

Seating Position (Continued)

1975 to 1981

Variable = SEAT_POS Element = 00 - Non-Motorist 01 - Front Seat - Left Side (Driver's Side) 02 - Front Seat - Middle 03 - Front Seat - Right Side 04 - Second Seat - Left Side (Driver's Side) 05 - Second Seat - Middle 06 - Second Seat - Right Side 07 - Third Seat - Left Side (Driver's Side) - Third Seat - Middle 80 09 - Third Seat - Right Side - Front Seat - Other 10 11 - Second Seat - Other 12 - Third Seat - Other - Other Passenger 13 14 - Cab Sleeper - Vehicle Exterior 15 99 - Unknown

Sex

1975 and later

Variable = SEX

Element = Blank

- Male

2 - Female

9 - Unknown

NOTE: From 1975 to 1981, if no information was known about the hit-and-run vehicle and/or driver, then neither the vehicle form nor the driver form were filled out and were not **counted** in the FARS census. Starting in 1982 both a vehicle and a driver form were filled out and the data were identified as unknown. This is why there were approximately only 20 to 40 drivers with unknown sex listed in the FARS data set from 1975 to 1981 and 700 to 1000 drivers with unknown sex from 1982 on.

On March 22, 1995, a quick review of the 1994 Annual Report File revealed that of the 768 persons in the 1994 file with unknown sex; over 90 percent were involved in hit-and-run crashes.

Special Use

This is repeated in the Vehicle file.

1975 and later

Except as noted

Variable = SPEC_USE

Element = 0 - No Special Use

- 1 Taxi
- 2 Vehicle Used as School Bus
- 3 Vehicle Used as Other Bus
- 4 Military
- 5 Police
- 6 Ambulance (since 1980)
- 7 Firetruck (since 1982)
- 8 Emergency Services Vehicle (since 2009)
- 9 Unknown

State

This is repeated in the Accident file and Vehicle file.

1975 and later

Variable = STATE (State in which the crash occurred from Accident File)

Element = GSA state elements except for 43, Puerto Rico - This is the State in which the crash occurred. The State in which the vehicle is registered, REG_STAT, is found in the Vehicle file; the coding is the same.

If the object of the analysis is to examine the effects of the environment then use REG STAT rather than STATE.

- 01 Alabama
- 02 Alaska
- 04 Arizona
- 05 Arkansas
- 06 California
- 08 Colorado
- 09 Connecticut
- 10 Delaware
- 11 District of Columbia
- 12 Florida
- 13 Georgia
- 15 Hawaii
- 16 Idaho
- 17 Illinois
- 18 Indiana
- 19 Iowa
- 20 Kansas
- 21 Kentucky
- 22 Louisiana
- 23 Maine
- 24 Maryland
- 25 Massachusetts
- 26 Michigan
- 27 Minnesota
- 28 Mississippi
- 29 Missouri
- 30 Montana

- 31 Nebraska
- 32 Nevada
- 33 New Hampshire
- 34 New Jersey
- 35 New Mexico
- 36 New York
- 37 North Carolina
- 38 North Dakota
- 39 Ohio
- 40 Oklahoma
- 41 Oregon
- 42 Pennsylvania
- 43 Puerto Rico
- 44 Rhode Island
- 45 South Carolina
- 46 South Dakota 47 - Tennessee
- 48 Texas
- 49 Utah
- 50 Vermont
- 52 Virgin Islands (since 2004)
- 51 Virginia
- 53 Washington
- 54 West Virginia
- 55 Wisconsin
- 56 Wyoming

State Case

This is repeated in the Accident file and Vehicle file.

1975 and later

Variable = ST_CASE

This variable is in each Accident, Vehicle and Person record. It is a combination of the GSA State code and an assigned consecutive number. It is a unique identifier for the crash within the year. It is used as the key, when any two of these files from the same year are merged.

This variable is stored as a numeric variable of six characters; the first two characters are the State code, and the next four characters are case number, with leading zeros if necessary.

Also see: VEH_NO, Vehicle Number, in the Vehicle File or Person File

Time

1975 and late

Variables = HOUR (from the Accident File) or DEATH_HR or LAG_HRS

Element = 00 - 24 - The hour

- Not Applicable (for DEATH_HR since 2009)

99 - Unknown

Variables = MINUTE (from the Accident File) or DEATH_MN or LAG_MINS

Element = 00 - 59 - The minute

- Not Applicable (for DEATH MN since 2009)

99 - Unknown

2009 and later

Variable = DEATH TM

Element = four digits; DEATH_HR followed by DEATH_MN, e.g., Valid Military Times 0643 for 6:43 a.m.

0000 - For Midnight

8888 - Not Applicable (Non-Fatal)

1975 to 2008

Variable = DEATH TM

Element = four digits; DEATH_HR followed by DEATH_MN, e.g., Valid Military Times

0643 for 6:43 a.m.

2400 - For Midnight

HOUR and MINUTE are the time of the crash, hours and minutes.

DEATH_HR and DEATH_MN are the times, hours and minutes, of the death.

LAG_HRS and LAG_MINS are computed as the time, hours and minutes, between the time of the crash and the time of death.

Towed Trailing Unit

This is repeated in the Vehicle file.

2009 and later

Variable = TOW VEH

Element = Blank

- 0 No Trailing Unit
- 1 One Trailing Unit
- 2 Two Trailing Units
- 3 Three or More Trailing Units
- 4 Yes, Number of Trailing Units Unknown
- 5 Vehicle Towing another Motor Vehicle Fixed Linkage
- 6 Vehicle Towing another Motor Vehicle Non-Fixed Linkage
- 9 Unknown

2004 to 2008

Variable = TOW_VEH

Element = Blank

- 0 No
- 1 Yes, One Trailer
- 2 Yes, Two Trailers
- 3 Yes, Three or More Trailers
- 4 Yes, Number of Trailers Unknown (since 1984)
- 5 Vehicle Towing another Motor Vehicle (since 2004)
- 9 Unknown

1983 and 2003

Variable = TOW VEH

Element = Blank

- 0 No
- 1 Yes, One Trailing Unit
- 2 Yes, Two Trailing Units
- 3 Yes, Three or More Trailing Units
- 4 Yes, Number of Trailing Units Unknown (since 1984)
- 9 Unknown

1982

Variable = TOW_VEH

Element = 0 - No

- 1 Yes, One Trailing Unit
- 4 Yes, Number of Trailing Units Unknown
- 5 Yes, Two or More Trailing Units

Towed Trailing Unit (Continued)

1975 to 1981

Variable = TOW_VEH

Element = 0 - No

1 - Yes

Note that the number of unknowns is 0 until 1982. From 1982 to 1984 the number of unknowns is approximately 2,500 per year. Starting in 1985 the number of unknowns falls to about 300 per year.

This variable not only applies to tractor trailers, but also to boats, cars, and U-Haul-type vehicles that are towed with a trailer hitch. Vehicles pulled by a rope or chain are not counted as towed vehicles.

Transported for Treatment by

2007 and later

Variable = HOSPITAL

Element = Blank

- 0 No Transported
- 1 Yes, EMS
- 2 Yes, Law Enforcement
- 3 Yes, Other
- 4 Yes, Transported by Unknown Source
- 9 Unknown

2001 to 2006

Variable = HOSPITAL

Element = Blank

- 0 No
- 1 Yes
- 9 Unknown

Was the individual taken to a hospital or treatment facility? See the section "Injury Severity" for Died at the Scene or Died En Route.

1977 to 2000

Variable = HOSPITAL

Element = 0 - No

- 1 Yes
- 7 Died at the Scene (1999 00)
- 8 Died En Route (1999 00)
- 9 Unknown

Was the individual taken to a hospital or treatment facility?

This field exists in the 1975 and 1976 file, but is not initialized, i.e., it has no values.

2001 and later

Died at Scene/En Route

Variable = DOA

Element = Blank

- 0 Not Applicable
- 7 Died at Scene
- 8 Died En Route
- 9 Unknown

Unknowns

This is repeated in the Vehicle file.

1982 and later

Starting in 1982, in the case of a hit-and-run crash, a vehicle-driver form and a person level form for the driver are filled out. When the information about the vehicle driver or person is not known -- which is often the case with hit-and-runs -- the values are coded as unknown.

Example: Between 1982 and 1994, the number of drivers coded with unknown sex fluctuated between 700 and 1,000, approximately 1.5 percent of all drivers involved in fatal crashes. Reviewing the 768 people with sex coded as unknown in the 1994 Annual Report file, all were drivers and 90 percent of them were involved in hit-and-run crashes.

1975 to 1981

In the event of a hit-and-run crash, if the vehicle information was not known, then a vehicle form was not filled out. Likewise, in a hit-and-run crash, if there was no known information at the person level, usually the driver of the unknown vehicle, then a person level form was not filled out. The result is that the number of unknowns is much smaller for this time period than 1982 and later.

Example: From 1975 to 1980, there were 30 to 40 drivers coded with unknown sex, approximately 0.05 percent of all drivers involved in fatal crashes. In 1981 the number of drivers with unknown sex rose to over 300, approximately 0.5 percent of all drivers involved in fatal crashes.

Vehicle Forms Submitted (Number of)

This is repeated in the Accident file and Vehicle file.

2009 and later

Variable = VE_FORMS

Element = 001 - 999

This counts the number of vehicles in transport involved in the crash. Legally parked vehicles are not included.

Note: The element has been changed to 3 numeric format from 2 numeric format.

1982 to 2008

Variable = VE FORMS

Element = 01 - 99

This counts the number of vehicles in transport involved in the crash. Legally parked vehicles are not included.

Note: In the case of a hit-and-run crash, a Vehicle-Driver form and a Person Level form for the driver are filled out. When the information about the vehicle-driver or person is not known -- which is often the case with hit-and-runs -- the values are coded as unknown.

1976 to 1981

Variable = VE FORMS

Element = 00 - 99

This counts the Vehicle forms submitted, see note on vehicles below. It is unlikely that the number of vehicles involved in the crash is greater than the Number of Vehicle Forms plus two.

Note: In the event of a hit-and-run crash, if the vehicle information was not known, then **no** vehicle form was filled out. Likewise, if no information was known on the person level, usually the driver of the unknown vehicle, then a Person Level form was **not** filled out. The result is that the number of unknowns is much smaller for this time period than 1982 and later.

1976 to 1981

Variable = VEHICLES

Element = 01 - 99

This counts the number of vehicles in transport involved in the crash. Legally parked vehicles are not included.

Vehicle Forms Submitted (Number of) (Continued)

Notes: The count includes only motor vehicles in transport. Motor vehicles are considered to be "in transport" when they are in motion on the trafficway or on the roadway. **Do not include legally parked vehicles.** Be careful; the police officer may incorrectly refer to a vehicle stopped or left on the roadway as "parked."

The count must be the number of motor vehicles involved in the crash; that is, a Vehicle Level form must be submitted for all motor vehicles involved in the crash regardless of whether the motor vehicle was a hit-and-run vehicle, an involved motor vehicle that had left the scene of the crash, etc. Refer to the instructions under HIT-AND-RUN.

2009 and later

Variable = VE_TOTAL

Element = 001 - 999

Note: The element has been changed to 3 numeric format from 2 numeric format for VE_FORMS.

2005 to 2008

Variable = VE_TOTAL

Element = 01 - 99

This counts the all of vehicles in the crash. This includes the vehicles in transport which are documented in the Vehicle File and the vehicles not in transport which are documented in the Vehnit File. This variable only appears in the Accident File. The Vehnit File does not exist prior to 2005.

Vehicle Make

This is repeated in the Vehicle file.

1991 and later

Variable = MAKE

Element = [In numerical order]

01 - American Motors	30 - Volkswagen	62 - Land Rover
02 - Jeep	31 - Alfa Romeo	63 - KIA
Kaiser-Jeep	32 - Audi	64 - Daewoo
Willys Jeep	33 - Austin/Austin Healey	69 -Other Imports
03 - AM General	34 - BMW	Aston Martin
06 - Chrysler	35 - Datsun	Bentley
07 - Dodge	Nissan	Bertone
08 - Imperial	36 - Fiat	Bricklin
09 - Plymouth	37 - Honda	Citroen
10 - Eagle	38 - Isuzu	DeLorean
12 - Ford	39 - Jaguar	Desta
13 - Lincoln	40 - Lancia	Ferrari
14 - Mercury	41 - Mazda	Gazelle
18 - Buick	42 - Mercedes-Benz	Hillman
18 - Opel	43 - MG	Jensen
19 - Cadillac	44 - Peugeot	Lada
20 - Chevrolet	45 - Porsche	Lamborghini
21 - Oldsmobile	46 - Renault	Lotus
22 - Pontiac	47 - Saab	Maserati
23 - GMC	48 - Subaru	Maybach
24 - Saturn	49 - Toyota	Mini Copper
25 - Grumman	50 - Triumph	Morgan
29 - Other Domestic	51 - Volvo	Morris
Avanti	52 - Mitsubishi	Reliant (British)
Checker	53 - Suzuki	Rolls-Royce
DeSoto	54 - Acura	Simca
Excalibur	55 - Hyundai	Singer
Hudson	56 - Merkur	Sunbeam
Packard	57 - Yugo	TVR
Panoz	58 - Infiniti	70 - BSA
Saleen	59 - Lexus	71 - Ducati
Studebaker	60 - Daihatsu	72 - Harley-Davidson
Stutz	61 - Sterling	73 - Kawasaki

Vehicle Make (Continued) This comes from the Vehicle File

1991 and later

74 - Moto Guzzi	87 - Peterbilt	DINA
75 - Norton	88 - Iveco Magirus	Divco
76 - Yamaha	89 - White/Autocar	Hino
80 - Brockway	White GMC	Mid Bus
81 - Diamond Reo	90 - Bluebird	Neoplan
Reo	91 - Eagle Coach	Orion
82 - Freightliner	92 - Gillig	Oshkosh
83 - FWD	93 - MCI	Scania
84 - International Harvester	94 - Thomas Built	Sterling
Navistar	98 - Other Make	UD
85 - Kenworth	Auto-Union-DKW	Van Hool
86 - Mack	Carpenter	Western Star
	Collins Bus	99 - Unknown Make

Vehicle Make (Continued) This comes from the Vehicle File

1991 and later

Variable = MAKE

Element = [In alphabetical order]

54 - Acura	07 - Dodge	69 - Lamborghini
31 - Alfa Romeo	71 - Ducati	40 - Lancia
03 - AM General	10 - Eagle	62 - Land Rover
01 - American Motors	91 - Eagle Coach	59 - Lexus
69 - Aston Martin	29 - Excalibur	13 - Lincoln
32 - Audi	69 - Ferrari	69 - Lotus
33 - Austin/Austin Healey	36 - Fiat	86 - Mack
29 - Avanti	12 - Ford	69 - Maserati
98 - Auto-Union-DKW	82 - Freightliner	69 - Maybach
69 - Bentley	83 - FWD	41 - Mazda
69 - Bertone	69 - Gazelle	93 - MCI
90 - Bluebird	92 - Gillig	42 - Mercedes-Benz
34 - BMW	23 - GMC	14 - Mercury
69 - Bricklin	25 - Grumman	56 - Merkur
80 - Brockway	72 - Harley-Davidson	98 - Mid Bus
70 - BSA	69 - Hillman	69 - Mini Cooper
18 - Buick	98 - Hino	43 - MG
19 - Cadillac	37 - Honda	52 - Mitsubishi
98 - Carpenter	29 - Hudson	69 - Morgan
29 - Checker	55 - Hyundai	69 - Morris
20 - Chevrolet	08 - Imperial	74 - Moto Guzzi
06 - Chrysler	58 - Infiniti	84 - Navistar
69 - Citroen	84 - International Harvester	98 - Neoplan
98 - Collins Bus	38 - Isuzu	35 - Nissan
64 - Daewoo	88 - Iveco Magirus	75 - Norton
60 - Daihatsu	39 - Jaguar	21 - Oldsmobile
35 - Datsun	69 - Jensen	18 - Opel
69 - DeLorean	02 - Jeep	98 - Orion
29 - DeSoto	02 - Kaiser-Jeep	98 - Oshkosh
69 - Desta	73 - Kawasaki	69 - Other Imports
81 - Diamond Reo	85 - Kenworth	29 - Other Domestic
98 - DINA	63 - KIA	98 - Other Make
98 - Divco	69 - Lada	29 - Packard

Vehicle Make (Continued) This comes from the Vehicle File

1991 and later

29 - Panoz	98 - Scania	69 - TVR
87 - Peterbilt	69 - Simca	98 - UD
44 - Peugeot	69 - Singer	99 - Unknown Make
09 - Plymouth	61 - Sterling	98 - Van Hool
22 - Pontiac	98 - Sterling	30 - Volkswagen
45 - Porsche	29 - Studebaker	51 - Volvo
69 - Reliant (British)	29 - Stutz	98 - Western Star
46 - Renault	48 - Subaru	89 - White/Autocar
69 - Rolls-Royce	69 - Sunbeam	89 - White GMC
81 - Reo	53 - Suzuki	02 - Willys Jeep
47 - Saab	94 - Thomas Built	76 - Yamaha
29 - Saleen	49 - Toyota	57 - Yugo
24 - Saturn	50 - Triumph	

(Continued on Next Page)

Vehicle Make (Continued) This comes from the Vehicle File

1975 and 1990

Variable = MAKE

Element = [In numerical order]

01 - American Motors	35 - Datsun	58 - Infiniti (not before 1988)
02 - J eep	36 - Fiat	59 - Other Imports
03 - AM General	37 - Honda	60 - BSA
06 - Chrysler	38 - Isuzu	61 - Ducati
07 - Dodge	39 - Jaguar	62 - Harley-Davidson
08 - Imperial	40 - Lancia	63 - Kawasaki
09 - Plymouth	41 - Mazda	64 - Moto Guzzi
10 - Eagle (not before 1988)	42 - Mercedes-Benz	65 - Norton
12 - Ford	43 - MG	67 - Yamaha
13 - Lincoln	44 - Peugeot	69 - Other Motor Cycle
14 - Mercury	45 - Porsche	70 - Moped
18 - Buick	46 - Renault	80 - Brockway
19 - Cadillac	47 - Saab	81 - Diamond Reo
20 - Chevrolet	48 - Subaru	82 - Freightliner
21 - Oldsmobile	49 - Toyota	83 - FWD
22 - Pontiac	50 - Triumph	84 - International Harvester
23 - GMC	51 - Volvo	85 - Kenworth
29 - Other Domestic	52 - Mitsubishi (not before	86 - Mack
30 - Volkswagen	1982)	87 - Peterbilt
31 - Alfa Romeo	53 - Suzuki (not before	
32 - Audi	1987)	95 - Other Truck/Bus
33 - Austin/Healey	•	98 - Other Make
	1988)	99 - Unknown Make

Note: For 1986 and earlier data, one may have to refer to the first several values, 01-09, with a single digit rather than a double digit with a leading "0," zero, e.g., 6 for Chrysler rather than 06 for Chrysler. This may be system-dependent.

(Continued on Next Page)

Vehicle Make (Continued)

This comes from the Vehicle File

1975 and 1990

Variable = MAKE

Element = [In alphabetical order]

31 - Alfa Romeo 03 - AM General	37 - Honda 08 - Imperial	21 - Oldsmobile29 - Other Domestic
01 - American Motors	•	59 - Other Imports
32 - Audi	1990)	98 - Other Make
33 - Austin/Healey	84 - International Harvester	69 - Other Motor Cycle
34 - BMW	38 - Isuzu	95 - Other Truck/Bus
80 - Brockway	39 - Jaguar	87 - Peterbilt
60 - BSA	02 - Jeep	44 - Peugeot
18 - Buick	63 - Kawasaki	09 - Plymouth
19 - Cadillac	85 - Kenworth	22 - Pontiac
20 - Chevrolet	40 - Lancia	45 - Porsche
06 - Chrysler	`	46 - Renault
35 - Datsun	1990)	47 - Saab
81 - Diamond Reo	13 - Lincoln	48 - Subaru
07 - Dodge	86 - Mack	53 - Suzuki (not before
61 - Ducati	41 - Mazda	1987)
10 - Eagle (not before 1988)		49 - Toyota
36 - Fiat	14 - Mercury	50 - Triumph
12 - Ford	43 - MG	99 - Unknown Make
82 - Freightliner	52 - Mitsubishi (not before	
83 - FWD	1982)	51 - Volvo
23 - GMC	70 - Moped	88 - White
62 - Harley-Davidson	64 - Moto Guzzi 65 - Norton	67 - Yamaha

Note: For 1986 and earlier data, one may have to refer to the first several values, 01-09, with a single digit rather than a double digit with a leading "0," zero, e.g., 6 for Chrysler rather than 06 for Chrysler. This may be system-dependent.

Vehicle Number

This is repeated in the Vehicle file.

2009 and later

Variable = VEH_NO

Element = 000 - Not a Motor Vehicle Occupant

001 – 999 - Actual Number of Motor Vehicle

1975 to 2008

Variable = VEH_NO

Element = 00 - Not a Motor Vehicle Occupant

01 – 99 - Actual Number of Motor Vehicle

All vehicles will have a positive integer value. The value 0 is only used for pedestrians, cyclists, etc., in the Person File.

This variable is in each Vehicle and Person record. Together with the State Case, ST_CASE, it forms a unique identifier for the vehicle within the year. VEH_NO and ST_CASE <u>ARE OFTEN</u> used together as a key, when a Vehicle File and Person File, are merged, from the same year. This is done to insure that the correct occupants are placed in the proper vehicle. When non-occupants must be counted one should merge by VEH_NO, but do not merge with the VEHICLE File. For example, to obtain information on the day of the week, injury severity, and race merge the Accident File with the Person File using ST_CASE and merge that result with the Multiple Cause of Death (MCOD) data [this data is generally not available to the public] using ST_CASE, VEH_NO and PER_NO. Note: If this data is merged with the Vehicle File, then one loses all non-occupants. So there is a difference between merging with the VEH_NO and with the Vehicle File.

Also see: ST CASE, State Case, in any file.

Non-Occupants have VEH_NO = 00, in this case see N_MOT_NO under Non-Motorist Striking Vehicle Number in the Person File.

Vehicle Role

This is repeated in the Vehicle file.

1975 and later

Variable = IMPACTS

Element = Blank

- 0 Non-Collision
- 1 Striking
- 2 Struck
- 3 Both
- 9 Unknown

Note when a vehicle is both striking and struck, i.e., Value = 3, the event cannot simultaneously be at the same point of the vehicle. A vehicle must have at least one striking impact point and a struck impact point. A classic example is a chain reaction rear-end crash, where a vehicle which is both striking and struck is located within the chain.

VIN Body Type

This is repeated in the Vehicle file.

1982 and later

except as noted

Variable = VIN_BT

This is a **CHARACTER** variable in **UPPER CASE**.

The VINA program decodes these data and partitions vehicles into three classes, passenger vehicles, trucks and motorcycles.

Element =

2D - Passenger Vehicle Sedan 2-Door 2F - Passenger Vehicle Formal Hardtop	BU - Bus CB - Truck Chassis and Cab
2-Door	CB - Passenger Vehicle Cab & Chassis
2H - (81-03) Passenger Vehicle 2-Door	(Luv)
2L - Passenger Vehicle Liftback 3-Door2P - Passenger Vehicle Pillard Hardtop	CC - Truck Conventional Cab CG - Truck Cargo Van
2-Door	CH - Truck Crew Chassis
2T - Passenger Vehicle Hardtop 2-Door	CL - Truck Club Chassis
2W - Truck 2-Door Wagon/Sport Utility	CM - Truck Concrete or Transit Mixer
2W - Passenger Vehicle Wagon 2-Door	CP - Truck Crew Pickup
3D - Passenger Vehicle Runabout 3-Door	CP - Passenger Vehicle Coupe
4D - Passenger Vehicle Sedan 4-Door	CR - Truck Crane
4H - (81-03) Passenger Vehicle Hatchback	·
4-Door	CU - Truck Custom Pickup
4L - Passenger Vehicle Liftback 5-Door	CV - Truck Convertible (Jeep Commando,
4P - Passenger Vehicle Pillard Hardtop 4-Door	Suzuki Samurai, Dodge Dakota)
	CV - Passenger Vehicle Convertible
4T - Passenger Vehicle Hardtop 4-Door 4W - Truck 4-Door Wagon/Sport Utility	CY - Truck Cargo Cutaway DP - Truck Dump
4W - Passenger Vehicle Wagon 4-Door	DS - Truck Tractor Truck (diesel)
5D - Passenger Vehicle Sedan 5-Door	EC - Truck Extended Cargo Van
8V - Truck 8-Passenger Sport Van	EN - Motorcycle Enduro
AC - Truck Auto Carrier	ES - Truck Extended Sport Van
AM - Passenger Vehicle Ambulance	EV - Truck Extended Van
AR - Truck Armored Truck	EW - Truck Extended Window Van
AT - Motorcycle All-Terrain	FB - Truck Flatbed or Platform

(Continued on Next Page)

VIN Body Type (Continued)

1982 and later

except as noted

FC - Truck Forward Control PM - Truck Pickup with Camper Mounted FT - Truck Fire Truck on Bed PN - Truck Panel GG - Truck Garbage or Refuse GL - Truck Gliders PS - Truck Super Cab Pickup GN - Truck Grain RC - Motorcycle Racer Hatchback PN - Passenger Vehicle Panel, Truck Passenger Vehicle number doors unknown commonly registered as passengers HO - Truck Hopper RD Truck Roadster (Jeep, Jeep HR - Passenger Vehicle Hearse Commando) HT - Passenger Vehicle Hardtop number RD - Passenger Vehicle Roaster RS - Motorcycle Road/Street doors unknown IC - Truck Incomplete Chassis RT - Motorcycle Road/Trail S1 - Truck One-Seat IE - Truck Incomplete Ext Van LB - Passenger Vehicle Liftback S2 - Truck Two-Seat LG - Truck Logger SB - Passenger Vehicle Sport Hatchback SC - Passenger Vehicle Sport Coupe LL - Truck Suburban & Carry-All LM - Passenger Vehicle Limousine SD - Passenger Vehicle Sedan, number MH - Truck Motorized Home doors unknown MK - Motorcycle Mini-Bike SN - Truck Step Van MN - Motorcycle Mini Moto Class SP - Truck Sport Pickup MM - Motorcycle Moped ST - Truck Stake or Rack MP - Truck Multipurpose SV - Truck Sports Van MR - Motorcycle Mini Road/Trail SV - Passenger Vehicle Sport Van MS -Motorcycle Motor Scooter SW - Passenger Vehicle Station Wagon MV - Truck Maxi-Van SW - Truck Station Wagon (Jeep MX - Motorcycle Moto Cross Wagoneer etc) T - Motorcycle Dirt MY - Truck Motorized Cutaway MY - Motorcycle Mini-Cycle TB - Truck Tilt Cab NB - Passenger Vehicle Notchback TL - Truck Tilt Tandem PC - Truck Club Cab Pickup TL - Motorcycle Trail/Dirt PD - Truck Parcel Delivery TM - Truck Tandem PK - Truck Pickup TN - Truck Tank PK - Passenger Vehicle Pickup, Truck TR - Motorcycle Trails commonly registered passengers TR - Truck Tractor (gasoline)

(Continued on Next Page)

VIN Body Type (Continued)

This comes from the Vehicle File.

1982 and later

except as noted

UT - Passenger Vehicle Utility, truck commonly registered as passenger

UT - Truck Utility (Blazer, Jimmy, Scout, etc)

VC - Truck Van Camper VD - Truck Display Van

VN - Truck Van

VT - Truck Vanette (includes Metro and Handy Van)

VW - Truck Window Van

WK - Truck Tow Truck Wrecker WW - Truck Wide-Wheel Wagon

WW - Passenger Vehicle Wide-Wheel Wagon

XT - Truck Travel-all YY - Truck Cutaway

99 - Unknown

VIN Model

This is repeated in the Vehicle file.

1975 and later

Variable = VINA_MOD

The VIN Model, for automobiles, is obtained from the VINA program for automobiles of model year 1966 and later that have verifiable VIN numbers. If one needs to select cars based on make and model the variable of choice is VINA_MOD rather than MAK_MOD.

This is a **CHARACTER** variable in **UPPER CASE** three characters long.

The VINA_MOD is only unique within the vehicle make. That is, different makes of vehicles can have the same VINA_MOD. To ensure that the correct vehicle is selected the variable MAKE must be used in conjunction with VINA_MOD. Both variables, VINA_MOD and MAKE, are in both the Vehicle file and the Person File.

The values for VINA_MOD are contained in Appendix F of *PC VINA User's Manual, and are* 183 pages long in the 1994 edition.

There are two columns headed VINA CODE. For passenger cars, or what Polk calls passenger vehicles, the FARS variable VINA_MOD can be set to either the VINA code for the series name, i.e., the first column, or it can be set to the value of the sub-series name, the last column. Therefore one must search for values in both columns.

For trucks the first column labeled VINA CODE, series name, is the FARS variable SER_TR. When using the variable SER_TR all model names, last column are included. If one wishes to select a specific truck model one uses the FARS variable VINA_MOD set to the value in the last VINA CODE column.

VIN Series Truck

This is repeated in the Vehicle file.

1975 and later

Variable = SER_TR

This is an element that identifies the type of truck, i.e., body style. This material comes from analysis of the Vehicle Identification Number.

This is a CHARACTER variable in UPPER CASE three characters long.

The values for SER_TR are contained in Appendix F of *PC VINA User's Manual, and are* 183 pages long in the 1994 edition. The values for SER_TR are in the truck section of Appendix F. They are the first column headed VINA CODE for the series name. When using the variable SER_TR all model names, in the last column are included. If one wishes to select a specific truck model one uses the FARS variable VINA_MOD set to the value in the last column headed VINA CODE.

Weight (Auto)

This is repeated in the Vehicle file.

1975 and later

Variable = VIN_WGT

Element = 0 - Not available

Up to 9998 - Actual weight of automobile in pounds

9999 - Value not coded

The Fatality Analysis Reporting System collects information on the weight of cars involved in fatal crashes. Vehicle weight is not generally available for light trucks, however, the weight element, WGTCD_TR, is. NHTSA often partitions car weight into six classes. This has been done in *An Analysis of Fires in Passenger Cars, Light Trucks, and Vans*, Tessmer, DOT HS 808 208, 1994; *Passenger Car Weight and Injury Severity in Single-Vehicle Nonrollover Crashes*, Partyka and Boehly, 1989; ESV Report 89-2b-O-005 and *Development of Databases in Support of an Analysis of Fire Incidence Using the Fatal Accident Reporting System*, Walz and Klein, September 14, 1993. The partition is defined as:

CAR WEIGHT CLASSES

Class	Weight Range in Pounds
Class 1	Car Weight < 1,950
Class 2	1,950 ≤ Car Weight < 2,450
Class 3	2,450 ≤ Car Weight < 2,950
Class 4	2,950 ≤ Car Weight < 3,450
Class 5	3,450 ≤ Car Weight < 3,950
Class 6	3,950 ≤ Car Weight

Note: If you are going to use this variable as a continuous variable, consider defining a new variable, say AUTO_WT as AUTO_WT = VIN_WT/1000. That is, AUTO_WT is the weight of the car in 1,000s of lbs. Its coefficient is less likely to be zero.

Weight Element (Trucks)

This is repeated in the Vehicle file.

1975 and later

Variable = WGTCD_TR (for model year 1966 and newer trucks)

Element = 1 - 6,000 lbs or less

2 - 6,001 - 10,000 lbs

3 - 10,001 - 14,000 lbs

4 - 14,001 - 16,000 lbs

5 - 16,001 - 19,500 lbs

6 - 19,501 - 26,000 lbs

7 - 26,001 - 33,000 lbs

8 - 33,001 and up

9 - Unknown

WGTCD_TR is often coded as 9 for buses.

Wheelbase (Auto)

This is repeated in the Vehicle file.

1975 and later

Variables = WHLBS_LG (longest wheelbase)
WHLBS_SH (shortest wheelbase)

The longest and shortest wheelbase respectively for the manufactured model as determined by the VINA program for automobiles made since 1966.

Element = 0000 - Value not available from the VINA program

Up to 9998 - Actual value in inches 9999 - Value not coded

THE

COMPACT

DISK

Traffic Safety CD-ROM

Fatal Accident Reporting System (FARS): 1975-1994 BTS-CD-10

FANS Analytic Neterence Guide 1975 to 200	J
	_

The FARS Compact Disk (CD)

The Fatality Analysis Reporting System is a collection of files documenting all qualifying fatal crashes since 1975. In 1996 the National Center for Statistics and Analysis in conjunction with the Bureau of Transportation Statistics issued the <u>TRAFFIC SAFETY CD-ROM</u> BTS-CD-10. This compact disk contains the working data sets for the first 20 years of FARS, 1975 - 1994. In addition, the NHTSA Traffic Safety Report 1994, Traffic Safety Fact Sheets, and data from the General Estimates System: 1988-1994 are included. The disk is in ASCII format and is available at no charge from the Bureau of Transportation Statistics.

The FARS data is contained in the FARS directory and its sub-directories. Each year of FARS data is contained in its own sub-directory. Each sub-directory has four files, the actual data, a program to create the SAS formats, a conversion program used at the National Center for Statistics and Analysis to create the SAS data sets, and a layout file that provides the flat-file layout for applications that are not based on SAS. Although SAS is the software used by NCSA, any statistical software that can process large data sets can be used to analyze the data. The sub-directories and associated file names are as follows:

Sub-	Data	SAS Format	SAS Conversion	Layout
Directory		Program	Program	
FARS94	FARS94.DAT	FORMAT91.SAS	FARSLD94.SAS	FARS94.DD
FARS93	FARS93.DAT	FORMAT91.SAS	FARSLD93.SAS	FARS93.DD
FARS92	FARS92.DAT	FORMAT91.SAS	FARSLD92.SAS	FARS91_92.DD
FARS91	FARS91.DAT	FORMAT91.SAS	FARSLD91.SAS	FARS91_92.DD
FARS90	FARS90.DAT	FORMAT87.SAS	FARSLD90.SAS	FARS87_90.DD
FARS89	FARS89.DAT	FORMAT87.SAS	FARSLD89.SAS	FARS87_90.DD
FARS88	FARS88.DAT	FORMAT87.SAS	FARSLD88.SAS	FARS97_90.DD
FARS87	FARS87.DAT	FORMAT87.SAS	FARSLD87.SAS	FARS87_90.DD
FARS86	FARS86.DAT	FORMAT87.SAS	FARSLD86.SAS	FARS82_86.DD
FARS85	FARS85.DAT	FORMAT87.SAS	FARSLD85.SAS	FARS82_86.DD
FARS84	FARS84.DAT	FORMAT87.SAS	FARSLD84.SAS	FARS82_86.DD
FARS83	FARS83.DAT	FORMAT87.SAS	FARSLD83.SAS	FARS82_86.DD
FARS82	FARS82.DAT	FORMAT87.SAS	FARSLD82.SAS	FARS82_86.DD
FARS81	FARS81.DAT	FORMAT87.SAS	FARSLD81.SAS	FARS75_81.DD
FARS80	FARS80.DAT	FORMAT87.SAS	FARSLD80.SAS	FARS75_81.DD
FARS79	FARS79.DAT	FORMAT87.SAS	FARSLD79.SAS	FARS75_81.DD
FARS78	FARS78.DAT	FORMAT87.SAS	FARSLD78.SAS	FARS75_81.DD
FARS77	FARS77.DAT	FORMAT87.SAS	FARSLD77.SAS	FARS75_81.DD
FARS76	FARS76.DAT	FORMAT87.SAS	FARSLD76.SAS	FARS75_81.DD
FARS75	FARS75.DAT	FORMAT87.SAS	FARSLD75.SAS	FARS75_81.DD

Note that there are two format programs, one for 1991 and later, FORMAT91.SAS and the other for 1990 and earlier, FORMAT87. There are also six file layouts.

If one is using SAS on a PC, the first task is to create the format libraries. At most this needs to be done twice, once for the years 1991-1994 and once for 1975-1990. Start by creating two sub-directories in which the formats will be placed. When the directories for the 91 and 87 formats have been created, the file/program FORMATxx.SAS must be modified. The first lines of FORMAT91.SAS and FORMAT87.SAS are:

FORMAT91.SAS

FORMAT87.SAS

libname library 'I:\farssas\formats\format91';

LIBNAME LIBRARY 'L:\FARSSAS\FORMAT87';

The parts that need to be changed are:

I:\farssas\formats\format91

L:\FARSSAS\FORMAT87

These first lines of code identify the complete paths, that is, the drive, in this case the I drive and gives the names of these sub-directories, namely: farssas\formats\format91 or FARSSAS\FORMAT87 respectively. Change the line of code so the program will point to the drive and the sub-directory created above. Depending on the year, one of these two directories will be used as PATH3, in the build programs, FARSLDxx.SAS, where xx are the last two digits of the year of interest. Submit the program for execution.

Once the format programs have been run and the format libraries created, the SAS conversion programs may be executed.

The programs to convert the flat files to SAS files are on the CD in the FARS\FARSxx sub-directory, where xx is the year. For example, **if your CD drive is the "K" drive** then the full file name of the 1985 conversion program is:

K:\FARS\FARS85\FARSLD85.SAS

The full file name of the data to be converted is:

K:\FARS\FARS85\FARS85.DAT

The conversion programs point to sub-directories identified as PATH1, PATH2, and PATH3. The sub-directories identified by PATH1 and PATH3 already exist and contain the ASCII data and formats, respectively. If the sub-directory for PATH2 does not exist, it must be created before the conversion program is run. This can be done by using the DOS command MKDIR.

FARS Analytic Reference Guide 1975 to 20

Use the SAS program editor to read in the conversion program, in this example K:\FARS\FARS85\FARSLD85.SAS. Lines 20, 21, and 22, which point to PATH1, PATH2 and PATH3 respectively, need to be edited. Enter the path of the data to be converted. In this example, the term PATH1 is replaced with K:\FARS\FARS85. Change PATH2 to the directory, on your hard disk, which will hold the converted SAS data. Finally, change PATH3 to the directory in-which the formats for the year of interest were placed. The program is now ready to be submitted for processing.

When the files are built, the number of observations for each file appears in the upper right corner of the SAS output. The numbers of observations are as follows:

Number of Observations/Records

Year	Accident File	Person File	Vehicle File	
1994	36,254	98,945	54,911	
1993	35,780	97,589	53,777	
1992	34,942	95,691	52,227	
1991	36,937	99,369	54,795	
1990	39,836	107,777	59,292	
1989	40,741	109,866	60,870	
1988	42,130	112,958	62,703	
1987	41,438	111,457	61,836	
1986	41,090	109,073	60,792	
1985 ¹	39,196	104,045	58,271	
1984 ²	39,631	103,348	57,972	
1983 ²	37,976	99,316	55,106	
1982 ²	39,092	102,120	56,455	
1981	44,000	112,460	62,699	
1980	45,284	113,289	63,485	
1979	45,223	114,885	64,762	
1978	44,433	115,161	64,144	
1977	42,211	111,108	60,516	
1976	39,747	105,609	56,084	
1975	39,161	104,889	55,534	

¹ The program that creates the SAS files reports an error for state case 450445 in vehicle maneuver and state case 261297 for nonmotorist number. These were not corrected with the edit checks at the time, but are flagged here. Your data and software are correct.

² There are several cases of non-consistent data in mile point field. These "errors" are caused by improved edit checks that were not available when the original data was collected. Your data and software are correct.

FARS Analytic Reference Guide 1975 to 20

References

Manual on Classification of Motor Vehicle Traffic Accidents, fifth edition, 1990, National Safety Council, Chicago, Illinois, ANSI D16.1-1989

PC VINA User's Manual, 1994, R. L. Polk & Co., Cincinnati, Ohio

PC VINA User's Manual, A Guide to VID Edit Software, 1994, R. L. Polk & Co., Cincinnati, Ohio

FARS 2007 Coding and Validation Manual, 2006, National Center for Statistics and Analysis, Washington, DC: National Highway Traffic Safety Administration.

FARS 2006 Coding and Validation Manual, 2005, National Center for Statistics and Analysis, Washington, DC: National Highway Traffic Safety Administration.

FARS 2005 Coding and Validation Manual, 2004, National Center for Statistics and Analysis, Washington, DC: National Highway Traffic Safety Administration.

FARS 2004 Coding and Validation Manual, 2003, National Center for Statistics and Analysis, Washington, DC: National Highway Traffic Safety Administration.

FARS 2003 Coding and Validation Manual, 2002, National Center for Statistics and Analysis, Washington, DC: National Highway Traffic Safety Administration.

FARS 2002 Coding and Validation Manual, 2001, National Center for Statistics and Analysis, Washington, DC: National Highway Traffic Safety Administration.

FARS 2001 Coding and Validation Manual, 2000, National Center for Statistics and Analysis, Washington, DC: National Highway Traffic Safety Administration.

FARS 2000 Coding and Validation Manual, 1999, National Center for Statistics and Analysis, Washington, DC: National Highway Traffic Safety Administration.

FARS 1999 Coding and Validation Manual, 1998, National Center for Statistics and Analysis, Washington, DC: National Highway Traffic Safety Administration.

FARS 1998 Coding and Validation Manual, 1997, National Center for Statistics and Analysis, Washington, DC: National Highway Traffic Safety Administration.

FARS 1997 Coding and Validation Manual, 1996, National Center for Statistics and Analysis, Washington, DC: National Highway Traffic Safety Administration.

FARS 1996 Coding and Validation Manual, 1995, National Center for Statistics and Analysis, Washington, DC: National Highway Traffic Safety Administration.

FARS 1995 Coding and Validation Manual, 1994, National Center for Statistics and Analysis, Washington, DC: National Highway Traffic Safety Administration.

FARS 1994 Coding and Validation Manual, 1993, National Center for Statistics and Analysis, Washington, DC: National Highway Traffic Safety Administration.

FARS 1993 Coding and Validation Manual, 1992, National Center for Statistics and Analysis, Washington, DC: National Highway Traffic Safety Administration.

FARS 1992 Coding and Validation Manual, 1991, National Center for Statistics and Analysis, Washington, DC: National Highway Traffic Safety Administration.

FARS 1991 Coding and Validation Manual, 1990, National Center for Statistics and Analysis, Washington, DC: National Highway Traffic Safety Administration.

FARS 1990 Coding and Validation Manual, 1989, National Center for Statistics and Analysis, Washington, DC: National Highway Traffic Safety Administration.

FARS 1989 Coding and Validation Manual, 1988, National Center for Statistics and Analysis, Washington, DC: National Highway Traffic Safety Administration.

FARS 1988 Coding and Validation Manual, 1987, National Center for Statistics and Analysis, Washington, DC: National Highway Traffic Safety Administration.

FARS 1987 Coding and Validation Manual, 1986, National Center for Statistics and Analysis, Washington, DC: National Highway Traffic Safety Administration.

FARS 1986 Coding and Validation Manual, 1985, National Center for Statistics and Analysis, Washington, DC: National Highway Traffic Safety Administration.

FARS 1985 Coding and Validation Manual, 1984, National Center for Statistics and Analysis, Washington, DC: National Highway Traffic Safety Administration.

FARS 1984 Coding and Validation Manual, 1983, National Center for Statistics and Analysis, Washington, DC: National Highway Traffic Safety Administration.

FARS 1983 Coding and Validation Manual, 1982, National Center for Statistics and Analysis, Washington, DC: National Highway Traffic Safety Administration.

FARS 1982 Coding and Validation Manual, 1981, National Center for Statistics and Analysis, Washington, DC: National Highway Traffic Safety Administration.

FARS 1981 Coding and Validation Manual, 1980, National Center for Statistics and Analysis, Washington, DC: National Highway Traffic Safety Administration.

FARS 1980 Coding and Validation Manual, 1979, National Center for Statistics and Analysis,

Washington, DC: National Highway Traffic Safety Administration.

FARS 1979 Coding and Validation Manual, 1978, National Center for Statistics and Analysis, Washington, DC: National Highway Traffic Safety Administration.

FARS 1978 Coding and Validation Manual, 1977, National Center for Statistics and Analysis, Washington, DC: National Highway Traffic Safety Administration.

FARS 1977 Coding and Validation Manual, 1976, National Center for Statistics and Analysis, Washington, DC: National Highway Traffic Safety Administration.

FARS 1976 Coding and Validation Manual, 1975, National Center for Statistics and Analysis, Washington, DC: National Highway Traffic Safety Administration.

FARS 1975 Coding and Validation Manual, 1974, National Center for Statistics and Analysis, Washington, DC: National Highway Traffic Safety Administration.

1990 Passenger Vehicle Identification Manual, 61st Annual Edition, 1990, National Automobile Theft Bureau, Inc., Palos Hills, Illinois

DOT HS 811 352 August 2010



