



DOT HS 810 937 April 2008

FARS Analytic Reference Guide 1975 to 2007

This publication is distributed by the U.S. Department of Transportation, National Highway Traffic Safety Administration, in the interest of information exchange. The opinions, findings, and conclusions expressed in this publication are those of the authors and not necessarily those of the Department of Transportation or the National Highway Traffic Safety Administration. The United States Government assumes no liability for its content or use thereof. If trade or manufacturer's names or products are mentioned, it is because they are considered essential to the object of the publication and should not be construed as an endorsement. The United States Government does not endorse products or manufacturers.

Preface

The purpose of this reference guide is to present what Fatality Analysis Reporting System (FARS) coding manuals are up to in the year 2007. In other words, it introduces the historical FARS coding rules from 1975 to 2007. Anyone who also wants to know the historical data in FARS may try other references; such as "1975-2007 FARS Data User Manual," yet the "FARS Data User Manual" has not been published at this time.

FARS, formally referred to as the Fatal Accident Reporting System, is a collection of files documenting all qualifying fatal crashes since 1975 that occurred within the 50 States, the District of Columbia, and Puerto Rico. To be included in this census of crashes, a crash had to involve a motor vehicle traveling on a trafficway customarily open to the public, and must result in the death of a person (occupant of a vehicle or a nonmotorist) within 30 days of the crash. The purpose of this document is to provide an analytic reference to individuals who wish to conduct crash and vehicle research using the FARS data.

Since 1975 a comprehensive coding manual has been produced each year. The coding manual provides a set of written instructions to every FARS analyst on how to transfer the data from a police accident/crash report (PAR) to the FARS system. Since 1975, the FARS has undergone several changes. To augment the coding manual, classes are held each year to train the coders and a system wide FARS meeting is held to encourage uniform coding for later analysis.

By default the coding manual has taken on an additional role: an aid to the analytic researcher. When doing longitudinal analysis (analysis across several years) to ensure accuracy, each variable of interest must be checked in each year's coding manual. Often experience with the system helps with the research, but errors are still possible.

An unsuspecting analyst might assume that if one had a complete set of coding manuals and sufficient diligence, one could produce the desired results. Unfortunately, the data in the current files available for analysis does not correspond with the historical coding manuals. This is especially true for the early years of the program.

A complete set of consistent coding manuals, unfortunately, does not organize the data for the purpose of analysis. A FARS analyst needs the data functionally organized. Within any functional category one needs to know what data is available and how to access them. There is a serious question of organization. Should the functional categories be organized across the three major files, Accident, Vehicle, and Person? Or should the functional categories be organized for each of the three files? There are advantages to both. Experience suggests that the preference of most analysts is to work with a single file if possible; thus the second approach has been adopted.

The collection of the FARS data for over 25 years has been an outstanding accomplishment. The purpose behind collecting this data, however, is to make it available for future analysis. This analytic reference guide should improve the usefulness and accessibility of the data. However, it can only be an ongoing work-in-progress, with room for improvement.

The information contained in this analytic reference is not complete. For example, only a brief section on the Vehicle Identification Number (VIN) has been included. The

information reported seems to be consistent for all automobile VINs across years. It does not address other types of vehicles. The full VIN interpretation requires an additional manual and is beyond the scope of this text.

Several SAS computer programs were developed to analyze the variables to check for inconsistency across years. The programs worked well, but were not automatic and may not have identified all inconsistencies.

Many useful points of cross-reference have been included. However, they are far from complete. It would be an error to assume that all instances of a heading are included in the cross-reference. It is rather a suggestion on topics that one should consider when one starts to conduct research.

Each edition corrects known errors of previous editions and your help is requested to identify problems with the current publication. With the exception of personal notes, there is no reason to keep older copies of this reference guide. All material in earlier editions has been retained.

The previous editions of this reference guide before 2007 were completed by Joseph M. Tessmer, Marilouise Burgess, and William Swanson. This reference guide for 2007 is done on the foundation that they built. No major changes have been made in this edition.

Thank you for your interest in highway traffic safety.

Dow Chang
U.S. Department of Transportation
National Highway Traffic Safety Administration
National Center for Statistics and Analysis
NHTSA, NVS-424
1200 New Jersey Avenue SE.
Washington, DC 20590

Tel: 202-366-4128

E-mail: Dow.Chang@nhtsa.dot.gov

Instructions

The FARS analytic reference guide has seven sections. Three of these sections address each of the three principal files, namely the Accident, Vehicle, and Person files. Each of these three sections is divided into three subsections. The first subsection is a cross-tabulation or index of the variables and key words/topics for the file. The variables and key words are in alphabetical order in the first column. The names of the variables are in upper case, while the key words are in lower case. The second subsection lists all the variables by year for the file. The third subsection contains detailed information on each of the variables.

In the first subsection, for a given file, to the right of the FARS variables and key words are one or more headings of the segments and corresponding page numbers, which provides the information about the variable, key words, or associated variables to be considered. The third subsections are arranged alphabetically by heading. Each of the variables in a segment is addressed in reverse chronological order, that is, most recent items first. The dates for which the variables are defined appear along with the allowable values for each time period. Often similar variables will appear in the same segment. This is particularly true of variables that have had a name change over time. For example, the variable to examine roadway function, that is interstate versus local road, etc., has been ROAD_FNC since 1981. However, from 1975 to 1980 the variable CL_TWAY was used. In this document they are in the same segment, Roadway Function Class, and CL_TWAY directly follows ROAD_FNC.

There are a total of seven sections in this reference guide, namely the preface/instructions, list of variables, Accident file, Vehicle file, (Vehnit file since 2005), Person file, compact disk comments, and references. The page numbers for the preface/instructions start with "F-" followed by a lowercase roman numeral. The list of variables is numbered with "B-" followed by an arabic numeral. The three file sections start with "A-," "V-," and "P-," respectively, followed by either a lowercase roman numeral or an arabic numeral. Roman numerals are used for the first and second subsections, the list of variables/cross tabulations and the list of variables by year, at the beginning of each file section. Arabic numerals number the files' third subsection. The section on the **c**ompact disk is numbered with "C-" followed by an arabic numeral. The final section is the **r**eferences, where each page is numbered with a "R-" followed by an arabic numeral.

This guide has documentation on variables that appear on more than one file, i.e., at least two of the Accident, Vehicle, or Person files. This reflects the SAS data structure at the National Center for Statistics and Analysis (NCSA) and may not correspond to the structure of the data at any other site. The exception is the data on the vehicle model which is in both the Vehicle and Person files. The vehicle model data requires 49 pages of this document and, for the sake of brevity, only appears once in the Vehicle file. The popular ASCII sets of data, on CDs, do not repeat variables. If the ASCII data sets are converted to SAS using the supplied conversion software, the data sets will have the data structure of the National Center for Statistics and Analysis.

When appropriate, notes, often suggested by users, are included in the documentation to guide researchers in the use of this data. The notes often highlight idiosyncrasies of the data, which have been uncovered during analysis and may prevent unprofitable avenues of research.

For any variable critical to the analysis being conducted, it is good practice to examine the variable by State.

THE

FARS

VARIABLES

The following is a list of variables within the FARS data system. The variables are listed in alphabetical order.

FARS VARIABLES	ACCIDENT VARIABLE		PERSON VARIABLES	FARS LABELS
AGE			AGE	Age
AIR_BAG			AIR_BAG	Air Bag Availability
ALC_DET			ALC_DET	Method of Alcohol Determination
ALC_RES			ALC_RES	Alcohol Test Results
ALIGNMNT	ALIGNMNT			Roadway Alignment
ARR_HOUR	ARR_HOUR			Arrival Time EMS – Hour
ARR_MIN	ARR_MIN			Arrival Time EMS – Minutes
ATST_TYP			ATST_TYP	Alcohol Test Type
AUT_REST			AUT_REST	Automatic Restraint – Function
AVOID		AVOID		Crash Avoidance Maneuver
AXLES		AXLES		Number of Axles
BODY_TYP		BODY_TYP	BODY_TYP	Body Type
BUS_USE		BUS_USE		Bus Use
CARGO_BT		CARGO_BT		Cargo Body Type
CDL_STAT		CDL_STAT		Commercial Motor Driver License Status
CERT_NO			CERT_NO	Death Certificate
CF1	CF1			Crash-Related Factor 1
CF2	CF2			Crash-Related Factor 2
CF3	CF3			Crash-Related Factor 3
CHAS_TR		CHAS_TR		VIN Chassis – Truck

FARS VARIABLES	ACCIDENT VARIABLES		PERSON VARIABLES	FARS LABELS
CITY	CITY			City
CL_TWAY	CL_TWAY			Class Trafficway
COUNTY	COUNTY		COUNTY	County
C_M_ZONE	C_M_ZONE			Construction/Maintenance Zone
DAY	DAY		DAY	Crash Date – Day
DAY_WEEK	DAY_WEEK			Day of Week
DEATHS		DEATHS		Fatal in Vehicle
DEATH_DA			DEATH_DA	Death Date – Day
DEATH_HR			DEATH_HR	Death Time – Hour
DEATH_MN			DEATH_MN	Death Time – Minute
DEATH_MO			DEATH_MO	Death Date - Month
DEATH_TM			DEATH_TM	Death Time
DEATH_YR			DEATH_YR	Death Date - Year
DOA			DOA	Dead on Arrival
DRINKING			DRINKING	Police-Reported Alcohol Involvement
DEFORMED		DEFORMED		Extent of Deformation
DRUGRES1			DRUGREST1	Drug Test Results 1
DRUGRES2			DRUGREST2	Drug Test Results 2
DRUGRES3			DRUGREST3	Drug Test Results 3
DRUGS			DRUGS	Drug Involvement
DRUGTEST			DRUGTEST	Drug Test Type

FARS VARIABLES	ACCIDENT VARIABLES		PERSON VARIABLES	FARS LABELS
DRUGTST1			DRUGTST1	Drug Test Type 1
DRUGTST2			DRUGTST2	Drug Test Type 2
DRUGTST3			DRUGTST3	Drug Test Type 3
DRUG_DET			DRUG_DET	Drug Determination
DRUG_RES			DRUG_RES	Drug Test Results
DRUNK_DR	DRUNK_DR			Drinking Drivers
DR_CF1]	DR_CF1		Driver-Related Factor 1
DR_CF2]	DR_CF2		Driver-Related Factor 2
DR_CF3]	DR_CF3		Driver-Related Factor 3
DR_CF4	[OR_CF4		Driver-Related Factor 4
DR_DRINK]	OR_DRINK		Drunk Drivers
DR_HGT	[DR_HGT		Driver Height
DR_PRES	[OR_PRES		Driver Presence
DR_TRAIN]	OR_TRAIN		Driver Training
DR_WGT]	OR_WGT		Driver Weight
DR_ZIP]	OR_ZIP		Driver ZIP Code
EJECTION			EJECTION	Ejection
EJ_PATH			EJ_PATH	Ejection Path
EMER_USE	E	EMER_USE	EMER_USE	Emergency Use
EXTRICAT			EXTRICAT	Extrication
FATALS	FATALS			Crash Fatalities
FED_AID	FED_AID			Federal Aid System

FARS VARIABLES	ACCIDENT VARIABLE		PERSON VARIABLES	FARS LABELS
FIRE_EXP		FIRE_EXP	FIRE_EXP	Fire Occurrence
FIRST_MO		FIRST_MO		First Crash – Month
FIRST_YR		FIRST_YR		First Crash – Year
FLDCD_TR		FLDCD_TR		Truck Fuel Code
GVWR		GVWR		GVW Rating
HARM_EV	HARM_EV	HARM_EV	HARM_EV	First Harmful Event
HAZ_CARG		HAZ_CARG		Hazardous Cargo
HAZ_INV		HAZ_INV		Hazardous Material Involvement
HAZ_PLAC		HAZ_PLAC		Hazardous Material Placard
HAZ_ID		HAZ_ID		Hazardous Material ID Number
HAZ_CNO		HAZ_CNO		Hazardous Material Class No.
HAZ_REL		HAZ_REL		Hazardous Material Release
HISPANIC			HISPANIC	Hispanic Origin
HIT_RUN	HIT_RUN	HIT_RUN		Hit-and-Run
HOSPITAL			HOSPITAL	Taken to Hospital
HOSP_HR	HOSP_HR			EMS Time at Hospital – Hour
HOSP_MN	HOSP_MN			EMS Time at Hospital – Minute
HOUR	HOUR		HOUR	Time of Crash – Hour
IMPACT1		IMPACT1	IMPACT1	Impact Point – Initial
IMPACT2		IMPACT2	IMPACT2	Impact Point – Principal
IMPACTS		IMPACTS	IMPACTS	Vehicle Role
INJ_SEV			INJ_SEV	Injury Severity
J_KNIFE		J_KNIFE		Jackknife

FARS VARIABLES	ACCIDENT VARIABLE		PERSON VARIABLES	FARS LABELS
LAG_HRS			LAG_HRS	Crash to Death – Hours
LAG_MINS			LAG_MINS	Crash to Death – Minutes
LAND_USE	LAND_USE			Land Use
LAST_MO		LAST_MO		Last Crash, etc Month
LAST_YR		LAST_YR		Last Crash, etc. – Year
LATITUDE	LATITUDE			Global Position – Latitude
LGT_COND	LGT_COND			Light Condition
LOCATION			LOCATION	Nonmotorist Location
LONGITUD	LONGITUD			Global Position – Longitude
L_CL_VEH		L_CL_VEH		License/Class Vehicle Compliance
L_COMPL		L_COMPL		Driver License Type Compliance
L_ENDORS		L_ENDORS		Compliance with License Status
L_RESTRI		L_RESTRI		Compliance with License Restrictions
L_STATE		L_STATE		License State
L_STATUS		L_STATUS		Driver License Status/Type
L_TYPE		L_TYPE		Driver License Status/Type
MAKE		MAKE	MAKE	Vehicle Make
MAK_MOD		MAK_MOD	MAK_MOD	Vehicle Model
MAN_COLL	MAN_COLL	MAN_COLL	MAN_COLL	Manner of Collision
MAN_REST			MAN_REST	Manual Restraint Use
MCARR_ID		MCARR_ID		Motor Carrier ID
MCYCL_DS		MCYCL_DS	MCYCL_DS	Motorcycle CC Displacement

FARS VARIABLES	ACCIDEN ⁻ VARIABLE		/EHICLE /ARIABLES	PERSON VARIABLES	FARS LABELS
MCYCL_TY		MCY	CL_TY		VIN Type Motorcycle
MILEPT	MILEPT				Milepoint
MINUTE	MINUTE			MINUTE	Minute
MODEL		MOE	DEL		Vehicle Model Code
MOD_YEAR		MOE	_YEAR	MOD_YEAR	Model Year
MONTH	MONTH	MON	NTH	MONTH	Crash Date – Month
M_HARM		M_H	IARM		Most Harmful Event
NHS	NHS				National Highway System
NOT_HOUR	NOT_HOUR				Notification Time EMS – Hour
NOT_MIN	NOT_MIN				Notification Time EMS – Minute
NO_LANES	NO_LANES				Number of Travel Lanes
N_MOT_NO				N_MOT_NO	Striking Vehicle
OCUPANTS		OCL	JPANTS		Number of Occupants
OWNER		OWI	NER		Registered Vehicle Owner
PAVE_TYP	PAVE_TYP				Roadway Surface Type
PEDS	PEDS				Number of Forms Submitted for Persons Not in Motor Vehicles
PERSONS	PERSONS				Person Forms Submitted
PER_NO				PER_NO	Person Number
PER_TYP				PER_TYP	Person Type
PREV_ACC		PRE	V_ACC		Previous Recorded Crashes
PREV_DWI		PRE	V_DWI		Previous DWI Convictions

FARS VARIABLES	ACCIDENT VARIABLE		PERSON VARIABLES	FARS LABELS
PREV_OTH		PREV_OTH		Previous Other Harmful MV Convictions
PREV_SPD		PREV_SPD		Previous Speeding Convictions
PREV_SUS		PREV_SUS		Previous Recorded Suspensions
PROFILE	PROFILE			Roadway Profile
P_CF1			P_CF1	Person-Related Factor 1
P_CF2			P_CF2	Person-Related Factor 2
P_CF3			P_CF3	Person-Related Factor 3
RACE			RACE	Race Origin
RAIL	RAIL			Rail Grade Xing ID
REG_STAT		REG_STAT		Registration State
REL_JUNC	REL_JUNC			Relation to Junction
REL_ROAD	REL_ROAD			Relation to Roadway
REST_USE			REST_USE	Protection System Use
ROAD_FLO	ROAD_FLO			Roadway Flow
ROAD_FNC	ROAD_FNC		ROAD_FNC	Roadway Function Class
ROLLOVER		ROLLOVER	ROLLOVER	Rollover
ROUTE	ROUTE			Route Signing
SCH_BUS	SCH_BUS		SCH_BUS	School-Bus-Related
SEAT_POS			SEAT_POS	Seating Position
SER_TR		SER_TR	SER_TR	VIN Series – Truck
SEQ1		SEQ1		Sequence of Event
SEQ2		SEQ2		Sequence of Event

FARS VARIABLES	ACCIDENT VARIABLE		PERSON VARIABLES	FARS LABELS
SEQ3		SEQ3		Sequence of Event
SEQ4		SEQ4		Sequence of Event
SEQ5		SEQ5		Sequence of Event
SEQ6		SEQ6		Sequence of Event
SEX			SEX	Sex
SPEC_USE		SPEC_USE	SPEC_USE	Special Use
SP_JUR SP_LIMIT	SP_JUR SP_LIMIT			Special Jurisdiction Speed Limit
STATE	STATE	STATE	STATE	State
ST_CASE	ST_CASE	ST_CASE	ST_CASE	State/Case Number
SUR_COND TA_1_CL	SUR_COND TA_1_CL			Roadway Surface Condition TA-1 Class
TEST_RES			TEST_RES	Alcohol Test Results
TOWAWAY		TOWAWAY		Manner of Leaving Scene
TOW_VEH		TOW_VEH	TOW_VEH	Towed Trailing Unit
TOXCLGY			TOXCLGY	Drug Noted in Toxicology Report
TRAF_FLO	TRAF_FLO			Trafficway Flow
TRA_CONT	TRA_CONT			Traffic Controls
TRAV_SP		TRAV_SP		Travel Speed
TWAY_FLO	TWAY_FLO			Trafficway Flow
TWAY_ID	TWAY_ID			Trafficway ID
TWAY_ID2	TWAY_ID2			Trafficway ID
T_CONT_F	T_CONT_F			Controls Functioning

FARS VARIABLES	ACCIDEN ⁻ VARIABLE		PERSON VARIABLES	FARS LABELS
UNDERRIDE		UNDERRIDE		Underride/override
UNITTYPE		UNITTYPE		Unit Type
VEHICLES	VEHICLES			Vehicles Involved in Crash
VEH_CF1		VEH_CF1		Vehicle-Related Factor 1
VEH_CF2		VEH_CF2		Vehicle-Related Factor 2
VEH_MAN		VEH_MAN		Vehicle Maneuver
VEH_NO		VEH_NO	VEH_NO	Vehicle Number
VE_FORMS	VE_FORMS	VE_FORMS	VE_FORMS	Vehicle Forms Submitted
VE_TOTAL		VE_TOTAL		Vehicle Forms Submitted
VIN		VIN		Vehicle ID Number
VINA_MOD		VINA_MOD	VINA_MOD	VIN Model
VIN_1		VIN_1		
VIN_2		VIN_2		
VIN_3		VIN_3		
VIN_4		VIN_4		
VIN_5		VIN_5		
VIN_6		VIN_6		
VIN_7		VIN_7		
VIN_8		VIN_8		
VIN_9		VIN_9		
VIN_10		VIN_10		
VIN_11		VIN_11		
VIN_12		VIN_12		

FARS VARIABLES	ACCIDENT VARIABLES	VEHICLE VARIABLES	PERSON VARIABLES	FARS LABELS
VIN_BT	VI	N_BT	VIN_BT	VIN Body Type
VIN_LNGT	VI	N_LNGT		VIN Length
VIN_WGT	VI	N_WGT	VIN_WGT	VIN Weight – Auto
VIOL_CHG	VI	OL_CHG		Violations Charged
VIOLCHG1	VI	OLCHG1		Violation Charge 1
VIOLCHG2	VI	OLCHG2		Violation Charge 2
VIOLCHG3	VI	OLCHG3		Violation Charge 3
V_CONFIG	V_	CONFIG		Vehicle Configuration
WEATHER1	W	EATHER1		Atmospheric Condition
WEATHER2	W	EATHER2		Atmospheric Condition
WGTCD_TR	W	GTCD_TR	WGTCD_TR	Weight Code – Truck
WHLBS_LG	W	HLBS_LG	WHLBS_LG	Wheelbase Long – Auto
WHLBS_SH	W	HLBS_SH	WHLBS_SH	Wheelbase Short – Auto
WORK_INJ			WORK_INJ	Fatal At Work
YEAR YE	AR			

THE

ACCIDENT

FILE

Accident File X-Ref

SAS Contents	1975-2007 Reference Gui	ide		C	20 oding and Validation Manu	007 ial
Variable (Bold)	Heading	Page :	#	<u> </u>	Name I	Page
ALIGNMNT (1975 and later)	Roadway Alignment		A-55	A24	Roadway Alignment	107
ARR_HOUR (1975 to 1998) (19	Time 99 and later)		A-71	A38	Arrival Time EMS	145
ARR_MIN (1975 to 1998) (19	Time 99 and later)		A-71	A38	Arrival Time EMS	145
Arterials	Federal Aid System or Roadway Function Cla		, A-58			
Blacktop (Bituminous)	Roadway Surface Cond	ition	A-64			
CF1 (1975 to 1981) (19	Related Factors Crash L 82 and later)	.evel	A-45	A39	Related Factors - Accident Level	149
CF2 (1975 to 1981) (19	Related Factors Crash L 82 and later)	evel	A-45	A39	Related Factors - Accident Level	149
CF3 (1975 to 1981) (19	Related Factors Crash L 82 and later)	evel	A-45	A39	Related Factors - Accident Level	149
CITY (1975 and later)	City/County		A-2	A7	City	29
CL_TWAY	Roadway Function Clas	S	A-56	A12	Route Signing	45
(1975 to 1980) (19	81 - Data not available) (1982 to	o 1986) (1987	7 and later -	- see R	OUTE)	
Collector	Roadway Function Clas	S	A-56			
College/ University	Special Jurisdiction		A-67			
Concrete	Roadway Surface Cond	ition	A-64			
Construction	Construction/Maintenan	ce Zone	A-3			
COUNTY (1975 and later)	City/County	A-2	, P-17	A6	County	29

SAS Contents	1975-2007 Reference Guide	ı.	С	20 oding and Validation Manu	007 ıal
Variable (Bold)	Heading Pa	ige #	ľ	Name I	Page
County Road	Roadway Function Class, ROUTE	A-56			
Curved	Roadway Alignment	A-55			
<u>C_M_ZONE</u> (1975 to 1979 – Da	Construction/Maintenance 2 ata not available) (1980 to 1981) (19		A28	Construction/Maintenance Zone	115
DAY (1975 and later)	Date (of the accident/crash)	A-4, P-18	A8	Accident Date	31
Day of Holiday	Date (of the accident/crash) (Continued)	A-4			
DAY_WEEK (1975 and later)	Date (of the accident/crash)	A-4	A8	Accident Date	31
Day vs. Night	Light Condition	A-34			
Divided Highway	Trafficway Flow	A-76			
DRUNK_DR (1975 and later)	Drunk Driver		A-9		
Dry	Roadway Surface Condition	n A-64			
Fatality counts by Vehicle attrib	Fatality Counts	A-11			
FATALS 1975 and later)	Fatalities	A-10			
FED_AID (1975 to 1977 – Da	Federal Aid System ata not available) (1978 to 1981 – se	A-12 e TA_1_CL) (198		National Highway System 5) (1987 to 1993) (1994 and later – see NH	37 S)
Fog	Atmospheric Conditions or Related Factors Crash Level (Continued), (01)	A-1, A-45			
Frontage Road	Roadway Function Class, ROUTE	A-56			

SAS Contents	1975-2007 Reference Guid	de	Coding and Valida	2007 ation Manual
Variable (Bold)	Heading I	Page #	Name	Page
Grade	Roadway Profile	A-63		
Hail	Atmospheric Conditions	A-1		
HARM EV (1975 to 1981) (19	Harmful Event A 982 to 2003) (2004 to 2006)	\-16, V-35, P-28	A17 First Harmful Event	61
Head-On	Manner of Collision	A-35		
Highway, U.S	Roadway Function Class Route	, A-56		
Hill crest	Roadway Profile	A-63		
HIT_RUN (1975 to 1976) (19	Hit-and-Run 977 to 1981) (1982 and later)	A-32, V-52	A33 Hit-and-Run	129
Holiday	Date (of the accident/crash) (Continued)	A-4		
HOSP HR (1975 to 1986 – D	Time ata not available) (1987 to 1998)	A-71 (1999 and later)	A38 EMS Time at Hospi	ital 145
HOSP MN (1975 to 1986 – D	Time ata not available) (1987 to 1998)	A-71 (1999 and later)	A38 EMS Time at Hospi	tal 145
HOUR (1975 to 1998) (19	Time 1999 and later)	A-71, P-89	A9 Accident Time	35
Ice	Roadway Surface Condit	ion A-64		
Indian Reservation	Special Jurisdiction	A-67		
Interchange	Relation to Junction	A-48		
Intersection	Relation to Junction	A-48		
Interstate	Federal Aid System or Roadway Function Class	A-12, A-56		
LAND_USE (1975 to 1980) (19	Roadway Function Class (Continued) 981 to 1986) (1987 and later – see			

2007

SAS 1975-2007 **Coding and Validation Manual Reference Guide Contents**

Variable

(Bold)	Heading	Page #	ŧ	N	lame	Page
LATITUDE (1975 to 1998 – Da	Global Position ata not available) (1999 and late	er)	A-14	A15	Global Position	55
LGT_COND (1975 to 1979) (19	Light Condition 80 and later)		A-34	A31	Light Condition	125
Level	Roadway Profile		A-63			
LONGITUD (1975 to 1998 – Da	Global Position (Continuate not available) (1999 and late		A-15	A15	Global Position	55
Maintenance	Construction/Maintenar	ice Zone	A-3			
MAN_COLL (1975 to 1977) (19	Manner of Collision 78 to 2001) (2002 and later)	A-35, V-62,	P-50	A18	Manner of Collision	77
Median	Relation to Trafficway		A-50			
Merging Files	State Case		A-70			
MILEPT (1975 to 1981 – Da	Milepoint ata not available) (1982 and late	er)	A-40	A14	Milepoint	53
Military	Special Jurisdiction		A-67			
MINUTE (1975 TO 1998) (1	Time 999 and later)	A-71,	P-89	A9	Accident Time	35
Mist	Atmospheric Conditions	.	A-1			
MONTH (1975 and later)	Date (of the accident/crash)	A-4, V-18,	P-18	A8	Accident Date	31
Municipality	Roadway Function Clas	SS,	A-56			
National Highway System	Federal Aid System		A-12			
National Park Service	Special Jurisdiction		A-67			
Highway System National	Federal Aid System					

SAS 1975-2007 2007 Contents Reference Guide Coding and Validation Manual

Variable

(Bold)	Heading	Page	#	N	lame	Page
	Federal Aid System ta not available) (1978 to 1981	- see TA_1	A-12 _CL) (1982		National Highway System – see FED_AID) (1987 to 1993 – see FI	37 ED_AID)
(1994 and later) Night vs Day	Light Condition		A-34			
NOT_HOUR (1975 to 1997) (199	Time 98 and later)		A-71	A36	Notification Time EMS	137
NOT_MIN (1975 to 1997) (199	Time 98 and later)		A-71	A36	Notification Time EMS	137
NO_LANES (1975 to 1979) (198	Number of Lanes 80 and later)		A-42	A22	Number of Travel Lanes	101
One Way Traffic	Trafficway Flow		A-76			
Outside Right-of-way	Relation to Trafficway		A-50			
PAVE_TYP (1975 and later)	Roadway Surface Cond	dition	A-64	A26	Roadway Surface Type	111
PEDS (1975 to 1990 – Da	Non-Motorist Forms Submitted ata not available) (1991 and late		A-42 A		Number of Forms Submitted 2 For Persons Not in Motor Vehicle	21 es
PERSONS (1975 to 1981) (198	Person Forms Submitte	ed	A-43	A5	Number of Person Forms Submitted	27
Police Pursuit	Related Factors Crash Level (20)		A-45			
PROFILE (1975 to 1981) (198	Roadway Profile 82 and later)		A-63	A25	Roadway Profile	109
RAIL (1975 to 1978 – Da	Rail Grade Crossing Ide ata not available) (1979 and late		A-44	A35	Rail Grade Crossing Identifier	135
Railroad Grade Crossings	Traffic Control Devices (Continued)		A-73			

2007

Cantonto	Deference Cuide			•	ading and Validation Ma	2001
Contents	Reference Guide	•		C	oding and Validation Ma	inuai
Variable (Bold)	Heading Pa	ige	#	N	Name	<u>Page</u>
Rain	Atmospheric Conditions or Related Factors Crash Level Continued, (01)	A- <i>'</i>	1, A-48			
Rear-End	Manner of Collision		A-35			
REL JUNC (1975 to 1990) (19	Relation to Junction 91 and later)		A-48	A19	Relation to Junction	83
REL_ROAD (1975 to 1997) (19	Relation to Trafficway 98 and later)		A-50	A20	Relation to Trafficway	91
Roadside	Relation to Trafficway		A-50			
Road Type	Federal Aid System or Roadway Function Class	A-12	2, A-58			
ROAD FLO	Trafficway Flow (Continued)	7 to 2000	A-76		(2002 and later one TRAE ELO)	
(1975 to 1981) (19	82 to 1986 – see TWAY_FLO) (198	7 to 2002	2 – see TRA	F_FLO)	(2003 and later – see TRAF_FLO)	
ROAD_FNC (1975 to 1980 – Da	Roadway Function Class ata not available) (1981 to 1986) (19		6, P-76	A11	Roadway Function Class	39
(1010 to 1000 De	(100 to 1000) (100 to 1000) (10	or and i	atory			
ROUTE (1975 to 1980 – se	Roadway Function Class e CL_TWAY) (1981 – Data not avai	lable) (1	A-56 982 to 1986		Route Signing CL_TWAY) (1987 and later)	45
Rural (See LAND_U	Roadway Function Class JSE)		A-56			
Sag (the opposite	Roadway Profile of hill)		A-63			
SCH_BUS (1975 to 1976 – Da	SchoolBus-Related ata not available) (1977 and later)	A-6	5, P-79	A34	School-Bus-Related	133
School Zone	Related Factors Crash Level (21) (since 1995) or Traffic Control Devices		5, A-77			
Shoulder (roadway)	Relation to Trafficway		A-50			
Sleet	Atmospheric Conditions		A-1			

SAS

1975-2007

SAS Contents	1975-2007 Reference Guide Coding and Validation I										
Variable (Bold)	Heading	Page	#	ı	Name	<u>Page</u>					
-		•									
Snow	Atmospheric Conditions or Related Crash Level (Contin Roadway Surface	d Factors ued), (01)									
SP_JUR (1975 and later)	Special Jurisdiction		A-67	A16	Special Jurisdiction	59					
SP_LIMIT (1975 to 1976) (19	Speed Limit 77 to 1978) (1979) (1980 and	later)	A-68	A23	Speed Limit	103					
STATE (1975 and later)	State		A-69	A1	State Number	17					
State Highway	Roadway Function Cla	ISS,	A-56								
Stop Light/Sigr	Traffic Control Devices	5	A-73								
Straight	Roadway Alignment		A-55								
ST CASE (1975 and later)	State Case		A-70	A1	State Number	17					
SUR_COND (1975 and later)	Roadway Surface Con	dition	A-64	A27	Roadway Surface Condition	113					
<u>TA_1_CL</u>	Federal Aid System (Continued)		A-13	A10	National Highway System	37					
(1975 to 1977 – da (1994 and later – s		1) (1982 to 19	986 – see FE	D_AID)	(1987 to 1993 – see FED_AID)						
TRAF_FLO (1975 to 1981 – se	Trafficway Flow se ROAD_FLO) (1982 to 1986	– see TWAY	A-76 ′_FLO) (1987		Trafficway Flow) (2003 and later)	99					
Township	Roadway Function Cla ROUTE	iss,	A-56								
TRA_CONT (1975 to 1981) (19	Traffic Control Devices 82 and later)	3	A-73	A29	Traffic Control Device	117					
TWAY_FLO (1975 to 1981 – se	Trafficway Flow ee ROAD_FLO) (1982 to 1986) (1987 to 200	A-76 02 – see TRA	A21 .F_FLO)	Trafficway Flow (2003 and later – see TRAF_FLO)	99					
TWAY_ID (1975 to 1981 – da	Trafficway Identifier ata not available) (1982 to 199	7) (1998 and	A-77 later)	A13	Trafficway Identifier	49					

SAS Contents	1975-2007 Reference Gui	ide		C	oding and Validation Ma	2007 anual
Variable (Bold)	Heading	Page	#	N	lame	Page
TWAY_ID2 (1975 to 2003 – da	Trafficway Identifier ta not available) (2004 and later	r)	A-77	A13	Trafficway Identifier	49
T_CONT_F (1975 to 1981 – da	Traffic Control Device Functioning Also see: I Factors Crash Level ((ROADWAY FEATU ta not available) (1982 and later	Related Continue <i>IRE</i> S)	'3, A-45 d)	A30	Traffic Control Device Function	oning 123
Urban (See LAND_U	Roadway Function Clas ISE)	s	A-56			
Utility	Construction/ Maintenar	nce Zone	A-3			
U.S. Highway	Roadway Function Clas	s,	A-56			
VEHICLES (1975 – no data co	Vehicle Forms Submitte (number of) <i>(Continued</i> llection) (1976 to 1981) (1982 a	d)	'9, V-98 o data collec	A4	Number of Vehicle Forms	23
VE FORMS (1975 – no data co	Vehicle Forms Submitte	V-9	A-79, 7, P-93	A4	Number of Vehicle Forms Submitted	23
VE_TOTAL (2005 and later)	Vehicle Forms Submitte	d	A-79			
WEATHER1 (1975 to 1979) (198	Atmospheric Conditions 30 to 1981) (1982 and later)		A-1	A32	Atmospheric Condition	127
WEATHER2 (1975 to 1979) (198	Atmospheric Conditions 30 to 1981) (1982 and later)		A-1	A32	Atmospheric Condition	127
Wet	Roadway Surface Cond	ition	A-64			
Work Zone	Construction/Maintenan	ce Zone	A-3			
YEAR (1975 to 1997) (198	Date (of the accident/crash) 98 and later)		A-4	A8	Accident Date	31
Yield Sign	Traffic Control Devices		A-73			

This is a note for the table/matrix below. This note applies to all three tables/matrices, i.e., the Accident file table/matrix, the Vehicle file table/matrix, and the Person file table/matrix.

The first column under which the letter "A" appears is the first year that variable was coded. If the letter "A" appears across the row there have been no significant changes in the way in which the variable has been coded. If the letter "B" appears in a row, there has been a significant change in the way the variable has been coded. The first column, which contains the letter "B," indicates which year the first change was made. The letter "C" indicates the year the second change was made, and so on.

	1	1	1	1	1	1	1	1	1	1	1	1	1	1	1	1	1	1	1	1	1	1	1	1	1	2	2	2	2	2	2	2	2
	9	9 7	9	9 7	9 7	9	9	9 8	9 8	9 8	9	9	9	9	9	9	9	9	9	9	9	9	9	9	9	0	0	0	0	0	0 0	0 0	0
Variable	5	6	7	8	9	0	1	2	3	4	5	6	7	8	9	0	1	2	9	9	9	6	7	9	9	0	1	2	3	4	5	6	7
ALIGNMNT	Α	Α	Α	Α	Α	Α	Α	Α	Α	Α	Α	Α	Α	Α	Α	Α	Α	Α	Α	Α	Α	Α	Α	Α	Α	Α	Α	Α	Α	Α	Α	Α	Α
ARR_HOUR	Α	Α	Α	Α	Α	Α	Α	Α	Α	Α	Α	Α	Α	Α	Α	Α	Α	Α	Α	Α	Α	Α	Α	Α	В	В	В	В	В	В	В	В	В
ARR_MIN	Α	Α	Α	Α	Α	Α	Α	Α	Α	Α	Α	Α	Α	Α	Α	Α	Α	Α	Α	Α	Α	Α	Α	Α	В	В	В	В	В	В	В	В	В
CF1, CF2, CF3	Α	Α	Α	Α	Α	Α	Α	В	В	В	В	В	В	В	В	В	В	В	В	В	В	В	В	В	С	С	С	С	С	С	С	D	D
CITY	Α	Α	Α	Α	Α	Α	Α	Α	Α	Α	Α	Α	Α	Α	Α	Α	Α	Α	Α	Α	Α	Α	Α	Α	Α	Α	Α	Α	Α	Α	Α	Α	Α
CL_TWAY	Α	Α	Α	Α	Α	Α	-	В	В	В	В	В	-	-	-	-	-	-	-	-	-	-	-	-	-	-	-	-	-		-	-	-
COUNTY	Α	Α	Α	Α	Α	Α	Α	Α	Α	Α	Α	Α	Α	Α	Α	Α	Α	Α	Α	Α	Α	Α	Α	Α	Α	Α	Α	Α	Α	Α	Α	Α	Α
C_M_ZONE	-	-	-	-	-	Α	Α	В	В	В	В	В	В	В	В	В	В	В	В	В	В	В	В	В	В	В	В	В	В	В	В	В	В
DAY	Α	Α	Α	Α	Α	Α	Α	Α	Α	Α	Α	Α	Α	Α	Α	Α	Α	Α	Α	Α	Α	Α	Α	Α	Α	Α	Α	Α	Α	Α	Α	Α	Α
DAY_WEEK	Α	Α	Α	Α	Α	Α	Α	Α	A	Α	A	Α	Α	Α	Α	A	Α	A	Α	Α	Α	Α	Α	Α	Α	Α	A	Α	Α	ĻΑ	A	A	Α
DRUNK_DR	Α	Α	Α	Α	Α	Α	Α	Α	A	Α	A	Α	Α	Α	Α	Α	Α	Α	Α	Α	Α	Α	Α	Α	Α	Α	Α	Α	Α	A	A	A	Α
FATALS	Α	Α	Α	Α	Α	Α	Α	Α	Α	Α	A	Α	Α	Α	Α	Α	Α	Α	Α	Α	Α	Α	Α	Α	Α	Α	Α	Α	Α	Α	Α	Α	Α
FED_AID	-	-	-	-	-	-	-	Α	Α	Α	Α	Α	В	В	В	В	В	В	В	-	-	-	-	-	-	-	-	-	-	-	-	-	-
HARM_EV	Α	Α	Α	Α	Α	Α	Α	В	В	В	В	В	В	В	В	В	В	В	С	D	D	E	F	F	F	F	F	F	F	G	H	Н	Н
HIT_RUN	Α	Α	В	В	В	В	В	С	С	С	С	С	С	С	С	С	С	С	С	С	С	С	С	С	С	С	С	D	E	F	F	F	F
HOSP_HR	-	-	-	-	-	-	-	-	-	-	-	-	Α	Α	Α	Α	Α	Α	Α	Α	Α	Α	Α	Α	В	В	В	В	В	В	В	В	В
HOSP_MIN	-	-	-	-	-	-	ļ-	-	ļ-	-	ļ-	-	A	Α	Α	Α	Α	Α	Α	Α	Α	Α	Α	Α	В	В	В	В	В	В	В	В	В
HOUR	Α	Α	Α	Α	Α	Α	Α	Α	A	Α	A	Α	Α	Α	Α	Α	Α	Α	Α	Α	Α	Α	Α	Α	Α	Α	Α	Α	Α	A	A	A	Α
LAND_USE	Α	Α	Α	Α	Α	Α	Α	Α	Α	Α	Α	Α	-	-	-	-	-	-	-	-	-	-	-	-	-	-	-	-	-	ļ-	-	-	-
LATTITUDE	-	-	-	-	-	-	-	-	-	-	-	-	-	-	-	-	-	-	-	-	-	-	-	-	Α	Α	Α	Α	Α	Α	Α	A	Α

	FARS ACCIDENT FILE VARIABLES																																
																	Yea																
	1 9 7	1 9 7	1 9 7	1 9 7	1 9 7	1 9 8	1 9 9	2 0 0																									
Variable	5	6	7	8	9	0	1	2	3	4	5	6	7	8	9	0	1	2	3	4	5	6	7	8	9	0	1	2	3	4	5	6	7
LGT_COND	Α	Α	Α	Α	Α	В	В	В	В	В	В	В	В	В	В	В	В	В	В	В	В	В	В	В	В	В	В	В	В	В	В	В	В
LONGITUD	-	-	-	-	-	-	-	-	-	-	-	-	-	-	-	-	-	-	-	-	-	-	-	-	Α	Α	Α	Α	Α	Α	Α	Α	Α
MAN_COLL	Α	Α	Α	В	В	В	В	В	В	В	В	В	В	В	В	В	В	В	В	В	В	В	В	В	В	В	В	С	С	С	С	С	С
MILEPT	-	-	-	-	-	-	-	Α	Α	Α	Α	Α	Α	Α	Α	Α	Α	Α	Α	Α	Α	Α	Α	Α	Α	Α	Α	Α	Α	Α	Α	Α	Α
MINUTE	Α	Α	Α	Α	Α	Α	Α	Α	Α	Α	Α	Α	Α	Α	Α	Α	Α	Α	Α	Α	Α	Α	Α	Α	Α	Α	Α	Α	Α	Α	Α	Α	Α
MONTH	Α	Α	Α	Α	Α	Α	Α	Α	Α	Α	Α	Α	Α	Α	Α	Α	Α	Α	Α	Α	Α	Α	Α	Α	Α	Α	Α	Α	Α	Α	Α	Α	Α
NHS	-	-	-	-	-	-	-	-	-	-	-	-	-	-	-	-	-	-	-	Α	Α	Α	Α	Α	Α	Α	Α	Α	Α	Α	Α	Α	Α
NOT HOUR	Α	Α	Α	Α	Α	Α	Α	Α	Α	Α	Α	Α	Α	Α	Α	Α	Α	Α	Α	Α	Α	Α	Α	Α	Α	Α	Α	Α	Α	Α	Α	Α	Α
NOT_MIN	Α	Α	Α	Α	Α	Α	Α	Α	Α	Α	Α	Α	Α	Α	Α	Α	Α	Α	Α	Α	Α	Α	Α	Α	Α	Α	Α	Α	Α	Α	Α	Α	Α
NO_LANES	Α	Α	Α	Α	Α	В	В	В	В	В	В	В	В	В	В	В	В	В	В	В	В	В	В	В	В	В	В	В	В	В	В	В	В
PAVE_TYP	Α	Α	Α	Α	Α	Α	Α	Α	Α	Α	Α	Α	Α	Α	Α	Α	Α	Α	Α	Α	Α	Α	Α	Α	Α	Α	Α	Α	Α	Α	Α	Α	Α
PEDS	-	-	-	-	-	-	-	-	-	-	-	-	-	-	-	-	Α	Α	Α	Α	Α	Α	Α	Α	Α	Α	Α	Α	Α	Α	Α	Α	Α
PERSONS	Α	Α	Α	Α	Α	Α	Α	В	В	В	В	В	В	В	В	В	В	В	В	В	В	В	В	В	В	В	В	В	В	В	В	В	В
PROFILE	Α	Α	Α	Α	Α	Α	Α	В	В	В	В	В	В	В	В	В	В	В	В	В	В	В	В	В	В	В	В	В	В	В	В	В	В
RAIL	-	-	-	-	Α	Α	Α	Α	Α	Α	Α	Α	Α	Α	Α	Α	Α	Α	Α	Α	Α	Α	Α	Α	Α	Α	Α	Α	Α	Α	Α	Α	Α
REL_JUNC	Α	Α	Α	Α	Α	Α	Α	Α	Α	Α	Α	Α	Α	Α	Α	Α	В	В	В	В	В	В	В	В	В	В	В	В	С	С	С	С	С
REL_ROAD	Α	Α	Α	Α	Α	Α	Α	Α	Α	Α	Α	Α	Α	Α	Α	Α	Α	Α	Α	Α	Α	Α	Α	В	В	В	С	С	С	С	С	С	С
ROAD_FLO	Α	Α	Α	Α	Α	Α	Α	-	-	-	-	-	-	-	-	-	-	-	-	-	-	-	-	-	-	-	-	-	-	-	-	-	-
ROAD_FNC	-	-	-	-	-	-	Α	Α	Α	Α	Α	Α	В	В	В	В	В	В	В	В	В	В	В	В	В	В	В	В	В	В	В	В	В
ROUTE	-	-	-	-	-	-	-	-	-	-	-	-	Α	Α	Α	Α	Α	Α	Α	Α	Α	Α	Α	Α	Α	Α	Α	Α	Α	Α	Α	Α	Α
SCH_BUS	-	-	Α	Α	Α	Α	Α	Α	Α	Α	Α	Α	Α	Α	Α	Α	Α	Α	Α	Α	Α	Α	Α	Α	Α	Α	Α	Α	Α	Α	Α	Α	Α
SP_JUR	Α	В	С	С	С	С	С	С	С	С	С	С	С	С	С	С	С	С	С	С	С	С	С	С	С	С	С	С	С	С	С	С	С
SP_LIMIT	Α	Α	В	В	С	D	D	D	D	D	D	D	D	D	D	D	D	D	D	D	D	D	D	D	D	D	D	D	D	D	D	D	D
STATE	Α	Α	Α	Α	Α	Α	Α	Α	Α	Α	Α	Α	Α	Α	Α	Α	Α	Α	Α	Α	Α	Α	Α	Α	Α	Α	Α	Α	Α	В	В	В	В
ST_CASE	Α	Α	Α	Α	Α	Α	Α	Α	Α	Α	Α	Α	Α	Α	Α	Α	Α	Α	Α	Α	Α	Α	Α	Α	Α	Α	Α	Α	Α	Α	Α	Α	Α
SUR_COND	Α	Α	Α	Α	Α	Α	Α	Α	Α	Α	Α	Α	Α	Α	Α	Α	Α	Α	Α	Α	Α	Α	Α	Α	Α	Α	Α	Α	Α	Α	Α	Α	В
TA_1_CL	-	-	-	Α	Α	Α	Α	-	-	-	-	-	-	-	-	-	-	-	-	-	-	-	-	-	-	-	-		-	-	-	-	-
TRAF_FLO	-	-	-	-	-	-	-	-	-	-	-	-	Α	Α	Α	Α	Α	Α	Α	Α	Α	Α	Α	Α	Α	Α	В	В	С	С	С	С	С
TRA_CONT	Α	Α	Α	Α	Α	Α	Α	В	В	В	В	В	В	В	В	В	В	В	В	В	В	В	В	В	В	В	В	С	С	С	С	С	С
TWAY_FLO	-	-	-	-	-		-	Α	Α	Α	Α	Α	-	-	-	-	-	-	-	-	-	-	-	-	-	-	-	-	-	-		-	-

										F	AR	S A	CCI	DEN	IT F	ILE	VA	RIA	BLE	ES													
		Year																															
	1	1	1	1	1	1	1	1	1	1	1	1	1	1	1	1	1	1	1	1	1	1	1	1	1	2	2	2	2	2	2	2	2
	9	9	9	9	9	9	9	9	9	9	9	9	9	9	9	9	9	9	9	9	9	9	9	9	9	0	0	0	0	0	0	0	0
Variable	7	'	7	7	7	8	8	8	8	8	8	8	8	8	8	9	9	9	9	9	9	9	9	9	9	0	0	0	0	0	0	0	0
	5	6	/	8	9	0	1	2	3	4	5	6	/	8	9	0	1	2	3	4	5	6	/	8	9	0	1	2	3	4	5	6	1
TWAY_ID	-	-	-	-	-	-	-	Α	Α	Α	Α	Α	Α	Α	Α	Α	Α	Α	Α	Α	Α	Α	Α	В	В	В	В	В	С	С	С	С	С
TWAY_ID2	-	-	-	-	-	-	-	-	-	-	-	-	-	-	-	-	-	-	-	-	-	-	-	-	-	-	-	-	-	С	С	С	С
T_CONT_F	-	-	-	-	-	-	-	Α	Α	Α	Α	Α	Α	Α	Α	Α	Α	Α	Α	Α	Α	Α	Α	Α	Α	Α	Α	Α	Α	Α	Α	Α	Α
VEHICLES	-	Α	Α	Α	Α	Α	Α	-	-	-	-	-	-	-	-	-	-	-	-	-	-	-	-	-	-	-	-	-	-	-	-	-	-
VE_FORMS	-	Α	Α	Α	Α	Α	Α	В	В	В	В	В	В	В	В	В	В	В	В	В	В	В	В	В	В	В	В	В	В	В	В	В	В
VE_TOTAL																																Α	Α
WEATHER	Α	Α	Α	Α	Α	В	В	С	С	С	С	С	С	С	С	С	С	С	С	С	С	С	С	С	С	С	С	С	С	С	С	С	-
WEATHER1	- 1	-	-	-	-	-	-	-	-	-	-	-	-	-	-	-	-	-	-	-	-	-	-	-	-	-	-	-	-	-	-	-	Α
WEATHER2	-	-	-	-	-	-	-	-	-	-	-	-	-	-	-	-	-	-	-	-	-	-	-	-	-	-	-	-	-	-	-	-	Α
YEAR	Α	Α	Α	Α	Α	Α	Α	Α	Α	Α	Α	Α	Α	Α	Α	Α	Α	Α	Α	Α	Α	Α	Α	В	В	В	В	В	В	В	В	В	В

Atmospheric Conditions

2007 and later

Variable = WEATHER1 or WEATHER2

Element = Blank

0 – No Additional Atmospheric Conditions1 – Clear/Cloud (No Adverse Conditions)

2 - Rain (Mist) 3 - Sleet (Hail)

4 - Snow or Blowing Snow
5 - Fog, Smog, Smoke
6 - Severe Crosswinds
7 - Blowing Sand, Soil, Dirt

8 - Other 9 - Unknown

1982 and 2006

Variable = WEATHER

Element = Blank

1 - No Adverse Atmospheric Conditions

2 - Rain (Mist) 3 - Sleet (Hail) 4 - Snow

5 - Fog

6 - Rain and Fog 7 - Sleet and Fog

8 - Other: Smog, Smoke, Blowing Sand or Dust

9 - Unknown

1980 to 1981

Variable = WEATHER

Element = 1 - Normal

2 - Rain

3 - Sleet 4 - Snow

5 - Fog

8 - Other: Smog, Smoke, Blowing Sand or Dust

9 - Unknown

(Continued on Next Page)

1975 to 1979

Variable = WEATHER

Element = 1 - Clear

2 - Rain

3 - Sleet

4 - Snow

7 - Cloudy

9 - Unknown

Note: The original documentation for 1979 and earlier data are not consistent with the current data file structure. The codes above will provide the desired results.

See Roadway Surface Conditions

City/County

1975 and later

Variable = CITY

Element = Blanks

0000 - Not Applicable

0001-9996 - Use GSA Geographical Codes

9997 - Other 9999 - Unknown

Variable = COUNTY

Element = Blanks

000 - Not Applicable

001-996 - Use GSA Geographical Codes

997 - Other 999 - Unknown

Note: GSA geographical codes are some what stable. Occasionally one code will be divided into two codes.

If you need a copy of the current city/county codes contact GSA at 202-501-0176 or 202-219-0077.

Construction/Maintenance Zone

The construction/maintenance zone variable identifies crashes that occurred in a construction or maintenance zone. Use of the codes does not imply that the crash was caused by the construction or maintenance activity or zone.

1982 and later

Variable = C M ZONE

Element = Blank

0 - None

This element is used when it is reasonably certain that elements "1-4" do not apply.

1 - Construction

This element indicates that the crash occurred in the vicinity of highway construction activity or within an area marked by signs, barricades, or other devices as a highway construction zone. Highway construction includes construction of appurtenances such as guardrails or ditches, surveying activity, installation of utilities within the right-of-way, etc. The use of this element does not imply that the crash was caused by the construction activity or zone.

2 - Maintenance

This element indicates that the crash occurred in the vicinity of highway maintenance activity or within an area marked by signs, barricades, or other devices as a highway maintenance zone. Highway maintenance includes pavement marking, painting guardrail, cleaning ditches, mowing grass, etc.

3 - Utility

This element indicates that the crash occurred in the vicinity of utility work such as electrical work within the right-of-way. The utility company must perform the work.

4 - Work Zone, Type Unknown

This element is used when there is insufficient information to distinguish between construction, maintenance and utility.

1980 to 1981

Variable = C_M_ZONE

Element = 0 - None

- 1 Construction
- 2 Maintenance
- 3 Construction or Maintenance

1975 to 1979

Variable = C_M_ZONE

The variable exists in the data sets but has not been initialized. The data was not collected.

Date

1975 and later

Variable = DAY (Also in the PERSON file)

Element = 01-31 - The Day of the Month of the Crash

Variable = MONTH (Also in the PERSON file and since 1995 in the VEHICLE file)

Element = 01-12 - The Month of the Crash 1 = January ... 12 = December

Variable = DAY_WEEK (This variable has been calculated based on the year, month, and day)

Element = 1 - Sunday

2 - Monday

3 - Tuesday

4 - Wednesday

5 - Thursday

6 - Friday

7 - Saturday

9 - Unknown

Problems have arisen when using the DAY_WEEK variable in files from the years 1983-1985.

1998 and later

Variable = YEAR

Element = The year in which the crash took place. (4 digits, i.e., 1999)

1975 to 1997

Variable = YEAR

Element = The year in which the crash took place. (2 digits, i.e., 87)

(Continued on Next Page)

Date (of the accident/crash) (Continued)

NHTSA'S TIME OF DAY / D	AY OF WEEK CONVENTION
Classification	Data Year and Code
Time of Day	1975-later HOUR (<i>Military</i>)
Daytime (6 a.m. – 5:59 p.m.)	6-17
Nighttime (6 p.m. – 5:59 a.m.)	0-5, 18-24
Unknown	99
Day of Week	DAY_WEEK w/ HOUR
Weekday 6 a.m. Monday thru 5:59 p.m. Friday	(DAY_WEEK=2 and 6<=HOUR<=23) or (DAY_WEEK in (3,4,5)) or (DAY_WEEK =6 and (0<= HOUR <=17 or HOUR 24))
Weekend 6 p.m. Friday thru 5:59 a.m. Monday	(DAY_WEEK =6 and 18<= HOUR <=23) or (DAY_WEEK in (1,7)) or (DAY_WEEK =2 and (0<= HOUR <=5 or HOUR 24))
Unknown	(DAY_WEEK =9) or (DAY_WEEK in (2,6) and HOUR =99)

Holidays - Note: The length of a "FARS holiday" depends on the day on which the holiday occurs. NHTSA uses the following times for holiday analysis:

DAY OF HOLIDAY TIME PERIOD USED FOR ANALYSIS

Sunday or Monday

Tuesday

6 p.m. Friday to 5:59 a.m. Tuesday

6 p.m. Friday to 5:59 a.m. Wednesday

Wednesday

6 p.m. Tuesday to 5:59 a.m. Thursday

Thursday

6 p.m. Wednesday to 5:59 a.m. Monday

Friday or Saturday

6 p.m. Thursday to 5:59 a.m. Monday

The following table gives the holiday periods from 1982 to 2004. The number of whole days in the holiday period is shown in parentheses.

(Continued on Next Page)

Date (of the accident/crash) (Continued)

YEAR	NEW YEAR'S DAY	MEMORIAL DAY	FOURTH OF JULY	LABOR DAY	THANKSGIV ING DAY	CHRISTMAS DAY
1982	6 p.m. Thu.	6 p.m. Fri.	6 p.m. Fri.	6 p.m. Fri.	6 p.m. Wed.	6 PM Thu.
	12/31/1981 to	05/28/1982 to	07/02/1982 to	09/03/1982 to	11/24/1982 to	12/23/1982 to
	5:59 a.m. Mon.	5:59 a.m. Tue.	5:59 a.m. Tue.	5:59 a.m. Tue.	5:59 a.m. Mon.	5:59 a.m. Mon.
	01/04/1982 (3)	06/01/1982 (3)	07/06/1982 (3)	09/07/1982 (3)	11/29/1982 (4)	12/27/1982 (3)
1983	6 p.m. Thu.	6 p.m. Fri.	6 p.m. Fri.	6 p.m. Fri.	6 p.m. Wed.	6 p.m. Fri.
	12/30/1982 to	05/27/1983 to	07/01/1983 to	09/02/1983 to	11/23/1983 to	12/23/1983 to
	5:59 a.m. Mon.	5:59 a.m. Tue.	5:59 a.m. Tue.	5:59 a.m. Tue.	5:59 a.m. Mon.	5:59 a.m. Tue.
	01/03/1983 (3)	05/31/1983 (3)	07/05/1983 (3)	09/06/1983 (3)	11/28/1983 (4)	12/27/1983 (3)
1984	6 p.m. Fri.	6 p.m. Fri.	6 p.m. Tue.	6 p.m. Fri.	6 p.m. Wed.	6 p.m. Fri.
	12/30/1983 to	05/25/1984 to	07/03/1984 to	08/31/1984 to	11/21/1984 to	12/21/1984 to
	5:59 a.m. Tue.	5:59 a.m. Tue.	5:59 a.m. Thu.	5:59 a.m. Tue.	5:59 a.m. Mon.	5:59 a.m. Wed.
	01/03/1984 (3)	05/29/1984 (3)	07/05/1984 (1)	09/04/1984 (3)	11/26/1984 (4)	12/26/1984 (4)
1985	6 p.m. Fri.	6 p.m. Fri.	6 p.m. Wed.	6 p.m. Fri.	6 p.m. Wed.	6 p.m. Tue.
	12/28/1984 to	05/24/1985 to	07/03/1985 to	08/30/1985 to	11/27/1985 to	12/24/1985 to
	5:59 a.m. Wed.	5:59 a.m. Tue.	5:59 a.m. Mon.	5:59 a.m. Tue.	5:59 a.m. Mon.	5:59 a.m. Thu.
	01/02/1985 (4)	05/28/1985 (3)	07/08/1985 (4)	09/03/1985 (3)	12/02/1985 (4)	12/26/1985 (1)
1986	6 p.m. Tue.	6 p.m. Fri.	6 p.m. Thu.	6 p.m. Fri.	6 p.m. Wed.	6 p.m. Wed.
	12/31/1985 to	05/23/1986 to	07/03/1986 to	08/29/1986 to	11/26/1986 to	12/24/1986 to
	5:59 a.m. Thu.	5:59 a.m. Tue.	5:59 a.m. Mon.	5:59 a.m. Tue.	5:59 a.m. Mon.	5:59 a.m. Mon.
	01/02/1986 (1)	05/27/1986 (3)	07/07/1986 (3)	09/02/1986 (3)	12/01/1986 (4)	12/29/1986 (4)
1987	6 p.m. Wed.	6 p.m. Fri.	6 p.m. Thu.	6 p.m. Fri.	6 p.m. Wed.	6 p.m. Thu.
	12/31/1986 to	05/22/1987 to	07/02/1987 to	09/04/1987 to	11/25/1987 to	12/24/1987 to
	5:59 a.m. Mon.	5:59 a.m. Tue.	5:59 a.m. Mon.	5:59 a.m. Tue.	5:59 a.m. Mon.	5:59 a.m. Mon.
	01/05/1987 (4)	05/26/1987 (3)	07/06/1987 (3)	09/08/1987 (3)	11/30/1987 (4)	12/28/1987 (3)
1988	6 p.m. Thu.	6 p.m. Fri.	6 p.m. Fri.	6 p.m. Fri.	6 p.m. Wed.	6 p.m. Fri.
	12/31/1987 to	05/27/1988 to	07/01/1988 to	09/02/1988 to	11/23/1988 to	12/23/1988 to
	5:59 a.m. Mon.	5:59 a.m. Tue.	5:59 a.m. Tue.	5:59 a.m. Tue.	5:59 a.m. Mon.	5:59 a.m. Tue.
	01/04/1988 (3)	05/31/1988 (3)	07/05/1988 (3)	09/06/1988 (3)	11/28/1988 (4)	12/27/1988 (3)
1989	6 p.m. Fri.	6 p.m. Fri.	6 p.m. Fri.	6 p.m. Fri.	6 p.m. Wed.	6 p.m. Fri.
	12/30/1988 to	05/26/1989 to	06/30/1989 to	09/01/1989 to	11/22/1989 to	12/22/1989 to
	5:59 a.m. Tue.	5:59 a.m. Tue.	5:59 a.m. Wed.	5:59 a.m. Tue.	5:59 a.m. Mon.	5:59 a.m. Tue.
	01/03/1989 (3)	05/30/1989 (3)	07/05/1989 (4)	09/05/1989 (3)	11/27/1989 (4)	12/26/1989 (3)
1990	6 p.m. Fri.	6 p.m. Fri.	6 p.m. Tue.	6 p.m. Fri.	6 p.m. Wed.	6 p.m. Fri.
	12/29/1989 to	05/25/1990 to	07/03/1990 to	08/31/1990 to	11/21/1990 to	12/21/1990 to
	5:59 a.m. Tue.	5:59 a.m. Tue.	5:59 a.m. Thu.	5:59 a.m. Tue.	5:59 a.m. Mon.	5:59 a.m. Wed.
	01/02/1990 (3)	05/29/1990 (3)	07/05/1990 (1)	09/04/1990 (3)	11/26/1990 (4)	12/26/1990 (4)
1991	6 p.m. Fri.	6 p.m. Fri.	6 p.m. Wed.	6 p.m. Fri.	6 p.m. Wed.	6 p.m. Tue.
	12/28/1930 to	05/24/1991 to	07/03/1991 to	08/30/1991 to	11/27/1991 to	12/24/1991 to
	5:59 a.m. Wed.	5:59 a.m. Tue.	5:59 a.m. Mon.	5:59 a.m. Tue.	5:59 a.m. Mon.	5:59 a.m. Thu.
	01/02/1991 (4)	05/28/1991 (3)	07/08/1991 (4)	09/03/1991 (3)	12/02/1991 (4)	12/26/1991 (1)
1992	6 p.m. Tue.	6 p.m. Fri.	6 p.m. Thu.	6 p.m. Fri.	6 p.m. Wed.	6 p.m. Thu.
	12/31/1991 to	05/22/1992 to	07/02/1992 to	09/04/1992 to	11/25/1992 to	12/24/1992 to
	5:59 a.m. Thu.	5:59 a.m. Tue.	5:59 a.m. Mon.	5:59 a.m. Tue.	5:59 a.m. Mon.	5:59 a.m. Mon.
	01/02/1992 (1)	05/26/1992 (3)	07/06/1992 (3)	09/08/1992 (3)	11/30/1992 (4)	12/28/1992 (3)

Date (of the accident/crash) (Continued)

YEAR	NEW YEAR'S DAY	MEMORIAL DAY	FOURTH OF JULY	LABOR DAY	THANKSGIV ING DAY	CHRISTMAS DAY
1993	6 p.m. Thu.	6 p.m. Fri.	6 p.m. Fri.	6 p.m. Fri.	6 p.m. Wed.	6 p.m. Thu.
	12/31/1992 to	05/28/1993 to	07/02/1993 to	09/03/1993 to	11/24/1993 to	12/23/1993 to
	5:59 a.m. Mon.	5:59 a.m. Tue.	5:59 a.m. Tue.	5:59 a.m. Tue.	5:59 a.m. Mon.	5:59 a.m. Mon.
	01/04/1993 (3)	06/01/1993 (3)	07/06/1993 (3)	09/07/1993 (3)	11/29/1993 (4)	12/27/1993 (3)
1994	6 p.m. Thu.	6 p.m. Fri.	6 p.m. Fri.	6 p.m. Fri.	6 p.m. Wed.	6 p.m. Fri.
	12/30/1993 to	05/27/1994 to	07/01/1994 to	09/02/1994 to	11/23/1994 to	12/23/1994 to
	5:59 a.m. Mon.	5:59 a.m. Tue.	5:59 a.m. Tue.	5:59 a.m. Tue.	5:59 a.m. Mon.	5:59 a.m. Tue.
	01/03/1994 (3)	05/31/1994 (3)	07/05/1994 (3)	09/06/1994 (3)	11/28/1994 (4)	12/27/1994 (3)
1995	6 p.m. Fri.	6 p.m. Fri.	6 p.m. Fri.	6 p.m. Fri.	6 p.m. Wed.	6 p.m. Fri.
	12/30/1994 to	05/26/1995 to	06/30/1995 to	09/01/1995 to	11/22/1995 to	12/22/1995 to
	5:59 a.m. Tue.	5:59 a.m. Tue.	5:59 a.m. Wed.	5:59 a.m. Tue.	5:59 a.m. Mon.	5:59 a.m. Tue.
	01/03/1995 (3)	05/30/1995 (3)	07/05/1995 (4)	09/05/1995 (3)	11/27/1995 (4)	12/26/1995 (3)
1996	6 p.m. Fri.	6 p.m. Fri.	6 p.m. Wed.	6 p.m. Fri.	6 p.m. Wed.	6 p.m. Tue.
	12/29/1995 to	05/24/1996 to	07/03/1996 to	08/30/1996 to	11/27/1996 to	12/24/1996 to
	5:59 a.m. Tue.	5:59 a.m. Tue.	5:59 a.m. Mon.	5:59 a.m. Tue.	5:59 a.m. Mon.	5:59 a.m. Thu.
	01/02/1996 (3)	05/28/1996 (3)	07/08/1996 (4)	09/03/1996 (3)	12/02/1996 (4)	12/26/1996 (1)
1997	6 p.m. Tue.	6 p.m. Fri.	6 p.m. Thu.	6 p.m. Fri.	6 p.m. Wed.	6 p.m. Wed.
	12/31/1996 to	05/23/1997 to	07/03/1997 to	08/29/1997 to	11/26/1996 to	12/24/1997 to
	5:59 a.m. Thu.	5:59 a.m. Tue.	5:59 a.m. Mon.	5:59 a.m. Tue.	5:59 a.m. Mon.	5:59 a.m. Mon.
	01/02/1997 (1)	05/27/1997 (3)	07/07/1997 (3)	09/02/1997 (3)	12/01/1997 (4)	12/29/1997 (4)
1998	6 p.m. Wed.	6 p.m. Fri.	6 p.m. Thu.	6 p.m. Fri.	6 p.m. Wed.	6 p.m. Thu.
	12/31/1997 to	05/22/1998 to	07/02/1998 to	09/04/1998 to	11/25/1998 to	12/24/1998 to
	5:59 a.m. Mon.	5:59 a.m. Tue.	5:59 a.m. Mon.	5:59 a.m. Tue.	5:59 a.m. Mon.	5:59 a.m. Mon.
	01/05/1998 (4)	05/26/1998 (3)	07/06/1998 (3)	09/08/1998 (3)	11/30/1998 (4)	12/28/1998 (3)
1999	6 p.m. Thu.	6 p.m. Fri.	6 p.m. Fri.	6 p.m. Fri.	6 p.m. Wed.	6 p.m. Thu.
	12/31/1998 to	05/28/1999 to	07/02/1999 to	09/03/1999 to	11/24/1999 to	12/23/1999 to
	5:59 a.m. Mon.	5:59 a.m. Tue.	5:59 a.m. Tue.	5:59 a.m. Tue.	5:59 a.m. Mon.	5:59 a.m. Mon.
	01/04/1999 (3)	06/01/1999 (3)	07/06/1999 (3)	09/07/1999 (3)	11/29/1999 (4)	12/27/1999 (3)
2000	6 p.m. Thu.	6 p.m. Fri.	6 p.m. Fri.	6 p.m. Fri.	6 p.m. Wed.	6 p.m. Fri.
	12/30/1999 to	05/26/2000 to	06/30/2000 to	09/01/2000 to	11/22/2000 to	12/22/2000 to
	5:59 a.m. Mon.	5:59 a.m. Tue.	5:59 a.m. Wed.	5:59 a.m. Tue.	5:59 a.m. Mon.	5:59 a.m. Tue.
	01/03/2000 (3)	05/30/2000 (3)	07/05/2000 (4)	09/05/2000 (3)	11/27/2000 (4)	12/26/2000 (3)
2001	6 p.m. Fri.	6 p.m. Fri.	6 p.m. Tue.	6 p.m. Fri.	6 p.m. Wed.	6 p.m. Fri.
	12/28/2000 to	05/25/2001 to	07/03/2001 to	08/31/2001 to	11/21/2001 to	12/21/2001 to
	5:59 a.m. Wed.	5:59 a.m. Tue.	5:59 a.m. Thu.	5:59 a.m. Tue.	5:59 a.m. Mon.	5:59 a.m. Wed.
	01/02/2001 (4)	05/29/2001 (3)	07/05/2001 (1)	09/04/2001 (3)	11/26/2001 (4)	12/26/2001 (4)
2002	6 p.m. Fri.	6 p.m. Fri.	6 p.m. Wed.	6 p.m. Fri.	6 p.m. Wed.	6 p.m. Tue.
	12/28/2001 to	05/24/2002 to	07/03/2002 to	08/30/2002 to	11/27/2002 to	12/24/2002 to
	5:59 a.m. Wed.	5:59 a.m. Tue.	5:59 a.m. Mon.	5:59 a.m. Tue.	5:59 a.m. Mon.	5:59 a.m. Thu.
	01/02/2002 (4)	05/28/2002 (3)	07/08/2002 (4)	09/03/2002 (3)	12/02/2002 (4)	12/26/2002 (1)
2003	6 p.m. Tue.	6 p.m. Fri.	6 p.m. Thu.	6 p.m. Fri.	6 p.m. Wed.	6 p.m. Wed.
	12/31/2002 to	05/23/2003 to	07/03/2003 to	08/29/2003 to	11/26/2003 to	12/24/2003 to
	5:59 a.m. Thu.	5:59 a.m. Tue.	5:59 a.m. Mon.	5:59 a.m. Tue.	5:59 a.m. Mon.	5:59 a.m. Mon.
	01/02/2003 (1)	05/27/2003 (3)	07/07/2003 (3)	09/02/2003 (3)	12/01/2003 (4)	12/29/2003 (4)

Date (of the accident/crash) (Continued)

	YEAR'S DAY	DAY	FOURTH OF JULY	LABOR DAY	THANKSGIV ING DAY	CHRISTMAS DAY
2004	6 p.m. Wed.	6 p.m. Fri.	6 p.m. Fri.	6 p.m. Fri.	6 p.m. Wed.	6 p.m. Thu.
	12/31/2003 to	05/28/2004 to	07/02/2004 to	09/03/2004 to	11/24/2004 to	12/23/2004 to
	5:59 a.m. Mon.	5:59 a.m. Tue.	5:59 a.m. Tue.	5:59 a.m. Tue.	5:59 a.m. Mon.	5:59 a.m. Mon.
	01/05/2004 (4)	06/01/2004 (3)	07/06/2004 (3)	09/07/2004 (3)	11/29/2004 (4)	12/27/2004 (3)
2005	6 p.m. Thu.	6 p.m. Fri.	6 p.m. Fri.	6 p.m. Fri.	6 p.m. Wed.	6 p.m. Fri.
	12/30/2004 to	05/27/2005 to	07/01/2005 to	09/02/2005 to	11/23/2005 to	12/23/2005 to
	5:59 a.m. Mon.	5:59 a.m. Tue.	5:59 a.m. Tue.	5:59 a.m. Tue.	5:59 a.m. Mon.	5:59 a.m. Tue.
	01/03/2005 (3)	05/31/2005 (3)	07/05/2005 (3)	09/06/2005 (3)	11/28/2005 (4)	12/27/2005 (3)
2006	6 p.m. Fri.	6 p.m. Fri.	6 p.m. Fri.	6 p.m. Fri.	6 p.m. Wed.	6 p.m. Fri.
	12/30/2005 to	05/26/2006 to	06/30/2006 to	09/01/2006 to	11/22/2006 to	12/22/2006 to
	5:59 a.m. Tue.	5:59 a.m. Tue.	5:59 a.m. Wed.	5:59 a.m. Tue.	5:59 a.m. Mon.	5:59 a.m. Tue.
	01/03/2006 (3)	05/30/2006 (3)	07/05/2006 (4)	09/05/2006 (3)	11/27/2006 (4)	12/26/2006 (3)
2007	6 p.m. Fri.	6 p.m. Fri.	6 p.m. Tue.	6 p.m. Fri.	6 p.m. Wed.	6 p.m. Fri.
	12/29/2006 to	05/25/2007 to	07/03/2007 to	08/31/2007 to	11/21/2007 to	12/21/2007 to
	5:59 a.m. Tue.	5:59 a.m. Tue.	5:59 a.m. Thu.	5:59 a.m. Tue.	5:59 a.m. Mon.	5:59 a.m. Wed.
	01/02/2007 (3)	05/29/2007 (3)	07/05/2007 (1)	09/04/2007 (3)	11/26/2007 (4)	12/26/2007 (4)
2008	6 p.m. Fri.	6 p.m. Fri.	6 p.m. Thu.	6 p.m. Fri.	6 p.m. Wed.	6 p.m. Wed.
	12/28/2007 to	05/23/2008 to	07/03/2008 to	08/29/2008 to	11/26/2008 to	12/24/2008 to
	5:59 a.m. Wed.	5:59 a.m. Tue.	5:59 a.m. Mon.	5:59 a.m. Tue.	5:59 a.m. Mon.	5:59 a.m. Mon.
	01/02/2008 (4)	05/27/2008 (3)	07/07/2008 (3)	09/02/2008 (3)	12/01/2008 (4)	12/29/2008 (4)
2009	6 p.m. Wed.	6 p.m. Fri.	6 p.m. Thu.	6 p.m. Fri.	6 p.m. Wed.	6 p.m. Thu.
	12/31/2008 to	05/22/2009 to	07/02/2009 to	09/04/2009 to	11/25/2009 to	12/24/2009 to
	5:59 a.m. Thu.	5:59 a.m. Tue.	5:59 a.m. Mon.	5:59 a.m. Tue.	5:59 a.m. Mon.	5:59 a.m. Mon.
	01/05/2009 (4)	05/26/2009 (3)	07/06/2009 (3)	09/08/2009 (3)	11/30/2009 (4)	12/28/2009 (3)
2010	6 p.m. Thu	6 p.m. Fri.	6 p.m. Fri.	6 p.m. Fri.	6 p.m. Wed.	6 p.m. Thu.
	12/31/2009 to	05/28/2010 to	07/02/2010 to	09/03/2010 to	11/24/2010 to	12/23/2010 to
	5:59 a.m. Mon.	5:59 a.m. Tue.	5:59 a.m. Tue.	5:59 a.m. Tue.	5:59 a.m. Mon.	5:59 a.m. Mon.
	01/04/2010 (3)	06/01/2010 (3)	07/06/2010 (3)	09/07/2010 (3)	11/29/2010 (4)	12/27/2010 (3)

Drunk Driver

1975 and later

Variable = DRUNK_DR

Element = The number of drunk drivers involved in the fatal crash.

This is a derived variable. Data from the Vehicle file are analyzed and if there is sufficient information to conclude that a driver was drunk, i.e., if the blood alcohol concentration (BAC) is positive, or if the police reported alcohol involvement, then the driver is counted as a drunk driver. A driver being charged with an alcohol violation by itself does not have the driver counted as a drunk driver. Note that alcohol data is often missing. For that reason this variable may undercount the actual number of drunk drivers. For detailed analysis of alcohol involvement, the alcohol files should be used.

A crash is alcohol-involved if a driver, pedestrian, or pedal cyclist involved in the crash has (1) police-reported alcohol involvement, or (2) a positive alcohol test result.

From 1975 to 1993 the maximum number of drunk drivers was 6. Virtually all crashes have no more than two drunk drivers.

Two useful partitions of this variable are:

- (1) no drunk drivers, one or more drunk drivers involved, and
- (2) no drunk drivers, one drunk driver, multiple drunk drivers

In the early years of FARS, especially 1975 and 1976, the alcohol data must be used with care. In these two years no drunk drivers were identified for North Dakota. In 1975/76 Alabama, Mississippi, New Mexico, North Carolina, Texas, and West Virginia have a reported drunk driver rate for fatal crashes of less than 5 percent. In 1979 the data from these States reports a drunk-driver rate for fatal crashes between 18.5 percent and 43.0 percent.

Fatalities

1975 and later

Variable = FATALS

Element = Number of fatalities that occurred in the crash.

The variable FATALS is equivalent to looking at the sum from the Person file where INJ_SEV = 4. In 1985, 1981, 1978 and 1975, on <u>rare</u> occasions the value of FATALS is set at zero. That is, there are no fatality injured individuals in the Person file. In order to match NHTSA's count of fatalities this number must be used.

However, by definition there must have been at least one fatality to be in FARS. This leads to an apparent contradiction. Depending on the purpose at hand a program statement similar to:

"IF (FATALS EQ 0) THEN FATALS = 1" could help correct the problem. One can reason that at least one fatality must have occurred in the crash or else it would not be listed in FARS. However, it is possible that more than one fatality occurred in one or more of these crashes.

Note that the variable DEATHS under the heading Fatalities, in the Vehicle file, provides the number of fatalities in each vehicle involved in the crash.

Fatality Counts

One is often required to count the number of fatalities that have a given set of attributes that are contained in the Vehicle or Person files, for example, to count the number of crashes where the driver was drowsy, sleepy, asleep, or fatigued. The drowsy-driver information is found in the Vehicle file using the related factors - driver level variables, DR_CF1-DR_CF4. If one does a conventional merge of the Accident file with the Vehicle file and uses the proc freq to obtain the frequency/counts one will get a count of the vehicles with a drowsy driver not a count of the crashes with a drowsy driver. The SAS code below will provide the correct count for 1992 data. Note in 1992 there were only three driver-level-related factors DR CF1, DR CF2, and DR CF3.

Sample SAS code:

```
LIBNAME FARS92 'enter the path name for the FARS data here';
                 /* THIS PROGRAM COUNTS THE NUMBER OF FATALITIES
          FOR 1992 THAT INVOLVED A SLEEPY, FATIGUED, OR DROWSY DRIVER */
DATA VEH:
SET FARS92.VEHICLE (KEEP=ST_CASE DR_CF1 DR_CF2 DR_CF3);
      BY ST_CASE; /*REQUIRED TO GET FIRST.ST_CASE & LAST.ST_CASE*/
      IF FIRST.ST_CASE THEN COUNT =0;
/*RETAIN DOES NOT RESET COUNT TO ZERO UNTIL THERE IS A NEW ST_CASE*/
      RETAIN COUNT:
IF ((DR_CF1 EQ 1) OR (DR_CF2 EQ 1) OR (DR_CF3 EQ 1)) THEN COUNT =1;
      IF LAST.ST_CASE AND (COUNT EQ 1) THEN OUTPUT;
RUN:
DATA ACC:
SET FARS92.ACCIDENT (KEEP = ST_CASE FATALS);
DATA ACC_VEH;
      MERGE ACC (IN=A) VEH (IN=V);
      BY ST_CASE;
      IF A AND V;
/* THE VARIABLE _ONE_ IS SET TO 1 EVERY TIME A CRASH INVOLVES A DROWSY DRIVER */
      ONE = 1;
RUN:
PROC FREQ DATA = ACC VEH;
      TABLES _ONE_;
/* THE VARIABLE _ONE_ IS MULTIPLIED BY FATALS, THE NUMBER OF
FATALITIES INVOLVED IN THE CRASH */
      WEIGHT FATALS:
RUN:
```

Federal Aid System

1994 and later

Variable = NHS

Element = Blank

0 - This Section is not on the National Highway System

1 - This Section is on the National Highway System

9 - Unknown

1987 to 1993

Variable = FED_AID

Element = 1 - Interstate

2 - Federal Aid Primary (other than interstate)

3 - Federal Aid Urban

4 - Federal Aid Secondary (rural only)

5 - Non-Federal Aid

9 - Unknown

1982 to 1986

Variable = FED AID

Element = 1 - Interstate

2 - Other Federal Aid Primary

3 - Federal Aid Secondary

4 - Federal Aid Urban Arterials

5 - Federal Aid Urban Collectors

6 - Non-Federal Aid Arterials

7 - Non-Federal Aid Collectors

8 - Non-Federal Aid Local

9 - Unknown

Federal Aid System (Continued)

1978 to 1981

Variable = TA_1_CL

Element =

- 1 Interstate
- 2 Other Federal Aid Primary
- 3 Federal Aid Secondary
- 4 Federal Aid Urban Arterials
- 5 Federal Aid Urban Collectors
- 6 Non-Federal Aid Arterials
- 7 Non-Federal Aid Collectors
- 8 Non-Federal Aid Local
- 9 Unknown

1975 to 1977

Variable = TA 1 CL

The variable is in the file, but has not been initialized, i.e., no data for this variable. This may be due to the extensive revisions by the Federal Highway Administration (FHWA) in 1977, which caused extensive modifications to this field for all data before 1978.

Global Position

1999 and later

[These data are not contained in the public FARS files.]

Variable = LATITUDE

Element = DDMMSSSS (DD MM SS.SS – Degrees/Minutes/Seconds) This is character data of numerals not numeric data.

Where DD are Degrees: Blank

17-71 Actual Value

Not Available (if State exempt)

99 Unknown

Where MM are Minutes: Blank

00-59 Actual Value

88 Not Available (if State exempt)

99 Unknown

Where SS.SS are Seconds: Blank

00.00-59.99 Actual Value

Not Available (if State exempt)

Unknown

For "Unknown" code All 99 99 99.99

For "Not Available code 88 88 88.88 (If exempt from entering this data)

If the element is 12345678 then:

12 are the number of degrees / 88 Not Available / 99 Unknown

34 are the number of minutes / 88 Not Available / 99 Unknown

5678 are the number of seconds with a decimal point between the 6 and 7.

8888 Not Available / 9999 Unknown

88888888 Not available

9999999 Unknown

In 1999 less than 0.5 percent of the crashes had data for this variable. It is suggested that before one uses this variable that this variable be examined by State and year.

Global Position (Continued)

[These data are not contained in the public FARS files.]

Variable = LONGITUD

Element = DDDMMSSSS (DDD MM SS.SS – Degrees/Minutes/Seconds)

Where DDD are Degrees: Blank

065-178 Actual Value

888 Not Available (if State exempt)

999 Unknown

Where MM are Minutes: Blank

00-59 Actual Value

88 Not Available (if State exempt)

99 Unknown

Where SS.SS are Seconds Blank

00.00-59.99 Actual Value

Not Available (if State exempt)

99.99 Unknown

For "Unknown" code All 999 99 99.99

For "Not Available code 888 88 88.88 (If exempt from entering this data)

If the element is 123456789 then:

123 are the number of degrees / 888 Not Available / 999 Unknown 45 are the number of minutes / 88 Not Available / 99 Unknown

6789 are the number of seconds with a decimal point between the 7 and 8.

8888 Not Available / 9999 Unknown

88888888 Not Available

99999999 Unknown

In 1999 less than 0.5 percent of the crashes had data for this variable. It is suggested that before one uses this variable that this variable be examined by State and year.

Harmful Event

This is repeated in the Vehicle and Person files.

2004 and later

Variables = HARM EV

First harmful event applies to the crash. The most harmful event variable M_HARM applies to the vehicle. Harmful events are judgment calls of the FARS analysts based on the data within the police crash report. Note that Most Harmful Event M_HARM was not collected prior to 1979.

Element = 01 - Overturn/Rollover

This element is used if a vehicle rotates 90 degrees or more, side-to-side or end-to-end, producing the first damage or injury. For motorcycles, laying the motorcycle down on its side is sufficient to code overturn if damage or injury is produced.

- 02 Fire/Explosion
- 03 Immersion
- 04 Gas Inhalation

This element includes injury or death from carbon monoxide fumes leaking from a motor vehicle in transport.

05 - Fell/Jumped from Vehicle

The element is used when falling or jumping (not suicide) from the vehicle is the first event causing damage or injury. For example, a passenger of a motor vehicle in transport leans against the car door, it opens and the passenger falls out and is injured by the fall.

06 - Injured in Vehicle

Use where an occupant is injured during an unstabilized situation without a collision, Examples: a pickup truck stops short and its load crashes through the passenger compartment, injuring or killing the driver, or a part of the engine comes loose and bounces back into its own vehicle.

07 - Other Non-Collision

As an example, driving off a cliff where damage is not the result of an overturn or collision with an object

- 08 Pedestrian
- 09 Pedalcycle
- 10 Railway Train
- 11 Animal

This element is used for collisions with animals (domesticated or wild) that are not themselves being used as transportation or to draw a wagon, cart, or other transport device. See element 49 for ridden animals and animals drawing transport devices. See Driver Level-Related Factor. - 83 – Live Animal in Road to determine if it applies.

12 - Motor Vehicle in Transport on Same Roadway

Use this element when one motor vehicle collides with another motor vehicle on an undivided highway or the same side of a divided highway.

HARM EV is from the Accident Files and is repeated here

2004 and later

13 - Motor Vehicle in Transport on Other Roadway

This element differs from Element 12 in that it applies to events where a vehicle leaves one roadway and enters a different roadway, having a collision with a motor vehicle in transport in a different roadway. Example: one vehicle travels across the median of a divided highway, enters oncoming traffic, and is struck; or when a vehicle traveling on an overpass leaves the trafficway and strikes or is stuck by vehicle traveling on a trafficway below.

Element 13 should not be used in an "at intersection crash" (where the First Harmful Event occurs in the intersection).

14 - Parked Motor Vehicle (not In Transport)

This element refers to the collision of a motor vehicle in transport with a motor vehicle not in transport. Parked motor vehicle includes vehicles parked outside the roadway and those parked in the roadway in lanes not designed for travel at the time of crash. (Do not include Vehicle/Driver Level information for the parked vehicle. Do include Person Level information if there were occupants in the vehicle.). Occupants of parked motor vehicles are coded Non-motorists.

15 - Nonmotorist on Personal Conveyance

A personal conveyance is (1) a human-powered, non-motorized device not propelled by pedaling, (2) such devices even when motorized. Includes rideable toys (roller skates, inline skates, skateboards, skates, baby carriages, scooters, toy wagons), motorized rideable toys (motorized skateboard, motorized scooter, motorized toy car), devices for personal mobility assistance (Segway-style devices, motorized and non-motorized wheelchairs, handicapped scooters).

Exclusions: Golf carts, low-speed vehicles (LSV), go-carts, mini-bikes are excluded because they are motor vehicles (see Collision with Motor Vehicle Elements.)

16 - Thrown or Falling Object

This element is a non-collision event and, unless there is another collision during the crash, IMPACT POINTS for the vehicle involved must be coded 00 Examples: falling tree/rock, dropping/throwing something off bridge, throwing a snowball. However, it does not have to come from above, excludes cataclysms.

17 - Boulder

This element is a rock of sufficient mass that when struck by a motor vehicle moves very little and remains basically intact. It may be considered as a fixed object.

HARM_EV is from the Accident Files and is repeated here

2004 and later

18 - Other Object (not fixed)

This element is used for fallen trees, already lying in roadway; construction cones or barrels on road (temporary).

See Element 45- Working Construction, Maintenance or Utility Vehicles for transport devices used as equipment (i.e., cherry picker at work, paint striper at work, etc.).

19 - Building

20 - Impact Attenuator/Crash Cushion

This element is used if a device for controlling the absorption of energy is released during vehicle collision ("crash cushions"). Its most common application involves the protection of fixed roadside objects such as bridge piers, elevated gores at exit ramps, etc. Examples include barrels filled with water or sand, and plastic collapsible structures.

21 - Bridge Pier or Abutment

This element refers to support structures most likely to be struck by vehicles passing under bridges (see element 43-Other Fixed Object for vehicles striking the bottom of a bridge while traveling on a trafficway underneath it). If the vehicle first strikes a concrete barrier protecting a bridge pier or abutment, use element 25-Concrete Traffic Barrier.

Bridge Pier – a square or round column of stone, concrete, brick, steel, or wood for supporting a bridge between abutments.

Bridge Abutment – wall supporting the ends of a bridge generally retaining or supporting the embankment under bridge ends and composed of stone, concrete, brick, or wood. (*Includes wing-walls.*)

22 - Bridge Parapet End

This element is used for components of the upper portion of bridges. The end of a low wall which runs along the outer most edge of the roadway or sidewalk on the bridge and usually composed of brick, stone, or concrete. The term "balustrade" is often used synonymously with "parapet."

23 - Bridge Rail

This element is for components of the upper portion of bridges. A wooden, brick, stone, concrete, or metal fence-like wall which runs along the outermost edge of the roadway or sidewalk on the bridge or a rail constructed along the top of a parapet.

- a) A bridge does not need to support another roadway. It may be an overpass for a train or even for a viaduct (water conduit).
- b) See bridge components diagram for bridge elements 21, 22 and 23.
- c) Barriers as in elements 24, 25 and 26 refer to a physical structure such as a guardrail, a concrete safety barrier or a rock wall that has the primary function of preventing cross-median travel by deflecting and redirecting vehicles along the roadway on which they were traveling. Therefore, trees, curbing, rumble strips, and drain depressions are not barriers

Element 50 (*Bridge Overhead Structure*) is used when striking the bottom of a bridge while traveling on a trafficway underneath it.

HARM_EV is from the Accident Files and is repeated here

2004 and later

24 - Guardrail Face

This element represents a low barrier running along the edge of a road shoulder either on the right or the left and which has the primary longitudinal structure composed of metal (plates, cable, mesh, box beam, etc.).

A guardrail is differentiated from element 25-Concrete Traffic Barrier by the material making up the greatest part of the longitudinal portion of the structure. In the case of guardrails, these are metal whereas in concrete barriers these are concrete (including concrete rails).

Guardrails that serve as bridge rails should be coded 23 - Bridge Rail.

25 - Concrete Traffic Barrier

Refers to the longitudinal traffic barriers constructed of concrete and located on the outside of the road surface, in a median, or in gore areas. This includes all temporary concrete barriers regardless of location (i.e., temporary Jersey barrier on a bridge being used to control traffic during bridge repair/construction). Concrete walls (vertical side surfaces) do not apply here; see element 39-Wall.

When a vehicle is traveling under a bridge and strikes a concrete barrier used to protect the bridge pier or abutment, use element 25.

26 - Other Traffic Barrier

This element is used for all other longitudinal barriers such as wood or rock and unknown barrier composition types.

27 - Highway/Traffic Sign Post

This element is used when the post supporting a traffic sign, or the sign itself, is hit by a motor vehicle in transport. Includes mile markers. (See element 46 for traffic signal supports.)

28 - Overhead Sign Support/Sign

This element is used when the sign supported is above the highway. The difference between elements 27 and 28 is the location of the sign (overhead or the side of the road).

29 - Luminary/Light Support

This element refers to supports for highway lighting systems, not including other private lighting systems (e.g., parking lot lights). Support does not include other fixed objects to which lighting is affixed (e.g., telephone poles).

30 - Utility Pole

Electrical, telephone, cable and other utility pole supports.

31 - Other Post, Other Pole, or Other Support

This element is used for posts other than highway signs. (e.g., reflectors on poles along side of roadway, parking meters, flag poles, etc.). (For mailbox posts, use element 53 – Mail Box (since 2004))

32 - Culvert

This element is any structure entirely under the roadway (*driveway* or *entranceway*) and less than 20 feet in span measured along the center line of the roadway.

HARM_EV is from the Accident Files and is repeated here

2004 and later

33 - Curb

This element is a concrete or asphalt structure up to 12 inches in height, which borders the roadway. It provides drainage control and pavement edge delineation. The face of the curb may be sloped or vertical. Be careful that the PAR provides some indication that damage has occurred when a vehicle strikes a curb.

- 34 Ditch
- 35 Embankment Earth
- 36 Embankment Rock, Stone, or Concrete
- 37 Embankment Material Type Unknown

Element 35-37 (Embankments) are raised structures to hold back water, to carry a roadway, or the result of excavation or washout (including erosion) that may be faced with earth (element 35) or rock (sometimes called a berm), stone or concrete (element 36). An embankment can usually be differentiated from a wall by its incline, whereas a wall is usually vertical. However, there are exceptions such as a retaining wall which may be inclined or a vertical embankment caused by a natural event such as a washout.

In crashes involving a field approach or crossing, if in doubt about when to use elements 32, 34 (*Culvert/Ditch*) or elements 35-37 (*Embankment*), use this criteria:

- a) Use element 32, 34 if the driver would not have been able to recover from the ditch even if there had been no field approach (*crossing*).
- b) Use element 35, 36, 37 if the driver would have been able to recover from the ditch, but struck the field approach *(crossing)* prior to doing so.
- c) Use element 35, 36, 37 if it is not known whether or not the driver would have been able to recover from the ditch and a field approach (crossing) is involved.

38 - Fence

This element includes the fence posts. A fence can be made of wood, chain link, stone, etc. (not shrub hedges serving as containment for property).

39 - Wall

This element is a primarily vertical (\pm 15 degrees from vertical) structure composed of concrete, metal, timber, or stone which is not part of a building or a fence but typically is used for retaining earth, abating noise, and separating areas but not for containment as in the primary function of a fence. Also not included as walls are wing-walls, which are attached to ends of bridge abutments and extend back at an angle from the roadway. Wing-walls should be coded as element 21.

40 - Fire Hydrant

41 - Shrubbery

HARM_EV is from the Accident Files and is repeated here

2004 and later

42 - Tree (Standing Tree Only)

This element is used when a vehicle strikes a standing tree. If a vehicle strikes a tree lying in the roadway, use element 18 – Other Object (Not Fixed). If a tree falls on a vehicle as it is passing by, use element 16 – Thrown or Falling Object.

43 - Other Fixed Object

This is used when the object is fixed (considered a permanent structure) and is not described by any of the other fixed object elements, includes utility wires and guy wires attached to utility poles.

44 - Pavement Surface Irregularity

Potholes, grooves, and grates are examples.

45 - Working Construction, Maintenance or Utility Vehicles

This element is used when the motor vehicle in transport strikes a construction, maintenance, or utility vehicle, which is working and not "in transport." Examples: cherry picker working on the telephone lines, a paint striper vehicle painting lines on the road, a tractor mowing grass on trafficway, a county/state snow plow plowing snow, a highway dump truck dumping asphalt for a new travel lane, etc.

Note: Before 2004, this element was called "Transport Device Used as Equipment." It included other working activities in addition to construction, maintenance, and utility work on trafficways. From 2004 forward, element 45 excludes working activities other than highway construction, maintenance or utility vehicles (e.g., garage truck picking up trash, mail/delivery trucks while making deliveries, personal vehicles plowing snow, police vehicles at a construction work site, etc.). Use Related Factors Vehicle Level element 42-Other Working Vehicle (Not Construction, Maintenance, Utility, Police, Fire, or EMS Vehicle) to identify these vehicles.

If a police, fire, or emergency medical vehicle is struck on the roadway while at the scene of a crash, at a traffic stop, as traffic control, or at a construction/maintenance site. The question becomes, Has its function changed from being a motor vehicle in transport to a working vehicle?" The answer is "No." These situations are treated as motor vehicles in transport striking another motor vehicle in transport (elements 12 or 13 are used). Use Related Factors – Vehicle Level element 41 – Police, Fire, or EMS Vehicle Working at the Scene of an Emergency or Performing Other Traffic Control Activities to identify that this vehicle was struck while performing these work activities.

Taxis/limousines and commercial buses, etc., are always considered to be "in transport" because their primary work function is to transport people from one place to another. (See elements 12, 13, or 14.)

HARM EV is from the Accident Files and is repeated here

2004 and later

46 - Traffic Signal Support/Signal

47 - Vehicle Occupant Struck or Run Over by Own Vehicle (since 1997)

Use this element when an occupant falls or comes out of a vehicle and is struck or run over by that vehicle. This does not apply to occupants ejected during overturns.

48 - Collision With Snow Bank

Used when snowfall and/or road plowing creates essentially fixed barriers of snow/ice which are not snow-covered earth or rock embankments.

49 - Ridden Animal or Animal-Drawn Conveyance

This element is used for collisions with animals being used as transportation. This includes ridden animals and animals (or teams of animals) drawing a transport device (e.g., a horse drawing a sleigh, a team of horses drawing a stagecoach, etc.).

50 - Bridge Overhead Structure

This element is used when a vehicle strikes the bottom of a bridge while traveling on a trafficway underneath the bridge.

51 - Jackknife

This element applies to a condition that occurs to an articulated vehicle, (any vehicle with a trailing unit(s) connected by a hitch, e.g., truck tractor or single-unit truck with one or more trailers, articulated bus, car pulling a boat on a trailer, etc.) while in motion. The condition reflects a loss of control of the vehicle by the driver in which the trailer(s) yaws from its normal straight-line path behind the power unit.

52 - Guardrail End

This element is coded if a vehicle strikes the end of a guardrail. Guardrails can have a separate flat or rounded piece of metal attached to the end of an expanse of guardrail face.

53 - Mail Box

54 - Motor Vehicle Struck by Falling/Shifting Cargo or Anything Set in Motion by Another Motor Vehicle in Transport

55 - Other Not in-Transport Motor Vehicle (since 2005)

60 - Cargo/Equipment Loss or Shift

This element should not be used for the vehicle setting the object in motion in a collision crash. Element 60 is only used as a first harmful event for non-collision crashes.

61 - Equipment Failure (blown tire, brake failure, etc.)

62 - Separation of Units

This element is used when a trailing unit separates from its power unit or another trailing unit(s) This applies to truck tractors with trailers, a single-unit truck with a trailer, and other vehicles pulling trailers (e.g., car pulling a boat or motorhome).

HARM_EV is from the Accident Files and is repeated here

2004 and later

63 - Ran Off Road - Right

64 - Ran Off Road - Left

These elements 63 and 64 are used if a driver loses control of vehicle and runs off road. Identification of running off road can be determined from diagram. These elements can be used anytime in the event sequence before or after any harmful events.

65 - Cross Median/Centerline

This element is used when a vehicle completely crosses the median and enters the shoulder or travel lanes on the opposite side of a divided highway. It also includes crossing over the enter line of a two-way, undivided highway.

66 - Downhill Runaway

67 - Vehicle Went Airborne

Officer must indicate by narrative or diagram that the vehicle left the ground (excludes simple rollover) because vehicle drove off cliff, propelled into air after striking another vehicle or traversing a berm. Officer states, "launched, vaulted or went airborne." Driving off bridge and landing on road or vehicle below.

99 - Unknown

This is repeated in the Vehicle and Person files.

1982 to 2003

Variables = HARM_EV

Element = 01 - Overturn/Rollover

This element is used if a vehicle rotates 90 degrees or more, side-to-side or end-to-end, producing the first damage or injury. For motorcycles, laying the motorcycle down on its side is sufficient to code overturn if damage or injury is produced.

- 02 Fire/Explosion
- 03 Immersion
- 04 Gas Inhalation

This element includes injury or death from carbon monoxide fumes leaking from a motor vehicle in transport.

05 - Fell from Vehicle (Other Than Cargo/Equipment Loss or Shift)

The element is used when falling or jumping (not suicide) from the vehicle is the first event causing damage or injury. For example, a passenger of a motor vehicle in transport leans against the car door, it opens, and the passenger falls out, and is injured by the fall.

06 - Injured in Vehicle (Other Than Cargo/Equipment Loss or Shift)

Use where an occupant is injured during an un-stabilized situation without a collision, Examples: a pickup truck stops short and its load crashes through passenger compartment, injuring or killing the driver, or a part of the engine comes loose and bounces back into its own vehicle.

07 - Other Non-Collision

As an example, driving off a cliff where damage is not the result of an overturn or collision with an object.

- 08 Pedestrian
- 09 Pedalcycle
- 10 Railway Train
- 11 Animal

This element is used for collisions with animals (domesticated or wild) that are not themselves being used as transportation or to draw a wagon, cart or other transport device. See element 49 for ridden animals and animals drawing transport devices. See Driver Level-Related Factor. - 83 – Live Animal in Road to determine if it applies.

12 - Motor Vehicle in Transport on Same Roadway

Use this element when one motor vehicle collides with another motor vehicle on an undivided highway or the same side of a divided highway.

This is repeated in the Vehicle and Person files.

1982 to 2003

13 - Motor Vehicle in Transport on Other Roadway

This element differs from element 12 in that it applies to events where a vehicle leaves one roadway and enters a different roadway, having a collision with a motor vehicle in transport in a different roadway. Example: One vehicle travels across the median of a divided highway, enters oncoming traffic and is struck; or, when a vehicle traveling on an overpass, leaves the trafficway and strikes or is stuck by a vehicle traveling on a trafficway below.

Element 13 should not be used in an "at intersection crash" (where the First Harmful Event occurs in the intersection).

14 - Parked Motor Vehicle (Not in Transport)

This element refers to the collision of a motor vehicle in transport with a motor vehicle not in transport. Parked motor vehicles include vehicles parked outside the roadway and those parked in the roadway in lanes not designed for travel at the time of crash. (Do not include Vehicle/Driver Level information for the parked vehicle. Do include Person Level information if there were occupants in the vehicle.) Occupants of parked motor vehicles are coded "Nonmotorists."

15 - Other Type Nonmotorist

Wheelchair occupants, skateboarders, human-propelled sled riders, as an example.

16 - Thrown or Falling Object

This element is a non-collision event and, unless there is another collision during the crash, IMPACT POINTS for the vehicle involved must be coded "00" Examples: Falling tree/rock, dropping/throwing something off bridge, throwing a snowball. However, it does not have to come from above. Excludes Cataclysms.

17 - Boulder

This element is a rock of sufficient mass that when struck by a motor vehicle moves very little and remains basically intact. It may be considered as a fixed object.

18 - Other Object (not fixed)

This element e.g., fallen tree, already laying in roadway; construction cones or barrels on road *(temporary)*.

See element 45- Working Construction, Maintenance or Utility Vehicles for transport devices used as equipment (i.e., cherry picker at work, paint striper at work, etc.).

19 - Building

20 - Impact Attenuator/Crash Cushion

This element is used if a device for controlling the absorption of energy is released during vehicle collision ("crash cushions"). Its most common application involves the protection of fixed roadside objects such as bridge piers, elevated gores at exit ramps, etc. Examples include barrels filled with water or sand, and plastic collapsible structures.

This is repeated in the Vehicle and Person files.

1982 to 2003

21 - Bridge Pier or Abutment

This element refers to support structures most likely to be struck by vehicles passing under bridges (see element 43-Other Fixed Object for vehicles striking the bottom of a bridge while traveling on a trafficway underneath it). If the vehicle first strikes a concrete barrier protecting a bridge pier or abutment, use element 25-Concrete Traffic Barrier.

Bridge Pier – a square or round column of stone, concrete, brick, steel, or wood for supporting a bridge between abutments

Bridge Abutment – wall supporting the ends of a bridge generally retaining or supporting the embankment under bridge ends and composed of stone, concrete, brick, or wood, (*Includes wing-walls.*)

22 - Bridge Parapet End

This element is used for components of the upper portion of bridges. The end of a low wall which runs along the outer most edge of the roadway or sidewalk on the bridge and usually composed of brick, stone, or concrete. The term "balustrade" is often used synonymously with "parapet."

23 - Bridge Rail

This element is for components of the upper portion of bridges. A wooden, brick, stone, concrete, or metal fence-like wall which runs along the outermost edge of the roadway or sidewalk on the bridge or a rail constructed along the top of a parapet.

- a) A Bridge does not need to support another roadway. It may be an overpass for a train or even for a viaduct (water conduit).
- b) See bridge components diagram for bridge elements 21, 22 and 23.
- c) Barriers as in elements 24, 25 and 26 refer to a physical structure such as a guardrail, a concrete safety barrier or a rock wall that has the primary function of preventing cross-median travel by deflecting and redirecting vehicles along the roadway on which they were traveling. Therefore, trees, curbing, rumble strips, and drain depressions are not barriers.

Element 50 (*Bridge Overhead Structure*) is used when striking the bottom of a bridge while traveling on a trafficway underneath it.

24 - Guardrail Face

This element represents a low barrier running along the edge of a road shoulder either on the right or the left and which has the primary longitudinal structure composed of metal (plates, cable, mesh, box beam, etc.).

A guardrail is differentiated from element 25-Concrete Traffic Barrier by the material making up the greatest part of the longitudinal portion of the structure. In the case of guardrails, this is metal whereas in concrete barriers this is concrete (including concrete rails).

Guardrails, which serve as bridge rails, should be coded 23 – Bridge Rail.

This is repeated in the Vehicle and Person files.

1982 to 2003

25 - Concrete Traffic Barrier

Refers to the longitudinal traffic barriers constructed of concrete and located on the outside of the road surface, in a median, or in gore areas. This includes all temporary concrete barriers regardless of location (i.e., temporary Jersey barrier on a bridge being used to control traffic during bridge repair/construction). Concrete walls (vertical side surfaces) do not apply here; see element 39-Wall.

When a vehicle is traveling under a bridge and strikes a concrete barrier used to protect the bridge pier or abutment, use element 25.

26 - Other Traffic Barrier

This element is used for all other longitudinal barriers such as wood or rock and unknown barrier composition types.

27 - Highway/Traffic Sign Post

This element is used when the post supporting a traffic sign, or the sign itself, is hit by a motor vehicle in transport, includes mile markers. (See Element 46 for traffic signal supports.)

28 - Overhead Sign Support/Sign

This element is used when the sign supported is above the highway. The difference between elements 27 and 28 is the location of the sign (overhead or the side of the road).

29 - Luminary/Light Support

This element refers to supports for highway lighting systems, not including other private lighting systems (e.g., parking lot lights). Support does not include other fixed objects to which lighting is affixed (e.g., telephone poles).

30 - Utility Pole

Electrical, telephone, cable and other utility pole supports.

31 - Other Post, Other Pole, or Other Support

This element is used for posts other than highway signs (e.g., reflectors on poles along side of roadway, parking meters, flag poles, etc.). (For mailbox posts, use element 53 – Mail Box (since 2004).)

32 - Culvert

This element is any structure entirely under the roadway (*driveway or entranceway*) and less than 20 feet in span measured along the centerline of the roadway.

33 - Curb

This element is a concrete or asphalt structure up to 12 inches in height, which borders the roadway. It provides drainage control and pavement edge delineation. The face of the curb may be sloped or vertical. Be careful that the PAR provides some indication that damage has occurred when a vehicle strikes a curb.

- 34 Ditch
- 35 Embankment Earth
- 36 Embankment Rock, Stone, or Concrete (Continued on Next Page)

This is repeated in the Vehicle and Person files.

1982 to 2003

37 - Embankment - Material Type Unknown

Element 35-37 (Embankments are raised structures to hold back water, to carry a roadway, or the result of excavation or washout (including erosion) that may be faced with earth (element 35) or rock (sometimes called a berm), stone or concrete (element 36). An embankment can usually be differentiated from a wall by its incline, whereas a wall is usually vertical. However, there are exceptions; such as a retaining wall which may be inclined or a vertical embankment caused by a natural event such as a washout.

In crashes involving a field approach or crossing, if in doubt about when to use elements 32, 34 (*Culvert/Ditch*) or elements 35-37 (*Embankment*) then use these criteria:

- d) Use element 32, 34 if the driver would not have been able to recover from the ditch even if there had been no field approach *(crossing)*.
- e) Use element 35, 36, 37 if the driver would have been able to recover from the ditch, but struck the field approach *(crossing)* prior to doing so.
- f) Use element 35, 36, 37 if it is not known whether the driver would have been able to recover from the ditch and a field approach (crossing) is involved.

38 - Fence

This element includes the fence posts. A fence can be made of wood, chain link, stone, etc. (not shrub hedges serving as containment for property).

39 - Wall

This element is a primarily vertical (\pm 15 degrees from vertical) structure composed of concrete, metal, timber, or stone which is not part of a building or a fence but typically is used for retaining earth, abating noise, and separating areas but not for containment as in the primary function of a fence, also not included as walls are wing-walls, which are attached to ends of bridge abutments and extend back at an angle from the roadway. Wing-walls should be coded as element 21.

40 - Fire Hydrant

41 - Shrubbery

42 - Tree (Standing Tree Only)

This element is used when a vehicle strikes a standing tree. If a vehicle strikes a tree lying in the roadway, use element 18 – Other Object (Not Fixed). If a tree falls on a vehicle as it is passing by, use element 16 – Thrown or Falling Object.

43 - Other Fixed Object

This is used when the object is fixed (considered a permanent structure) and is not described by any of the other fixed object elements, includes utility wires and guy wires attached to utility poles.

44 - Pavement Surface Irregularity (1993 only)

Potholes, grooves, and grates, are examples.

This is repeated in the Vehicle and Person files.

1982 to 2003

45 - Transport Device Used as Equipment (1993-2003)

This element includes a cherry picker at work, a paint striper vehicle striping road, tractor mowing grass on trafficway, snow plow plowing snow, etc.

45 - Working Construction, Maintenance or Utility Vehicles (since 2004)

This element is used when the motor vehicle in transport strikes a construction, maintenance or utility vehicle, which is working and not "in transport." Examples: cherry picker working on the telephone lines, a paint striper vehicle painting lines on the road, a tractor mowing grass on trafficway, a county/state snow plow plowing snow, a highway dump truck dumping asphalt for a new travel lane, etc.

Note: Before 2004, this element was called "Transport Device Used as Equipment." It included other working activities in addition to construction, maintenance and utility work on trafficways. From 2004 forward, element 45 excludes working activities other than highway construction, maintenance or utility vehicles (e.g., garage truck picking up trash, mail/delivery trucks while making deliveries, personal vehicles plowing snow, police vehicles at a construction work site, etc.). Use Related Factors Vehicle Level element 42-Other Working Vehicle (Not Construction, Maintenance, Utility, Police, Fire, or EMS Vehicle) to identify these vehicles.

If a police, fire, or emergency medical vehicle is struck on the roadway while at the scene of an crash, at a traffic stop, as traffic control, or at a construction/maintenance site the question becomes, "Has its function changed from being a motor vehicle in transport to a working vehicle?" The answer is "No." These situations are treated as motor vehicles in transport striking another motor vehicle in transport (elements 12 or 13 are used.) Use Related Factors – Vehicle Level element 41 – Police, Fire, or EMS Vehicle Working at the Scene of an Emergency or Performing Other Traffic Control Activities to identify that this vehicle was stuck while performing these work activities.

Taxis/limousines and commercial buses, etc, are always considered to be "in transport" because their primary work function is to transport persons from one place to another. (See elements 12, 13, or 14).

46 - Traffic Signal Support/Signal

47 - Vehicle Occupant Struck or Run Over by Own Vehicle (since 1997)

Use this element when an occupant falls or comes out of a vehicle and is struck or run over by that vehicle. This does not apply to occupants ejected during overturns.

48 - Collision With Snow Bank (since 1997)

Used when snow fall and/or road plowing creates essentially fixed barriers of snow/ice which are not snow-covered earth or rock embankments.

This is repeated in the Vehicle and Person files.

1982 to 2003

49 - Ridden Animal or Animal-Drawn Conveyance (since 1998)

This element is used for collisions with animals being used as transportation. This includes ridden animals and animals (or teams of animals) drawing a transport device (e.g., a horse drawing a sleigh, a team of horses drawing a stage coach, etc.).

50 - Bridge Overhead Structure

This element is used when a vehicle strikes the bottom of a bridge while traveling on a trafficway underneath the bridge.

51 - Jackknife (causing injury or damage) (since 2004)

This element applies to a condition that occurs to an articulated vehicle (any vehicle with one or more trailing units connected by a hitch, e.g., truck tractor or single-unit truck with one or more trailers, an articulated bus, a car pulling a boat on a trailer, etc.) while in motion. The condition reflects a loss of control of the vehicle by the driver in which the trailer yaws from its normal straight-line path behind the power unit.

52 - Guardrail End (since 2004)

This element is coded if a vehicle strikes the end of a guardrail. Guardrails can have a separate flat or rounded piece of metal attached to the end of an expanse of guardrail face.

- 53 Mail Box (since 2004)
- 54 Motor Vehicle Struck by Falling/Shifting Cargo or Anything Set in Motion by Another Motor Vehicle In Transport (since 2004)
- 60 Cargo/Equipment Loss or Shift (causing injury or damage) (since 2004)

This element should not be used for the vehicle setting the object in motion in a collision crash. Element "60" is only used as a first harmful event for non-collision crashes.

99 - Unknown

This is used when it is not known what the First Harmful Event was. For example, if a series of harmful events occurred, and it's unclear which one was first.

If either first harmful event, HARM_EV, or most harmful event, M_HARM, is used, it is often a good idea to construct a two-way table of harmful events by State and check for consistency. For example, in the 1989 FARS data in the cases where a vehicle fire was identified, that is FIRE_EXP =1, Virginia coded M_HARM as 02 Fire/Explosion for all cases. In the same year for the crashes where a vehicle fire was identified, that is FIRE_EXP =1, Connecticut, Delaware, Idaho, Kansas, Mississippi, New Hampshire, Oklahoma, Rhode Island, South Dakota, and Wyoming never coded M_HARM as 02 Fire/Explosion. That is, different states code harmful events differently.

HARM_EV is from the Accident Files and is repeated here

1975 to 1981

Variables = HARM_EV

Element = 01 - Overturn

02 - Fire/Explosion

03 - Immersion

04 - Gas Inhalation

05 - Fell from Vehicle

06 - Injured in Vehicle

07 - Other Non-Collision

08 - Pedestrian

09 - Pedalcycle

10 - Railway Train

11 - Animal

12 - Motor Vehicle in Transport

13 - Motor Vehicle in Transport in Other Roadway

14 - Parked Motor Vehicle

15 - Other Type Nonmotorist

16 - Other Object

17 - Bridge or Overpass (1975 to 1978 only)

18 - Building

19 - Culvert

20 - Curb or Wall

21 - Divider

22 - Embankment

23 - Fence

24 - Guard Rail

25 - Light Support

26 - Sign Post

27 - Tree/Shrubbery

28 - Utility Pole

29 - Other Pole/Support

30 - Impact Attenuator

31 - Other Fixed Object

32 - Bridge or Overpass [Passing Under] (1979 to 1981 only)

33 - Bridge or Overpass [Passing Over] (1979 to 1981 only)

99 - Unknown

Hit-and-Run

1982 and later

Variable = HIT_RUN

This element refers to cases where a vehicle in the crash does not stop to render aid (this includes drivers who flee the scene on foot).

Element = Blank

0 - No Hit and Run

If there is no reason to believe a hit-and-run occurred. This element is also used in cases where the hit-and-run driver is not one of the major involved parties to the crash. For example, in a five-car crash, the fifth car barely hits the fourth vehicle and causes little or no damage to either vehicle, and leaves the scene. If this is the only vehicle of the five that leaves the scene, then no hit-and-run occurred.

1 - Hit Motor Vehicle in Transport

The hit-and-run vehicle hit a motor vehicle in transport.

2 - Hit Pedestrian or Nonmotorist

The hit-and-run vehicle hit a pedestrian or other nonmotorist.

3 - Hit Parked Vehicle, (Working Vehicle-since 2004) or Object

The hit-and-run vehicle hit a parked motor vehicle, regardless of whether it contained occupants. This also applies to vehicles that hit objects other than Motor Vehicles in Transport, including working vehicles.

4 - Occupant Is Struck by or Fell From Own Hit-and-Run Vehicle (2002 only)

The driver was cited for leaving the scene when an occupant of that driver's vehicle fell or was struck by that vehicle.

4 - Driver Leaves Scene After Non-Collision Event (since 2003)

The police said the person left the scene when an occupant of that person's vehicle was injured in a non-collision crash. For example, after overturning or fire, the person fell or was struck by its own vehicle.

- 5 Hit-and Run, Other Involved Person Left Scene (Since 2007)
- 5 Other Involved Person, not a driver, left Scene (2005-2006) (Continued on Next Page)

Hit-and-Run (Continued)

1977 to 1981

Variable = HIT_RUN

Element = 0 - No Hit-and-Run

1 - Hit Motor Vehicle2 - Hit Nonmotorist3 - Left Scene

1975 to 1976

Variable = HIT_RUN

Element = 0 - Not Applicable

1 - With Motor Vehicle2 - With Nonoccupant

NOTE: From 1975 to 1981 if no information was known about the Hit-and-Run vehicle and/or driver, the vehicle form and/or driver form were not filled out and were not counted as unknown. Starting in 1982 both a vehicle and a driver form were filled out and the data were identified as unknown. This is why, for example, there were approximately only 20 to 40 drivers with unknown sex listed in the FARS data set from 1975 to 1981 and 700 to 1,000 drivers with unknown sex from 1982 on.

Light Condition

1980 and later

```
Variable = LGT_COND
```

Element = Blank

1 - Daylight

2 - Dark

3 - Dark but Lighted

4 - Dawn 5 - Dusk

9 - Unknown

1975 to 1979

Variable = LGT COND

Element = 1 - Daylight

2 - Dark

3 - Dark but Lighted6 - Dawn or Dusk

9 - Unknown

For data from 1975 to 1979, if one needs to separate Dawn from Dusk, use the variable HOUR. LGT_COND EQ 6 and 0 LE HOUR LT 12 gives Dawn, LGT_COND EQ 6 and (12 LE HOUR LE 24) gives Dusk.

If LGT_COND is unknown then check the variable HOUR, i.e., the hour of the day when the crash took place. The general rule, when LGT_COND is unknown, is: if 06 LE HOUR LT 18 then the crash was during the day, if (0 LE HOUR LT 6) OR (18 LT HOUR LE 24) then the crash occurred at night.

Data from 1975 to 1979 do not conform to the original documentation. Dawn or Dusk was originally coded as 4, but has been re-coded as 6.

If one needs to separate night from day and take into account the light conditions the following SAS code, for all years, is suggested.

Sample SAS code:

```
LENGTH TIME_DAY $ 5;
IF LGT_COND EQ 1 THEN TIME_DAY = 'DAY';
ELSE IF (2 LE LGT_COND LE 3) THEN TIME_DAY = 'NIGHT';
ELSE IF (6 LE HOUR LE 18) THEN TIME_DAY = 'DAY';
ELSE IF ((0 LE HOUR LT 6) OR (18 LT HOUR LE 24))
THEN TIME_DAY = 'NIGHT';
```

Manner of Collision

This is repeated in the Vehicle and Person Files.

<u>See the note at the end of this section, on the change in the interpretation of Manner of Collision from 2001 to 2002</u>

2002 and later

Variable = MAN_COLL

Element = Blanks

00 - Not Collision with Motor Vehicle (in Transport 2002-2004 only)

Starting in 2005 crashes with any vehicle in transport or parked are coded 00.

01 - Front-to-Rear (Includes Rear-End)

A rear-end collision is one in which the front end of one vehicle collides with the back of another vehicle, while the two vehicles are traveling in the same direction. Use element 01 for all rear-end crashes and all crashes in which the front of one vehicle comes in contract with the rear of another in the First Harmful Event, regardless of the original direction of travel.

With these crashes a portion of the front bumper, grill, or headlights of one vehicle (*Clockpoint 12*) made contact with a portion of the rear bumper, taillights, or rear of the other vehicle (*Clockpoint 06*) in the First Harmful Event."

02 - Front-to-Front (Includes Head-On)

A "head-on" collision is one in which the front end of one vehicle collides with the front end of another vehicle, while the two vehicles are traveling in toward each other.

This element 02 is used for all head-on crashes and all crashes in which the fronts of both vehicles make contact as the First Harmful Event, regardless of the original direction of travel. Since 2002 direction of force is no longer used in determining head-on collisions.

03 - Angle - Front-to-Side, Same Direction

Used for angle crashes where the front of one vehicle makes contact with any point along the side of another in the First Harmful Event and the orientation of the vehicles at impact is in the same direction. This does not include right angles or broadside crashes (See element 05).

04 - Angle - Front-to-Side, Opposite Direction

This element is used for angle crashes where the front of one vehicle makes contact with any point along the side of another in the First Harmful Event and the orientation of the vehicles at impact is in the opposing directions. This does not include right angles or broadside crashes (See element 05).

05 - Angle - Front-to-Side, Right Angle (Includes Broadside)

Used for "broadside" or "T-bone" crashes in which front-to-side contact is made, and the vehicles are at a right-angle position. The front of one vehicle can make contact anywhere along the side of the other, not just Clockpoints 03 or 09.

This is repeated in the Vehicle and Person files.

<u>See the note at the end of this section, on the change in the interpretation of Manner of Collision from 2001 to 2002</u>

2002 and later

06 - Angle - Front-to-Side/Angle-Direction Not Specified

Used when the police indicate that it is an "angle" crash without providing enough detail in the narrative and diagram to determine the orientation of the vehicles in the First Harmful Events.

07 - Sideswipe - Same Direction

08 - Sideswipe - Opposite Direction

Sideswipe, elements 07 or 08 are used if the following are true for both vehicles involved in the First Harmful Event.

- 1 The initial engagement does not overlap the corner of either vehicle by more than four inches, so there is no significant involvement of the front or rear surface areas.
- 2 There is no pocketing of the impact in the suspension areas. The impact then swipes along the surface of the vehicle parallel to the direction of travel.
- 3 There is low retardation of the force along the surface of the vehicle.
- 4 End-swipes are coded as element 11 Other.

09 - Rear-to-Side

This element is used for crashes where the rear of a vehicle, and not the front, makes contact with the side of another. This happens when a vehicle backs up into the side of another vehicle.

10 - Rear-to-Rear

11 - Other (End-Swipes and Others)

This element is used for collisions where one vehicle's end swipes another vehicle instead of their sides swiping. Also, this element is used for any collision between two motor vehicles where the collision is not described by elements 01-10. An example is when one vehicle is airborne and makes contact with its front to the other vehicle's hood or top.

99 - Unknown

This is repeated in the Vehicle and Person files.

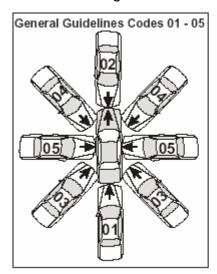
<u>See the note at the end of this section on the change in the interpretation of Manner of Collision from 2001 to 2002</u>

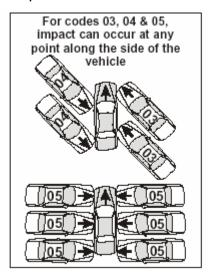
2002 and later

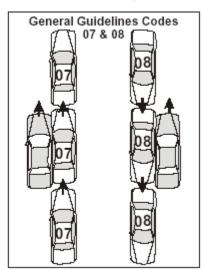
NOTES:

Refers only to crashes in which the FIRST HARMFUL EVENT is a collision between two motor vehicles in transport (codes 12 and 13).

Use the Diagrams below to help determine Manner of Collision codes 01-05, 07-08







Since 2002, this element has been based on the impact location (front, side, or rear) and vehicle orientation (facing in the same or opposite directions) of the contact vehicles in the First Harmful Event. The use of "direction of force" will no longer be used in determining this element. Prior to 2002, the "direction of force" immediately preceding the collision was allowed to be considered, especially in head-on collisions.

This is repeated in the Vehicle and Person files.

<u>See the note at the end of this section on the change in the interpretation of Manner of Collision from 2001 to 2002</u>

1978 to 2001

Variable = MAN_COLL

Element = 0 - Not Collision With Motor Vehicle in Transport

1 - Rear-End

2 - Head-On

3 - Rear-to-Rear

4 - Angle

5 - Sideswipe, Same Direction

6 - Sideswipe, Opposite Direction

9 - Unknown

1975 to 1977

Variable = MAN_COLL

Element = 0 - Not Collision With Motor Vehicle in Transport

1 - Rear-End

2 - Head-On

3 - Rear-to-Rear

4 - Angle

7 - Sideswipe (May either be same or opposite direction)

9 - Unknown

Note in the original files, from 1975 to 1977 sideswipe was coded as 5 but has since been changed to 7. These years are not consistent with the documentation of the time.

This is repeated in the Vehicle and Person files.

<u>See the note below on the change in the interpretation of Manner of Collision from</u> 2001 to 2002

Note: From 1975 to 2001, the manner of collision is totally dependent on the directions of travel of the vehicles involved. The direction of travel of the vehicles is often misunderstood. The direction of a vehicle is determined by the **pre-crash condition** direction of travel, just before the vehicle goes out of control. Example (1): Assume two vehicles are heading toward each other on the same roadway, one going north and the other going south. If the southbound vehicle skids on a patch of ice and turns 180° andimmediately is struck in the rear by the vehicle going north, then the manner of collision is "Head-On," not "Rear-End." Example (2): Had the vehicle going north sideswiped the southbound vehicle, which after the ice skid was pointed north, the manner of collision would be "Sideswipe **Opposite** Direction," even though both vehicles are pointed north at the time of the sideswipe. **The pre-crash condition directions of travel, for both vehicles, determine the outcome.** These examples involve a rotation of a vehicle just before the crash and can account for 20 to 30 percent of the coded cases. See "Impact" in the vehicle section of this guide.

Starting in 2002 and later, the manner of collision is dependent on the geometry of the points of impact. That is, Example (1) above is now coded 01, Front-to-Rear (includes **Rear-End**) and Example (2), is now coded 07 Sideswipe, **Same** Direction. This is a major change in the MAN_COLL variable. Care must be taken when using this variable over a time period that spans 2001 to 2002.

NHTSA'S MANNER OF COLLISION CONVENTION						
Classification	Da	Data Year and Code (MAN_COLL)				
	1975-1977	1978-2001	2002 and later			
Not Collision with Motor Vehicle in Transport	0	0	00			
Rear-End	1	1	01			
Head-On	2	2	02			
Angle	4	4	03-06			
Sideswipe	7	5, 6	07-08			
Other	3	3	09-11			
Unknown	9	9	99			

Milepoint

1982 and later

Variable = MILEPT

Element = Blanks

00000 - None

Actual to Nearest 0.1 mile (Assumed decimal, e.g., 12345 = 1234.5)

99999 - Unknown

Five digits are always coded.

EXAMPLES:

Milepoint	You Must Code
10	00100
39.89	00399
404	04040
73.1	00731

Data not collected prior to 1982.

Non-Motorists

1991 and later

Variable = PEDS

Element = # of Nonmotorists, i.e., any persons who are not occupants of a motor

vehicle in transport.

1975 to 1990 Data not available

Number of Lanes

1980 and later

Variable = NO_LANES

Element = Blank

1 - One lane

2 - Two lanes

3 - Three lanes

4 - Four lanes

5 - Five lanes

6 - Six lanes

7 - Seven or more lanes

9 - Unknown

1975 to 1979

Variable = NO_LANES

Element = Blank

1 - One lane

2 - Two lanes

3 - Three lanes

4 - Four lanes

5 - Five lanes

6 - Six or more lanes

9 - Unknown

The number of lanes refers to the number of lanes of a continuous cross-section of roadway. For example, a local roadway with one lane going north and one lane going south would be coded as two lanes. However, if a trafficway is a divided highway, with two lanes going north, a median, and two lanes going south, then the number of lanes is coded as two. If a trafficway has two lanes going north immediately adjacent to two lanes going south, one continuous cross-section of roadway, then the number of lanes is coded as four. This variable can be used with the trafficway flow variable TRAF_FLO to determine the trafficway geometry. For example:

IF (NO_LANES EQ 2) AND (TRAF_FLO EQ 1)

then one has a two-lane roadway that is not physically divided, that is what most people think of as a two-lane road, one lane going in each direction.

Person Forms Submitted

2003 and later

Before 2003, the policy was not to submit a Person Level form for occupants of van-based buses. This policy has changed beginning in 2003. Always submit a Person Level forms for all occupants of van-based vehicles, including van-based buses.

Variable = PERSONS

Element =

The number of persons involved in the crash, except for uninjured bus and train passengers. A form describing all other persons involved in a crash will be filed, i.e., this variable is a count of the persons in the crash.

1975 to 2002

Variable = PERSONS

Element =

The number of persons involved in the crash, except for uninjured bus and train passengers. A form describing all other persons involved in a crash will be filed, i.e., this variable is a count of the persons in the crash.

1982 and later

Note: In the case of a hit-and-run crash, a Vehicle-Driver form and a Person Level form for the driver are filled out. When the information about the vehicle-driver or person is not known -- which is often the case with hit-and-runs -- the values are coded as unknown.

Example: Between 1982 and 1994, the number of drivers coded with unknown sex fluctuated between 700 and 1,000, approximately 1.5 percent of all drivers involved in fatal crashes. Reviewing the 768 persons in the 1994 Annual Report file, all were drivers and 90 percent of them were involved in hit-and-run crashes.

1975 to 1981

In the event of a hit-and-run crash, if the vehicle information was not known, then no vehicle form was filled out. Likewise, if no information was known on the person level, usually the driver of the unknown vehicle, then a Person Level form was not filled out. The result is that the number of unknowns is much smaller for this time period than 1982 and later.

1975 to 1981

Example: From 1975 to 1980, there were 30 to 40 drivers coded with unknown sex, approximately 0.05 percent of all drivers involved in fatal crashes. In 1981 the number of drivers with unknown sex rose to over 300, approximately 0.5 percent of all drivers involved in fatal crashes.

Rail Grade Crossing Identifier

1979 and later

Variable = RAIL

Element = Blanks

0000000 - Not Applicable

nnnnnA - Six Digits Followed by One Alphabetic Valid F.R.A. Code

9999999 - Unknown

Related Factors Crash Level

Note: There are also vehicle-level-related factors in the Vehicle file, VEH_CF1 and VEH_CF2 and driver-related factors, also in the Vehicle file, namely DR_CF1, DR_CF2, DR_CF3 and (DR_CF4 since 1997). In addition there are person-related-factors P_CF1, P_CF2, and P_CF3 in the person file.

Note the FARS coder may have used any of the three variables to code a related factor. One must test all three variables to insure that the selected related factor is included.

1982 and later

Variables = CF1 or CF2 or CF3

Element = Blanks

- 00 None
- 01 Inadequate Warning of Exits, Lanes Narrowing, Traffic Controls etc.
- 02 Shoulder-Related (Design or Condition since 2002)
- 03 Other Construction-Created Condition
- 04 No or Obscured Pavement Marking
- 05 Surface Under Water
- 06 Inadequate Construction or Poor Design of Roadway, Bridge, etc.
- 07 Surface Washed Out (caved in, road slippage)
- 13 Aggressive Driving/Road Rage by Non-contact Vehicle Driver (since 2006)
- 14 Motor Vehicle (in Transport 1983 2004 only) struck by falling cargo or something that came loose from or something that was set in motion by a vehicle (since 1983)
- 15 Nonoccupant struck by falling cargo, or something came loose from or some thing that was set in motion by a vehicle (since 1983)
- 16 Nonoccupant struck vehicle (since 1983)
- 17 Vehicle set in motion by non-driver (since 1983)
- 18 Date of Crash and Date of EMS Notification were not the same day (since 1988)
- 19 Recent previous crash scene nearby (since 1989)
- 20 Police-Pursuit-Involved (since 1994)
- 21 Within Designated School Zone (since 1995)
- 22 Speed Limit Is a Statutory Limit as Recorded or Was Determined as This State's "Basic Rule" (since 1999)
- 99 Unknown

Related Factors Crash Level (Continued)

1975 to 1981

Except as noted (values 49 - 51 were added starting in 1979)

Variables = CF1 or CF2 or CF3

Element = 00 - None

VISION OBSCURED BY:

- 01 Rain, Snow, Fog, Smoke, Sand, Dust i.e. weather conditions
- 02 Reflected Glare, Bright Sunlight, Headlights
- 03 Curve, Hill or Other Design Features (including Traffic Signs, Embankments)
- 04 Building, Billboard, etc.
- 05 Trees, Crops, Vegetation
- 06 Moving Vehicle (including Load)
- 07 Parked Vehicle
- 08 Other Object Not Classified Above

SWERVING DUE TO:

- 20 Severe Crosswind
- 21 Wind From Passing Truck
- 22 Slippery Surface
- 23 Avoiding Debris or Objects in Road
- 24 Ruts, Holes, Bumps, in Road
- 25 Avoiding Animals in Road
- 26 Avoiding Vehicle in Road
- 27 Avoiding Phantom Vehicle
- 28 Avoiding Pedestrian, Pedalcyclist, Other Nonmotorist in Road
- 29 Avoiding Water, Snow, Oil Slick on Road

ROADWAY FEATURES:

- 40 Traffic Controls Not Functioning Properly
- 41 Inadequate Warning of Exits, Lanes Narrowing, Traffic Controls, etc.
- 42 Uncontrolled Intersection or Railroad Crossing
- 43 Shoulder Too Low or High
- 44 Shoulders Too Narrow or No Shoulders for Emergency Use
- 45 & 46 [No definition.]
- 47 Other Construction
- 48 No or Obscured Pavement Markings

Related Factors Crash Level (Continued)

1975 to 1981

Except as noted (values 49 - 51 were added starting in 1979)

ROADWAY FEATURES:

- 49 Surface Underwater (since 1979)
- 50 Inadequate Construction or Poor Design of Roadway, Bridge, etc. (since 1979)
- 51 Surface Washed Out (caved in, road slippage) (since 1979)
- 99 Unknown

Note: Starting in 1982, many of the Related Factors Crash Level factors, values 01 - 29, are coded as Related Factors - Driver Level, values 61 - 87, in the vehicle section of the data.

Relation to Junction

1991 and later

Variable = REL_JUNC

Element = 00 - None

NON-INTERCHANGE, i.e., all roadways are on the same level

- 01 Non-Junction
- 02 Intersection
- 03 Intersection-Related
- 04 Driveway, Alley Access, etc.
- 05 Entrance/Exit Ramp-Related
- 06 Rail Grade Crossing
- 07 In Crossover
- 08 Driveway-Access-Related (since 2003)
- 09 Unknown Non-Interchange

INTERCHANGE AREA, i.e., roadways are on different levels such as a cloverleaf

- 10 Intersection
- 11 Intersection-Related
- 12 Driveway Access
- 13 Entrance/Exit Ramp-Related
- 14 In Crossover
- 15 Other Location in Interchange
- 19 Unknown, Interchange Area
- 99 Unknown

1975 to 1990

Variable = REL_JUNC

Element =

- 1 Non-Junction
- 2 Intersection
- 3 Intersection-Related
- 4 Intersection Area
- 5 Driveway, Alley, Access, etc.
- 6 Entrance/Exit Ramp (since 1978)
- 7 Rail Grade Crossing (since 1979)
- 8 In Crossover (since 1980)
- 9 Unknown

Relation to Junction (Continued)

NHTSA'S Relation to Junction									
	Data Year and Code								
Classification	1975-1990 (REL_JUNC)	1991 and later (REL_JUNC)							
Non-Intersection	1	1							
Intersection	2-3	2-3, 10-11							
Non-Intersection	4-8	4-8, 12-15							
Unknown	9	9, 19, 99							
Unknown	9	9, 19, 99							

NHTSA'S Relation to Junction									
	Data Year and Code								
Classification	1975-1990 (REL_JUNC)	1991and later (REL_JUNC)							
Non-Junction	1	1							
Junction	2-3	2-3, 10-11							
Other	4-8	4-8, 12-15, 19							
Unknown	9	9, 99							
	-								

Relation to Trafficway

1998 and later

Variable = REL_ROAD

Element = Blanks

01 - On Roadway

The Roadway is that part of a trafficway designed, improved and ordinarily used for motor vehicle travel or, where various classes of motor vehicles are segregated, that part of a trafficway used by a particular class. Separate roadways may be provided for traffic going in opposite directions, for example northbound and southbound traffic or for trucks and automobiles. The roadway and any shoulder alongside the roadway together make up the roads.

02 - Shoulder

The Shoulder is that part of a trafficway contiguous with the roadway for emergency use, for accommodation of stopped vehicles and for lateral support of the roadway structure. A shoulder is a design feature of a road and may or may not be paved.

03 - Median

A Median is defined as that area of a divided trafficway between parallel roads separating the travelways for traffic in opposite directions. The principal functions of a median are to provide the desired freedom from interference of opposing traffic, to provide a recovery area for out-of-control vehicles, to provide a stopping area in case of emergencies, to provide for speed change and storage of left-turning and U-turning vehicles, and to minimize headlight glare. Medians may be depressed, raised or flush. Flush medians can be as little as 4-feet wide between roadway edgelines. Painted roadway edgelines 4 feet wide or wider denote medians. Medians of lesser width must have a barrier to be considered a median. Medians do not include "shoulders" and "separators."

04 - Roadside

The Roadside refers to a location off the roadway, but inside the right-of-way. It is the outermost part of the trafficway, which lay between the outer property line or other barrier and the edge of the first road encountered in the trafficway.

05 - Outside Trafficway/Outside Right-of-way

06 - Off Roadway - Location Unknown

Off Roadway - Location Unknown refers to a location off the roadway, but its relationship to the right-of-way is not known.

07 - In Parking Lane/Zone (Since 2007)

07 - In Parking Lane (1998-2006)

In Parking Lane refers to a strip of road located on the roadway, or next to the roadway, on which parking is permitted. This includes curb-side and edge-of roadway parking (for example, legal residential parking, city street parking, etc.). Sometimes a strip of roadway can be designated for parking at certain hours of the day (parking lane) and for regular travel at other hours (travel lane). This element should not be used during hours when parking is NOT permitted.

Relation to Trafficway (Continued) 1998 and later

08 - Gore (See figure on page 49)

A gore is an area of land where two roadways diverge or converge. The area is bounded on two sides by the edges of the roadways, which join at the point of divergence or convergence. The direction of traffic must be the same on both of these roadways. The area includes shoulders or marked pavement if any, between the roadways. The third side is 60 meters (approximately 200 feet) from the point of divergence of convergence or, if any other road is within 70 meters (230 feet) of that point, a line 10 meters (33 feet) from the nearest edge of such road.

Gore Inclusions:

- Areas at rest area entry or exit ramps.
- Areas at truck weight station entry or exit ramps.
- Areas where two main roadways diverge or converge.
- Areas where a ramp and another roadway, or two ramps, diverge or converge.
- Areas where a frontage road and another roadway or two frontage roads, diverge or converge.
- And others.

Gore Exclusions:

- Islands for channelization of vehicle movements.
- Islands for pedestrian refuge.

10 - Separator

A Separator is the area of a trafficway between parallel roads separating travel in the same direction or separating a frontage road from other roads (see Trafficway Diagram in this section). A Separator may be a physical barrier or a depressed, raised, flush, or vegetated area between roads.

11 - Two-way Continuous Left-turn Lane (since 2001)

A Two-Way Continuous Left-Turn Lane is for left-turning vehicles in both directions of travel. Vehicles stopped or in motion within a continuous left-turn lane are considered to be in transport, and should be included.

(See Trafficway Flow)

99 - Unknown

Relation to Trafficway (Continued) 1975 to 1997

Variable = REL_ROAD

Element = 1 - On Roadway

2 - Shoulder

3 - Median

4 - Roadside

5 - Outside Right-of-way

6 - Off Roadway - Location Unknown

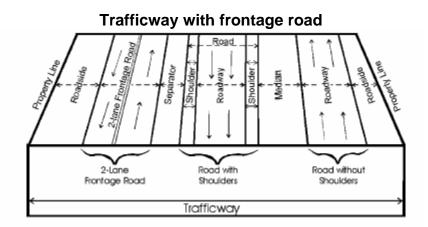
7 - In Parking Lane (since 1980)

8 - Gore (since 1982)

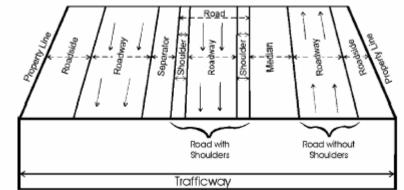
9 - Unknown

NHTSA'S Relation to Roadway Convention									
Classification	Data Year and Code (REL_ROAD)								
	1975-1997	1998 and later							
On roadway	1	01							
Off roadway/shoulder	2	02							
Off roadway/median	3	03, 11							
Off roadway/other	4-8	04-08, 10							
Unknown	9	99							

Relation to Trafficway (Continued)



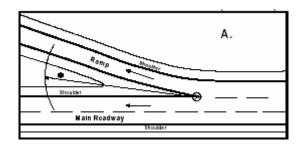
Trafficway with multiple roadways in the same direction

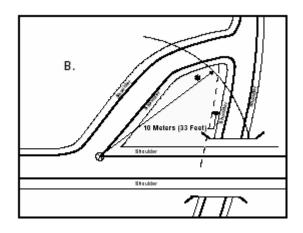


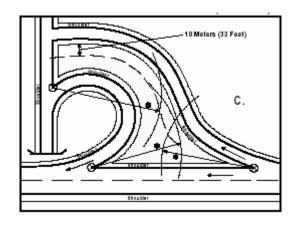
Relation to Trafficway (Continued)

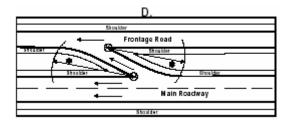
Gore

Radius of 60 Meters (About 200 Feet)









Roadway Alignment

1975 and later

Variable = ALIGNMNT

Element = Blank

1 - Straight2 - Curved9 - Unknown

1975 to 1976

Note for 1975 and 1976 the data were originally coded differently, but the current 1975 and 1976 files use the values above. This is a case where the original coding charts are misleading.

Roadway Function Class

This comes from the Vehicle File.

1987 and later

Variable = ROAD_FNC

Element = Blanks

00 - None

01 - Rural Principal Arterial - Interstate

02 - Rural Principal Arterial - Other

03 - Rural Minor Arterial

04 - Rural Major Collector

05 - Rural Minor Collector

06 - Rural Local Road or Street

09 - Rural Unknown

11 - Urban Principal Arterial - Interstate

12 - Urban Principal Arterial - Other Freeways or Expressways

13 - Urban Other Principal Arterial

14 - Urban Minor Arterial

15 - Urban Collector

16 - Urban Local Road or Street

19 - Urban Unknown

99 - Unknown

1987 and later

Variable = ROUTE

Element =

- 1 Interstate
- 2 U.S. Highway
- 3 State Highway
- 4 County Road

LOCAL STREET

- 5 Township
- 6 Municipality
- 7 Frontage Road (since 1994)
- 8 Other
- 9 Unknown

Roadway Function Class (Continued)

This is repeated in the Person File.

1981 to 1986

Variable = ROAD_FNC

Element = 1 - Principal Arterial - Interstate

2 - Principal Arterial - Other Urban Freeways and Expressways

3 - Principal Arterial - Other

4 - Minor Arterial

5 - Urban Collector

6 - Major Rural Collector7 - Minor Rural Collector

8 - Local Road or Street

9 - Unknown

Variable = LAND_USE

Element = 1 - Urban

2 - Rural

9 - Unknown

1975 to 1980

Variable = ROAD_FNC

Element = This variable is included in the format, but is not initialized. Do not use it.

1982 to 1986

Variable = CL_TWAY (see LAND_USE next page)

Element = 1 - Interstate

2 - Other U.S. Route

3 - Other State Route

4 - County Road

5 - Local Street

8 - Other Road

9 - Unknown

1981

Variable = CL_TWAY

Data were not available for this variable in 1981

Roadway Function Class (Continued)

This is repeated in the Person File.

1975 to 1980

Variable = CL_TWAY (see LAND_USE below)

Element = 1 - Interstate

2 - Other Limited Access

3 - Other U.S. Route

4 - Other State Route

5 - Other Major Artery

6 - County Road

7 - Local Street

8 - Other Road

9 - Unknown

1975 to 1980

Variable = LAND_USE

The variable LAND_USE is defined by the Federal Highway Administration and does not necessarily coincide with the U.S. Census Bureau's definition or any other definition of urban or rural. It has been determined there are errors in the 1975 and 1976 data for this variable; consequently, care should be taken when comparing data over several years.

Element = 1 - Urban

2 - Rural

9 - Unknown

An interesting visual of rural and urban roadways can be found at:

http://ntl.bts.gov/lib/23000/23100/23121/09RoadFunction.pdf (Continued on Next Page)

Roadway Function Class (Continued) This is repeated in the Person File.

NHTSA'S Roadway Function Class Convention									
Classification	Data Year and Code (ROAD_FNC)								
	1981-1986	1987 and later							
Interstate, principal arterial	1	01, 11							
Freeway and expressway, principal arterial	2	12							
Principal arterial, other	3	02, 13							
Minor arterial	4	03, 14							
Collector	5, 6, 7	04, 05, 15							
Local	8	06, 16							
Unknown	9	09, 19, 99							

NHTSA'S Land Use (Rural/Urban) Convention								
	Data Year and Code							
Classification	1981-1986 (LAND_USE)	1987 and later (ROAD_FNC)						
Rural	2	01-06, 09						
Urban	1	11-16, 19						
Unknown	9	99						

NHTSA'S Interstate and Non-Interstate Convention									
	Data Year and Code								
Classification	1975-1980 (CL_TWAY)	1981-1986 (ROAD_FNC)	1987 and later (ROAD_FNC)						
Interstate	1	1	01, 11						
Non-Interstate	2-8	2-8	02-06, 12-16						
Unknown	9	9	09, 19, 99						

See note on the next page about rural and urban crashes. (Continued on Next Page)

Roadway Function Class (Continued)

This is repeated in the Person File.

Rural/Urban Crashes: There seems to be some inconsistencies with the coding of rural and urban crashes. Note the shaded areas of the chart below. There are no rural crashes in the District of Columbia. Mississippi and Utah have unexplained increases in rural crashes in recent years.

Percent of Rural Crashes by Year and State															
_	Year														
State	1990	1991	1992	1993	1994	1995	1996	1997	1998	1999	2000	2001	2002	2003	2004
Alabama	71.4	70.8	70.2	73.4	68.9	66.0	67.9	62.4	63.6	69.9	69.6	70.0	73.8	66.6	63.3
Alaska	65.2	58.9	76.4	61.4	72.9	64.0	72.2	70.6	63.5	67.1	64.5	58.8	48.7	63.2	65.6
Arizona	58.5	60.9	54.6	52.1	52.7	46.3	49.7	48.7	51.5	50.6	51.0	48.3	50.1	50.9	48.2
Arkansas	73.1	74.5	73.0	79.2	80.9	80.7	80.7	79.1	76.0	77.8	78.4	78.1	76.3	75.0	77.4
California	39.0	39.1	39.0	39.4	39.8	40.8	37.9	39.7	40.4	40.0	36.6	37.7	40.1	38.0	38.8
Colorado	56.5	63.5	56.2	59.5	57.9	59.1	58.0	57.7	60.8	61.8	54.3	61.5	57.0	52.3	58.6
Connecticut	26.5	28.5	29.3	26.5	29.9	27.2	26.7	31.1	26.1	27.4	26.8	26.2	15.9	20.6	24.5
Delaware	52.9	58.9	69.5	51.5	61.0	51.8	50.5	57.5	53.8	50.5	57.8	50.4	63.2	52.6	56.8
District of Columbia	0.0	0.0	0.0	0.0	0.0	0.0	0.0	0.0	0.0	2.5	6.7	3.4	0.0	0.0	0.0
Florida	45.2	42.3	41.9	46.2	44.4	44.4	43.3	44.2	44.8	45.5	46.8	46.3	44.0	48.5	49.1
Georgia	63.0	61.3	55.2	53.5	55.3	57.3	58.3	57.2	59.3	58.3	55.5	56.3	59.9	57.8	51.5
Hawaii	52.3	59.7	43.4	39.3	36.4	33.9	46.3	41.9	42.5	52.2	35.3	46.2	33.0	36.5	42.2
Idaho	83.8	89.1	86.0	91.5	84.0	83.7	82.5	88.2	90.6	85.7	85.1	83.1	80.0	82.4	80.8
Illinois	41.1	45.2	45.4	43.6	47.0	44.9	41.5	42.0	41.2	42.6	38.0	40.9	38.9	44.0	40.8
Indiana	62.4	67.8	64.1	62.3	58.9	58.6	59.2	68.0	68.1	70.2	58.8	78.5	79.8	66.5	63.8

.8 76.5 .3 76.9 .1 79.5 .6 70.7 .2 84.1 .8 39.0 .7 24.1	72.6 7 78.2 7 66.1 6 79.6 8 44.6 4	76.6 72.0 77.9 71.7	74.7 75.9 82.5	78.7 72.8 80.5	1996 79.8 76.7	Year 1997 75.7	1998 76.4	1999 79.2	2000 76.9	2001	2002	2003	2004
.8 76.5 .3 76.9 .1 79.5 .6 70.7 .2 84.1 .8 39.0 .7 24.1	71.8 7 72.6 7 78.2 7 66.1 6 79.6 8 44.6 4	76.6 72.0 77.9 71.7	74.7 75.9 82.5	78.7 72.8	79.8	75.7					2002	2003	2004
.3 76.9 .1 79.5 .6 70.7 .2 84.1 .8 39.0 .7 24.1	72.6 7 78.2 7 66.1 6 79.6 8 44.6 4	72.0 77.9 71.7	75.9 82.5	72.8	-		76.4	79.2	76.0			1	
.3 76.9 .1 79.5 .6 70.7 .2 84.1 .8 39.0 .7 24.1	72.6 7 78.2 7 66.1 6 79.6 8 44.6 4	72.0 77.9 71.7	75.9 82.5	72.8	-		70.4	/ 4 /		75.2	76.0	74.7	84.8
.1 79.5 .6 70.7 .2 84.1 .8 39.0 .7 24.1	78.2 7 66.1 6 79.6 8 44.6 4	77.9 71.7	82.5	***************************************	1 /0./	70 4	71.1			75.3	76.9	72.8	77.0
.6 70.7 .2 84.1 .8 39.0 .7 24.1	66.1 6 79.6 8 44.6 4	71.7				72.1	71.1	72.0	77.8	73.6	75.1 75.7	77.3	75.4
.2 84.1 .8 39.0 .7 24.1	79.6 8 44.6 4			-	75.3	79.8	77.7	80.0	75.6	75.3			70.3
.8 39.0 .7 24.1	44.6 4		75.6	72.0	69.3	64.1	67.3	69.5	70.7	67.8	66.8	63.2	
.7 24.1		89.3	77.1	79.4	83.4	81.4	81.8	81.5	82.2	85.3	90.9	97.8	96.6
	~ 4 4 6		39.4	44.6	39.2	45.9	40.1	39.2	40.0	41.7	40.7	43.1	38.7
		22.7	21.0	19.1	22.7	19.5	25.5	26.2	20.0	19.5	19.6	10.8	22.1
.0 50.8			50.4	50.5	53.5	50.4	55.8	49.9	51.1	52.5	56.2	50.4	48.1
.7 72.5			67.0	69.7	68.0	69.9	70.8	73.5	71.1	66.9	72.2	70.2	71.0
.8 81.4		_	79.7	79.3	83.3	98.8	98.3	99.0	99.6	99.7	99.0	75.6	77.0
.9 66.0	68.8	69.1	69.2	68.5	68.0	67.9	69.3	71.4	69.4	64.6	70.4	70.1	72.6
.4 88.4	92.1 8	89.2	95.6	90.9	89.9	93.3	88.9	90.7	93.1	95.5	92.2	89.5	93.3
.5 74.3	78.2	78.9	76.9	82.7	77.9	80.8	81.5	83.1	83.9	72.1	81.3	79.0	79.2
.6 54.2	51.7 5	51.7	51.5	51.3	44.8	44.7	51.7	47.9	39.8	45.3	43.0	37.9	36.1
.3 71.8	72.9 7	47.2	63.8	62.6	62.4	72.5	77.4	66.9	68.4	69.4	71.8	70.7	70.3
.9 28.7	25.8 2	26.6	31.5	25.0	21.8	27.9	24.3	26.8	24.0	23.2	23.8	12.8	20.8
.9 70.1	69.3 7	71.5	70.6	73.6	69.7	75.8	76.2	75.5	73.1	70.8	67.3	73.0	75.6
.3 32.3	33.9 3	33.8	35.5	33.3	40.7	48.1	59.2	55.9	55.9	57.4	43.6	38.1	37.5
			70.4	70.2	69.8	68.3	63.9	60.4	63.2	67.6	72.0	72.6	73.5
.2 72.2				•								81.1	86.3
	25.8 2 69.3 7 33.9 3 74.5 6	.9 28.7 .9 70.1 .3 32.3 .2 72.2	.9 28.7 26.6 .9 70.1 71.5 .3 32.3 33.8 .2 72.2 70.5	.9 28.7 26.6 31.5 .9 70.1 71.5 70.6 .3 32.3 33.8 35.5 .2 72.2 70.5 70.4	.9 28.7 26.6 31.5 25.0 .9 70.1 71.5 70.6 73.6 .3 32.3 33.8 35.5 33.3 .2 72.2 70.5 70.4 70.2	.9 28.7 26.6 31.5 25.0 21.8 .9 70.1 71.5 70.6 73.6 69.7 .3 32.3 33.8 35.5 33.3 40.7 .2 72.2 70.5 70.4 70.2 69.8	.9 28.7 26.6 31.5 25.0 21.8 27.9 .9 70.1 71.5 70.6 73.6 69.7 75.8 .3 32.3 33.8 35.5 33.3 40.7 48.1 .2 72.2 70.5 70.4 70.2 69.8 68.3	.9 28.7 26.6 31.5 25.0 21.8 27.9 24.3 .9 70.1 71.5 70.6 73.6 69.7 75.8 76.2 .3 32.3 33.8 35.5 33.3 40.7 48.1 59.2 .2 72.2 70.5 70.4 70.2 69.8 68.3 63.9	.9 28.7 26.6 31.5 25.0 21.8 27.9 24.3 26.8 .9 70.1 71.5 70.6 73.6 69.7 75.8 76.2 75.5 .3 32.3 33.8 35.5 33.3 40.7 48.1 59.2 55.9 .2 72.2 70.5 70.4 70.2 69.8 68.3 63.9 60.4	.9 28.7 26.6 31.5 25.0 21.8 27.9 24.3 26.8 24.0 .9 70.1 71.5 70.6 73.6 69.7 75.8 76.2 75.5 73.1 .3 32.3 33.8 35.5 33.3 40.7 48.1 59.2 55.9 55.9 .2 72.2 70.5 70.4 70.2 69.8 68.3 63.9 60.4 63.2	.9 28.7 26.6 31.5 25.0 21.8 27.9 24.3 26.8 24.0 23.2 .9 70.1 71.5 70.6 73.6 69.7 75.8 76.2 75.5 73.1 70.8 .3 32.3 33.8 35.5 33.3 40.7 48.1 59.2 55.9 55.9 57.4 .2 72.2 70.5 70.4 70.2 69.8 68.3 63.9 60.4 63.2 67.6	.9 28.7 26.6 31.5 25.0 21.8 27.9 24.3 26.8 24.0 23.2 23.8 .9 70.1 71.5 70.6 73.6 69.7 75.8 76.2 75.5 73.1 70.8 67.3 .3 32.3 33.8 35.5 33.3 40.7 48.1 59.2 55.9 55.9 57.4 43.6 .2 72.2 70.5 70.4 70.2 69.8 68.3 63.9 60.4 63.2 67.6 72.0	.9 28.7 26.6 31.5 25.0 21.8 27.9 24.3 26.8 24.0 23.2 23.8 12.8 .9 70.1 71.5 70.6 73.6 69.7 75.8 76.2 75.5 73.1 70.8 67.3 73.0 .3 32.3 33.8 35.5 33.3 40.7 48.1 59.2 55.9 55.9 57.4 43.6 38.1 .2 72.2 70.5 70.4 70.2 69.8 68.3 63.9 60.4 63.2 67.6 72.0 72.6

Percent of Rural Crashes by Year and State															
	Year														
State	1990	1991	1992	1993	1994	1995	1996	1997	1998	1999	2000	2001	2002	2003	2004
												L			
Ohio	56.8	58.6	60.8	61.4	60.0	59.0	58.4	57.4	59.6	62.9	38.9	61.6	65.1	52.0	60.5
Oklahoma	72.4	72.4	72.3	71.9	71.1	72.7	70.1	71.3	71.7	70.8	73.2	71.6	71.7	69.9	70.2
Oregon	72.6	71.6	72.1	70.0	70.2	71.0	71.4	69.9	74.6	71.4	78.1	73.6	77.1	70.2	74.7
Pennsylvania	55.9	56.6	55.3	54.9	55.2	53.9	53.4	54.7	55.8	57.8	60.5	54.4	61.1	64.6	53.7
Rhode Island	24.1	15.5	21.9	21.4	21.0	15.6	18.5	18.2	17.1	15.3	15.1	14.1	19.8	17.7	23.1
South Carolina	78.2	78.3	76.9	80.7	84.1	87.6	91.2	89.3	84.4	85.4	87.1	89.1	89.1	89.6	90.2
South Dakota	88.5	90.0	92.9	90.7	89.4	84.3	85.9	90.6	89.9	86.0	92.0	89.0	89.9	89.0	89.8
Tennessee	62.7	64.8	64.1	63.5	57.3	63.3	60.8	57.6	62.7	63.6	65.3	63.9	62.5	58.1	60.4
Texas	52.9	49.2	52.1	52.9	53.5	52.2	54.9	54.9	54.7	56.1	54.9	53.8	53.9	56.1	54.6
Utah	68.2	62.4	63.0	59.5	62.3	61.8	74.3	80.6	77.9	96.2	94.7	74.0	70.8	74.8	70.4
Vermont	89.3	91.0	85.1	96.0	89.9	88.4	86.5	87.5	83.0	89.0	91.8	91.7	91.3	84.1	84.5
Virginia	65.6	68.6	64.3	63.4	62.9	65.6	61.9	65.3	61.8	63.0	59.8	61.9	60.6	64.1	56.9
Washington	58.3	63.3	59.3	64.6	59.7	58.5	59.4	59.3	53.1	60.1	56.1	59.0	64.8	61.6	63.2
West Virginia	83.3	83.6	86.1	84.1	82.4	81.8	86.3	86.3	82.4	82.2	84.5	85.1	85.8	82.3	86.1
Wisconsin	74.9	79.9	76.5	75.2	75.9	77.2	77.4	76.2	75.9	77.5	75.3	78.2	75.2	66.5	72.2
Wyoming	81.0	83.7	83.8	76.0	84.6	84.8	81.0	88.9	87.6	87.0	95.5	87.7	84.1	80.1	86.6
U.S. Total	56.3	57.1	56.6	56.9	57.0	56.9	57.1	58.4	59.4	60.0	58.1	56.8	59.1	57.2	57.4
Puerto Rico	50.6	51.2	50.4	44.1	37.8	39.2	37.7	37.1	39.1	38.4	41.5	39.4	49.4	47.6	45.6
U.S. & Puerto Rico Total	56.0	56.8	56.3	56.4	56.5	56.5	56.7	57.9	59.0	59.5	57.7	58.2	58.8	56.9	57.1

Roadway Profile

1982 and later

Variable = PROFILE

Element = Blank

1 - Level

2 - Grade

3 - Hill crest

4 - Sag

9 - Unknown

1975 to 1981

Variable = PROFILE

Element = 1 - Level

2 - Grade

9 - Unknown

Note, for 1975 and 1976, the data were originally coded differently, but the current 1975 and 1976 files use the values above. This is a case where the original coding charts are misleading.

Roadway Surface Condition

2007 and later

```
Variable = SUR_COND
```

Element = Blank

1 - Dry

2 - Wet

3 - Snow or Slush

4 – Ice/Frost

5 - Sand, Dirt, Mud, Gravel

6 - Water (Standing or Moving)

7 - Oil

8 - Other

9 - Unknown

1975 and 2006

Variable = SUR_COND

Element = Blank

1 - Dry

2 - Wet

3 - Snow or Slush

4 - Ice

5 - Sand, Dirt, Oil

8 - Other

9 - Unknown

Data from 1979 and earlier were originally coded differently but have been converted to the above codes.

1975 and later

Variable = PAVE_TYP

Element = Blank

1 - Concrete

2 - Blacktop (Bituminous)

3 - Brick or Block

4 - Slag, Gravel or Stone

5 - Dirt

8 - Other

9 - Unknown

School-Bus-Related

This is repeated in the Person file.

1977 and later

Variable = SCH_BUS

School Bus - refers to a motor vehicle which satisfies the following criteria:

- externally identifiable to other traffic units as a school/pupil transport vehicle;
- operated or owned by a public or private school;
- where the institution's students may range from pre-school through high school;
- whose occupants, if any, are associated with the institution; and,
- the vehicle is in operation at the time of the crash to and from the school or on a school-sponsored activity or trip.

Element = 0 - No

Use this code if it cannot be determined that a school bus or a vehicle functioning as a school bus was involved. Also use this code if the "school bus" was merely a "phantom" vehicle in the crash and was not engaged in activity or movement related to boarding or discharging passengers (e.g., a motorist claims a school bus ran him off the road but made no contact; a school bus in the left lane blocks the view of a motorist making a right-turn-on-red)

1 - Yes

Crashes in which a vehicle functioning as a school bus was directly or indirectly involved.

This code applies to crashes in which a school bus or a **vehicle functioning as a school bus** was directly or indirectly involved. A vehicle functioning as a school bus may not be externally identifiable as a school/pupil transport vehicle, but does meet all of the other criteria above and therefore qualifies as a vehicle used as a school bus.

Examples:

- 1. A transit bus at the time of the crash, used exclusively (no other passengers except students) to transport students to/from school or school-related activity.
- 2. Vans or station wagons used by schools to pick up/drop off students only (does not include a parent picking up/dropping off students in a private vehicle).

The "school bus" does not have to be a traffic unit in the crash, but it must have been involved in some school-related activity (e.g., children boarding or alighting from the bus, bus stopping at or pulling from a location of such activity, etc.).

School-Bus-Related (Continued)

This is repeated in the Person File.

Note: Also check the variable SPEC_USE in the Vehicle file. When the variable SPEC_USE is set to the value 2 then the vehicle is used as a school bus.

This code applies to crashes in which a vehicle functioning as a school bus was directly or indirectly involved. The "school bus" does not have to be a traffic unit in the crash, but it must have been involved in some school-related activity (e.g., children boarding or alighting from the bus; bus stopping at or pulling from a location of such activity, etc.)

If school-bus-related is yes, then the crash and <u>all</u> fatalities in that crash are school-bus-related.

A school bus crash is (1) a motor vehicle crash in which a school bus, with or without a pupil on board, is involved directly as a contact vehicle, or (2) a motor vehicle crash or an other-road-vehicle crash in which a school bus, with or without a pupil or board, is involved indirectly as a non-contact vehicle.

Additional explanation - inclusions:

A collision involving a motor vehicle in transport in which one or more than one school bus strikes or *is* struck by another road vehicle (*directly involved*).

A collision involving a pedestrian in which a child approaching or leaving a school bus, stopped and with its red lights flashing, is struck and injured by a motor vehicle (indirectly involved).

A collision crash or non-collision crash involving a motor vehicle in transport passing a school bus stopped and with its red lights flashing (the school bus is a non-contact vehicle indirectly involved).

A collision crash in which a child approaching or leaving a school bus, stopped and with its red light flashing, is struck and injured by a pedalcyclist (school bus indirectly involved).

Additional explanation exclusions:

A collision crash or non-collision crash involving a motor vehicle which is normally used as a school bus, but is carrying only senior citizens when the collision occurs.

Special Jurisdiction

The special jurisdiction code refers to a road which may be under special jurisdiction even though it is patrolled by State, county, or local police (e.g., all State highways running through Indian reservations are under the jurisdiction of the Indian reservation.

1975 and later

except as noted

Variable = SP_JUR

Element = Blank

- 0 No Special Jurisdiction
- 1 National Park Service
- 2 Military
- 3 Indian Reservation
- 4 College/University Campus
- 5 Other Federal Properties (since 1977)
- 8 Other (since 1976)
- 9 Unknown

Speed Limit

1980 and later

Variable = SP_LIMIT

Element = Blanks

00 - No Statutory Limit

01-98 - Speed Limit in Miles per Hour

99 - Unknown

1979

Variable = SP_LIMIT

Element = 01-98 - Speed Limit in Miles per Hour

99 - Unknown

1977 to 1978

Variable = SP_LIMIT

Element = 01-94 - Speed Limit in Miles per Hour

95 - Speed Limit is 95 mph or Greater

96 - No Statutory Limit

99 - Unknown

1975 to 1976

Variable = SP_LIMIT

Element = 01-94 - Speed Limit in Miles per Hour

95 - Speed Limit Is 95 mph or Greater

96 - No Statutory Limit 98 - Not Reportable

99 - Unknown

Note: TRAV_SP, travel speed, an estimate of the speed of the vehicle involved in the crash is found in the Vehicle file. Travel speed is often an estimate of the actual speed by the investigating officers.

State

This is repeated in the Vehicle and Person files.

1975 and later

Variable = STATE

Element = GSA State codes except for 43, Puerto Rico - This is the State in which The State in which the vehicle is registered, the crash occurred. REG STAT, is found in the Vehicle file; the coding is the same.

If the object of the analysis is to examine the effects of the environment, then use REG STAT rather than STATE.

> 01 - Alabama 02 - Alaska 04 - Arizona 05 - Arkansas 06 - California 08 - Colorado 09 - Connecticut 10 - Delaware

11 - District of Columbia

12 - Florida 13 - Georgia 15 - Hawaii 16 - Idaho 17 - Illinois 18 - Indiana 19 - Iowa 20 - Kansas 21 - Kentucky 22 - Louisiana 23 - Maine 24 - Marvland

25 - Massachusetts

26 - Michigan 27 - Minnesota 28 - Mississippi 29 - Missouri 30 - Montana

31 - Nebraska 32 - Nevada

33 - New Hampshire 34 - New Jersey 35 - New Mexico 36 - New York

37 - North Carolina 38 - North Dakota

39 - Ohio

40 - Oklahoma 41 - Oregon 42 - Pennsylvania 43 - Puerto Rico 44 - Rhode Island 45 - South Carolina 46 - South Dakota 47 - Tennessee

48 - Texas 49 - Utah 50 - Vermont 51 - Virginia

52 - Virgin Islands (since 2004)

53 - Washington 54 - West Virginia 55 - Wisconsin 56 - Wyoming

State Case

1975 and later

Variable = ST_CASE

This variable is in each Accident, Vehicle and Person record. It is a combination of the GSA State code and an assigned consecutive number. It is a unique identifier for the crash within the year. It is used as the key, when any two of these files from the same year are merged.

This variable is stored as a numeric variable of six characters; the first two characters are the State code, and the next four characters are case number, with leading zeros if necessary.

Also see: VEH_NO, Vehicle Number, in the Vehicle File or Person File

Time

1999 and later

```
Variables = HOUR
or NOT_HOUR
or ARR_HOUR
or HOSP_HR (since 1987)
```

Element = 00-24 - Valid Military Times

99 - Unknown

99 and MINUTE = 97 Officially Canceled (Does not apply to

NOT_HOUR)

99 and MINUTE = 98 Unknown Whether Transported

(Does not apply to NOT_HOUR)

```
Variable = MINUTE
or NOT_MIN
or ARR_MIN
or HOSP_MN (since 1987)
```

Element = 00-59 - The minute of notification/arrival

99 - Unknown

HOUR and MINUTE are the time of the crash, in hours and minutes.

NOT_HOUR and NOT_MIN are the times, in hours and minutes, of the notification of the need for emergency medical service, i.e., the time of the 911 call.

ARR_HOUR and ARR_MIN are the arrival times, in hours and minutes, of the emergency medical service at the <u>crash scene</u>.

HOSP_HR and HOSP_MIN are the arrival times, in hours and minutes of the emergency medical service at the hospital.

Note that the time of the crash/arrival of the emergency medical service can occur in a different day than the arrival of emergency medical service at the crash scene/hospital. All time is 24-hour military time.

If you need to separate day and night see the variable LGT_COND under the heading Light Condition.

Time (Continued)

```
1975 to 1998
```

(except HOSP_HR and HOSP_MN)

Variables = HOUR

or NOT_HOUR

or ARR HOUR

or HOSP_HR (since 1987)

Element = 00 and MINUTE = 00, Not Notified/Officially Canceled/Not Transported

00-24 - Valid Military Times

99 - Unknown

Variable = MINUTE

or NOT_MIN

or ARR MIN

or HOSP_MN (since 1987)

Element = 00-59 - The minute of notification/arrival

99 - Unknown

HOUR and MINUTE are the time of the crash, in hours and minutes.

NOT_HOUR and NOT_MIN are the times, in hours and minutes, of the notification of the need for emergency medical service, i.e., the time of the 911 call.

ARR_HOUR and ARR_MIN are the arrival times, in hours and minutes, of the emergency medical service at the <u>crash scene</u>.

HOSP_HR and HOSP_MIN are the arrival times, in hours and minutes, of the emergency medical service at the hospital.

Note that the time of the crash/arrival of the emergency medical service can occur in a different day than the arrival of emergency medical service at the crash scene/hospital. All time is 24-hour military time.

If you need to separate day and night, see the variable LGT_COND under the heading Light Condition.

Traffic Control Devices

1982 and later

Note: that in 1991 the descriptions of the variables obtained from a PROC CONTENTS changed, but the values did not if agency SAS files are used.

Variable = TRA CONT

Element = Blanks

00 - No Controls

NOT AT RAILROAD GRADE CROSSINGS

Highway Traffic Signals

- 01 Traffic control signal (on colors) without pedestrian signal
- 02 Traffic control (on colors) with pedestrian signal
- 03 Traffic control signal (on colors) not know if pedestrian signal
- 04 Flashing traffic control signal
- 05 Flashing beacon
- 06 Flashing highway traffic signal, type unknown, or other
- 07 Lane use control signal
- 08 Other highway traffic signal
- 09 Unknown highway traffic signal

Regulatory Signs

- 20 Stop sign
- 21 Yield sign
- 28 Other regulatory sign
- 29 Unknown type regulatory sign

School Zone Signs

- 30 School speed limit sign
- 31 School advance or crossing sign
- 38 Other school-related sign
- 39 Unknown type school zone sign

Warning Sign

- 40 Warning sign
- 41 Electronic warning sign (since 2002)

Miscellaneous not at Railroad Crossing

50 - Officer, crossing guard, flagman, etc.

Traffic Control Devices (Continued)

1982 and later

Variable = TRA_CONT

AT RAILROAD GRADE CROSSINGS

Active Devices

- 60 Gates
- 61 Flashing lights
- 62 Traffic control signal
- 63 Wigwags
- 64 Bells
- 68 Other train-activated device
- 69 Active device, type unknown

Passive Devices

- 70 Cross bucks
- 71 Stop sign
- 72 Other railroad crossing sign
- 73 Special warning device watchman, flagged by crew
- 78 Other passive device
- 79 Passive device, type unknown

Miscellaneous Devices at Railroad Crossing

80 - Grade crossing controlled, type unknown

WHETHER OR NOT AT RAILROAD GRADE CROSSING

- 98 Other
- 99 Unknown

1975 to 1981

Variable = TRA CONT

Element = 00 - No Controls

01 - Flashing Traffic Signals

02 - On Colors Traffic Signal

03 - Stop Sign

04 - Yield Sign

05 - Physically Controlled Railroad Crossing

06 - Stop Sign for Railroad Crossing

07 - Other Railroad Crossing

08 - School Zone Sign

09 - Traffic Controls Not Functioning

10 - Pedestrian Signal (since 1978)

98 - Other

99 - Unknown

Original coding manuals are not consistent with the current structure of the data. (Continued on Next Page)

Traffic Control Devices (Continued)

1982 and later

Variable = T_CONT_F

Element = Blank

- 0 No Controls
- 1 Device Not Functioning
- Device not functioning at all (e.g., signal out, sign knocked down)

 2 Device Functioning Functioning Improperly

Used when the device was functioning to an extent but not as intended (e.g., red signal lamp burned out, sign twisted or obscured by vegetation)

3 - Device Functioning Properly

Unless specifically noted and TRAFFIC CONTROL DEVICE is not equal to "0," assume that the device was functioning properly (Element 3).

9 - Unknown

Used if the police crash report notes that it is unknown whether the device was functioning or not

Data not collected prior to 1982

Trafficway Flow

2003 and later

Variable = TRAF_FLO

Element = Blank

- 1 Not Physically Divided (Two-Way Trafficway)
- 2 Divided Highway, Median Strip (Without Traffic Barrier)
- 3 Divided Highway, Median Strip (With Traffic Barrier)
- 4 One-Way Trafficway
- 5 Not Physically Divided (With Two-Way Continuous Left-Turn Lane)
- 6 Entrance/Exit Ramp
- 9 Unknown

1987-2002

Variable = TRAF FLO

Element =

- 1 Not Physically Divided (Two-Way Trafficway)
- 2 Divided Highway, Median Strip (Without Traffic Barrier)
- 3 Divided Highway, Median Strip (With Traffic Barrier)
- 4 One-Way Trafficway
- 5 Divided Highway, Median Strip (With Two-Way Continuous Left-Turn Lane) {since 2001} (See Relation to Trafficway)
- 9 Unknown

1982 - 1986

Variable = TWAY FLO

Values same as TRAF_FLO for 1987 and later namely:

Element =

- 1 Not Physically Divided (Two-Way Trafficway)
- 2 Divided Highway, Median Strip (Without Traffic Barrier)
- 3 Divided Highway, Median Strip (With Traffic Barrier)
- 4 One-Way Trafficway
- 9 Unknown

1975 - 1981

Variable = ROAD FLO

Element =

- 1 Divided Highway, Median Strip (since 1977)
- 2 Divided Highway, Guardrail (since 1977)
- 3 Divided Highway, Other Barrier or Barrier Type Unknown
- 4 Not Physically Divided
- 5 One Way Traffic
- 9 Unknown

Note: In 1975 and 1976 all divided highway traffic is coded as Level Element 3, i.e., divided highway, other barrier, or barrier type unknown. There is no distinction made among median strips, guardrails, and other barriers for these two years.

Trafficway Identifier

1998 and later

Except as noted

Beginning in 2004, a second trafficway identifier was added to accommodate intersection and intersection-related crashes where the officer provides the identifier for the second trafficway.

Variable = TWAY_ID or (TWAY_ID2 since 2004)

Element = Blank

Actual Posted Number, Assigned Number, or Common Name (if no posted or assigned number) (Maximum number of characters is 20) except:

1982 to 1997

Variable = TWAY_ID

Element = Actual Posted Number, Assigned Number, or Common Name (if no

posted or assigned number) (Maximum number of characters is 10)

except:

999999999 - Unknown

Before coding this element, be certain of which trafficway is to be coded. If there is any question, refer to the "Remarks" section of ROADWAY FUNCTION CLASS for a hierarchy for selecting the appropriate trafficway to be coded. Code ALL highway elements with regard to this same trafficway.

Enter all alphabetic characters with CAPITAL LETTERS. If less than 20 characters, left-justify and do not zero-fill.

Obtained from the State Highway Department, or if same as that used by the State Highway Department, from the police crash report.

If ROUTE SIGNING is 1 (Interstate), then "I-" is in the first two spaces of TRAFFICWAY IDENTIFIER

If ROUTE SIGNING is 2 (US Highway), then "US-" is in the first three spaces of TRAFFICWAY IDENTIFIER

If ROUTE SIGNING is 3 (State Highway), then "SR-" is in the first three spaces of TRAFFICWAY IDENTIFIER

If Route Signing is other than "1, 2 or 3," the route name or identifier is *left-justified*. (Example: County Route 10 would be just "10," and "Front Street" would be "Front Street.") (Continued on Next Page)

Trafficway Identifier (Continued)

Immediately after the route designation (*I-, US- or SR-*), the corresponding highway number appears. For example, Interstate 70 should be coded as "I-70" and US 66 should be coded as "US-66." A dash is used in the highway designation between the capital letters and the number.

If one trafficway is both a State Highway and an Interstate Highway, ROUTE SIGNING must always be coded "1-Interstate."

- (a) If the TRAFFICWAY IDENTIFIER and MILEPOINT are available for only the State Highway then the ROUTE SIGNING is coded as "1-Interstate." "I-" is in the first two spaces of TRAFFICWAY IDENTIFIER followed by the full State Highway Identifier as normal (including any letters.) If California business loop (CA215) is also Interstate 15, then TRAFFICWAY IDENTIFIER is coded as "I-SR215" or "I-CA215."
- **(b)** If the TRAFFICWAY IDENTIFIER and MILEPOINT are available for both the State Highway and the Interstate Highway, then "I-" appears in the first two spaces of TRAFFICWAY IDENTIFIER followed by the Interstate number. The Interstate MILEPOINT is coded, e.g., "I-15" (SR215) or "I-15" (CA215).

Similarly, if a State Highway is also a U.S. Highway, then the ROUTE SIGNING is coded as "2-US Highway."

- (a) If the TRAFFICWAY IDENTIFIER and MILEPOINT are available only for the State Highway, then the ROUTE SIGNING is coded as "2-US Highway." "US-" appears in the first three spaces of TRAFFICWAY IDENTIFIER followed by the full State Highway Identifier as normal (including any letters). The State Highway MILEPOINT is coded, e.g., if Florida Route 25 is also US Route 27, then code "US-SR25" or "US-FL25."
- **(b)** If the TRAFFICWAY IDENTIFIER and MILEPOINT are available for both the U.S. Highway and the State Highway, then "US-" is in the first three spaces of TRAFFICWAY IDENTIFIER followed by the U.S. route number. The State Highway Identifier appears anywhere after the US route number. The US Route MILEPOINT is coded, e.g., "US-27" (SR25) or "US-27" (FL25).

Vehicle Forms Submitted

This is repeated in the Vehicle and Person files.

1982 and later

Variable = VE_FORMS

Element = 01-99

This counts the number of vehicles in transport involved in the crash. Legally parked vehicles are not included.

Note: In the case of a hit-and-run crash, a Vehicle-Driver form and a Person Level form for the driver are filled out. When the information about the vehicle-driver or person is not known -- which is often the case with hit-and-runs -- the values are coded as unknown.

1976 to 1981

Variable = VE_FORMS

Element = 00-99

This counts the Vehicle forms submitted, see note on vehicles below. It is unlikely that the number of vehicles involved in the crash is greater than the Number of Vehicle Forms plus two.

Note: In the event of a hit-and-run crash, if the vehicle information was not known, then <u>no vehicle form was filled out</u>. Likewise, if no information was known on the person level, usually the driver of the unknown vehicle, then <u>a Person Level form was **not** filled out</u>. The result is that the number of unknowns is much smaller for this time period than 1982 and later.

1976 to 1981

Variable = VEHICLES

Element = 01-99

This counts the number of vehicles in transport involved in the crash. Legally parked vehicles are not included.

Notes:

The count includes only motor vehicles in transport. Motor vehicles are considered to be "in transport" when they are in motion on the trafficway or on the roadway. **Do not include legally parked vehicles.** Be careful; the police officer may incorrectly refer to a vehicle stopped or left on the roadway as "parked."

The count must be the number of motor vehicles involved in the crash; that is, a Vehicle Level form must be submitted for all motor vehicles involved in the crash regardless of whether the motor vehicle was a hit-and-run vehicle, an involved motor vehicle that had left the scene of the crash, etc. Refer to the instructions under HIT-AND-RUN.

Vehicle Forms Submitted (Number of) (Continued)

This is repeated in the Vehicle and Person files.

2005 and later

Variable = VE_TOTAL Element = 01-99

This counts the all of vehicles in the crash. This includes the vehicles in transport which are documented in the Vehicle file and the vehicles not in transport which are documented in the Vehnit file. This variable only appears in the Accident File. The Vehnit file does not exist prior to 2005.

THE VEHICLE and VEHNIT (since 2005) FILES

Understanding the difference between the Vehicle file and the Vehnit file

The Vehnit file was created for the 2005 FARS data and documents vehicles in a crash that are not in transport. Prior to 2005 vehicles not in transport were not included in the FARS files.

The Vehicle file and the Vehnit file have the same variables and structure. Vehicles in transport are documented in the Vehicle file, as they have been since the inception of FARS.

Vehicles in transport, which are coded in the Vehicle file have a value of "1" for the variable UNITTYPE, motor vehicle in transport, see, UNIT TYPE, page V-92. Vehicles not in transport, which are coded in the Vehnit file have values of 2, 3, or 4 for the variable UNITTYPE.

Vehicle File X-Ref

SAS Contents	1975-2007 Reference Gu	uide		C	oding and Validation Ma	2007 inual
Variable (Bold)	Heading	Page	#	N	Name	<u>Page</u>
Alcohol	Driver Drinking		V-19			
Ambulance	Body Type (39 & 45) 19 Special Use (since 198		, /-6, V-86			
AVOID (1975 to 1990 – no	Crash Avoidance Mane data collection) (1991 and late		V-17	V18	Crash Avoidance Maneuver	305
AXLES (1975 to 1990 – no	Axles, Number of data collection) (1991 to 1994	l) (1995 and	V-1 I later)	V29	Number of Axles	347
BODY TYP (1975 to 1981) (19	Body Type 82 to 1990) (1991 and later)		V-2, P-7	V10	Body Type	267
Buses & trucks	Body Type or V-2 Cargo Body Type or Special Use or Vehicle Configurati		86, V-97			
BUS USE (1975 to 1999 – no	Bus Use data collection) (2000 and late	er)	V-11	V13	Bus Use	289
CARGO BT (1975 to 1990 – no	Cargo Body Type data collection) (1991 to 1994	l) (1995 to 2	V-13 (000) (2001 a	V31 and later)	Cargo Body Type	355
Cars	Body Type		V-2			
CDL STAT	Driver License Status		V-23	D8	Commercial Motor Vehicle License Status	429
(1975 to 1990 – no	data collection) (1991 to 1992	2) (1993 and	l later)		License Status	
CHAS_TR (1975 to 1981) (19	VIN Chassis-Truck 82 and later – no data collection	on)	V-195			
Damage (vehicle)	Extent of Deformation		V-32			
DEATHS (1975 and later)	Fatalities in Vehicle (nu	ımber)	V-33			
DEFORMED (1975 and later)	Extent of Deformation		V-32	V24	Extent of Deformation	327

SAS Contents	1975-2007 Reference Gui	de		C	oding and Validation Ma	2007 nual
Variable (Bold)	Heading	Page #	#	N	Name	<u>Page</u>
Drinking	Driver Drinking		V-19			
Driver licensed in which state	State		V-88			
Driver's height/weight	Driver Height Weight		V-20			
Drowsy, fatigued, asleep	Related Factors - Driver Level (01)		V-76			
DR_CF1 (1975 to 1981) (198	Related Factors - Driver 32 and later)	Level	V-76	D22	Related Factor – Driver Level	467
DR_CF2 (1975 to 1981) (198	Related Factors - Driver 32 and later)	Level	V-76	D22	Related Factor – Driver Level	467
DR CF3 (1975 to 1981) (198	Related Factors - Driver 32 and later)	Level	V-76	D22	Related Factor – Driver Level	467
DR CF4 (1975 to 1996 – no	Related Factors - Driver data collection) (1987 and later		V-76	D22	Related Factor – Driver Level	467
DR_DRINK (1975 to later)	Driver Drinking		V-19			
DR_HGT (1975 to 1997 – no	Driver Height Weight data collection) (1998 to 2001)	(2002 and lat	V-20 ter)	D12	Driver Height	447
DR_PRES (1975 to 1977) (197	Driver Presence 78 and later)		V-28	D4	Driver Presence	409
DR_TRAIN (1975 to 1986) (198	Driver Training 37 and later – no data collection		V-29			
DR_WGT (1975 to 1997 – no	Driver Height Weight data collection) (1998 and later)	V-20	D13	Driver Weight	449
DR ZIP (1975 to 1986 – no	Driver Zip Code data collection) (1987 and later)	V-30	D6	Driver Zip Code	417
EMER_USE (1975 to 1976 – no	Emergency Use data collection) (1977 and later		, P-25	V15 I	Emergency Use	297
Engine type fuel (trucks on	Truck Fuel Element ly)		V-94			

SAS Contents	1975-2007 Reference Gu	uide		Co	20 Oding and Validation Manu	007 ual
Variable (Bold)	Heading	Page	#	N	lame	<u>Page</u>
Fatalities	Fatalities in Vehicle (nu	ımber)	V-33			
Fire truck	Special Use		V-86			
FIRE_EXP (1975 and later)	Fire Occurrence	V-3	34, P-27	V36	Fire Occurrence	405
Fire	Fire Occurrence or Harmful Event	V-3	34, V-35			
FIRST_MO (1975 and later)	Date		V-18			
FIRST YR (1975 to 1997) (199	Date 98 and later)		V-18			
FLDCD TR (1975 and later)	Truck Fuel Element		V-94			
Fuel type	Truck Fuel Element		V-94			
GVWR (1975 to 1999 – no	GVWR/GCWR data collection) (2000 and late	er)	V-35	V30	GVWR/GCWR	351
HARM EV (1975 to 1981) (198	Harmful Event 32 to 2003) (2004 and later)	V-35, P-2	28, A-16	A17	First Harmful Event	61
HAZ_INV (2007 and later)	Hazardous Material Inv	olvement	V-52	V32	Hazardous Material Involvement	363
HAZ_PLAC (2007 and later)	Hazardous Material Inv	olvement	V-52	V32	Hazardous Material Involvement	363
HAZ_ID (2007 and later)	Hazardous Material Inv	olvement	V-52	V32	Hazardous Material Involvement	363
HAZ_CNO (2007 and later)	Hazardous Material Inv	olvement	V-52	V32	Hazardous Material Involvement	363
HAZ_REL (2007 and later)	Hazardous Material Inv	olvement	V-52	V32	Hazardous Material Involvement	363
HAZ CARG (1975 to 1981 – no	Hazardous Material Inv data collection) (1982 to 1990		V-52 later)	V32	Hazardous Material Involvement	363
Head-on	Manner of Collision		V-62			
Height, driver's	Driver Height Weight		V-20			

SAS 1975-2007 2007 Contents **Reference Guide Coding and Validation Manual** Variable **Heading** (Bold) Page # Name Page HIT_RUN Hit-and-Run or V-54, A-32 A33 Hit-And-Run 129 Related Factors -Driver Level (90) (1975 to 1976) (1977 to 1981) (1982 and later) **IMPACT1** Impact V-56, P-46 Impact Point-Initial/Principal 311 (1975 to 1993) (1994 and later) IMPACT2 Impact V-56, P-46 Impact Point-Initial/Principal 311 (1975 to 1993) (1994 and later) Vehicle Role Vehicle Role **IMPACTS** V-191, P-102 V22 319 (1975 and later) V-61 V20 Jackknife 309 J KNIFE Jackknife (1975 to 1979 – no data collection) (1980 to 1981) (1982 and later) V-18 LAST MO Date (1975 and later) LAST YR Date V-18 (1975 to 1997) (1998 and later) License Compliance with V-15 Endorsements License Endorsements Compliance with V-16 License Restrictions License Restrictions Light trucks Body Type V-2 L CL VEH Driver License Type Compliance V-21 (1975 to 1981 - no data collection) (1982 to 1986) (1987 and later - see L_COMPL) L COMPL Driver License Type Compliance V-21 (1975 to 1982 - no data collection) (1983 to 1986 - see L_CL_VEH) (1987 to 1992) (1993 and later) Compliance with V-15 D9 Compliance with License 435 **L ENDORS** Endorsements License Endorsements (1975 to 1990 - no data collection) (1991 and later) L_RESTRI Compliance with V-16 D11 Compliance with License 443 License Restrictions Restrictions (1975 and later) State V-88 **D5** License State 413 L STATE (1975 and later) Driver License Status/Type V-24 D7 Non-CDL License Type/Status L STATUS 419

(1975 to 1981) (1982 to 1986) (1987 to 1992) (1993 to 2003) (2004 and later)

SAS Contents	1975-2007 Reference G	uide	С	oding and Validation N	2007 Ianual
Variable (Bold)	Heading	Page #	l	Name	Page
L_TYPE (1975 to 2003 – ne	Driver License Status/o data collection) (2004 and lat				
MAKE (1975 to 1990) (19	Vehicle Make 991 and later)	V-105, P-95	V8	Vehicle Make	177
MAK_MOD (1975 to 1981) (19	Vehicle Make/Vehicle 982 to 1986) (1987 to 1990) (19				
MAN_COLL (1975 to 1977) (19	Manner of Collision 978 to 2001) (2002 and later)	V-62, P-50, A-35	A18	Manner of Collision	77
MCARR ID (1975 to 1997 – no	Motor Carrier ID o data collection) (1998 and lat	V-69	V26	Motor Carrier Identification Number	331
MCYCL DS (1975 and later)	Motorcycle Data	V-71, P-56			
MCYCL TY (1975 to 1981) (19	Motorcycle Data 982 and later – no data collecti	V-71 on)			
Merging files	State Case and/or Vehicle Number	V-90, V-190			
Military vehicle	e Special Use	V-86			
MODEL (1975 to 1981) (19	Use MAK_MOD see Vehicle Make/Veh 982 to 1986) (1987 to 1990) (19		V9	Vehicle Model	177
MOD_YEAR (1975 to 1997) (19	Model Year 998 and later)	V-68	V11	Model Year	271
MONTH (1975 to 1994 – ne	Date o data collection) (1995 and lat	V-18, P-18, A-4	A8	Accident Date	31
Motorcycle	Body Type	V-3			
Motorcycle Displacemen	Motorcycle Data t	V-71			
Motorcycle Type	Motorcycle Data	V-71			
M_HARM (1975 to 1981) (19	Harmful Event 982 to 2003) (2004 and later)	V-36	V34	Most Harmful Event	385
OCUPANTS (1975 and later)	Occupants	V-72	V4	Number of Occupants	159
Override	Impact	V-56			

SAS Contents	1975-2007 Reference Gui	de		C	20 oding and Validation Manu	007 ıal
Variable (Bold)	Heading	Page #	#	N	Name I	Page
OWNER (1975 to 1990 – no	Registered Vehicle Owner data collection) (1991 and later)		V-75	V7	Registered Vehicle Owner	173
Passenger Cars	Body Type		V-2			
Passenger Vehicles	Body Type		V-2			
Pickups	Body Type		V-2			
Police Vehicle	Special Use		V-86			
PREV_ACC (1975 to 1993) (19	Previously Recorded 194 and later)		V-74	D14	Previous Recorded Crashes	451
PREV_DWI (1975 to 1993) (19	Previously Recorded 194 and later)		V-74	D16	Previous DWI Convictions	451
PREV_OTH (1975 to 1993) (19	Previously Recorded 194 and later)		V-74	D18	Previous Other Harmful MV Convictions	451
PREV_SPD (1975 to 1993) (19	Previously Recorded 194 and later)		V-74	D17	Previous Speeding Convictions	451
PREV_SUS (1975 to 1993) (19	Previously Recorded 994 and later)		V-74	D15	Previous Recorded Suspensions And Revocations	451
Related factors	Related Factors - Driver Level, Vehicle Le		, V-81			
Rear-end	Manner of Collision		V-62			
Registered (in which state	State e)		V-88			
REG_STAT (1975 and later)	State		V-88	V6	Registration State	169
ROLLOVER (1975 to 1977 – no	Rollover o data collection) (1978 and later)		, P-78	V19	Rollover	307
School bus	Special Use		V-86			
SEQ1 (1975 to 2003 – no	Harmful Event o data collection) (2004 and later)		V-36	V33	Sequence of Events	371
SEQ2 (1975 to 2003 – no	Harmful Event o data collection) (2004 and later)		V-36	V33	Sequence of Events	371

SAS	1975-2007	2007
Contents	Reference Guide	Coding and Validation Manual

`\'	~	~	_	le

(Bold)	Heading	Page #		Name	Page
SEQ3 (1975 to 2003 – no	Harmful Event data collection) (2004 and later)	V-3	6 V33	Sequence of Events	371
SEQ4 (1975 to 2003 – no	Harmful Event data collection) (2004 and later)	V-3	6 V33	Sequence of Events	371
<u>SEQ5</u> (1975 to 2003 – no	Harmful Event data collection) (2004 and later)	V-3	6 V33	Sequence of Events	371
SEQ6 (1975 to 2003 – no	Harmful Event data collection) (2004 and later)	V-3	6 V33	Sequence of Events	371
SER TR (See VIN Manual fo	VIN Series Truck or Level)	V-197, P-10	7		
Sideswipe	Manner of Collision	V-6	2		
SPEC_USE (1975 and later)	Special Use	V-86, P-8	6 V14	Special Use	293
Speeding	Speeding	V-8	7		
STATE (1975 and later)	State	V-8	8 V1	State Number	17
ST_CASE (1975 and later)	State Case	V-9	0 V1	State Number	17
Taxi	Special Use	V-8	6		
Tire(s)	Related Factors - Driver Level (80), Related Factors - Vehicle Level (01)	V-76, V-8	2		
TOWAWAY (1975) (1976 and la	Manner of Leaving Scene ater)	e V-6	7 V25	Manner Leaving Scen	e 329
TOW_VEH (1975 to 1981) (198	Towed Trailing Unit 32) (1983 to 2003) (2004 and late	V-9 er)	1		
TRAV_SP (1975 and later)	Travel Speed	V-9	3 V16	Travel Speed	299
Truck Configuration	Vehicle Configuration	V-9	7		
Trucks & buses	Body Type, V-3, V- Cargo Body Type, Vehicle Configuration, and VIN Body Type	13, V-97, V-19	2		

SAS Contents	1975-2007 Reference Guid	le		C	ding and Validation Man	2007 Iual
Variable (Bold)	Heading F	age	#	<u> </u>	lame	<u>Page</u>
Truck type	Cargo Body Type		V-13			
UNDERRIDE (1975 to 1993 – no	Impact, Related Factors - Driver data collection) (1994 and later)		57, V-76 (55)	V23	Underride/Override	323
UNITTYPE (1975 to 2004 – no	Unit Type data collection) (2005 and later)		V-95	V5	Unit Type	163
Unknowns	Unknowns		V-96			
Utility vehicle	Body Type		V-2			
Vans	Body Type		V-2			
VEHICLES (1975 – no data co	Vehicle Forms Submitted (number of) <i>(Continued)</i> llection) (1976 to 1981) (1982 and		01, A-87 no data colle	A4	Number of Vehicle Forms	23
VE FORMS (1975 – no data co	Vehicle Forms Submitted llection) (1976 to 1981) (1982 and		V-100, 93, A-86	A4	Number of Vehicle Forms Submitted	23
VEH_CF1 (1975 to 1981) (198	Related Factors - Vehicle 82 and later)	Level	V-82	V35	Related Factor – Vehicle Level	397
VEH_CF2 (1975 to 1981) (198	Related Factors - Vehicle 82 and later)	Level	V-82	V35	Related Factor – Vehicle Level	397
VEH MAN (1975 to 1981 – no	Crash Avoidance, Maneuver, Vehicle Maneuver data collection) (1982 and later)	V-17	7, V-111	V17	Vehicle Maneuver	301
VEH_NO (1975 and later)	Vehicle Number	V-186	6, P-190	V3	Vehicle Number	157
VIN (1975 and later)	Vehicle Identification Num	nber	V-102	V12	Vehicle Identification Number	273
VINA MOD (1975 and later)	VIN Model	V-196	6, P-106			
VIN_1 (1975 and later)	Vehicle Identification Num	nber	V-102	V12	Vehicle Identification Number	273

SAS Contents	1975-2007 Reference (C	oding and Validation Ma	2007 nual
Variable (Bold)	Heading	Page	#	ľ	Name	<u>Page</u>
VIN_2 (1975 and later)	Vehicle Identification	Number	V-103	V12	Vehicle Identification Number	273
VIN_3 (1975 and later)	Vehicle Identification	Number	V-103	V12	Vehicle Identification Number	273
VIN_4 (1975 and later)	Vehicle Identification	Number	V-103	V12	Vehicle Identification Number	273
VIN 5 (1975 and later)	Vehicle Identification	Number	V-103	V12	Vehicle Identification Number	273
VIN 6 (1975 and later)	Vehicle Identification	Number	V-103	V12	Vehicle Identification Number	273
VIN 7 (1975 and later)	Vehicle Identification	Number	V-103	V12	Vehicle Identification Number	273
VIN_8 (1975 and later)	Vehicle Identification	Number	V-103	V12	Vehicle Identification Number	273
VIN_9 (1975 and later)	Vehicle Identification	Number	V-103	V12	Vehicle Identification Number	273
VIN_10 (1975 and later)	Vehicle Identification	Number	V-103	V12	Vehicle Identification Number	273
VIN_11 (1975 to 1993 – no	Vehicle Identification data collection) (1994 and		V-103	V12	Vehicle Identification Number	273
VIN_12 (1975 to 1993 – no	Vehicle Identification data collection) (1994 and		V-103	V12	Vehicle Identification Number	273
VIN BT (1975 to 1981) (19	VIN Body Type 82 and later)	V-188,	, P-103			
VIN LNGT (1975 and later)	Vehicle Identification	Number	V-103	V12	Vehicle Identification Number	273
VIN WGT (1975 and later)	Weight (Auto)	V-202,	, P-108			
VIOL_CHG (1975 to 1981) (19	Violations Charged 82 to 1996) (1997 and later	– see VIOLCHG	V-198 1, VIOLCHO	 G2, and	VIOLCHG3)	
VIOLCHG1 (1975 to 1996 – se	Violations Charged be VIOL_CHG) (1997 and la	ter)	V-198			

SAS Contents	1975-2007 Reference Gu	ide		Coding and Validation	2007 Manual
Variable (Bold)	Heading	Page	#	Name	<u>Page</u>
VIOLCHG2 (1975 to 1996 – se	Violations Charged ee VIOL_CHG) (1997 and later)		V-198		
VIOLCHG3 (1975 to 1996 – se	Violations Charged ee VIOL_CHG) (1997 and later)		V-198		
<u>V_CONFIG</u> (1975 to 1990 – no	Vehicle Configuration data collection) (1991 to 1994)	(1995 to 2	V-97 000) (2001 a	and later)	
Weight (auto)	Weight (Auto)		V-202		
Weight (driver)	Driver Height Weight		V-20		
WGTCD_TR (1975 and later)	GVWR/GCWR	V-3	5, P-109		
WHLBS LG (1975 and later)	Wheelbase (Auto)	V-20	3, P-110		
WHLBS SH (1975 and later)	Wheelbase (Auto)	V-20	3, P-110		
Zip code - Driver	Driver Zip Code		V-30		

		FARS VEHICLE FILE VARIABLES																															
		Year																															
able	1 9 7 5	1 9 7 6	1 9 7 7	1 9 7 8	1 9 7 9	1 9 8 0	1 9 8 1	1 9 8 2	1 9 8 3	1 9 8 4	1 9 8 5	1 9 8 6	1 9 8 7	1 9 8 8	1 9 8 9	1 9 9 0	1 9 9	1 9 9 2	1 9 9 3	1 9 9 4	1 9 9 5	1 9 9 6	1 9 9 7	1 9 9 8	1 9 9 9	2 0 0 0	2 0 0 1	2 0 0 2	2 0 0 3	2 0 0 4	2 0 0 5	2 0 0 6	2 0 0 7
	-	-	-	-	-	-	-	-	-	-	-	-	-	-	-	-	Α	Α	Α	Α	Α	Α	Α	Α	Α	Α	Α	Α	Α	Α	Α	Α	Α
	-	-	-	-	-	-	-	-	-	-	-	-	-	-	-	-	Α	Α	Α	Α	В	В	В	В	В	В	В	В	В	В	В	В	В
TYP	Α	Α	Α	Α	Α	Α	Α	В	В	В	В	В	В	В	В	В	С	С	D	D	D	D	D	D	D	D	D	D	D	D	D	D	D
SE	-	-	-	-	-	-	-	-	-	-	-	-	-	-	-	-	-	-	-	-	-	-	-	-	-	-	Α	Α	Α	Α	Α	Α	Α
_BT	-	-	-	-	-	-	-	-	-	-	-	-	-	-	-	-	Α	Α	Α	Α	В	В	В	В	В	В	С	С	D	D	D	D	E
TAT	-	-	-	-	-	-	-	-	-	-	-	-	-	-	-	-	Α	Α	В	В	В	В	В	В	В	В	В	В	В	В	В	В	В
TR	Α	Α	Α	Α	Α	Α	Α	-	-	-	-	-	-	-	-	-	-	-	-	-	-	-	-	-	-	-	-	-	-	-	-	-	-
S	Α	Α	Α	Α	Α	Α	Α	Α	Α	Α	Α	Α	Α	Α	Α	Α	Α	Α	Α	Α	Α	Α	Α	Α	Α	Α	Α	Α	Α	Α	Α	Α	Α
MED	-	-	-	Α	Α	Α	Α	Α	Α	Α	Α	Α	Α	Α	Α	Α	Α	Α	Α	Α	Α	Α	Α	Α	Α	Α	Α	Α	Α	Α	Α	Α	Α
DR_CF1	Α	Α	Α	В	С	С	С	D	D	D	D	E	Е	E	E	E	F	F	F	G	Н	Н	Н	Н	Н	1	J	K	K	L	L	L	L
DR_CF2	Α	Α	Α	В	С	С	С	D	D	D	D	Е	Е	E	Е	Е	F	F	F	G	Н	Н	Н	Н	Н	ı	J	K	K	L	L	L	L
DR_CF3	Α	Α	Α	В	С	С	С	D	D	D	D	Е	Е	E	Е	Е	F	F	F	G	Н	Н	Н	Н	Н	ı	J	K	K	L	L	L	L
DR_CF4	-	-	-	-	-	-	-	-	-	-	-	-	-	-	-	-	-	-	-	-	-	-	Н	Н	Н	1	J	K	K	L	L	L	L
DR_DRIANK	Α	Α	Α	Α	Α	Α	Α	Α	Α	Α	Α	Α	Α	Α	Α	Α	Α	Α	Α	Α	Α	Α	Α	Α	Α	Α	Α	Α	Α	Α	Α	Α	Α
DR_HGT	-	-	-	-	-	-	-	-	-	-	-	-	-	-	-	-	-	-	-	-	-	-	-	Α	Α	Α	Α	В	В	В	В	В	В
DR_PRES	Α	Α	В	В	В	В	В	В	В	В	В	В	В	В	В	В	В	В	В	В	В	В	В	В	В	В	В	В	В	В	В	С	С
DR_TRAIN	Α	Α	Α	Α	Α	Α	Α	Α	Α	Α	Α	Α	-	-	-	-	-	-	-		-	-	-	-	-	-	-	-	-	-	-	-	-
DR_WGT	-	-	-	-	-	-	-	-	-	-	-	-	-	-	-	-	-	-	-	-	-	-	-	Α	Α	Α	Α	Α	Α	Α	Α	Α	Α
DR_ZIP	-	-	-	-	-	-	-	-	-	-	-	-	Α	Α	Α	Α	Α	Α	Α	Α	Α	Α	Α	Α	Α	Α	Α	Α	Α	Α	Α	Α	Α
EMER_USE	-	-	Α	Α	Α	Α	Α	Α	Α	Α	Α	Α	Α	Α	Α	Α	Α	Α	Α	Α	Α	Α	Α	Α	Α	Α	Α	Α	Α	Α	Α	Α	Α
FIRE_EXP	Α	Α	Α	Α	Α	Α	Α	Α	Α	Α	Α	Α	Α	Α	Α	Α	Α	Α	Α	Α	Α	Α	Α	Α	Α	Α	Α	Α	Α	Α	Α	Α	Α
FIRST_MO	Α	Α	Α	Α	Α	Α	Α	Α	Α	Α	Α	Α	Α	Α	Α	Α	Α	Α	Α	Α	Α	Α	Α	Α	Α	Α	Α	Α	Α	Α	Α	Α	Α
FIRST_YR	Α	Α	Α	Α	Α	Α	Α	Α	Α	Α	Α	Α	Α	Α	Α	Α	Α	Α	Α	Α	Α	Α	Α	В	В	В	В	В	В	В	В	В	В
FLDCD_TR	Α	Α	Α	Α	Α	Α	Α	Α	Α	Α	Α	Α	Α	Α	Α	Α	Α	Α	Α	Α	Α	Α	Α	Α	Α	Α	Α	Α	Α	Α	Α	Α	Α
GWVR	-	-	-	-	-	-	-	-	-	-	-	-	-	-	-	-	-	-	-	-	-	-	-	-	-	-	Α	Α	Α	Α	Α	Α	Α
HARM_EV	Α	Α	Α	Α	Α	Α	Α	В	В	В	В	В	В	В	В	В	В	В	С	D	D	D	Е	F	F	F	F	F	F	G	Н	Н	Н
HAZ_CARG	-	-	-	-	-	-	-	Α	Α	Α	Α	Α	Α	Α	Α	Α	В	В	В	В	В	В	В	В	В	В	В	В	В	В	В	В	-
HAZ_INV	-	-	-	-	-	-	-	-	-	-	-	-	-	-	-	-	-	-	-	-	-	-	-	-	-	-	-	-	-	-	-	-	Α
HAZ_PLAC	-	-	-	-	-	-	-	-	-	-	-	-	-	-	-	-	-	-	-	-	-	-	-	_	_	_	_	-	-	-	-	-	Α
HAZ_ID	-	-	-	-	-	-	-	-	-	-	-	-	-	-	-	-	-	-	-	-	-	-	-	-			-	-	-	-	-	-	Α
HAZ_CNO	-	-	-	-	-	-	-	-	-	-	-	-	-	-	-	-	-	-	-	-	-	-	-	-	-	-	-	-	-	-	-	-	Α

	FARS VEHICLE FILE VARIABLES																																
																•	Yea	r															
Variable	1	1	1	1	1	1	1	1	1	1	1	1	1	1	1	1	1	1	1	1	1	1	1	1	1	2	2	2	2	2	2	2	2
Variable	9	9	9	9 7	9	9 8	9	9	9	9	9	9	9	9	9	9	9	9	9	9	9	9	9	9	9	0	0	0	0	0	0	0	0 0
	5	6	7	8	9	0	1	2	3	4	5	6	7	8	9	0	1	2	3	4	5	6	7	8	9	0	1	2	3	4	5	6	7
HAZ_REL	-	-	-	-	-	-	-	-	-	-	-	-	-	-	-	-	-	-	-	-	-	-	-	-	-	-	-	-	-	-	-	-	Α
HIT_RUN	Α	Α	В	В	В	В	В	С	С	С	С	С	С	С	С	С	С	С	С	С	С	С	С	С	С	С	С	С	С	С	С	С	С
IMPACT1	Α	Α	Α	Α	Α	Α	Α	Α	Α	Α	Α	Α	Α	Α	Α	Α	Α	Α	Α	В	В	В	В	В	В	В	В	В	В	С	С	С	С
IMPACT2	Α	Α	Α	Α	Α	Α	Α	Α	Α	Α	Α	Α	Α	Α	Α	Α	Α	Α	Α	В	В	В	В	В	В	В	В	В	В	С	С	С	С
IMPACTS	Α	Α	Α	Α	Α	Α	Α	Α	Α	Α	Α	Α	Α	Α	Α	Α	Α	Α	Α	Α	Α	Α	Α	Α	Α	Α	Α	Α	Α	Α	Α	Α	Α
J_KNIFE	-	-	-	-		Α	Α	В	В	В	В	В	В	В	В	В	В	В	В	В	В	В	В	В	В	В	В	В	В	В	В	В	В
LAST_MO	Α	Α	Α	Α	Α	Α	Α	Α	Α	Α	Α	Α	Α	Α	Α	Α	Α	Α	Α	Α	Α	Α	Α	Α	Α	Α	Α	Α	Α	Α	Α	Α	Α
LAST_YR	Α	Α	Α	Α	Α	Α	Α	Α	Α	Α	Α	Α	Α	Α	Α	Α	Α	Α	Α	Α	Α	Α	Α	В	В	В	В	В	В	В	В	В	В
L_CL_VEH	-	-	-	-	-	-	-	Α	Α	Α	Α	Α	-	-	-	-	-	-	-	-	-	-	-	-	-	-	-	-			-	-	-
L_COMPL	-	-	-	-	-	-	-	-	-	-	-	-	Α	Α	Α	Α	Α	Α	В	В	В	В	В	В	В	В	В	В	В	В	В	В	В
L_ENDORS	-	-	-	-	-	-	-	-	-	-	-	-	-	-	-	-	Α	Α	Α	Α	Α	Α	Α	Α	Α	Α	Α	Α	Α	Α	Α	Α	Α
L_RESTRI	Α	Α	Α	Α	Α	Α	Α	Α	Α	Α	Α	Α	Α	Α	Α	Α	Α	Α	Α	Α	Α	Α	Α	Α	Α	Α	Α	Α	Α	Α	Α	Α	Α
L_STATE	Α	Α	Α	Α	Α	Α	Α	Α	Α	Α	Α	Α	Α	Α	Α	Α	Α	Α	Α	Α	Α	Α	Α	Α	Α	Α	Α	Α	Α	Α	Α	Α	В
L_STATUS	Α	Α	Α	Α	Α	Α	Α	В	В	В	В	В	С	С	С	С	С	С	D	D	D	D	D	D	D	D	D	D	D	Е	E	E	E
L_TYPE	-	-	-	-	-	-	-	-	-	-	-	-	-	-	-	-	-	-	-	-	-	-	-	-	-	-	-	-	-	Α	Α	Α	Α
MAKE	A	Α	Α	Α	Α	Α	Α	В	В	<u>B</u>	В	В	С	С	С	D	E	E	E	E	E	E	E	E	E	E	E	_E	_E_	E	E	E	<u>E</u>
MAN_MOD	Α	Α	A	Α	A	A	A	В	В	В	В	В	C	С	С	C	D	D	D	D	D	D	D	D	D	D	D	D	D	D	D	D	D
MAN_COLL	Α	Α	Α	В	В	В	В	В	В	В	В	В	В	В	В	В	В	В	В	В	В	В	В	В	В	В	В	C	C	C	C	C	С
MCARR_ID	-	-	-	-	-	-	-	-	-	-	-	-	-	-	-	-	-	-	-	-	-	-	-	Α	Α	A	Α	Α	Α	Α	Α	Α	В
MCYCL_DS	Α	A	Α	Α	A	A	Α	Α	A	A	Α	Α	Α	Α	Α	Α	A	Α	Α	Α	Α	Α	Α	Α	Α	Α	Α	Α	Α	Α	Α	Α	Α
MCYCL_TY MODEL	A	Α_	A	Α	Α	A	Α	-	-	-	-	-	-	-	-	-	-	-	-	-	-	-	-	-	-	-	-	-	-	-	-	-	-
MODEL MOD YEAR	-	-	-	-	-	-	-	-						-	-	-	-	-	-	-	-	-	-	- В	В	- В	- В	- В	<u>-</u> В	- В	- В	- В	<u>-</u> В
MOD_YEAR MONTH	A	A	A -	A	A	A	A	_ A	_ A	_A	A	A	_ A	Α	A	A	A	A	_ A	A	Α	Α	Α										
M HARM	Α	 A	Α	- A	- A	- A	- A	- В	- В	- В	В	В	-	-	- В	В	- В	В	C	_ D	D	A D	A E	F	F	F	A F	A F	A F	A G	A G	A G	A G
OCUPANTS	A	A	A	A	A	A	A	А	A	A	А	А	А	А	A	А	A	А	A	A	A	A	A	A	А	A	A	A	A	A	A	A	A
OWNER	_		_ A	_	_	_	_	_			_ A	_	_			_ A	A	A	A	A	A	A	A	A	A	A	A	A	A	A	A	A	A
PREV ACC	A		A	A	A	A	A	A	 A		A	A	A	A		A	A	A	A	В	В	В	В	В	В	В	В	В	В	В	В	В	В
PREV DWI	A	A	A	A	A	A	A	A	A	A	A	A	A	A	A	A	A	A	A	В	В	В	В	В	В	В	В	В	В	В	В	В	В
PREV OTH	A	A	A	A	A	A	A	A	A	A	A	A	A	A	A	A	A	A	A	В	В	В	В	В	В	В	В	В	В	В	В	В	В
INLV_OIII	^	_ ^	_ ^	_ ^	_ ^	_ ^	_ ^	_ ^	_ ^	_ ^	_ ^	_ ^	_ ^	_ ^	_ ^	_ ^	_ ^	_ ^	_ ^	ט	ם	ט	ט	ט	ן ט	ט	ט	ט	ט	ם	טן	ם	ט

											FAR	S V	EHI	CLE	E FII	LE \	/AR	IAB	LES	S													
																,	Yea	r															
Variable	1 9 7 5	1 9 7 6	1 9 7 7	1 9 7 8	1 9 7 9	1 9 8 0	1 9 8 1	1 9 8 2	1 9 8 3	1 9 8 4	1 9 8 5	1 9 8 6	1 9 8 7	1 9 8 8	1 9 8 9	1 9 9 0	1 9 9	1 9 9 2	1 9 9 3	1 9 9 4	1 9 9 5	1 9 9 6	1 9 9 7	1 9 9 8	1 9 9	2 0 0 0	2 0 0 1	2 0 0 2	2 0 0 3	2 0 0 4	2 0 0 5	2 0 0 6	2 0 0 7
PREV_SPD	Α	Α	Α	Α	Α	Α	Α	Α	Α	Α	Α	Α	Α	Α	Α	Α	Α	Α	Α	В	В	В	В	В	В	В	В	В	В	В	В	В	В
PREV_SUS	Α	Α	Α	Α	Α	Α	Α	Α	Α	Α	Α	Α	Α	Α	Α	Α	Α	Α	Α	В	В	В	В	В	В	В	В	В	В	В	В	В	В
REG_STAT	Α	Α	Α	Α	Α	Α	Α	Α	Α	Α	Α	Α	Α	Α	Α	Α	Α	Α	Α	Α	Α	Α	Α	Α	Α	Α	Α	Α	Α	Α	Α	Α	Α
ROLLOVER	-	-	-	Α	Α	Α	Α	Α	Α	Α	Α	Α	Α	Α	Α	Α	Α	Α	Α	Α	Α	Α	Α	Α	Α	Α	Α	Α	Α	Α	Α	Α	Α
SEQ1	-	-	-	-	-	-	-	-	-	-	-	-	-	-	-	-	-	-	-	-	-	-	-	-	-	-	-	-	-	Α	В	В	В
SEQ2	-	-	-	-	-	-	-	-	-	-	-	-	-	-	-	-	-	-	-	-	-	-	-	-	-	-	-	-	-	Α	В	В	В
SEQ3	-	-	-	-	-	-	-	-	-	-	-	-	-	-	-	-	-	-	-	-	-		-	-	-	-	-	-	-	Α	В	В	В
SEQ4	-	-	-	-	-	-	-	-	-	-	-	-	-	-	-	-	-	-	-	-	-	-	-	-	-	-	-	-	-	Α	В	В	В
SEQ5	-	-	-	-	-	-	-	-	-	-	-	-	-	-	-	-	-	-	-	-	-	-	-	-	-	-	-	-	-	Α	В	В	В
SEQ6	-	-	-	-	-	-	-	-	-	-	-	-	-	-	-	-	-	-	-	-	-	-	-	-	-	-	-	-	-	Α	В	В	В
SER_TR															See \	VIN N	/lanu	al for	leve	el													
SPEC_USE	Α	Α	Α	Α	Α	Α	Α	Α	Α	Α	Α	Α	Α	Α	Α	Α	Α	Α	Α	Α	Α	Α	Α	Α	Α	Α	Α	Α	Α	Α	Α	Α	Α
STATE	Α	Α	Α	Α	Α	Α	Α	Α	Α	Α	Α	Α	Α	Α	Α	Α	Α	Α	Α	Α	Α	Α	Α	Α	Α	Α	Α	Α	Α	Α	Α	Α	Α
ST_CASE	Α	Α	Α	Α	Α	Α	Α	Α	Α	Α	Α	Α	Α	Α	Α	Α	Α	Α	Α	Α	Α	Α	Α	Α	Α	Α	Α	Α	Α	Α	Α	Α	Α
TOWAWAY	Α	В	В	В	В	В	В	В	В	В	В	В	В	В	В	В	В	В	В	В	В	В	В	В	В	В	В	В	В	В	В	В	В
TOW_VEH	Α	Α	Α	Α	Α	Α	Α	В	С	С	С	С	С	С	С	С	С	С	С	С	С	С	С	С	С	С	С	С	С	D	D	D	D
TRAV_SP	Α	Α	Α	Α	Α	-	-	Α	Α	Α	Α	Α	Α	Α	Α	Α	Α	Α	Α	Α	Α	Α	Α	Α	Α	Α	Α	Α	Α	Α	Α	Α	Α
UNDERRIDE	-	-	-	-	-	-	-	-	-	-	-	-	-	-	-	-	-	-	-	Α	Α	Α	Α	Α	Α	Α	Α	Α	Α	Α	Α	Α	Α
UNITTYPE	-	-	-	-	-	-	-	-	-	-	-	-	-	-	-	-	-	-	-	-	-	-	-	-	-	-	-	-	-	-	Α	Α	Α
VEH_CF1	Α	Α	Α	Α	Α	Α	Α	В	В	В	В	В	В	В	В	В	В	В	В	В	В	В	В	С	D	E	F	G	G	Н	ı	1	J
VEH_CF2	Α	Α	Α	Α	Α	Α	Α	В	В	В	В	В	В	В	В	В	В	В	В	В	В	В	В	С	D	Е	F	G	G	Н	1	1	J
VEH_MAN	-	-	-	-	-	-	-	Α	Α	Α	Α	Α	Α	Α	Α	Α	Α	Α	Α	Α	Α	Α	Α	Α	Α	Α	Α	Α	Α	Α	Α	Α	Α
VEH_NO	Α	Α	Α	Α	Α	Α	Α	Α	Α	Α	Α	Α	Α	Α	Α	Α	Α	Α	Α	Α	Α	Α	Α	Α	Α	Α	Α	Α	Α	Α	Α	Α	Α
VE_FORMS		Α	Α	Α	Α	Α	Α	В	В	В	В	В	В	В	В	В	В	В	В	В	В	В	В	В	В	В	В	В	В	В	В	В	В
VIN	Α	Α	Α	Α	Α	Α	Α	Α	Α	Α	Α	Α	Α	Α	Α	Α	Α	Α	Α	Α	Α	Α	Α	Α	Α	Α	Α	Α	Α	Α	Α	Α	Α
VINA_MOD	Α	Α	Α	Α	Α	Α	Α	Α	Α	Α	Α	Α	Α	Α	Α	Α	Α	Α	Α	Α	Α	Α	Α	Α	Α	Α	Α	Α	Α	Α	Α	Α	Α
VIN_1	Α	Α	Α	Α	Α	Α	Α	Α	Α	Α	Α	Α	Α	Α	Α	Α	Α	Α	Α	Α	Α	Α	Α	Α	Α	Α	Α	Α	Α	Α	Α	Α	Α
VIN_2	Α	Α	Α	Α	Α	Α	Α	Α	Α	Α	Α	Α	Α	Α	Α	Α	Α	Α	Α	Α	Α	Α	Α	Α	Α	Α	Α	Α	Α	Α	Α	Α	Α
VIN_3	Α	Α	Α	Α	Α	Α	Α	Α	Α	Α	Α	Α	Α	Α	Α	Α	Α	Α	Α	Α	Α	Α	Α	Α	Α	Α	Α	Α	Α	Α	Α	Α	Α
VIN_4	Α	Α	Α	Α	Α	Α	Α	Α	Α	Α	Α	Α	Α	Α	Α	Α	Α	Α	Α	Α	Α	Α	Α	Α	Α	Α	Α	Α	Α	Α	Α	Α	Α
VIN_5	Α	Α	Α	Α	Α	Α	Α	Α	Α	Α	Α	Α	Α	Α	Α	Α	Α	Α	Α	Α	Α	Α	Α	Α	Α	Α	Α	Α	Α	Α	Α	Α	Α

	FARS VEHICLE FILE VARIABLES																																
																	Yea	r															
Variable	1 9 7 5	1 9 7 6	1 9 7 7	1 9 7 8	1 9 7 9	1 9 8 0	1 9 8	1 9 8 2	1 9 8 3	1 9 8 4	1 9 8 5	1 9 8 6	1 9 8 7	1 9 8 8	1 9 8 9	1 9 9 0	1 9 9	1 9 9	1 9 9 3	1 9 9 4	1 9 9 5	1 9 9 6	1 9 9 7	1 9 9 8	1 9 9	2 0 0 0	2 0 0	2 0 0 2	2 0 0 3	2 0 0 4	2 0 0 5	2 0 0 6	2 0 0 7
VIN 6	A	A	A	A	A	A	A	A	A	A	A	A	A	A	A	A	A	A	A	A	A	A	A	A	A	A	A	A	A	A	A	A	A
VIN_7	A	A	A	A	A	A	A	A	A	A	A	A	A	A	A	A	A	A	A	A	A	A	A	A	A	A	A	Α	A	A	A	A	A
VIN_8	A	A	Α	A	A	A	A	A	Α	A	Α	A	A	Α	Α	A	A	A	Α	A	A	A	Α	Α	Α	A	A	Α	A	A	A	A	A
VIN_9	A	A	A	A	A	A	A	A	Α	A	Α	A	A	Α	Α	A	A	A	Α	A	A	A	Α	Α	Α	A	A	Α	Α	A	A	A	A
VIN_10	A	A	A	A	A	A	A	A	A	A	A	Α	A	A	A	A	A	A	A	Α	A	A	Α	Α	A	Α	A	A	A	Α	A	A	A
VIN_11	-		_	_	_	_	-	-	-	-	_	_	_	_	_	_	_	_	_	Α	Α	A	Α	Α	Α	Α	Α	Α	Α	Α	Α	Α	A
VIN 12	-	_	_	_	_	_	_	-	_	-	_	_	_	_	_	_	_	_	_	Α	A	A	Α	Α	A	Α	A	Α	Α	Α	A	A	A
VIN_12	١.	_	-	-	-	-	-	Α	Α	Α	Α	Α	Α	Α	Α	Α	Α	Α	Α	Α	Α	A	Α	Α	Α	Α	Α	Α	Α	Α	Α	Α	A
VIN_LNGT	Α	Α	Α	Α	Α	Α	Α	Α	Α	Α	Α	Α	Α	Α	Α	Α	A	Α	Α	Α	Α	A	Α	Α	Α	Α	Α	Α	Α	Α	Α	Α	A
VIN WGT	A	A	A	Α	Α	Α	A	Α	Α	Α	Α	Α	Α	A	Α	Α	A	Α	Α	Α	Α	A	Α	Α	Α	Α	Α	Α	Α	Α	Α	Α	A
VIOLCHG1	-	-	-	-	-	-	-	-	-	-	-	-	-	-	-	-	-	-	-	-	-	-	Α	Α	Α	Α	Α	Α	Α	Α	Α	Α	Α
VIOLCHG2	† <u>-</u>	_	-	-	-	-	-	-	-	-	-	-	-	-	-	-	_	-	-	-	-	-	Α	Α	Α	Α	Α	Α	Α	Α	Α	Α	Α
VIOLCHG3	-	-	-	-	-	-	١.	-	-	-	-	-	-	-	-	-	-	-	-	-	-	-	Α	Α	Α	Α	Α	Α	Α	Α	Α	Α	Α
VIOL CHG	A	Α	Α	Α	Α	Α	Α	В	В	В	В	В	В	В	В	В	В	В	В	В	В	В	-	-	-	-	-	-	-	-	-	-	-
V_CONFIG	-	-	-	-	-	-	-	-	-	-	-	-	-	-	-	-	A	Α	Α	Α	В	В	В	В	В	В	С	С	С	С	С	С	С
WGTCD TR	Α	Α	Α	Α	Α	Α	Α	Α	Α	Α	Α	Α	Α	Α	Α	Α	Α	Α	Α	Α	Α	Α	Α	Α	Α	Α	Α	Α	Α	Α	Α	Α	Α
WHLBS_LG	Α	Α	Α	Α	Α	Α	Α	Α	Α	Α	Α	Α	Α	Α	Α	Α	Α	Α	Α	Α	Α	Α	Α	Α	Α	Α	Α	Α	Α	Α	Α	Α	Α
WHLBS_SH	Α	Α	Α	Α	Α	Α	Α	Α	Α	Α	Α	Α	Α	Α	Α	Α	Α	Α	Α	Α	Α	Α	Α	Α	Α	Α	Α	Α	Α	Α	Α	Α	Α

Axles

1995 and later

Number of (Counts the total number of axles on the <u>vehicle</u> for the vehicle including trailing units.)

(The major change in this variable from 1994 to 1995 is the count of axles on the vehicle rather than the deployed axles on the ground)

Variable = AXLES

Element = 00 - Not Applicable, not a Medium/Heavy Truck or Bus

02-97 - Number of Axles

98 - Medium/Heavy Truck or Bus, Number of Axles Unknown

99 - Unknown if Light or Medium/Heavy Truck or Bus

1991 to 1994

Number of (Counts the total number of deployed axles on the **ground** for the vehicle including trailing units.)

Variable = AXLES

Element = 00 - Not Applicable, Not a Truck or Bus

02-97 - Number of Axles

98 - Medium/Heavy Truck or Bus, Number of Axles Unknown

99 - Unknown Vehicle Type

Body Type

This is repeated in the Person File.

Also see V_CONFIG and CARGO_BT for trucks and buses as well as VIN_BT, VIN body type.

1991 and later

Except as noted By numerical order

Variable = BODY_TYP

Element =

- 01 Convertible (excludes sunroof, T-bar)
- 02 2-Door Sedan/Hardtop/Coupe
- 03 3-Door/2-Door Hatchback
- 04 4-Door Sedan/Hardtop
- 05 5-Door/4-Door Hatchback
- 06 Station Wagon (excluding van and truck-based)
- 07 Hatchback, number of doors unknown
- 08 Other auto (1991-1993 only)
- 08 Sedan/Hardtop, number of doors unknown (since 1994)
- 09 Unknown auto type (1991-1993 only)
- 09 Other or Unknown automobile type (since 1994)
- 10 Auto-Based Pickup
- 11 Auto-Based Panel (cargo station wagon, auto-based ambulance or hearse)
- 12 Large Limousine more than four side doors or stretch chassis
- 13 Three-Wheel Automobile or Automobile Derivative
- 14 Compact Utility (ANSI D-16 Utility Vehicle Categories "Small" and "Midsize")
- 15 Large Utility (ANSI D-16 Utility Vehicle Categories "Full Size" and "Large")
- 16 Utility Station Wagon
- 19 Utility Unknown Body
- 20 Minivan
- 21 Large Van Includes van-based buses
- 22 Step Van or Walk-In Van
- 23 Van Motorhome (deleted in 2003 and later)
- 24 Van-Based School Bus (1993 to 2002 only)
- 25 Van-Based Transit Bus (1993 to 2002 only)
- 28 Other Van Type (Hi-Cube Van)
- 29 Unknown Van Type
- 30 Compact Pickup (Gross Vehicle Weight, GVWR, < 4,500 lbs)
- 31 Standard Pickup (4,500 lbs GVWR < 10,000 lbs)
- 32 Pickup with Slide-In Camper
- 33 Convertible Pickup

This is repeated in the Person File.

Also see V_CONFIG and CARGO_BT for trucks and buses as well as VIN_BT, VIN body type.

1991 and later

Except as noted By numerical order

- 39 Unknown (pickup style) Light Conventional Truck Type
- 40 Cab Chassis-Based (includes light stake, light dump, light tow, rescue vehicles)
- 41 Truck-Based Panel
- 42 Light-Truck-Based motorhome (chassis mounted)
- 45 Other Light Conventional Truck Type (*includes stretched suburban limousine*)
- 48 Unknown Light-Truck Type (not a pickup)
- 49 Unknown Light-Vehicle Type (automobile, utility vehicle, van or light truck)
- 50 School Bus
- 51 Cross-Country/Intercity Bus (i.e., Greyhound)
- 52 Transit Bus (city Bus)
- 58 Other Bus Type
- 59 Unknown Bus Type
- 60 Step Van
- 61 Single-Unit Straight Truck (10,000 lbs.<GVWR< or =19,500 lbs.)
- 62 Single-Unit Straight Truck (19,500 lbs. < GVWR < or = 26,000 lbs.)
- 63 Single-Unit Straight Truck (GVWR>26,000 lbs.)
- 64 Single-Unit Straight Truck (GVWR unknown)
- 65 Medium/Heavy Truck-Based Motorhome
- 66 Truck/Tractor (cab only, or with any number of trailing units: any weight)
- 67 Medium/Heavy Pickup (GVWR > 10,000 lbs.) [since 2001]
- 71 Unknown if single-unit or combination-unit Medium Truck (10,000 lbs < GVWR < 26,000 lbs)
- 72 Unknown if single-unit or combination-unit Heavy Truck (GVWR>26,000 lbs.)
- 73 Camper or Motorhome, Unknown Truck Type
- 78 Unknown Medium/Heavy Truck Type
- 79 Unknown Truck Type
- 80 Motorcycle
- 81 Moped (motorized bicycle)
- 82 Three-Wheel Motorcycle/Moped Not All-Terrain Vehicle (Continued on Next Page)

This is repeated in the Person File.

Also see V_CONFIG and CARGO_BT for trucks and buses as well as VIN_BT, VIN body type.

1991 and later

Except as noted By numerical order

- 83 Off-Road Motorcycle (2-wheel) (since 1993)
- 88 Other Motored Cycle Type (mini-bikes, motor scooters)
- 89 Unknown Motored Cycle Type
- 90 ATV (All-Terrain Vehicle; includes 3 or 4 wheels)
- 91 Snowmobile
- 92 Farm Equipment Other Than Trucks
- 93 Construction Equipment Other Than Trucks (includes graders)
- 94 Motorized Wheel Chair (since 1997)
- 97 Other Vehicle Type (includes go-cart, fork-lift, city street sweeper, dune/swamp buggy, golf cart)
- 99 Unknown Body Type

1982 to 1990

By numerical order

Variable = BODY_TYP

Element = 01 - Convertible

- 02 2-Door Sedan/HT/Coupe
- 03 3-Door/2-Door Hatchback
- 04 4-Door Sedan/HT
- 05 5-Door/4-Door Hatchback
- 06 Station Wagon
- 07 Hatchback/number of doors unknown
- 08 Other Auto
- 09 Unknown Auto Type
- 10 Auto Pickup
- 11 Auto Panel
- 12 Short Utility/Not Truck-Based
- 13 Large Limousine
- 14 3-Wheel vehicle unknown body type
- 20 Motorcycle
- 21 Moped
- 27 3-Wheel Motorcycle or Moped
- 28 Other Cycle
- 29 Unknown Cycle

This is repeated in the Person file.

1982 to 1990

By numerical order

- 30 School Bus
- 31 Cross-Country/Intercity
- 32 Transit Bus
- 38 Other Bus
- 39 Unknown Bus
- 40 Van
- 41 Van Commercial Cutaway
- 42 Van Motorhome
- 48 Other Van type
- 49 Unknown Van type
- 50 Pickup
- 51 Pickup w/Slide-In Camper
- 52 Pickup-Based Motorhome
- 53 Cab Chassis Based
- 54 Truck-Based Panel
- 55 Truck-Based SW
- 56 Truck-Based Utility
- 58 Other Light Conventional Truck
- 59 Unknown Light Convent Truck
- 67 Utility, Base Body Unknown
- 69 Unknown Light Truck
- 70 Straight Truck, low GVW
- 71 Straight Truck, medium GVW
- 72 Straight Truck, high GVW
- 73 Medium/Heavy Truck Motorhome
- 74 Truck/Tractor
- 75 Unknown Medium Truck
- 76 Unknown Heavy Truck
- 77 Camper/Motorhome
- 78 Single Unit Straight Truck GVW Unknown
- 79 Unknown Truck Type
- 80 Snowmobile
- 81 Farm Equipment/Not Trucks
- 82 ATV, Dune/Swamp Buggy
- 83 Construction Equipment/Not Trucks
- 88 Other
- 89 Unknown Other Vehicle
- 90 3-Wheel Vehicle Unknown Body Type
- 99 Unknown Body Type

This is repeated in the Person File.

1975 to 1981

By numerical order

Variable = BODY_TYP

Element =

- 01 Convertible
- 02 2-Door Sedan HT/Coupe
- 03 4-Door Sedan HT
- 04 Hatchback
- 05 Car-Pickup Body
- 06 Station Wagon
- 07 On/Off Road Vehicle Jeep CJ-S, Bronco, Blazer, Scout, etc. (1975-1979)
- 08 Other Auto
- 09 Unknown Auto Type
- 15 Motorcycle
- 16 Moped
- 17 Other Cycle
- 18 Unknown Cycle
- 25 School Bus
- 26 Cross-County
- 27 Transit Bus
- 28 Other Bus
- 29 Unknown Bus
- 35 Snowmobile
- 36 Farm Equipment
- 37 Dune/Swamp Buggy
- 38 Construction Equipment
- 39 Ambulance/Hearse Type
- 40 Large Limousine
- 41 Camper/Motorhome
- 42 Fire Truck
- 43 On/Off-Road Vehicle Jeep CJ-S, Bronco, Blazer, Scout, etc. (1980-1981)
- 44 Other Special Vehicle
- 45 Ambulance EMS
- 50 Pickup
- 51 Van
- 52 Truck-Based Station Wagon
- 53 Straight Truck, Low GVW
- 54 Straight Truck, Medium GVW (Continued on Next Page)

This is repeated in the Person File.

1975 to 1981

By numerical order

55 - Straight Truck, High GVW

56 - Straight Truck, Unknown GVW

57 - Two-Unit Truck

58 - Multi-Unit Truck

59 - Truck-Tractor

60 - Unknown Type Truck

99 - Unknown

Vehicle (Body Type) Classification

Variable = BODY_TYP by NHTSA vehicle category

NHTSA has precise definitions for several vehicle categories, such as passenger cars, pickups, buses, etc. For some categories, one will also need the variable TOW_VEH.

LE is less than or equal EQ is equal

Vehicle Body		Data Year and Code	
Type Classification	1975-1981 (BODY_TYP)	1982-1990 (BODY_TYP)	1991 and later (BODY_TYP)
Passenger Cars	01 LE BODY_TYP LE 09	01 LE BODY_TYP LE 11 OR BODY_TYP EQ 67	01 LE BODY_TYP LE 11
Light Trucks	BODY_TYP EQ 43 OR BODY_TYP EQ 50 OR BODY_TYP EQ 52 OR (BODY_TYP EQ 60 AND TOW_VEH EQ 0)	BODY_TYP EQ 12 OR 50 LE BODY_TYP LE 51 OR 53 LE BODY_TYP LE 56 OR 58 LE BODY_TYP LE 59 OR 68 LE BODY_TYP LE 69 OR (BODY_TYP EQ 79 AND [TOW_VEH EQ 0 OR TOW_VEH EQ 9])	14 LE BODY_TYP LE 19 OR 30 LE BODY_TYP LE 41 OR 45 LE BODY_TYP LE 49 OR (BODY_TYP EQ 79 AND [TOW_VEH EQ 0 OR TOW_VEH EQ 9])
Utility Vehicles Note that utility vehicles are also part of the light- truck category	BODY_TYP EQ 43	14 LE BODY_TYP LE 19 BODY_TYP EQ 12 OR BODY_TYP EQ 56 OR BODY_TYP EQ 68	14 LE BODY_TYP LE 19

This is repeated in the Person File.

Vehicle (Body Type) Classification

Variable = BODY_TYP BY NHTSA vehicle category

Vehicle Body	Data Year and Code													
Type Classification	1975-1981 (BODY_TYP)	1982-1990 (BODY_TYP)	1991 and later (BODY_TYP)											
Pickups	BODY_TYP EQ 50	50 LE BODY_TYP LE 51	30 LE BODY_TYP LE 39 {See BODY_TYP value 67 from 2001}											
Vans	BODY_TYP EQ 51	40 LE BODY_TYP LE 41 OR 48 LE BODY_TYP LE 49	20 LE BODY_TYP LE 22 OR 28 LE BODY_TYP LE 29 {OR 24 LE BODY_TYP LE 25 since 1993}											
Light Trucks & Vans	BODY_TYP EQ 43 OR 50 LE BODY_TYP LE 52 OR (BODY_TYP EQ 60 AND TOW_VEH EQ 0)	BODY_TYP EQ 12 OR 40 LE BODY_TYP LE 41 OR 48 LE BODY_TYP LE 51 OR 53 LE BODY_TYP LE 56 OR 58 LE BODY_TYP LE 59 OR 68 LE BODY_TYP LE 69 OR (BODY_TYP EQ 79 AND [TOW_VEH EQ 0 OR TOW_VEH EQ 9])	14 LE BODY_TYP LE 22 OR 28 LE BODY_TYP LE 41 OR 45 LE BODY_TYP LE 49 OR (BODY_TYP EQ 79 AND [TOW_VEH EQ 0 OR TOW_VEH EQ 9]) {OR 24 LE BODY_TYP LE 25 since 1993}											
Passenger Vehicles	01 LE BODY_TYP LE 09 OR BODY_TYP EQ 43 OR 50 LE BODY_TYP LE 52 OR (BODY_TYP EQ 60 AND TOW_VEH EQ 0)	01 LE BODY_TYP LE 12 OR 40 LE BODY_TYP LE 41 OR 48 LE BODY_TYP LE 51 OR 53 LE BODY_TYP LE 56 OR 58 LE BODY_TYP LE 59 OR 67 LE BODY_TYP LE 69 OR (BODY_TYP EQ 79 AND [TOW_VEH EQ 0 OR TOW_VEH EQ 9])	01 LE BODY_TYP LE 11 OR 14 LE BODY_TYP LE 22 OR 28 LE BODY_TYP LE 41 OR 45 LE BODY_TYP LE 49 OR (BODY_TYP EQ 79 AND [TOW_VEH EQ 0 OR TOW_VEH EQ 9]) {OR 24 LE BODY_TYP LE 25 since 1993}											
Medium Trucks	53 LE BODY_TYP LE 54 OR BODY_TYP EQ 56	70 LE BODY_TYP LE 71 OR BODY_TYP EQ 75 OR BODY_TYP EQ 78	60 LE BODY_TYP LE 62 OR BODY_TYP EQ 64 OR BODY_TYPEQ 67 BODY_TYP EQ 71											

Body Type (Continued) *This is repeated in the Person File.*

Vehicle (Body Type) Classification

Variable = BODY_TYP BY NHTSA vehicle category

Vehicle Body	Data Year and Code													
Type Classification	1975-1981 (BODY_TYP)	1982-1990 (BODY_TYP)	1991 and later (BODY_TYP)											
Heavy Trucks	BODY_TYP EQ 55 OR 57 LE BODY_TYP LE 59 OR (BODY_TYP EQ 60 AND TOW_VEH EQ 1)	BODY_TYP EQ 72 OR BODY_TYP EQ 74 OR BODY_TYP EQ 76 OR (BODY_TYP EQ 79 AND [1 LE TOW_VEH LE 4])	BODY_TYP EQ 63 OR BODY_TYP EQ 66 OR BODY_TYP EQ 72 OR BODY_TYP EQ 78 OR (BODY_TYP EQ 79 AND [1 LE TOW_VEH LE 4])											
Large Trucks	53 LE BODY_TYP LE 59 OR (BODY_TYP EQ 60 AND TOW_VEH EQ 1)	70 LE BODY_TYP LE 72 OR 74 LE BODY_TYP LE 76 OR BODY_TYP EQ 78 OR (BODY_TYP EQ 79 AND [1 LE TOW_VEH LE 4])	60 LE BODY_TYP LE 64 OR 66 LE BODY_TYP LE 67 OR 71 LE BODY_TYP LE 72 OR BODY_TYP EQ 78 OR (BODY_TYP EQ 79 AND [1 LE TOW_VEH LE 4])											
Combination Trucks	([53 LE BODY_TYP LE 56] AND TOW_VEH EQ 1) OR 57 LE BODY_TYP LE 59 OR (BODY_TYP EQ 60 AND TOW_VEH EQ 1)	(70 LE BODY_TYP LE 72) AND [1 LE TOW_VEH LE 4]) OR BODY_TYP EQ 74 OR (75 LE BODY_TYP LE 76) AND [1 LE TOW_VEH LE 4]) OR (78 LE BODY_TYP LE 79) AND [1 LE TOW_VEH LE 4])	(60 LE BODY_TYP LE 64 AND [1 LE TOW_VEH LE 4]) OR (71 LE BODY_TYP LE 72 AND [1 LE TOW_VEH LE 4]) OR (78 LE BODY_TYP LE 79 AND [1 LE TOW_VEH LE 4]) OR BODY_TYP EQ 66											
Single Unit Trucks		[70 LE BODY_TYP LE 72 OR 75 LE BODY_TYP LE 76 OR BODY_TYP EQ 78] AND [TOW_VEH EQ 0 OR TOW_VEH EQ 9]	[60 LE BODY_TYP LE 64 OR 71 LE BODY_TYP LE 72 OR BODY_TYP EQ 78 OR BODY_TYP EQ 67] AND [TOW_VEH EQ 0 OR TOW_VEH EQ 9] See V_CONFIG											
Motorcycles	15 LE BODY_TYP LE 18	20 LE BODY_TYP LE 29	80 LE BODY_TYP LE 89											
Buses	25 LE BODY_TYP LE 29	30 LE BODY_TYP LE 39	50 LE BODY_TYP LE 59 See V_CONFIG											

1991 and later

* Within the yearly NHTSA publication <u>Traffic Safety Facts</u>, the term "Light Trucks" includes Vans.

Note BODY_TYP 12, large limousines and BODY_TYP 13, three-wheel automobiles or automobile derivatives, are not included as part of Passenger Cars or Passenger Vehicles.

When defining **School Buses** 1993 and later be sure to include the **new** body type **24** (**van-based school bus**). However, body type 24 is not part of Buses.

When defining **Transit Buses** 1993 and later be sure to include the **new** body type **25** (**van-based transit bus**). However, body type 25 is not part of Buses.

Note: A single-unit truck that tows another vehicle, or a bobtail, is considered a combination truck.

1982 to 1990

* Within the yearly NHTSA report <u>Fatal Accident Report System</u>, the term "Light Truck" includes Vans. Utility vehicles are also part of the light-truck category.

Note: BODY_TYP 13, large limousines and BODY_TYP 14, three-wheel automobiles or automobile derivatives, are not included as part of Passenger Cars or Passenger Vehicles.

Note: A single-unit truck that tows another vehicle, or a bobtail by itself, is considered a combination truck.

1975 to 1981

- * Within the yearly NHTSA report <u>Fatal Accident Reporting System</u>, the term "Light Trucks" includes Vans.
- ** Note that utility vehicles are also part of the light truck category

The body type data do not track with the original documentation. For example, the documentation states that BODY_TYP EQ 7 is for utility vehicles. However, when the files are examined one sees that BODY_TYP EQ 43 is the value that will provide the desired result. The files have been modified to make the early years for this variable compatible with 1981.

Note: BODY_TYP 40, large limousines, are not included as part of Passenger Cars or Passenger Vehicles.

Bus Use

2000 and later

Variable = BUS_USE

Element = 0 - Not used as a Bus

This element is used for vehicles that do not have a bus body type AND were not being used as a bus in the crash. It is also used for vehicles with bus body types that were not in service at the time of the crash, for example, a school bus or intercity bus without occupant's enroute to a bus service facility that is involved in a fatal event.

1 - Used as a Public School Bus

2 - Used as a Private School Bus

3 - Used as a School Bus, Public or Private Unknown

These elements (1-3) are for vehicles used to transport groups of school children (*up to the 12th grade*) to/from school or any other school function or activity. These can include school-sponsored chartered tours and trips to school athletic events in school or chartered buses. This can involve school-sponsored Head Start Programs (*also see RELATED FACTORS-VEHICLE LEVEL element 37-Head Start/Day Care*").

4 - Used as a Scheduled Service Bus

This element is used for regular municipal transit service and cross-country or intercity scheduled service, for example, scheduled Greyhound bus service between major cities. It also includes scheduled inter-city mass transit bus service.

5 - Used as a Tour Bus

Is used for any tour for sightseeing, pleasure trips, etc. These tours are typically in large chartered buses, but can be in van-based buses as well. This does not include school-sponsored functions or activities (see elements "1-3")

6 - Used as a Commuter Bus

Is used for:

- Commuting between home and work or school (beyond 12th grade; e.g., college commute).
- Direct point-to-point service (e.g., parking lot or pickup location near home to drop-off location near work.

These commuter buses can be large chartered buses and van-based buses.

7 - Used as a Shuttle Bus

Is used when the vehicle was used to shuttle people other than for commuting (element 6), school (elements 1-3), tours (element 5), or scheduled interstate/intercity/intra-city travel (element 4). Examples are shuttles from airport, hotels, churches, community-sponsored Head Start/day care, rental cars, to/from parking lots at sporting events, business facility-to-facility, prison or military and other governmental shuttling, etc. (For community-sponsored Head Start/day care, also see RELATED FACTORS – VEHICLE LEVEL, element 37-Transporting Children to/from Head Start/ Day Care.)

8 - Modified for Personal/Private Use

Is used for a bus body type that has been modified for personal or private use. For example, a bus with seats removed and exterior altered to allow for personal/private hauling of cargo (instead of passengers). Also includes

musical groups in cross-country bus with interior remodeled with home-like conveniences.

9 - Unknown Bus Use

Cargo Body Type

See V_CONFIG and BODY_TYP

2001 and later

Variable = CARGO_BT

Element = Blanks

00 - Not Applicable Not a Medium/Heavy Truck or Bus

This element is used for automobiles, motorcycles, small buses (with less than 9 seats, including driver) and small trucks or vans (10,000 lbs. or less), not carrying hazardous cargo.

01 - Van/Enclosed Box

This element is used for all enclosed trailers and enclosed cargo vans. This is the most frequently used element for medium/heavy trucks.

- 02 Cargo Tank
- 03 Flatbed
- 04 Dump
- 05 Concrete Mixer
- 06 Auto Transporter

This body type is a unit capable of transporting fully assembled automobiles.

- 07 Garbage/Refuse
- 08 Grain, Chips, Gravel
- 09 Pole

A Pole Trailer is used to carry logs or other long objects. The unloaded trailer resembles an extended pole with no flat surface as with a flatbed trailer.

- 10 Log (Since 2007)
- 11 Intermodal Chassis (Since 2007)
- 12 Vehicle Towing Another Motor Vehicle (Since 2007)
- 20 Bus (seats 9-15 people, including driver)
- 21 Bus (seats for 16 or more people, including driver) (Since 2007)
- 21 Bus (seats more than 15 people, including driver) (2001-2006)
- 96 No Cargo Body Type

This element is used for any medium or heavy truck with no cargocarrying capability (bobtail); a truck chassis with a cab only (*stripped chassis*); and light trucks (*Vehicle Configuration equals* element 70) and passenger vehicles (*Vehicle Configuration equals* element 80) displaying a hazardous materials placard.

97 - Medium/Heavy Truck, or Bus, Other Cargo Body Type (not elements 01-12, 20-21)

This element is used when the cargo body type is other than the body types listed in elements 01-09, 20-21. A Stake Truck has side rails, but is neither an enclosed box nor a flatbed. Element 97 would apply to this vehicle.

Cargo Body Type (Continued)

See V CONFIG and BODY TYP

2001 and later

98 - Medium/Heavy Truck, or Bus, Unknown Cargo Body Type

This element is used when the cargo body type is not known or when there is not enough information to distinguish one cargo body type from another. An example would be contradictory data on whether the truck is a van/enclosed box or a flatbed.

99 - Unknown if Light/Medium/Heavy Truck or Bus

This element is used when there is not enough information to determine if the vehicle meets the definition of a medium/heavy truck but there is reason to suspect that it may qualify.

1995 to 2000

Variable = CARGO_BT

Element = 00 - Not Applicable Not a Truck or Bus

01 - Van/Enclosed Box

02 - Cargo Tank

03 - Flatbed

04 - Dump

05 - Concrete Mixer

06 - Auto Transporter

07 - Garbage/Refuse

08 - Bus

97 - Medium/Heavy Truck, Other Cargo Body Type

98 - Medium/Heavy Truck, Unknown Cargo Body Type

99 - Unknown if Light or Medium/Heavy Truck/Bus

1991 to 1994

Variable = CARGO BT

Element = 00 - Not Applicable Not a Truck or Bus

01 - Van/Enclosed Box

02 - Cargo Tank

03 - Flatbed

04 - Dump

05 - Concrete Mixer

06 - Auto Transporter

07 - Garbage/Refuse

08 - Medium/Heavy Truck, Other Body Type

09 - Bus

99 - Unknown Vehicle Type

Compliance with License Endorsements

1991 and later

Variable = L_ENDORS

Element = Blank

0 - No Endorsements required for this vehicle

1 - Endorsement(s) Required, complied with

2 - Endorsement(s) Required, not complied with

3 - Endorsement(s) Required, compliance unknown

9 - Unknown, if required

Data not collected prior to 1991

Compliance with License Restrictions

1975 and later

Variable = L_RESTRI

Element = Blank

- 0 No Restrictions or Not Applicable (i.e., license is suspended, revoked, expired or not for this type of vehicle)
- 1 Restrictions Complied With
- 2 Restrictions Not Complied With
- 3 Restrictions, Compliance Unknown
- 9 Unknown

Crash Avoidance Maneuver

1991 and later

Variable = AVOID

Element = Blank

0 - No Avoidance Maneuver Reported

1 - Braking (skid marks evident)

2 - Braking (no skid marks; driver stated)

3 - Braking (other reported evidence)

4 - Steering (evidence or stated)

5 - Steering and Braking (evidence or stated)

6 - Other Avoidance Maneuver

8 - Not Reported / (Inconclusive - since 1999) (by police)

AVOID is the maneuver that the driver executed to attempt to avoid the crash. See VEH_MAN, Vehicle Maneuver, for the maneuver the driver was executing just prior to entering a crash situation

Date

1975 and later

Variables = FIRST_MO LAST_MO

Month:

Element = Blanks

00 - No Record

01-12 - Actual Month (1 = January, 12 = December)

99 - Unknown

1998 and later

Year:

Variables = FIRST_YR LAST_YR

Element = Blanks

0000 - No Record (4-digit field, e.g., 1998)

All 4 Digits of Actual Year

9999 - Unknown

1975 to 1997

Variables = FIRST_YR LAST_YR

Year:

Element = 00 - No Record

01-97 - 1901 to 1997

99 - Unknown

FIRST_MO and FIRST_YR are the month and year of the driver's first crash, suspension, or conviction.

LAST_MO and LAST_YR are the month and year of the driver's most recent crash, suspension, or conviction.

1995 and later

Variable = MONTH

From the Accident file

Element = 01-12 (The Month of the Crash 1 = January, 12 = December)

Driver Drinking

1975 and later

Variable = DR_DRINK

Element = 0 - No Drinking

1 - Drinking

9 - Unknown (1975-1981, about 0.6 percent)

This is a derived variable. Data from the Vehicle file are analyzed and if there is "sufficient information" to conclude that a driver was drinking, i.e., positive BAC data or police-reported alcohol involvement, then a driver is classified as drinking. Note that alcohol data is often missing. For that reason this variable may under-count the actual number of drinking drivers. For detailed analysis of alcohol involvement, the Alcohol files should be used.

A driver who is charged with an alcohol violation does not by itself make the driver a "drinking driver" by this definition.

Driver Height Weight

Driver Height:

2002 and later

Variable = DR_HGT

Element = 24-96 - Actual Inches

98 - Other 99 - Unknown

1998 to 2001

Variable = DR HGT

Element = 24-107 - Actual inches

998 - Other 999 - Unknown

Minimum height 2 feet = 24 inches, Maximum height 8 feet 11 inches = 107 inches

Driver Weight:

1998 and later

Variable = DR_WGT

Element = Blanks

40-700 - Actual weight in pounds

998 - Other 999 - Unknown

Driver License Type Compliance

1993 and later

License Compliance with Class of Vehicle (since 2004)

Variable = L_COMPL

Element = Blank - Driver not present

0 - Not Licensed

- 1 No License Required for This Class Vehicle
- 2 No Valid License for This Class Vehicle
- 3 Valid License for This Class Vehicle
- 8 Unknown if Commercial Driver's License and/or CDL Endorsement Required for This Vehicle
- 9 Unknown

1987 to 1992

Variable = L_COMPL

Element = 0 - Not Licensed

- 1 No License Required for This Class Vehicle
- 2 No Valid License for This Class Vehicle
- 3 Valid License for This Class Vehicle
- 9 Unknown

1982 to 1986

Variable = L_CL_VEH

Element = 0 - No License Required

- 1 No License, License Required
- 2 Valid License for This Class Vehicle Only
- 3 One Valid License, but Not for This Class Vehicle
- 4 Multiple Class Licenses, Valid License for This Class Vehicle
- 5 Multiple Class Licenses, Not Valid License for This Class Vehicle
- 9 Unknown

Before 1982

Data not available

Driver License Type Compliance (Continued)

NHTSA'S Driver License Type Compliance						
	Data Year and Element					
Classification	1982-1986 (L_CL_VEH)	1987-1992 (L_COMPL)	1992 and later (L_COMPL)			
Valid	0, 2, 4	1, 3	1, 3			
Invalid	1, 3, 5	0, 2	0, 2			
Unknown	9	9	8, 9			

Driver License Status/Type

1993 and later

Commercial Motor Vehicle License Status

Variable = CDL_STAT

Element = Blank

0 - No Commercial Driver's License (CDL)

1 - Suspended

2 - Revoked

3 - Expired

4 - Cancelled or Denied

5 - Disqualified

6 - Valid

7 - Learner's Permit

8 - Other Not-Valid

9 - Unknown CDL

1991 to 1992

Commercial Motor Vehicle License Status

Variable = CDL_STAT

Element = 0 - No Commercial Driver's License (CDL not required)

1 - No CDL (CDL Required)

2 - No CDL (Unknown if CDL Required)

3 - CDL (CDL not required)

4 - CDL (CDL REQUIRED)

5 - CDL (Unknown if CDL required)

6 - Unknown CDL (CDL not required)

7 - Unknown CDL (CDL required)

9 - Unknown CDL (Unknown if CDL required)

2004 and later

NON-Commercial Motor Vehicle License Status

Variable = L_STATUS

Element = Blanks - Driver not present

0 - Not Licensed

1 - Suspended

2 - Revoked

3 - Expired

4 - Cancelled or Denied

6 - Valid

7 - Learner's Permit

9 - Unknown License Status

1993 to 2003

NON-Commercial Motor Vehicle License Status

Variable = L_STATUS

Element = Blank - Driver not present

Not valid license

- 0 Not Licensed
- 1 Suspended
- 2 Revoked
- 3 Expired
- 4 Cancelled or Denied

Valid license

- 6 Valid
- 7 Learner's Permit/Restricted
- 8 Temporary
- 9 Unknown

Note values 6, 7, and 8 are valid license categories.

1987 to 1992

Non-Commercial Motor Vehicle License Status

Variable = L STATUS

Element = 0 - Not Licensed

1 - Suspended

2 - Revoked

3 - Expired

4 - Cancelled or Denied

5 - Single-Class License

6 - Multiple- Class License

7 - Learner's Permit

8 - Temporary

9 - Unknown

Note: values 5 and 6, single-class license and multiple-class licenses, with 7 and 8 make up the valid license category. These four values are combined to make the valid license category for 1987-1992.

1982 to 1986

Non-Commercial Motor Vehicle License Status

Variable = L_STATUS

Element = 0 - None Required

1 - None

2 - Valid

3 - Suspended

4 - Revoked

5 - Expired

6 - Cancelled or Denied

7 - Learner's Permit

8 - Temporary

9 - Unknown

Values 2, 7, and 8 are all valid license categories.

1975 to 1981

Variable = L_STATUS

NON-Commercial Motor Vehicle License Status

Element = 0 - None Required

1 - No License, License Required

2 - Licensed, But Not for This Type Vehicle

3 - Valid License for This Type Vehicle

4 - Suspended License

5 - Revoked License

6 - Expired License

7 - Learner's Permit

9 - Unknown

Values 3 and 7 make up the valid license category.

2004 and later

Variable = L_TYPE

NON-Commercial Motor Vehicle License Type

Element = 0 - Not Licensed

1 - Full Driver License

2 - Intermediate Driver License

7 - Learner's Permit

8 - Temporary License

9 - Unknown License Type

NHTSA'S Driver License Status & Non-CDL Status					
	Data Year and Element				
Classification	1975-1981	1982-1986	1987-1992	1993 and later	
	(L_STATUS)	(L_STATUS)	(L_STATUS)	(L_STATUS)	
Valid	0, 3, 7	0, 2, 7-8	5-6, 7-8	6-8	
Invalid	1-2, 4-6	1, 3-6	0-4	0-4	
Unknown	9	9	9	9	

Licensing for Motorcycle Operators

Sample SAS code:

```
/* MOTORCYCLE OPERATORS INVOLVED IN FATAL CRASHES */
VALUE LICFMT
      1='Properly Licensed'
      2='Improperly Licensed'
      3='Unknown';
RUN;
DATA FAT01;
   MERGE FARS01.VEHICLE (KEEP=ST_CASE VEH_NO L_STATUS L_COMPL VE_FORMS)
          FARS01.PERSON (KEEP=ST_CASE VEH_NO STATE INJ_SEV PER_TYP MCYCL_DS
                  BODY TYP AGE REST USE SEX);
      BY ST_CASE VEH_NO;
      YEAR=2001;
      IF PER_TYP=1 and 80<=BODY_TYP<=89;
                              /* PROPERLY LICENSED */
      IF L_COMPL=1 OR (L_COMPL=3 and L_STATUS IN (5 6 7 8)) THEN LIC=1;
                                   /* UNKNOWN */
      ELSE IF L_COMPL=9 OR L_STATUS=9 THEN LIC=3;
                             /* IMPROPERLY LICENSED */
      ELSE LIC=2:
RUN;
```

Driver Presence

1978 and later

Variable = DR_PRES

Element = 1 - Driver Operated Vehicle

2 - Driverless (No Driver)

3 - Driver Left Scene

4 - Motor Vehicle not In-Transport (Parked/Stopped Off Roadway/ Working/In Motion Outside Trafficway) (since 2005)

9 - Unknown

1975 to 1977

Variable = DR_PRES

Element = 1 - Driver Operated Vehicle

2 - No Driver 9 - Unknown

Driver Training

1975 to 1986

Variable = DR_TRAIN

Element = 0 - None

1 - High School2 - Commercial3 - School Bus

4 - Traffic School

5 - Two or More Types

6 - Training, Type Unknown (since 1977)

9 - Unknown

Driver Zip Code

1987 and later

Variable = DR_ZIP

Element = Blanks

00000 - Not Resident of U. S. or Territories

nnnnn - Five Numeric, Actual Values

99999 - Unknown

Emergency Use

1977 and later

Variable = EMER_USE

Element = Blank

0 - No

1 - Yes (Only if the vehicle was being used as an emergency vehicle at the time of the crash)

Extent of Deformation

1975 and later

Variable = DEFORMED

Element = Blank

0 - None

2 - Other (Minor)

4 - Functional (*Moderate*)

6 - Disabling (Severe)

9 - Unknown

The data on "8 Not Reportable" collected in 1976 are no longer contained in the file. The data for that year are not consistent with the documentation of the time.

Fatalities in Vehicle (Number)

1975 and later

Variable = DEATHS

Element = The number of fatalities that <u>occurred in the vehicle</u>.

This is a derived variable and is not coded on the form directly. In 1976 this value is always set to 0.

Note that the variable FATALS in the Accident file, under the heading Fatalities, provides the number of deaths for the entire crash.

Fire Occurrence

1975 and later

Variable = FIRE_EXP

Element = Blanks

0 - No Fire

1 - Fire Occurred in Vehicle During Crash

From 1975 to 1979 if an explosion occurred in the vehicle, with or without a fire, this variable would also be set to 1.

GVWR/GCWR

This is repeated in the Person File.

Gross Vehicle Weight Rating (GVWR)

Gross Combination Weight Rating (GCWR)

1975 and later

Variable = WGTCD_TR (for model year 1966 and newer trucks)

Element = 1 - 6,000 lbs or less 2 - 6,001-10,000 lbs 3 - 10,001-14,000 lbs 4 - 14,001-16,000 lbs 5 - 16,001-19,500 lbs 6 - 19,501-26,000 lbs 7 - 26,001-33,000 lbs

8 - 33,001 and up

9 - Unknown

WGTCD_TR is often coded as 9 for buses.

2000 and later

Variable = GVWR

Element =

0 - Not Applicable

1 - 10,000 lbs or less

2 - 10,000 lbs-26,000 lbs

3 - 26,000 lbs or more

9 - Unknown

The Gross Vehicle Weight Rating (*GVWR*) or Gross Combination Weight Rating (GCWR) is a value specified by the manufacturer for a single-unit truck, truck tractor, or trailer. In the absence of a gross vehicle weight rating, an estimate of the gross weight of a fully loaded unit can be substituted.

In 2000 was the GVWR was the sum of the weight of the power unit and its trailers

Since 2001 this element is the gross vehicle weight of the Power Unit **only**. The weight of trailers is not added.

Harmful Event/Sequence of Events

HARM_EV is from the Accident Files and is repeated here

2004 and later

Variables = HARM_EV

First harmful event applies to the crash. The most harmful event variable M_HARM applies to the vehicle. Harmful events are judgment calls of the FARS analysts based on the data within the police crash report. Note that Most Harmful Event M_HARM was not collected prior to 1979.

 M_HARM

Most harmful event applies to the vehicle. This variable has the same values as does HARM_EV but is at the vehicle level rather that the crash level. Therefore different vehicles in a crash will have the same first harmful event but may have different most harmful events. Note in particular, that M_HARM describes a vehicle, not a person. Therefore, one cannot assume that the most harmful event for a vehicle was the cause of any death or injury for any specific individual within the vehicle.

SEQ1 or SEQ2 or SEQ3 or SEQ4 or SEQ5 or SEQ6

Starting in 2004 the HARM_EV, M_HARM and the sequence of event variables, (SEQi,

 $1 \le i \le 6$) have the save values. The harmful event values were modified to be consistent with the sequence of event variables.

Element = 00 - No Event (since 2006) this only applies to SEQi

Starting in 2006 none of the six SEQ variables should be left blank. In the event that there are less than six events to be coded, the remaining SEQ variables are coded 00.

01 - Overturn/Rollover

This element is used if a vehicle rotates 90° or more, side-to-side or end-to-end, producing the first damage or injury. For motorcycles, laying the motorcycle down on its side is sufficient to code overturn if damage or injury is produced.

- 02 Fire/Explosion
- 03 Immersion
- 04 Gas Inhalation

This element includes injury or death from carbon monoxide fumes leaking from a motor vehicle in transport.

05 - Fell/Jumped from Vehicle

The element is used when falling or jumping (not suicide) from the vehicle is the first event causing damage or injury. For example, a passenger of a motor vehicle in transport leans against the car door, it opens and the passenger falls out and is injured by the fall.

HARM EV is from the Accident Files and is repeated here

2004 and later

06 - Injured in Vehicle

Use where an occupant is injured during an unstabilized situation without a collision. Examples: a pickup truck stops short and its load crashes through the passenger compartment, injuring or killing the driver, or a part of the engine comes loose and bounces back into its own vehicle.

07 - Other Non-Collision

As an example, driving off a cliff where damage is not the result of an overturn or collision with an object.

- 08 Pedestrian
- 09 Pedalcycle
- 10 Railway Train
- 11 Animal

This element is used for collisions with animals (domesticated or wild) that are not themselves being used as transportation or to draw a wagon, cart or other transport device. See element 49 for ridden animals and animals drawing transport devices. See Driver Level-Related Factor. - 83 – Live Animal in Road to determine if it applies.

12 - Motor Vehicle in Transport on Same Roadway

Use this element when one motor vehicle collides with another motor vehicle on an undivided highway or the same side of a divided highway.

13 - Motor Vehicle in Transport on Other Roadway

This element differs from Element 12 in that it applies to events where a vehicle leaves one roadway and enters a different roadway, having a collision with a motor vehicle in transport in a different roadway. Example: one vehicle travels across the median of a divided highway, enters oncoming traffic, and is struck; or, when a vehicle traveling on an overpass, leaves the trafficway and strikes or is stuck by vehicle traveling on a trafficway below.

Element 13 should not be used in an "at intersection crash" (where the First Harmful Event occurs in the intersection).

14 - Parked Motor Vehicle (not In Transport)

This element refers to the collision of a motor vehicle in transport with a motor vehicle not in transport. Parked motor vehicle includes vehicles parked outside the roadway and those parked in the roadway in lanes not designed for travel at the time of crash. (Do not include Vehicle/Driver Level information for the parked vehicle. Do include Person Level information if there were occupants in the vehicle.). Occupants of parked motor vehicles are coded Non-motorists.

HARM EV is from the Accident Files and is repeated here

2004 and later

15 - Nonmotorist on Personal Conveyance

A personal conveyance is (1) a human-powered, non-motorized device not propelled by pedaling, (2) such devices even when motorized. Includes rideable toys (roller skates, inline skates, skateboards, skates, baby carriages, scooters, toy wagons), motorized rideable toys (motorized skateboard, motorized scooter, motorized toy car), devices for personal mobility assistance (Segway-style devices, motorized and non-motorized wheelchairs, handicapped scooters).

Exclusions: Golf carts, low-speed vehicles (LSV), go-carts, mini-bikes are excluded because they are motor vehicles (see Collision with Motor Vehicle Elements.)

16 - Thrown or Falling Object

This element is a non-collision event and, unless there is another collision during the crash, IMPACT POINTS for the vehicle involved must be coded 00 Examples: falling tree/rock, dropping/throwing something off bridge, throwing a snowball. However, it does not have to come from above. Excludes cataclysms.

17 - Boulder

This element is a rock of sufficient mass that when struck by a motor vehicle moves very little and remains basically intact. It may be considered as a fixed object.

18 - Other Object (not fixed)

This element is used for fallen trees, already lying in roadway; construction cones or barrels on road *(temporary)*.

See Element 45- Working Construction, Maintenance or Utility Vehicles for transport devices used as equipment (i.e., cherry picker at work, paint striper at work, etc.).

19 - Building

20 - Impact Attenuator/Crash Cushion

This element is used if a device for controlling the absorption of energy is released during vehicle collision ("crash cushions"). Its most common application involves the protection of fixed roadside objects such as bridge piers, elevated gores at exit ramps, etc. Examples include barrels filled with water or sand, and plastic collapsible structures.

HARM EV is from the Accident Files and is repeated here

2004 and later

21 - Bridge Pier or Abutment

This element refers to support structures most likely to be struck by vehicles passing under bridges (see element 43-Other Fixed Object for vehicles striking the bottom of a bridge while traveling on a trafficway underneath it). If the vehicle first strikes a concrete barrier protecting a bridge pier or abutment, use element 25-Concrete Traffic Barrier.

Bridge Pier – a square or round column of stone, concrete, brick, steel or wood for supporting a bridge between abutments.

Bridge Abutment – wall supporting the ends of a bridge generally retaining or supporting the embankment under bridge ends and composed of stone, concrete, brick, or wood. (*Includes wing-walls*.)

22 - Bridge Parapet End

This element is used for components of the upper portion of bridges. The end of a low wall which runs along the outer most edge of the roadway or sidewalk on the bridge and usually composed of brick, stone, or concrete. The term "balustrade" is often used synonymously with "parapet".

23 - Bridge Rail

This element is for components of the upper portion of bridges. A wooden, brick, stone, concrete, or metal fence-like wall which runs along the outermost edge of the roadway or sidewalk on the bridge or a rail constructed along the top of a parapet.

- d) A bridge does not need to support another roadway. It may be an overpass for a train or even for a viaduct (water conduit).
- e) See bridge components diagram for bridge elements 21, 22 and 23.
- f) Barriers as in elements 24, 25 and 26 refer to a physical structure such as a guardrail, a concrete safety barrier or a rock wall that has the primary function of preventing cross-median travel by deflecting and redirecting vehicles along the roadway on which they were traveling. Therefore, trees, curbing, rumble strips, and drain depressions are not barriers.

Element 50 (*Bridge Overhead Structure*) is used when striking the bottom of a bridge while traveling on a trafficway underneath it.

24 - Guardrail Face

This element represents a low barrier running along the edge of a road shoulder either on the right or the left and which has the primary longitudinal structure composed of metal (plates, cable, mesh, box beam, etc.).

A guardrail is differentiated from element 25-Concrete Traffic Barrier by the material making up the greatest part of the longitudinal portion of the structure. In the case of guardrails, these are metal whereas in concrete barriers these are concrete (including concrete rails).

Guardrails that serve as bridge rails should be coded 23 - Bridge Rail.

HARM EV is from the Accident Files and is repeated here

2004 and later

25 - Concrete Traffic Barrier

Refers to the longitudinal traffic barriers constructed of concrete and located on the outside of the road surface, in a median, or in gore areas. This includes all temporary concrete barriers regardless of location (i.e., temporary Jersey barrier on a bridge being used to control traffic during bridge repair/construction). Concrete walls (vertical side surfaces) do not apply here; see element 39-Wall.

When a vehicle is traveling under a bridge and strikes a concrete barrier used to protect the bridge pier or abutment use element 25.

26 - Other Traffic Barrier

This element is used for all other longitudinal barriers such as wood or rock and unknown barrier composition types.

27 - Highway/Traffic Sign Post

This element is used when the post supporting a traffic sign, or the sign itself, is hit by a motor vehicle in transport. Includes mile markers. (See element 46 for traffic signal supports.)

28 - Overhead Sign Support/Sign

This element is used when the sign supported is above the highway. The difference between elements 27 and 28 is the location of the sign *(overhead or the side of the road)*.

29 - Luminary/Light Support

This element refers to supports for highway lighting systems, not including other private lighting systems (e.g., parking lot lights). Support does not include other fixed objects to which lighting is affixed (e.g., telephone poles).

30 - Utility Pole

Electrical, telephone, cable and other utility pole supports.

31 - Other Post, Other Pole, or Other Support

This element is used for posts other than highway signs. (e.g., reflectors on poles along side of roadway, parking meters, flag poles, etc.). (For mailbox posts, use element 53 – Mail Box (since 2004))

32 - Culvert

This element is any structure entirely under the roadway (*driveway or entranceway*) and less than 20 feet in span measured along the center line of the roadway.

33 - Curb

This element is a concrete or asphalt structure up to 12 inches in height, which borders the roadway. It provides drainage control and pavement edge delineation. The face of the curb may be sloped or vertical. Be careful that the PAR provides some indication that damage has occurred when a vehicle strikes a curb.

34 - Ditch

- 35 Embankment Earth
- 36 Embankment Rock, Stone, or Concrete

HARM EV is from the Accident Files and is repeated here

2004 and later

37 - Embankment - Material Type Unknown

Element 35-37 (Embankments) are raised structures to hold back water, to carry a roadway, or the result of excavation or washout (including erosion) that may be faced with earth (element 35) or rock (sometimes called a berm), stone or concrete (element 36). An embankment can usually be differentiated from a wall by its incline, whereas a wall is usually vertical. However, there are exceptions; such as a retaining wall which may be inclined or a vertical embankment caused by a natural event such as a washout.

In crashes involving a field approach or crossing, if in doubt about when to use elements 32, 34 (*Culvert/Ditch*) or elements 35-37 (*Embankment*) use these criteria:

- g) Use element 32, 34 if the driver would not have been able to recover from the ditch even if there had been no field approach (*crossing*).
- h) Use element 35, 36, 37 if the driver would have been able to recover from the ditch, but struck the field approach *(crossing)* prior to doing so.
- i) Use element 35, 36, 37 if it is not known whether or not the driver would have been able to recover from the ditch and a field approach (crossing) is involved.

38 - Fence

This element includes the fence posts. A fence can be made of wood, chain link, stone, etc. (not shrub hedges serving as containment for property).

39 - Wall

This element is a primarily vertical (\pm 15 degrees from vertical) structure composed of concrete, metal, timber, or stone which is not part of a building or a fence but typically is used for retaining earth, abating noise, and separating areas but not for containment as in the primary function of a fence. Also not included as walls are wing-walls, which are attached to ends of bridge abutments and extend back at an angle from the roadway. Wing-walls should be coded as element 21.

40 - Fire Hydrant

41 - Shrubbery

42 - Tree (Standing Tree Only)

This element is used when a vehicle strikes a standing tree. If a vehicle strikes a tree lying in the roadway, use element 18 – Other Object (Not Fixed). If a tree falls on a vehicle as it is passing by, use element 16 – Thrown or Falling Object.

43 - Other Fixed Object

This is used when the object is fixed (considered a permanent structure) and is not described by any of the other fixed object elements. Includes utility wires and guy wires attached to utility poles.

44 - Pavement Surface Irregularity

Potholes, grooves, and grates are examples.

HARM EV is from the Accident Files and is repeated here

2004 and later

45 - Working Construction, Maintenance, or Utility Vehicles

This element is used when the motor vehicle in transport strikes a construction, maintenance, or utility vehicle, which is working and not "in transport." Examples: cherry picker working on the telephone lines, a paint striper vehicle painting lines on the road, a tractor mowing grass on trafficway, a county/state snow plow plowing snow, a highway dump truck dumping asphalt for a new travel lane, etc.

Note: Before 2004, this element was called "Transport Device Used as Equipment." It included other working activities in addition to construction, maintenance, and utility work on trafficways. From 2004 forward, element 45 excludes working activities other than highway construction, maintenance or utility vehicles (e.g., garage truck picking up trash, mail/delivery trucks while making deliveries, personal vehicles plowing snow, police vehicles at a construction work site, etc.). Use Related Factors Vehicle Level element 42-Other Working Vehicle (Not Construction, Maintenance, Utility, Police, Fire, or EMS Vehicle) to identify these vehicles.

A question may arise when a police, fire, or emergency medical vehicle is struck on the roadway while at the scene of a crash, at a traffic stop, as traffic control, or at a construction/maintenance site. The question becomes, "Has its function changed from being a motor vehicle in transport to a working vehicle?" The answer is "No." These situations are treated as motor vehicles in transport striking another motor vehicle in transport (elements 12 or 13 are used.) Use Related Factors – Vehicle Level element 41 – Police, Fire, or EMS Vehicle Working at the Scene of an Emergency or Performing Other Traffic Control Activities to identify that this vehicle was struck while performing these work activities.

Taxis/limousines and commercial buses are always considered to be "in transport" because their primary work function is to transport persons from one place to another. (See elements 12, 13, or 14).

46 - Traffic Signal Support/Signal

47 - Vehicle Occupant Struck or Run Over by Own Vehicle (since 1997)

Use this element when an occupant falls or comes out of a vehicle and is struck or run over by that vehicle. This does not apply to occupants ejected during overturns.

48 - Collision With Snow Bank

Used when snow fall and/or road plowing creates essentially fixed barriers of snow/ice which are not snow-covered earth or rock embankments.

49 - Ridden Animal or Animal-Drawn Conveyance

This element is used for collisions with animals being used as transportation. This includes ridden animals and animals (or teams of animals) drawing a transport device (e.g., a horse drawing a sleigh, a team of horses drawing a stage coach, etc.).

HARM EV is from the Accident Files and is repeated here

2004 and later

50 - Bridge Overhead Structure

This element is used when a vehicle strikes the bottom of a bridge while traveling on a trafficway underneath the bridge.

51 - Jackknife

This element applies to a condition that occurs to an articulated vehicle, (any vehicle with a trailing unit(s) connected by a hitch, e.g., truck tractor or single-unit truck with one or more trailers, articulated bus, car pulling a boat on a trailer, etc.) while in motion. The condition reflects a loss of control of the vehicle by the driver in which the trailer(s) yaws from its normal straight-line path behind the power unit.

52 - Guardrail End

This element is coded if a vehicle strikes the end of a guardrail. Guardrails can have a separate flat or rounded piece of metal attached to the end of an expanse of guardrail face.

53 - Mail Box

- 54 Motor Vehicle Struck by Falling/Shifting Cargo or Anything Set in Motion by Another Motor Vehicle in Transport
- 55 Other Not In-Transport Motor Vehicle (since 2005)
- 60 Cargo/Equipment Loss or Shift

This element should not be used for the vehicle setting the object in motion in a collision crash. Element 60 is only used as a first harmful event for non-collision crashes.

61 - Equipment Failure (blown tire, brake failure, etc.)

62 - Separation of Units

This element is used when a trailing unit separates from its power unit or another trailing unit(s). This applies to truck tractors with trailers, a single-unit truck with a trailer, and other vehicles pulling trailers (e.g., car pulling a boat or motorhome).

63 - Ran Off Road - Right

64 - Ran Off Road - Left

These elements 63 and 64 are used if a driver loses control of vehicle and runs off road. Identification of running off road can be determined from diagram. These elements can be used anytime in the event sequence before or after any harmful events.

65 - Cross Median/Centerline

This element is used when a vehicle completely crosses the median and enters the shoulder or travel lanes on the opposite side of a divided highway. It also includes crossing over the enter line of a two-way, undivided highway.

66 - Downhill Runaway

67 - Vehicle Went Airborne

Officer must indicate by narrative or diagram that the vehicle left the ground (excludes simple rollover) because vehicle drove off cliff, propelled into air after striking another vehicle or traversing a berm. Officer states, "launched, vaulted or went airborne." Driving off bridge and landing on road or vehicle below.

99 - Unknown

This is repeated in the Vehicle and Person files.

1982 to 2003

Variables = HARM E and M HARM

Element = 01 - Overturn/Rollover

This element is used if a vehicle rotates 90° or more, side-to-side or end-to-end, producing the first damage or injury. For motorcycles, laying the motorcycle down on its side is sufficient to code overturn if damage or injury is produced.

- 02 Fire/Explosion
- 03 Immersion
- 04 Gas Inhalation

This element includes injury or death from carbon monoxide fumes leaking from a motor vehicle in transport.

05 - Fell from Vehicle (Other Than Cargo/Equipment Loss or Shift) The element is used when falling or jumping (not suicide) from the vehicle is the first event causing damage or injury. For example, a passenger of a

motor vehicle in transport leans against the car door, it opens, and the passenger falls out, and is injured by the fall.

06 - Injured in Vehicle (Other Than Cargo/Equipment Loss or Shift)

Use where an occupant is injured during an unstabilized situation without a collision. Examples: a pickup truck stops short and its load crashes through passenger compartment, injuring or killing the driver, or a part of the engine comes loose and bounces back into its own vehicle.

07 - Other Non-Collision

As an example, driving off a cliff where damage is not the result of an overturn or collision with an object.

- 08 Pedestrian
- 09 Pedalcycle
- 10 Railway Train
- 11 Animal

This element is used for collisions with animals (domesticated or wild) that are not themselves being used as transportation or to draw a wagon, cart or other transport device. See element 49 for ridden animals and animals drawing transport devices. See Driver Level-Related Factor. - 83 – Live Animal in Road to determine if it applies.

12 - Motor Vehicle in Transport on Same Roadway

Use this element when one motor vehicle collides with another motor vehicle on an undivided highway or the same side of a divided highway.

This is repeated in the Vehicle and Person files.

1982 to 2003

13 - Motor Vehicle in Transport on Other Roadway

This element differs from element 12 in that it applies to events where a vehicle leaves one roadway and enters a different roadway, having a collision with a motor vehicle in transport in a different roadway. Example: One vehicle travels across the median of a divided highway, enters oncoming traffic and is struck; or, when a vehicle traveling on an overpass, leaves the trafficway and strikes or is stuck by a vehicle traveling on a trafficway below.

Element 13 should not be used in an "at intersection crash" (where the First Harmful Event occurs in the intersection).

14 - Parked Motor Vehicle (Not In Transport)

This element refers to the collision of a motor vehicle in transport with a motor vehicle not in transport. Parked motor vehicles include vehicles parked outside the roadway and those parked in the roadway in lanes not designed for travel at the time of crash. (Do not include Vehicle/Driver Level information for the parked vehicle. Do include Person Level information if there were occupants in the vehicle.) Occupants of parked motor vehicles are coded "Nonmotorists."

15 - Other Type Nonmotorist

Wheelchair occupants, skateboarders, human-propelled sled riders, as an example.

16 - Thrown or Falling Object

This element is a non-collision event and, unless there is another collision during the crash, IMPACT POINTS for the vehicle involved must be coded "00" Examples: Falling tree/rock, dropping/throwing something off bridge, throwing a snowball. However, it does not have to come from above. Excludes cataclysms.

17 - Boulder

This element is a rock of sufficient mass that when struck by a motor vehicle moves very little and remains basically intact. It may be considered as a fixed object.

18 - Other Object (not fixed)

This element e.g., fallen tree, already laying in roadway; construction cones or barrels on road *(temporary)*.

See element 45- Working Construction, Maintenance or Utility Vehicles for transport devices used as equipment (i.e., cherry picker at work, paint striper at work).

19 - Building

20 - Impact Attenuator/Crash Cushion

This element is used if a device for controlling the absorption of energy is released during vehicle collision ("crash cushions"). Its most common application involves the protection of fixed roadside objects such as bridge piers, elevated gores at exit ramps, etc. Examples include barrels filled with water or sand, and plastic collapsible structures.

This is repeated in the Vehicle and Person files.

1982 to 2003

21 - Bridge Pier or Abutment

This element refers to support structures most likely to be struck by vehicles passing under bridges (see element 43-Other Fixed Object for vehicles striking the bottom of a bridge while traveling on a trafficway underneath it). If the vehicle first strikes a concrete barrier protecting a bridge pier or abutment, use element 25-Concrete Traffic Barrier.

Bridge Pier – a square or round column of stone, concrete, brick, steel, or wood for supporting a bridge between abutments.

Bridge Abutment – wall supporting the ends of a bridge generally retaining or supporting the embankment under bridge ends and composed of stone, concrete, brick, or wood. (*Includes wing-walls*.)

22 - Bridge Parapet End

This element is used for components of the upper portion of bridges. The end of a low wall which runs along the outer most edge of the roadway or sidewalk on the bridge and usually composed of brick, stone, or concrete. The term "balustrade" is often used synonymously with "parapet."

23 - Bridge Rail

This element is for components of the upper portion of bridges. A wooden, brick, stone, concrete, or metal fence-like wall which runs along the outermost edge of the roadway or sidewalk on the bridge or a rail constructed along the top of a parapet.

- d) A Bridge does not need to support another roadway. It may be an overpass for a train or even for a viaduct (water conduit).
- e) See bridge components diagram for bridge elements 21, 22 and 23.
- f) Barriers as in elements 24, 25 and 26 refer to a physical structure such as a guardrail, a concrete safety barrier or a rock wall that has the primary function of preventing cross-median travel by deflecting and redirecting vehicles along the roadway on which they were traveling. Therefore, trees, curbing, rumble strips, and drain depressions are not barriers.

Element 50 (*Bridge Overhead Structure*) is used when striking the bottom of a bridge while traveling on a trafficway underneath it.

24 - Guardrail Face

This element represents a low barrier running along the edge of a road shoulder either on the right or the left and which has the primary longitudinal structure composed of metal (plates, cable, mesh, box beam, etc.).

A guardrail is differentiated from element 25-Concrete Traffic Barrier by the material making up the greatest part of the longitudinal portion of the structure. In the case of guardrails, this is metal whereas in concrete barriers this is concrete (including concrete rails).

Guardrails, which serve as bridge rails, should be coded 23 – Bridge Rail.

This is repeated in the Vehicle and Person files.

1982 to 2003

25 - Concrete Traffic Barrier

Refers to the longitudinal traffic barriers constructed of concrete and located on the outside of the road surface, in a median, or in gore areas. This includes all temporary concrete barriers regardless of location (i.e., temporary Jersey barrier on a bridge being used to control traffic during bridge repair/construction). Concrete walls (vertical side surfaces) do not apply here; see element 39-Wall.

When a vehicle is traveling under a bridge and strikes a concrete barrier used to protect the bridge pier or abutment, use element 25.

26 - Other Traffic Barrier

This element is used for all other longitudinal barriers such as wood or rock and unknown barrier composition types.

27 - Highway/Traffic Sign Post

This element is used when the post supporting a traffic sign, or the sign itself, is hit by a motor vehicle in transport. Includes mile markers. (See Element 46 for traffic signal supports.)

28 - Overhead Sign Support/Sign

This element is used when the sign supported is above the highway. The difference between elements 27 and 28 is the location of the sign *(overhead or the side of the road)*.

29 - Luminary/Light Support

This element refers to supports for highway lighting systems, not including other private lighting systems (e.g., parking lot lights). Support does not include other fixed objects to which lighting is affixed (e.g., telephone poles).

30 - Utility Pole

Electrical, telephone, cable and other utility pole supports.

31 - Other Post, Other Pole, or Other Support

This element is used for posts other than highway signs. (e.g., reflectors on poles along side of roadway, parking meters, flag poles, etc.). (For mailbox posts, use element "53 – Mail Box (since 2004))

32 - Culvert

This element is any structure entirely under the roadway (*driveway* or entranceway) and less than 20 feet in span measured along the center line of the roadway.

33 - Curb

This element is a concrete or asphalt structure up to 12 inches in height, which borders the roadway. It provides drainage control and pavement edge delineation. The face of the curb may be sloped or vertical. Be careful that the PAR provides some indication that damage has occurred when a vehicle strikes a curb.

34 - Ditch

- 35 Embankment Earth
- 36 Embankment Rock, Stone, or Concrete

This is repeated in the Vehicle and Person files.

1982 to 2003

37 - Embankment - Material Type Unknown

Element 35-37 (Embankments are raised structures to hold back water, to carry a roadway, or the result of excavation or washout (including erosion) that may be faced with earth (Element 35) or rock (sometimes called a berm), stone or concrete (element 36). An embankment can usually be differentiated from a wall by its incline, whereas a wall is usually vertical. However, there are exceptions; such as a retaining wall which may be inclined or a vertical embankment caused by a natural event such as a washout.

In crashes involving a field approach or crossing, if in doubt about when to use elements 32, 34 (*Culvert/Ditch*) or elements 35-37 (*Embankment*) use these criteria:

- j) Use element 32, 34 if the driver would not have been able to recover from the ditch even if there had been no field approach (crossing).
- k) Use element 35, 36, 37 if the driver would have been able to recover from the ditch, but struck the field approach *(crossing)* prior to doing so.
- I) Use element 35, 36, 37 if it is not known whether the driver would have been able to recover from the ditch and a field approach *(crossing)* is involved.

38 - Fence

This element includes the fence posts. A fence can be made of wood, chain link, stone, etc. (not shrub hedges serving as containment for property).

39 - Wall

This element is a primarily vertical (\pm 15 degrees from vertical) structure composed of concrete, metal, timber, or stone which is not part of a building or a fence but typically is used for retaining earth, abating noise, and separating areas but not for containment as in the primary function of a fence. Also not included as walls are wing-walls, which are attached to ends of bridge abutments and extend back at an angle from the roadway. Wing-walls should be coded as element 21.

40 - Fire Hydrant

41 - Shrubbery

42 - Tree (Standing Tree Only)

This element is used when a vehicle strikes a standing tree. If a vehicle strikes a tree lying in the roadway, use element 18 – Other Object (Not Fixed). If a tree falls on a vehicle as it is passing by, use element 16 – Thrown or Falling Object.

43 - Other Fixed Object

This is used when the object is fixed (considered a permanent structure) and is not described by any of the other fixed object elements. Includes utility wires and guy wires attached to utility poles.

44 - Pavement Surface Irregularity (1993 only)

Potholes, grooves, and grates, are examples.

This is repeated in the Vehicle and Person files.

1982 to 2003

45 - Transport Device Used as Equipment (1993-2003)

This element includes a cherry picker at work, a paint striper vehicle striping road, tractor mowing grass on trafficway, snow plow plowing snow, etc.

45 - Working Construction, Maintenance or Utility Vehicles (since 2004)

This element is used when the motor vehicle in transport strikes a construction, maintenance or utility vehicle, which is working and not "in transport." Examples: cherry picker working on the telephone lines, a paint striper vehicle painting lines on the road, a tractor mowing grass on trafficway, a county/state snow plow plowing snow, a highway dump truck dumping asphalt for a new travel lane, etc.

Note: Before 2004, this element was called "Transport Device Used as Equipment." It included other working activities in addition to construction, maintenance and utility work on trafficways. From 2004 forward, element 45 excludes working activities other than highway construction, maintenance or utility vehicles (e.g., garage truck picking up trash, mail/delivery trucks while making deliveries, personal vehicles plowing snow, police vehicles at a construction work site, etc.). Use Related Factors Vehicle Level element 42-Other Working Vehicle (Not Construction, Maintenance, Utility, Police, Fire, or EMS Vehicle) to identify these vehicles.

If a fire or emergency medical vehicle is struck on the roadway while at the scene of a crash, at a traffic stop, as traffic control, or at a construction/maintenance site, the question becomes, Has its function changed from being a motor vehicle in transport to a working vehicle?" The answer is "No." These situations are treated as motor vehicles in transport striking another motor vehicle in transport (elements 12 or 13 are used.) Use Related Factors – Vehicle Level element 41 – Police, Fire, or EMS Vehicle Working at the Scene of an Emergency or Performing Other Traffic Control Activities to identify that this vehicle was stuck while performing these work activities.

Taxis/limousines and commercial buses are always considered to be "in transport" because their primary work function is to transport persons from one place to another. (See elements 12, 13, or 14).

46 - Traffic Signal Support/Signal

47 - Vehicle Occupant Struck or Run Over by Own Vehicle (since 1997)

Use this element when an occupant falls or comes out of a vehicle and is struck or run over by that vehicle. This does not apply to occupants ejected during overturns.

48 - Collision With Snow Bank (since 1997)

Used when snow fall and/or road plowing creates essentially fixed barriers of snow/ice which are not snow-covered earth or rock embankments.

This is repeated in the Vehicle and Person files.

1982 to 2003

49 - Ridden Animal or Animal-Drawn Conveyance (since 1998)

This element is used for collisions with animals being used as transportation. This includes ridden animals and animals (or teams of animals) drawing a transport device (e.g., a horse drawing a sleigh, a team of horses drawing a stage coach, etc.).

50 - Bridge Overhead Structure

This element is used when a vehicle strikes the bottom of a bridge while traveling on a trafficway underneath the bridge.

51 - Jackknife (causing injury or damage) (since 2004)

This element applies to a condition that occurs to an articulated vehicle (any vehicle with one or more trailing units connected by a hitch, e.g., truck tractor or single-unit truck with one or more trailers, an articulated bus, a car pulling a boat on a trailer, etc.) while in motion. The condition reflects a loss of control of the vehicle by the driver in which the trailer yaws from its normal straight-line path behind the power unit.

52 - Guardrail End (since 2004)

This element is coded if a vehicle strikes the end of a guardrail. Guardrails can have a separate flat or rounded piece of metal attached to the end of an expanse of guardrail face.

- 53 Mail Box (since 2004)
- 54 Motor Vehicle Struck by Falling/Shifting Cargo or Anything Set in Motion by Another Motor Vehicle in Transport (since 2004)
- 60 Cargo/Equipment Loss or Shift (causing injury or damage) (since 2004)

This element should not be used for the vehicle setting the object in motion in a collision crash. Element "60" is only used as a first harmful event for non-collision crashes.

99 - Unknown

This is used when it is not known what the First Harmful Event is. For example, if a series of harmful events occurred, and it's unclear which was first.

If either first harmful event, HARM_EV, or most harmful event, M_HARM, is used, it is often a good idea to construct a two-way table of harmful event by State and check for consistency. For example, in the 1989 FARS data in the cases where a vehicle fire was identified, that is FIRE_EXP =1, Virginia coded M_HARM as 02 Fire/Explosion for all cases. In the same year for the crashes where a vehicle fire was identified, that is FIRE_EXP =1, Connecticut, Delaware, Idaho, Kansas, Mississippi, New Hampshire, Oklahoma, Rhode Island, South Dakota, and Wyoming never coded M_HARM as 02 Fire/Explosion. That is, different states code harmful events differently.

HARM EV is from the Accident Files and is repeated here

1975 to 1981

Variables = HARM_EV M_HARM (since 1979)

Element = 01 - Overturn

02 - Fire/Explosion

03 - Immersion

04 - Gas Inhalation

05 - Fell from Vehicle

06 - Injured in Vehicle

07 - Other Non-Collision

08 - Pedestrian

09 - Pedalcycle

10 - Railway Train

11 - Animal

12 - Motor Vehicle in Transport

13 - Motor Vehicle in Transport in Other Roadway

14 - Parked Motor Vehicle

15 - Other Type Non-motorist

16 - Other Object

17 - Bridge or Overpass (1975 to 1978 only)

18 - Building

19 - Culvert

20 - Curb or Wall

21 - Divider

22 - Embankment

23 - Fence

24 - Guard Rail

25 - Light Support

26 - Sign Post

27 - Tree/Shrubbery

28 - Utility Pole

29 - Other Pole/Support

30 - Impact Attenuator

31 - Other Fixed Object

32 - Bridge or Overpass [Passing Under] (1979 to 1981 only)

33 - Bridge or Overpass [Passing Over] (1979 to 1981 only)

99 - Unknown

Hazardous Material Involvement/Placard

2007 and later

The variable HAZ_CARG is no longer in FARS. It has been replaced with the following five variables HAZ_INV, HAZ_PLAC, HAZ_ID, HAZ_CNO, and HAZ_REL.

Variable = HAZ_INV (1- Digit Hazardous Material Involvement)

HAZ_INV Element = Blank

1 - No

2 - Yes

Variable = HAZ_PLAC (1- Digit Placard)

HAZ_PLAC Element = Blank

0 – Not Applicable

1 - No

2 - Yes

8 – Not Reported

Variable = HAZ ID: (4- Digit Hazardous Material Identification Number)

HAZ_ID Element = Blanks

0000 – Not Applicable

Actual 4-digit number - No

8888 - Not Reported

Variable = HAZ CNO: (1- Digit Hazardous Material Class Number)

HAZ CNO Element = Blank

0 – Not Applicable

Actual 1-digit number

8 – Not Reported

Variable = HAZ_REL: (1- Digit Release of Hazardous Material from the Cargo Compartment)

HAZ_REL Element = Blank

0 – Not Applicable

1 - No

2 - Yes

8 – Not Reported

Hazardous Material Involvement (Continued)

1991 to 2006

Variable = HAZ_CARG

Element = Blank

0 - No

1 - Yes, Placarded

2 - Yes, Not Placarded

3 - Yes, Unknown if Placarded

9 - Unknown

1982 to 1990

Variable = HAZ_CARG

Element = 0 - No

1 - Yes

9 – Unknown

Hit-and-Run

This is from and is repeated in the Accident Files.

1982 and later

Variable = HIT_RUN

Element = Blank

0 - No Hit-and-Run

If there is no reason to believe a hit-and-run occurred. Use this element in cases where the hit-and-run driver is not one of the major involved parties to the crash. For example, in a five-car crash, the fifth car barely hits the fourth vehicle and causes little or no damage to either vehicle, and leaves the scene. If this is the only vehicle of the five that leaves the scene, then no hit-and-run occurred.

1 - Hit Motor Vehicle in Transport

The hit-and-run vehicle hit a motor vehicle in transport.

2 - Hit Pedestrian or Nonmotorist

The hit-and-run vehicle hits a pedestrian or a nonmotorist.

3 - Hit Parked Vehicle, (Working Vehicle-since 2004) or Object
The hit-and-run vehicle hit a parked motor vehicle, regardless of whether it
contained occupants. This also applies to vehicles that hit objects other than
Motor Vehicles in Transport, including working vehicles.

4 - Occupant Is Struck by or Fell From Own Hit-and-Run Vehicle (2002 only)

If a driver is cited for leaving the scene when an occupant of his/her vehicle falls or is struck by that vehicle.

4 - Driver Leaves Scene after Non-Collision Event (since 2004)

If police state the driver left the scene when an occupant of his/her vehicle is injured in a non-collision crash. For example, overturning, fire, person fell out of the vehicle or was struck by his/her own vehicle.

5 - Driver/Occupant Leaves Scene after a Non-Collision Event (2003 only)

If police states that the driver left the scene when an occupant of his/her vehicle is injured in a non-collision crash. For example, overturning, fire, person fell out of the vehicle or was struck by his/her own vehicle.

- 5 Other Involved Person, not a driver, left Scene (2005-2006)
- 5 Hit-and-Run, Other Involved Person Left Scene (since 2007)

1977 to 1981

Variable = HIT RUN

Element = 0 - No Hit-and-Run

1 - Hit Motor Vehicle

2 - Hit Nonmotorist

3 - Left Scene

Hit-and-Run (Continued)

This is from and is repeated in the Accident Files.

1975 to 1976

Variable = HIT_RUN

Element = 0 - Not Applicable

1 - With Motor Vehicle

2 - With Nonoccupant

NOTE: From 1975 to 1981 if no information was known about the hit-and-run vehicle and/or driver, the vehicle form and/or driver form were not filled out and were not counted as unknown. Starting in 1982 both a vehicle and a driver form were filled out and the data were identified as unknown. This is why, for example, there were approximately only 20 to 40 drivers with unknown sex listed in the FARS data set from 1975 to 1981 and 700 to 1,000 drivers with unknown sex from 1982 on.

Impact

1994 and later

Variables = IMPACT1 Initial (or first) impact point IMPACT2 Principal impact point

Element = Blanks

00 - Non-Collision

01-12 - Clock Points (See coding manual)

13 - Top

14 - Undercarriage

18 - This Vehicle Set Something in Motion Causing Injury or Damage (Not a Clock Point) (since 2004)

A vehicle that **propels part of its load or** has set something in motion striking another vehicle, person, or property and causing injury or damage may not have a normal impact point: **only the load has made contact with the person or other property**. However, a **value** must be coded. **Use Impact Point element 18 for these set-in-motion conditions.**

99 - Unknown

Note: The striking vehicle, not the vehicle struck, determines the underride/override condition. After the crash, in the case of an override or underride one vehicle is over the other. If the striking vehicle is over the other, then the crash is an override. If the striking vehicle is under the other, the crash is an underride. See Vehicle Role variable = IMPACTS.

See the note on the page about using and interpreting the variable UNDERIDE.

1975 to 1993

Variables = IMPACT1 Initial (*or first*) impact point IMPACT2 Principal impact point

Element = 00 - Non-Collision

01-12 - Clock points (See coding manual)

13 - Top

14 - Undercarriage

15 - Underride (1980-1993 only)

16 - Override (1982-1993 only)

99 - Unknown

Note the striking vehicle, not the vehicle struck, determines the underride/override condition. From 1975 to 1993 both the initial and principal impacts were counted. In the event and only in the event, that the initial or principal impact point was an underride/override were the variable IMPACT1 or IMPACT2 flagged/counted as such. However, all other underrides/overrides were not counted, nor should they have been counted. IMPACTS WERE COUNTED, NOT UNDERRIDES! Therefore, the variable UNDERIDE was added to the FARS system in 1994.

The variable UNDERIDE, like all FARS variables, is dependent on the data contained in police crash reports. The NASS/CDS system is based on the efforts of professional crash investigators performing detailed analysis of approximately 5,000 crashes a year. An analysis of the 1994-1996 FARS and NASS/CDS data systems and the 1997 Trucks in Fatal Accident file revealed that underrides and overrides are generally not identified on the police crash reports.

1994 and later

Variable = UNDERIDE

Element = 0 - No Underride or Override

WITH MOTOR VEHICLE IN TRANSPORT

- 1 Underride (Compartment Intrusion)
- 2 Underride (No Compartment Intrusion)
- 3 Underride (Compartment Intrusion Unknown)

WITH OTHER VEHICLE

- 4 Underride (Compartment Intrusion)
- 5 Underride (No Compartment Intrusion)
- 6 Underride (Compartment Intrusion Unknown)

7 - Override, Motor Vehicle in Transport

This element is used when a motor vehicle overrides another motor vehicle in transport.

8 - Override, Other Vehicle

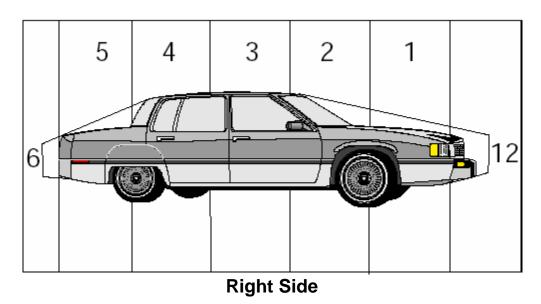
This element is used when a motor vehicle overrides a parked motor vehicle or a transport device in use as equipment.

9 - Unknown if Underride or Override

NHTSA'S Impact Initial Impact Point (IMPACT1) AND Principal Impact Point (IMPACT2)			
	Data Year and Element		
Classification	1975-1993 (IMPACT1) OR (IMPACT2)	1994 and later (IMPACT1) OR (IMPACT2)	
Non-Collision	00	00	
Front	01, 11-12	01, 11-12	
Right Side/Side	02-04	02-04	
Left Side/Side	08-10	08-10	
Rear	05-07	05-07	
Other	13-16	13-14	
Unknown	99	99	

(Continued on Next Page)

IMPACT POINTS




11 10 9 8 7

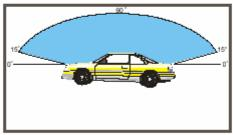
12 6

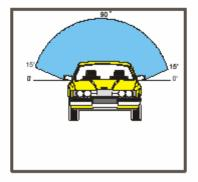
Left Side

Source: FARS Coding Manual

Element 13 Examples







Jackknife

The JACK KNIFE field applies to a condition which occurs to a "semi" truck (i.e., cab and one or more trailers) while in motion. The condition reflects a loss of control of the truck by the driver in which there trailer yaws more than 15 degrees from its normal straight line path behind the cab. If the final resting configuration of the vehicle is in the jack knife position, it does not necessarily mean that the vehicle has jackknifed (such as, a crash occurring while the vehicle is backing up or parking).

1982 and later

Variable = J_KNIFE

Element = Blank

0 - Not an Articulated Vehicle

1 - No

2 - First Event

3 - Subsequent Event

1980 to 1981

Variable = J_KNIFE

Element = 0 - Not an Articulated Vehicle

1 - No

2 - Yes

There is a note in old documentation that suggests that the field for 1980 and perhaps 1981 may be a dummy field, but these data seem reasonable and useable.

1975 to 1979

The variable exists in the data sets but has not been initialized. These data were not collected.

Manner of Collision

This comes from the Accident file and is repeated in the Person File.

See the note at the end of this section on the change in the interpretation of Manner of Collision from 2001 to 2002

2002 and later

Variable = MAN_COLL

Element = Blanks

00 - Not Collision with Motor Vehicle in Transport

01 - Front-to-Rear (Includes Rear-End)

A rear-end collision is one in which the front end of one vehicle collides with the back of another vehicle, while the two vehicles are traveling in the same direction. Use element 01 for all "rear-end" crashes and all crashes in which the front of one vehicle comes in contract with the rear of another in the First Harmful Event, regardless of the original direction of travel.

With these crashes a portion of the front bumper, grill or headlights of one vehicle (*Clockpoint 12*) made contact with a portion of the rear bumper, taillights or rear of the other vehicle (*Clockpoint 06*) in the First Harmful Event.

02 - Front-to-Front (Includes Head-On)

A "head-on" collision is one in which the front end of one vehicle collides with the front end of another vehicle, while the two vehicles are traveling in opposing directions.

Use element 02 for all head-on crashes and all crashes in which the front of both vehicles make contact in the First Harmful Event, regardless of the original direction of travel. Since 2002 direction of force is no longer used in determining head-on collisions.

03 - Angle - Front-to-Side, Same Direction

Used for angle crashes where the front of one vehicle makes contact with any point along the side of another in the First Harmful Event and the orientation of the vehicles at impact is in the same direction. This does not include right angles or broadside crashes (See element 05).

04 - Angle - Front-to-Side, Opposite Direction

This element is used for angle crashes where the front of one vehicle makes contact with any point along the side of another in the First Harmful Event and the orientation of the vehicles at impact is in the opposite direction. This does not include right angles or broadside crashes (See element "05").

05 - Angle - Front-to-Side, Right Angle (Includes Broadside)

Used for broadside or T-bone crashes in which front-to-side contact is made, and the vehicles are at a right-angle position. The front of one vehicle can make contact anywhere along the side of the other, not just Clockpoints 03 or 09.

This comes from the Accident file and is repeated in the Person File.

<u>See the note at the end of this section on the change in the interpretation of Manner of Collision from 2001 to 2002</u>

2002 and later

06 - Angle - Front-to-Side/Angle-Direction Not Specified

Used when the police indicate that it is an "angle" crash without providing enough detail in the narrative and diagram to determine the orientation of the vehicles in the First Harmful Events.

07 - Sideswipe - Same Direction

08 - Sideswipe - Opposite Direction

Sideswipe, elements 07 or 08 is used if the following are true for both vehicles involved in the First Harmful Event.

- The initial engagement does not overlap the corner of either vehicle by more than four inches, so that there is no significant involvement of the front or rear surface areas.
- 6 There is no pocketing of the impact in the suspension areas. The impact then swipes along the surface of the vehicle parallel to the direction of travel.
- 7 There is low retardation of the force along the surface of the vehicle.
- 8 Again, these must be true for both vehicles involved in the collision (with each other), which is the first harmful event.
- 9 End-swipes are coded as element 11 Other.

09 - Rear-to-Side

This element is used for crashes where the rear of a vehicle, and not the front, makes contact with the side of another. This happens when a vehicle backs up into the side of another vehicle.

10 - Rear-to-Rear

11 - Other (End-Swipes and Others)

This element should be used for collisions where one vehicle's end swipes (end-swipe) another vehicle instead of their sides swiping. Also, this element should be used for any collision between two motor vehicles where the collision is not described by elements 01-10. An example is when one vehicle is airborne and makes contact with its front to the other vehicle's hood or top.

99 - Unknown

This comes from the Accident file and is repeated in the Person File.

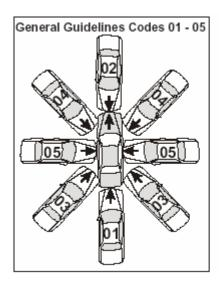
<u>See the note at the end of this section on the change in the interpretation of Manner of Collision from 2001 to 2002</u>

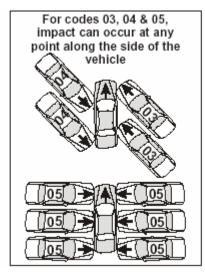
2002 and later

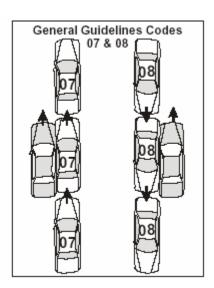
NOTES:

Refers only to crashes in which the FIRST HARMFUL EVENT is a collision between two motor vehicles in transport (*elements 12 and 13*).

Use the Diagrams below to help determine Manner of Collision elements 01-05, 07-08







Beginning in 2002, this element will be based on the impact location (*i.e.*, front, side or rear) and vehicle orientation (*i.e.*, facing in the same or opposite directions) of the contact vehicles in the First Harmful Event. The use of "direction of force" will no longer be used in determining this element. Prior to 2002, the "direction of force" immediately preceding the collision was allowed to be considered, especially in head-on collisions.

This comes from the Accident file and is repeated in the Person File.

<u>See the note at the end of this section on the change in the interpretation of Manner of Collision from 2001 to 2002</u>

1978 to 2001

Variable = MAN_COLL

Element =

- 0 Not Collision with Motor Vehicle in Transport
- 1 Rear-End
- 2 Head-On
- 3 Rear-to-Rear
- 4 Angle
- 5 Sideswipe, Same Direction
- 6 Sideswipe, Opposite Direction
- 9 Unknown

1975 to 1977

Variable = MAN_COLL

Element =

- 0 Not Collision with Motor Vehicle in Transport
- 1 Rear-End
- 2 Head-On
- 3 Rear-to-Rear
- 4 Angle
- 7 Sideswipe (May either be same or opposite direction)
- 9 Unknown

Note in the original files from 1975 to 1977, sideswipe was coded as 5 but has since been changed to 7. These years are not consistent with the documentation of the time.

This comes from the Accident file and is repeated in the Person File.

<u>See the note below on the change in the interpretation of Manner of Collision from</u> 2001 to 2002

Note: From 1975 to 2001, the manner of collision is totally dependent on the directions of travel of the vehicles involved. The directions of travel of the vehicles are often misunderstood. The direction of a vehicle is determined by the **pre-crash condition** direction of travel. That is just before the vehicle goes out of control. Example (1): Assume two vehicles are heading toward each other on the same roadway, one going north and the other going south. If the south-bound vehicle skids on a patch of ice and turns 180° and immediately is struck in the rear by the vehicle going north then the manner of collision is head-on, not rear-end. Example (2): Had the vehicle going north sideswiped the south-bound vehicle, which after the ice skid was pointed north, the manner of collision would be sideswipe **opposite** direction, even though both vehicles are pointed north at the time of the sideswipe. **The pre-crash condition directions of travel, for both vehicles, determine the outcome.** These examples involve a rotation of a vehicle just before the crash and can account for 20 percent to 30 percent of the coded cases. See "Impact" in the vehicle section of this guide.

Starting in 2002 and later the manner of collision is dependent on the geometry of the points of impact. That is Example (1) above is now coded 01, Front-to-Rear (Includes **Rear-End**) and Example (2), is now coded 07, Sideswipe - **Same** Direction. This is a major change in the MAN_COLL variable. Care must be taken when using this variable over a time period that spans 2001 to 2002.

NHTSA'S MANNER OF COLLISION CONVENTION				
Classification	Data Year and Element (MAN_COLL)			
	1975-1977	1978-2001	2002 and later	
Not Collision with Motor Vehicle in Transport	0	0	00	
Rear-End	1	1	01	
Head-On	2	2	02	
Angle	4	4	03-06	
Sideswipe	7	5, 6	07-08	
Other	3	3	09-11	
Unknown	9	9	99	
		1		

Manner of Leaving Scene

1976 and later

Variable = TOWAWAY

Element = Blank

1 - Driven

2 - Towed Away

3 - Abandoned/Left Scene

9 - Unknown

1975 only

Variable = TOWAWAY

Element = 2 - Towed Away

4 - Not Towed Away

9 - Unknown

Note: The early years are not consistent with the documentation of the time.

Model Year

This is repeated in the Person File.

1998 and later

Variable = MOD_YEAR

Element = Blanks

0000-9998 (A 4 Digit Field)

9999 - Unknown

A vehicle manufactured as a 1985 model is coded as 1985.

1975 to 1997

Variable = MOD_YEAR

Element = 00-98 (A 2 Digit Field)

99 - Unknown

A vehicle manufactured as a 1985 model is coded as 85.

Motor Carrier ID

2007 and later

Variable = MCARR_ID is a derivate variable. It is the combination of two variables MCARR I1 and MCARR I2 since 2007.

MCARR_ID Element = NNNNNNNNNN or NNAAAAAAAAA

Variable = MCARR_I1 (2- Digit Issuing Authority)

MCARR I1 Element = 00 - Not Applicable

01-56 - FARS State Code

57 - US DOT 58 - MC/MX (ICC)

95 - Canada 96 - Mexico 88 - None 99 - Unknown

Variable = MCARR_I2 (9- Digit Identification Number)

MCARR_I2 Element = Actual Number

00000000 - Not Applicable

888888888 - None 99999999 - Unknown

1998 to 2006

Variable = MCARR ID

Element = NNNNNNNNNN or NNAAAAAAAAA

Issuing Authority:

Where NN = 00 - Not Applicable

01-56 - FARS State Code

57 - US DOT

58 - ICC

95 - Canada

96 - Mexico

88 - None

99 - Unknown

Identification Number:

And Where NNNNNNNN or AAAAAAAAA

= Actual Number Except:

000000000 - Not Applicable

88888888 - None

99999999 - Unknown

Motor Carrier ID (Continued)

Note: This variable is only applicable for the following vehicles:

- 1. Medium/Heavy Trucks: vehicles with two axles/six tires and/or gross weight greater than 10,000 pounds.
- 2. Buses with 16 or more seats (including the driver)
- 3. Trucks and Vans of any size carrying hazardous cargo.
- 4. Light commercial trucks pulling a trailer with gross combination weight rating (GCWR) greater than 10,000 pounds.

Motorcycle Data

1975 and later

Variable = MCYCL_DS - This variable is repeated in the Person File.

Element = Motorcycle Displacement - this is the piston bore measured in cubic

centimeters. This is a numeric value (example, Honda 160 cc

engine). This field is 4 positions long.

1975 to 1981

Variable = MCYCL_TY

Element = Motorcycle Type (or Bike Type). This is the VINA Body Type

(example, Dirt Bike). This information is in the VINA

documentation.

Occupants

1975 and later

Variable = OCUPANTS

Element = The actual number of occupants in the vehicle, except as listed below.

96 - 96 or more occupants in the vehicle. 97 - Unknown - Only Injured Reported

99 - Unknown

All, some, or none of the individuals may have died in the crash.

Police Pursuits

1982 and later

A pursuit is an event that is initiated when a law enforcement officer, operating an authorized emergency vehicle, gives notice to stop (either through the use of visual or audible emergency signals or a combination of emergency devices) to a motorist who the officer is attempting to apprehend and that motorist fails to comply with the signal by either maintaining speed, increasing speed or taking other evasive action to elude the officer's continued attempts to stop the motorist.

NHTSA'S Driver-Related Factor				
	Data Year and Element			
Classification	1982-1996 (DR_CF1, DR_CF2, DR_CF3)	1997 and later (DR_CF1, DR_CF2, DR_CF3, DR_CF4)		
High speed chase with police in pursuit	37	37		
ponce in parcuit				

If at least one driver in a crash has a "Driver-Related Factor" of high speed chase with police in pursuit (37) then that crash is considered a police pursuit crash and all fatalities in that crash are considered "fatalities in crashes involving police in pursuit."

DR_CF1=37 or DR_CF2=37 or DR_CF3 or DR_CF4=37

Specific fatality types in a "police pursuit" crash can be identified as follows:

- 1. occupant of police vehicle all occupants (PER TYP IN (1,2,9)) of special use vehicle police (SPEC_USE=5)
- 2. occupant of chased vehicle all occupants (PER TYP IN (1, 2, 9)) of vehicle with a driver having a "driver-related factor" of high speed chase with police in pursuit (DR CF1=37 OR DR CF2=37 OR DR CF3=37)
- 3. occupant of other vehicle all other occupants (PER_TYP IN (1, 2, 9)) excludes occupant of police vehicle and chased vehicle
- 4. nonoccupant pedestrians, pedalcyclists, and other nonmotorists (PER_TYP IN (3, 4, 5, 6, 7, 8))

Examination of the 1998 file shows that there were a total of 64 drivers out of 56,865 that had one or more driver distractions coded in FARS, i.e., 93 < DR CFi < 98. Thirtythree of the 64 drivers were in Oklahoma. Thirty-one of the 50 States and the District of Columbia did not report any driver distractions on their police crash reports and therefore are not identified in FARS. When using Related Factors, it is suggested that the variable be examined by State.

Note: Related Factors - Driver Level, variables DR_CF1 -. DR_CF4 are concerned with speeding, e.g., Value = 44, Driving Too Fast for Conditions or in Excess of Posted Speed Limit and since 1998 Value = 46 Racing.

Previously Recorded

1994 and later

Variables = PREV_ACC Previously Recorded Crash (*Crashes*)
PREV_DWI Previously Recorded DWI Convictions
PREV_OTH Previously Recorded Other Moving Violations Convict
PREV_SPD Previously Recorded Speeding Convictions
PREV SUS Previously Recorded Suspensions and Revocations

Counts only events occurring within three years of the accident (*crash*).

Speeding violations count going too slow, as well as going too fast.

Element = Blanks
00 - None
01-97 - Actual Value
98 - Crashes/Accidents Not Reported on Driving Record
99 - Unknown

If a driver has been disqualified for a CDL this event is recorded in Previous Recorded Suspensions and Revocations.

The current crash is not included in any of the counters.

1975 to 1993

Variables = PREV_ACC Previously Recorded Accidents (*Crashes*)
PREV_DWI Previously Recorded DWI Convictions
PREV_OTH Previously Recorded Other Moving Violations Convict
PREV_SPD Previously Recorded Speeding Convictions
PREV_SUS Previously Recorded Suspensions and Revocations

Counts only events occurring within three years of the crash. Speeding violations count going too slow, as well as going too fast.

> Element = 00 - None 01-97 - Actual Value 98 - CDL Disqualified 99 - Unknown

The current crash is not included in any of the counters.

Registered Vehicle Owner

1991 and later

Variable = OWNER

Element =

- 0 Not Applicable, Vehicle Not Registered
- 1 Driver (of This Vehicle) Was Registered Owner
- 2 Driver (**of This Vehicle**) Not Registered Owner (*other private owner*)
- 3 Vehicle Registered as Business/Company/Government Vehicle
- 4 Vehicle Registered as Rental Vehicle
- 5 Vehicle Was Stolen (reported by police)
- 6 Driverless Vehicle
- 9 Unknown

Related Factors - Driver Level

Note: There are also crash-level-related factors in the Accident File, CF1, CF2, and CF3; vehicle-related-factors, namely VEH_CF1 and VEH_CF2 and person-related-factors, P_CF1, P_CF2, and P_CF3.

Note the FARS coder may have used any of the three variables to code a related factor. One must test all three variables to insure that the selected related factor is included.

The person-related-factors P_CF1, P_CF2, and P_CF3 are all set to 0 for drivers.

1982 and later

Except as noted

Variables = DR_CF1 or DR_CF2 or DR_CF3 (or DR_CF4 since 1997)

Element = Blanks 00 - None

PHYSICAL/MENTAL CONDITION

- 01 Drowsy, Sleepy, Asleep, Fatigued
- 02 III. Passed Out/Blackout
- 03 Emotional (e.g., Depression, Angry, Disturbed)
- 04 Drugs Medication
- 05 Other Drugs (Marijuana, Cocaine, etc.) (1982-1994)
- 05 Under the Influence of Alcohol, Drugs, or Medication (since 2003)
- 06 Inattentive/Careless (Talking, Eating, Car Phones, etc.)
- 07 Restricted to Wheelchair
- 08 Paraplegic (1982 to 1994 only, see element 11)
- 08 Road Rage/Aggressive Driving (since 2004)
- 09 Impaired Due to Previous Injury
- 10 Deaf (1982 1994)
- 11 Other Physical Impairment (includes Paraplegic since 1995)
- 12 Mother of Dead Fetus
- 13 Mentally Challenged (since 1995)
- 14 Failure to Take Drugs/Medication (since 1995)
- 15 Seat Back Not in Normal Position, Seat Back Reclined (since 2002)
- 16 Police of Law Enforcement Officer (since 2002)

MISCELLANEOUS FACTORS

- 17 Running off Road (2000-2003 only)
- 18 Traveling on Prohibited Trafficways (since 1995)
- 19 Legally Driving on Suspended or Revoked License
- 20 Leaving Vehicle Unattended with Engine Running; Leaving Vehicle Unattended in Roadway
- 21- Overloading or Improper Loading of Vehicle with Passenger or Cargo

1982 and later

Except as noted

MISCELLANEOUS FACTORS

- 22 Towing or Pushing Vehicle Improperly
- 23 Failing to Dim Lights or to Have Lights on When Required
- 24 Operating Without Required Equipment
- 25 Creating Unlawful Noise or Using Equipment Prohibited by Law
- 26 Following Improperly
- 27 Improper or Erratic Lane Changing
- 28 Failure to Keep in Proper Lane or Running off Road (1982-1999)
- 28 Failure to Keep in Proper Lane (since 2000)
- 29 Illegal Driving on Road Shoulder, in Ditch, or Sidewalk, or on Median
- 30 Making Improper Entry to or Exit from Trafficway
- 31 Starting or Backing Improperly
- 32 Opening Vehicle Closure into Moving Traffic or Vehicle is in Motion
- 33 Passing Where Prohibited by Posted Signs, Pavement Markings, Hill or Curve, or School Bus Displaying Warning Not to Pass
- 34 Passing on Wrong Side
- 35 Passing with Insufficient Distance or Inadequate Visibility or Failing to Yield to Overtaking Vehicle
- 36 Operating the Vehicle in an Erratic, Reckless, Careless or Negligent Manner or Operating at Erratic or Suddenly Changing Speeds
- 37 High-Speed Chase with Police in Pursuit (see Police Pursuit Note)
- 38 Failure to Yield Right of Way
- 39 Failure to Obey Traffic Actual Signs, Traffic Control Devices or Traffic Officers, Failure to Observe Safety Zone Traffic Laws
- 40 Passing Through or Around Barrier
- 41 Failure to Observe Warnings or Instructions on Vehicle Displaying Them
- 42 Failure to Signal Intentions
- 43 Giving Wrong Signal
- 44 Driving too Fast for Conditions or in Excess of Posted Speed Limit
- 45 Driving Less Than Posted Maximum
- 46 Operating at Erratic or Suddenly Changing Speeds (1982 1994)

1982 and later

Except as noted

MISCELLANEOUS FACTORS

- 46 Not Used (1995-1997)
- 46 Racing (since 1998)
- 47 Making Right Turn from Left-Turn Lane or Making Left Turn from Right-Turn Lane
- 48 Making Improper Turn
- 49 Failure to Comply With Physical Restrictions of License
- 50 Driving Wrong Way on One-Way Trafficway
- 51 Driving on Wrong Side of Road (Intentionally or Unintentionally)
- 52 Operator Inexperience
- 53 Unfamiliar With Roadway
- 54 Stopping in Roadway (Vehicle Not Abandoned)
- 55 Underriding a Parked Truck
- 56 Improper Tire Pressure
- 57 Locked Wheel
- 58 Over Correcting
- 59 Getting Off/Out of or On/In to Moving Vehicle
- 60 Getting Off/Out of or On/In to Non-Moving Vehicle

VISION OBSCURED BY

[1975 to 1981 see related factors crash level, CF1...CF3]

- 61 Rain, Snow, Fog, Smoke, Sand, Dust
- 62 Reflected Glare, Bright Sunlight, Headlights
- 63 Curve, Hill, or Other Design Features (*including traffic signs*, *embankment*)
- 64 Building, Billboard, etc.
- 65 Trees, Crops, Vegetation
- 66 Motor Vehicle (including load)
- 67 Parked Vehicle
- 68 Splash or Spray or Passing Vehicle
- 69 Inadequate Defrost or Defog System
- 70 Inadequate Lighting System
- 71 Obstructing Angles on Vehicle
- 72 Mirrors Rear View
- 73 Mirrors Other (1982-2001 only)
- 73 Driver Has Not Complied with Learners Permit or Intermediate Driver License Restrictions (GDL Restrictions) (since 2004)

1982 and later

Except as noted

VISION OBSCURED BY

[1975 to 1981 see related factors crash level, CF1...CF3]

- 74 Head Restraints (1982 2001 only)
- 74 Driver Has Not Complied With Physical or Other Imposed Restrictions (*since 2004*)
- 75 Broken or Improperly Cleaned Windshield
- 76 Other Obstruction

AVOIDING, SWERVING, OR SLIDING DUE TO [1975 to 1981 see related factors crash level, CF1...CF3]

- 77 Severe Crosswind
- 78 Wind from Passing Truck
- 79 Slippery or Loose Surface
- 80 Tire Blow-Out or Flat [See VEH_CFx (01) tires]
- 81 Debris or Objects in Road
- 82 Ruts, Holes, Bumps in Road
- 83 Live Animals in Road
- 84 Vehicle in Road
- 85 Phantom Vehicle
- 86 Pedestrian, Pedalcyclist, or Other Nonmotorist in Road
- 87 Ice, Water, Snow, Slush, Sand, Dirt, Oil, Wet Leaves on Road
- 88 Trailer Fishtailing or Swaying (since 2001)

OTHER MISCELLANEOUS FACTORS

- 89 Carrying Hazardous Cargo Improperly (since 1994)
- 90 Hit-and-Run Vehicle Driver
- 91 Non-Traffic Violation Charged Manslaughter or Homicide or Other Assault (*since 1986*)
- 92 Other Non-Moving Traffic Violation (since 1986)

POSSIBLE DISTRACTIONS INSIDE VEHICLE (since 1991)

- 93 Cellular Telephone (since 1991)
- 94 Fax Machine (1991 2001)
- 94 Cellular Telephone in Use in Vehicle (since 2002)
- 95 Computer (since 1991 2001)
- 95 Computer Fax Machines/Printers (since 2002)
- 96 On-Board Navigation System (since 1991)
- 97 Two-Way Radio (since 1991)
- 98 Head-Up Display (since 1991)
- 99 Unknown

1975 to 1981

Early files are not consistent with the <u>documentation of the **time**</u>. The following interpretation is suggested for current/future analysis.

Variables = DR_CF1 or DR_CF2 or DR_CF3

Element = 00 - None

PHYSICAL/MENTAL CONDITION

- 01 Drowsy, Sleepy, Asleep, Fatigued
- 02 III, Blackout
- 03 Depression
- 04 Reaction to Drugs Medication
- 05 Other Drugs (Marijuana, Cocaine, etc.)
- 06 Inattentive (Talking, Eating, etc.)
- 07 Physical Impairments
- 08 Died Prior to Crash

MISCELLANEOUS CAUSES

- 20 Leaving Vehicle Unattended with Engine Running Leaving Vehicle Unattended in Roadway
- 21 Overloading or Improper Loading of Vehicle with Passengers or Cargo
- 22 Towing or Pushing Vehicle Improperly
- 23 Failing to Dim Lights or to Have Lights on When Required
- 24 Operating Without Required Equipment
- 25 Creating Unlawful Noise or using Equipment Prohibited by Law
- 26 Following Improperly
- 27 Improper or Erratic Lane Changing
- 28 Failure to Keep in Proper Lane or Running off Road
- 29 Illegal Driving on Road Shoulder, in Ditch or Sidewalk or on Median
- 30 Making Improper Entry to or Exit from Trafficway
- 31 Starting or Backing Improperly
- 32 Opening Vehicle Closure into Moving Traffic or Vehicle is in Motion
- 33 Passing Where Prohibited by Posted Signs, Pavement Markings, Hill or Curve, or School Bus Displaying Warning Not to Pass
- 34 Passing on Wrong Side

1975 to 1981

MISCELLANEOUS CAUSES

- 35 Passing with Insufficient Distance or Inadequate Visibility or Failing to Yield to Overtaking Vehicle
- 36 Operating the Vehicle in an Erratic, Reckless, Careless, or Negligent Manner
- 37 High-Speed Chase with Police in Pursuit (since 1978) See note:
- 38 Failure to Yield Right of Way
- 39 Failure to Obey Traffic Signs, Traffic Control Devices or Traffic Officers, Failure to Observe Safety Zone
- 40 Passing Through or Around Barrier
- 41 Failure to Observe Warnings or Instructions on Vehicle Displaying Them
- 42 Failure to Signal Intentions
- 43 Giving Wrong Signal
- 44 Driving Too Fast for Conditions or in Excess of Posted Speed Limit
- 45 Driving Less Than Posted Maximum
- 46 Operating at Erratic or Suddenly Changing Speeds
- 47 Making Right Turn from Left Turn-Lane; Making Left-Turn from Right-Turn Lane
- 48 Making Improper Turn
- 49 Failure to Comply With Physical Restrictions of License
- 50 Driving Wrong Way on One-Way Trafficway
- 51 Driving on Wrong Side of Road
- 52 Operator Inexperience
- 53 Unfamiliar With Roadway
- 54 Stopping in Roadway (since 1979)
- 99 Unknown

Note: A police pursuit is an event that is initiated when a law enforcement officer, operating an authorized emergency vehicle, gives notice to stop (either through the use of visual or audible emergency signals or a combination of emergency devices) to a motorist who the officer is attempting to apprehend and that motorist fails to comply with the signal by either maintaining speed, increasing speed, or taking other evasive action to elude the officer's continued attempts to stop the motorist. This is recorded if any Related Factor - Driver Level, DR_CF1, DR_CF2 or DR_CF3 is coded as 37.

Related Factors - Vehicle Level

Note: There are also crash-level-related factors in the Accident file, CF1, CF2, and CF3 and driver-related factors in the Vehicle file, namely DR_CF1, DR_CF2, DR_CF3 and (DR_CF4 since 1997).

Note: the FARS coder may have used either of the two variables to code a related factor. One must test both variables to insure that the selected related factor is included.

1982 and later

Variable = VEH_CF1 or VEH_CF2

Element = Blanks

00 - None

01 - Tires (does <u>not</u> include wheels see value 16) [See DR_CFx (80) Flat Tire]

02 - Brake System

03 - Steering System - tie rod, kingpin, ball joint, etc.

04 - Suspension - springs, shock absorbers, MacPherson struts, axle bearing, control arms, etc.

05 - Power Train {Power Train/Engine (since 2001)} - universal ioint, drive shaft, transmission, etc.

06 - Exhaust System

07 - Headlights

08 - Signal Lights

09 - Other Lights

10 - Horn

11 - Mirrors

12 - Wipers

13 - Driver Seating and Control

14 - Body, Doors, Hood, Other

15 - Trailer Hitch

16 - Wheels

17 - Air Bags (*since 1995*)

18 - Other Vehicle Defects

19 - Safety Belts (since 2002)

31 - Hit-and-Run Vehicle

32 - Vehicle Registration for Handicapped

33 - Vehicle Being Pushed by Nonmotorist

34 - Vehicle Impact Point - the Result of Something Set in Motion (1998 – 2003 only)

Related Factors - Vehicle Level (Continued)

1982 and later

- 35 Reconstructed Vehicle (since 1998)
- 36 Electric/Alternative Fuel Vehicle (since 1999)
- 37 Transporting Children to/from Head Start/Day Care (since 2000)
- 38 Vehicle Went Airborne During Crash (2001-2003 only)
- 39 Highway Construction, Maintenance or Utility Vehicle, In Transport (Inside or Outside Work Zone) (since 2002)
- 40 Highway Incident Response Vehicle (since 2002)
- 41 Police Fire or EMS Vehicle Working at the Scene of an Emergency or Performing Other Traffic Control Activities (since 2004)
- 42 Other Working Vehicle (Not Construction, Maintenance, Utility, Police, Fire, or EMS Vehicle) (since 2004)
- 43 Hazardous Materials/Cargo Released From This Vehicle (2005-2006)
- 44 Adaptive Equipment (since 2007)
- 99 Unknown

1975 to 1981

Variable = VEH CF1 or VEH CF2

Element = 00 - None

01 - Tires and Wheels

02 - Brake System

03 - Steering System

- 04 Suspension springs, shock absorbers, MacPherson struts, axle bearing, control arms, etc.
- 05 Power Train universal joint, drive shaft, transmission, etc.
- 06 Exhaust System
- 07 Headlights
- 08 Signal Lights
- 09 Other Lights
- 10 Horn
- 11 Mirrors
- 12 Wipers
- 13 Driver Seating and Control
- 14 Body, Doors, Hood, Other
- 15 Trailer Hitch
- 99 Unknown

Rollover

This is repeated in the Person file.

1978 and later

Variable = ROLLOVER

Element = Blank

0 - No Rollover1 - First Event

2 - Subsequent Event

1975 to 1977 DATA NOT AVAILABLE

NHTSA'S Rollover		
	Data Year and Element	
Classification	1978 and later	
	(ROLLOVER)	
No Rollover	0	
Rollover	1-2	

Special Use

This is repeated in the Person file.

1975 and later

Except as noted

Variable = SPEC USE

Element = Blank

0 - No Special Use

1 - Taxi

2 - Vehicle Used as School Bus

3 - Vehicle Used as Other Bus

4 - Military

5 - Police

6 - Ambulance (since 1980)

7 - Firetruck (*since 1982*)

9 - Unknown

Note: The variable SCH_BUS in the Accident File and Person File identifies vehicles used as school buses.

Speeding

A fatal crash is speeding-related if any of the following apply:

At least one driver involved in the crash had a speeding-related Driver-Related Factor or at least one driver involved in the crash had a speeding-related Violation Charged;

SPEEDING Revised Definition			
Data Year	Data Element		
1998 and later	DR_CF1 = 44 or DR_CF2=44 or DR_CF3 = 44 or DR_CF4 = 44 or DR_CF1 = 46 or DR_CF2 = 46 or DR_CF3 = 46 or DR_CF3 = 46 or DR_CF4 = 46 or (21 <= VIOLCHG1 <= 25) or (21 <= VIOLCHG2 <= 25) or (21 <= VIOLCHG1=29 or VIOLCHG2=29 or VIOLCHG3=29 or VIOLCHG4=29		
1997	DR_CF1 = 44 or DR_CF2 = 44 or DR_CF3 = 44 or DR_CF4 = 44 or (21 <= VIOLCHG1 <= 25) or (21 <= VIOLCHG3 <= 25) or (VIOLCHG1 = 29) or (VIOLCHG2 = 29) or (VIOLCHG3 = 29)		
1982-1996	DR_CF1 = 44 or DR_CF2 = 44 or DR_CF3 =44 or (2 <= VIOL_CHG <= 3)		

SPEEDING Old Definition		
Data Year	Data Element	
1998 and later	DR_CF1 = 44 or DR_CF2=44 or DR_CF3 = 44 or DR_CF4 = 44 or DR_CF1 = 46 or DR_CF2 = 46 or DR_CF3 = 46 or DR_CF4 = 46	
1982-1997	DR_CF1 = 44 or DR_CF2 = 44 or DR_CF3 =44	

Note: Since the release of the 2001 Annual FARS file, this old definition has no been used by NHTSA.

State

1975 and later

Variables = REG_STAT State in which the vehicle was registered

(Note values above 90 conflict with L STATE variable see

below)

STATE State in which the *crash* occurred, from Accident File

L STATE State in which the driver is licensed

(Note values above 90 conflict with REG_STAT variable,

see below)

Element = GSA State elements except for 43, Puerto Rico

If the object of the analysis is to examine the effects of the environment, e.g., salt corrosion of vehicles, then use REG_STAT rather than STATE.

Blanks 29 - Missouri 30 - Montana 00 - Not Applicable 01 - Alabama 31 - Nebraska 02 - Alaska 32 - Nevada 04 - Arizona 33 - New Hampshire 05 - Arkansas 34 - New Jersey 06 - California 35 - New Mexico 08 - Colorado 36 - New York 09 - Connecticut 37 - North Carolina 10 - Delaware 38 - North Dakota 11 - District of Columbia 39 - Ohio 12 - Florida 40 - Oklahoma 13 - Georgia 41 - Oregon 15 - Hawaii 42 - Pennsylvania 16 - Idaho 43 - Puerto Rico 17 - Illinois 44 - Rhode Island 18 - Indiana 45 - South Carolina 19 - Iowa 46 - South Dakota 20 - Kansas 47 - Tennessee 21 - Kentucky 48 - Texas 22 - Louisiana 49 - Utah 23 - Maine 50 - Vermont 24 - Maryland 51 - Virginia 25 - Massachusetts 53 - Washington 26 - Michigan 54 - West Virginia 27 - Minnesota 55 - Wisconsin 56 - Wyoming 28 - Mississippi

State (Continued)

1975 and later

Registration State Only:

- 92 No Registration
- 93 Multiple State Registration In State (In 1997 level 93 and level 94 were combined into level 93. After 93 the level is Multiple State Registration)
- 94 Multiple State Registration Out-of-State (1975-96 only, value=94, not valid after 1996)
- 95 U.S. Government Tags
- 96 Multiple Vehicle
- 97 Foreign Country
- 98 Other Registration
- 99 Unknown

License State only:

- 94 U.S. Government (since 2007)
- 94 Military (1975-2006)
- 95 Canada
- 96 Mexico
- 97 Other Foreign Country
- 99 Unknown

State Case

1975 and later

Variable = ST CASE

This variable is in each Accident, Vehicle, and Person record. It is a combination of the GSA State element and an assigned consecutive number. It is a unique identifier for the crash within the year. It is used as the key when any two of these files from the same year, are merged.

This variable is stored as a numeric variable of six characters; the first two characters are the State element, and the next four characters are the case number, with leading zeros if necessary.

Also see: VEH_NO, Vehicle Number, in the Vehicle File or Person File.

Towed Trailing Unit

2004 and later

```
Variable = TOW_VEH
```

Element = Blank

0 - No

1 - Yes, One Trailer

2 - Yes, Two Trailers

3 - Yes, Three or More Trailers

4 - Yes, Number of Trailers Unknown (since 1984)

5 - Vehicle Towing another Motor Vehicle (since 2004)

9 - Unknown

1983 and 2003

Variable = TOW_VEH

Element = Blank

0 - No

1 - Yes, One Trailing Unit

2 - Yes, Two Trailing Units

3 - Yes, Three or More Trailing Units

4 - Yes, Number of Trailing Units Unknown (since 1984)

9 - Unknown

1982

Variable = TOW_VEH

Element = 0 - No

1 - Yes, One Trailing Unit

4 - Yes, Number of Trailing Units Unknown

5 - Yes, Two or More Trailing Units

1975 to 1981

Variable = TOW_VEH

Element = 0 - No

1 - Yes

Towed Trailing Unit (Continued)

Note that the number of unknowns is 0 until 1982. From 1982 to 1984 the number of unknowns is approximately 2,500 per year. Starting in 1985 the number of unknowns falls to about 300 per year.

This variable not only applies to tractor trailers, but also to boats, cars, and U-Haul-type vehicles that are towed with a trailer hitch. Vehicles pulled by a rope or chain are not counted as towed vehicles.

Travel Speed

1975 and later

Except 1980 & 1981 see note below

Variable = TRAV_SP

Element = Blanks

00 - Stopped Motor Vehicle01-96 - Travel Speed in mph97 - Speed of 97 mph or Higher

98 - Not Reported 99 - Unknown

Note: This data is collected after the crash, and is an estimate of the travel speed, which is often a judgment, rather than a measurement. Computing the mean without removing the unknowns will increase the mean travel speed.

Note: For the years 1980 and 1981 travel speed was not collected. However, the variable is currently in the database for these two years with all data as missing. With this variable there has always been a high number of unknown cases. Since the data were considered somewhat "uncollectible," a decision was made not to collect the data for these two years. However, although the data were often unavailable, it was considered too important not to try to collect it.

Note: Since 2005 data are collected for parked vehicles and vehicles not in transport. The value 00 above only applies to motor vehicles in transport, for example, a vehicle that is in transport, but stopped at a stop light.

Truck Fuel Element

1975 and later

Variable = FLDCD_TR

This is RLPolk VINA decode data.

Element = C - Gasoline engine that can be easily converted to gaseouspowered engine (powered by natural gas, propane, etc.)

D - Diesel

E - Electric

F - Flexible Fuel

G - Gas

H - Ethanol Fuel Only

M - Methanol Gas Only

N - Compressed Natural Gas

P - Propane

9 - Unknown

Unit Type

2005 and later

Variable = UNITTYPE

Element = 1 - Motor Vehicle in Transport

In Transport means any part of the vehicle's primary outline as defined by the four sides of the vehicle (excluding open doors or mirrors) is within the roadway.

2 - Motor Vehicle Not in Transport within the Trafficway

Example: A vehicle parked in a designated curbside parking lane, even if a door is open, is a motor vehicle not in transport.

- 3 Motor Vehicle Not in Transport outside the Trafficway
- 4 Working Motor Vehicle (highway construction, maintenance, utility only)

Unknowns

1982 and later

Starting in 1982, in the case of a hit-and-run crash, a vehicle-driver form and a person level form for the driver are filled out. When the information about the vehicle driver or person is not known -- which is often the case with hit-and-runs -- the values are coded as unknown.

Example: Between 1982 and 1994, the number of drivers coded with unknown sex fluctuated between 700 and 1,000, approximately 1.5 percent of all drivers involved in fatal crashes. Reviewing the 768 people with sex coded as unknown in the 1994 Annual Report file, all were drivers and 90 percent of them were involved in hit-andrun crashes.

1975 to 1981

In the event of a hit-and-run crash, if the vehicle information was not known, then a vehicle form was not filled out. Likewise, in a hit-and-run crash, if there was no known information at the person level, usually the driver of the unknown vehicle, then a person level form was not filled out. The result is that the number of unknowns is much smaller for this time period than 1982 and later.

Example: From 1975 to 1980, there were 30 to 40 drivers coded with unknown sex. approximately 0.05 percent of all drivers involved in fatal crashes. In 1981 the number of drivers with unknown sex rose to over 300, approximately 0.5 percent of all drivers involved in fatal crashes.

Vehicle Configuration

(See BODY_TYP and CARGO_BT)

2001 and later

Variable = V_CONFIG

Element = Blanks

00 - Not Applicable, not a medium/heavy truck or bus or vehicle displaying a hazardous material placard

This element should be used for automobiles, motorcycles, small buses (with less than 9 seats, including driver), and small trucks or vans (10,000 lbs. or less) not carrying hazardous cargo.

01 - Single-Unit Truck

This element is used for two-axle, single-unit trucks with six tires. A single-unit truck carrying hazardous cargo with four tires is coded 70.

02 - Single-Unit Truck

This element is used for single-unit trucks with three or more axles.

03 - Single-Unit Truck

This element is used for single-unit trucks over 10,000 lbs. when the number of axles or tires is unknown.

04 - Truck/Trailer(s)

This element is used for single-unit trucks pulling trailers.

05 - Truck Tractor (bobtail, i.e., tractor only, no trailer)

This element is used for cab-only vehicles (bobtail).

06 - Tractor/Semi-Trailer (one trailer)

This element is used for truck tractors with one trailer. NOTE: This element was used for truck tractors with any number of trailers before 2001. This element should not be for single-unit trucks pulling a trailer.

Use Element 07 for two trailers

Use Element 08 for three trailers

07 - Tractor/Doubles (two trailers)

08 - Tractor/Triples (three trailers)

19 - Medium/Heavy Trucks, cannot classify

This element is used when you know the vehicle meets the definition of a medium/heavy truck, but you can't select from elements 01-08. An example is a vehicle with one trailer, but it is unknown whether it is a tractor-trailer or a single-unit truck pulling a trailer.

20 - Bus (seats for 9-15 people, including driver)

This element is used for smaller van-based buses (*less than 15 seats, including driver*), e.g., commuter vans, van-based school buses.

21 - Bus (seats for 16 or more people, including driver) – (Since 2007)

21 - Bus (seats for more than 15 people, including driver) – (2001-2006)

This element is used for a van-based bus if it is configured to include enough seats. A CDL is required for the driver of this bus.

Vehicle Configuration (Continued)

(See BODY TYP and CARGO BT)

2001 and later

Variable = V CONFIG

70 - Light Truck (van, mini-van, panel, pickup, sport utility vehicle displaying a hazardous material placard)

This element is only used for trucks 10,000 lbs. or less, vans, and sport utilities displaying hazardous materials placard. When vehicles in this category are not displaying a hazardous materials placard, use element 00 - Not Applicable.

80 - Passenger Car (only when displaying a hazardous material placard)

This element is used for passenger cars displaying a hazardous material placard; other wise, element 00 - Not Applicable.

99 - Unknown if Light or Medium/Heavy Truck/Bus

This element is used if the vehicle meets the definition of a medium/heavy truck or bus but there is reason to suspect that it may not qualify. This element differs from element 19 in that element 19 indicates that the vehicle is a medium/heavy truck, but the configuration is not known.

1995 to 2000

Variable = V_CONFIG

Element =

- 0 Not Applicable, Not a Medium/Heavy Truck or Bus
- 1 Single-Unit Truck (2 axles, 6 tires)
- 2 Single-Unit Truck (3 or more axles)
- 3 Single-Unit Truck (unknown number of axles, tires)
- 4 Truck/Trailer(s)
- 5 Truck Tractor (bobtail, i.e., tractor only, no trailer)
- 6 Tractor/Semi-Trailer
- 7 Medium/Heavy Trucks, Cannot Classify
- 8 Bus
- 9 Unknown if Light or Medium/Heavy Truck/Bus

Vehicle Configuration (Continued)

(See BODY_TYP and CARGO_BT

1991 to 1994

Variable = V_CONFIG

Element = 0 - Not Applicable, Not a Medium/Heavy Truck or Bus

1 - Single-Unit Truck (2 axles, 6 tires)

2 - Single-Unit Truck (3 or more axles)

3 - Truck/Trailer(s)

4 - Truck Tractor (bobtail, i.e., tractor only, no trailer)

5 - Tractor/Semi-Trailer

6 - Medium/Heavy Trucks, Cannot Classify

7 - Bus

9 - Unknown

Vehicle Forms Submitted (Number of)

This comes from the Accident File and is repeated in the Person File

1982 and later

Variable = VE_FORMS

Element = 01-99

This counts the number of vehicles in transport involved in the crash. Legally parked vehicles are not included.

Note: In the case of a hit-and-run crash, a vehicle-driver form and a person level form for the driver are filled out. When the information about the vehicle-driver or person is not known -- which is often the case with hit-and-runs -- the values are coded as unknown.

1976 to 1981

Variable = VE FORMS

Element = 00-99

This counts the vehicle forms submitted, see note on vehicles below. It is unlikely that the number of vehicles involved in the crash is greater than the number of Vehicle Forms plus two.

Note: In the event of a hit-and-run crash, if the vehicle information was not known, then <u>no vehicle form was filled out</u>. Likewise, if no information was known on the person level, usually the driver of the unknown vehicle, then <u>a person level form was **not** filled out</u>. The result is that the number of unknowns is much smaller for this time period than 1982 and later.

Vehicle Forms Submitted (Number of) (Continued)

This comes from the Accident File also repeated in the Vehicle File

1976 to 1981

Variable = VEHICLES

Element = 01-99

This counts the number of vehicles in transport involved in the crash. Legally parked vehicles are not included.

Notes:

The count includes only motor vehicles in transport. Motor vehicles are considered to be "in transport" when they are in motion on the trafficway or on the roadway (whether in motion or not). Do not include legally parked vehicles. Be careful: the police officer may incorrectly refer to a vehicle stopped or left on the roadway as "parked."

The count must be the number of motor vehicles involved in the crash; that is, a vehiclelevel form must be submitted for all motor vehicles involved in the crash regardless of whether the motor vehicle was a hit-and-run vehicle, an involved motor vehicle that had left the scene of the crash, etc. Refer to the instructions under HIT-AND-RUN.

Vehicle Identification Number

1975 and later

Variable = VIN

The first [12 (1994 and later)] [10 (1975 to 1993)] characters of the vehicle identification number (VIN). The vehicle manufacturers use the VIN to describe certain characteristics of a vehicle and to assign a serial number to the vehicle. VINA is a software program, maintained by R. L. Polk & Co. that deciphers the VIN for 1966 and newer vehicles that are within the scope of the program. In FARS, the VINA program uses analyst-coded vehicle make, model year and the VIN as input values and returns decoded values for automobiles, trucks, and motorcycles. Vehicle type, determined by the analyst-coded body type, is also used as input to facilitate the program processing. Many variables decoded from the VIN have "VIN" as the first part of their names. Some of the results from the VINA program are used as edit checks for these data.

Variables = VIN_1 ... VIN_12 The 1st to 12th character of the vehicle identification number

Starting in 1981, the Vehicle Identification Numbers were required to conform to an international standard. Some of the highlights of those standards appear in the following pages. For vehicles built prior to 1981 one may consult the National Automobile Theft Bureau's publication *Passenger Vehicle Identification Manual* for the year in question. The VINA program developed by R.L. Polk & Co. is capable of decoding the VIN for model years 1961 and later.

The first character of the VIN usually identifies the country or Nation of Origin; the most popular are:

VIN_1 = 1 - U.S. 2 - Canada

3 - Mexico

J - Japan K - Korea

L - Taiwan

S - England

VF - France (V for Europe, F for France)

W - West Germany

Y - Sweden

Z - Italy

Vehicle Identification Number (Continued)

1981 and later

The second and third characters of the VIN, more or less, identify the make of the vehicle; the most popular **AUTOMOBILE** makes are:

 $VIN_2|VIN_3 =$

2A - AVANTI A3 - MITSUBISHI AB - ISUZU AJ - JAGUAR $AM - MASERATI (IF VIN_1 = Z)$ AM - AMERICAN MOTORS (IF VIN 1 = 1AR - ALPHA ROMEO AW - AUDI AX - STERLING B3 - DODGE BA - BMW BB - BERTONE C3 - CHRYSLER CA - ROLLS ROYCE CC - LOTUS CE - DELOREAN CF - ASTON MARTIN **DB - MERCEDES BENZ** E3 - EAGLE F1 - EAGLE MEDALLION (IF

VIN 1 = V SEE

F1 - MERKUR (IF VIN 1 = W)

F1 - RENAULT (IF VIN 1 = V

SEE EAGLE MEDALLION) F1 - SUBARU (IF VIN_1 = J)

RENAULT)

F3 - PEUGEOT $FA - FORD (IF VIN_1 = 1)$ FA - FIAT (IF VIN 1 = Z)FF - FERRARI FR - PININFARINA **G1 - CHEVROLET G2 - PONTIAC** G3 - OLDSMOBILE G4 - BUICK G6 - CADILLAC **G8 - SATURN** H4 - ACURA HM - HONDA JC - JEEP LN - LINCOLN M1 - MAZDA ME - MERCURY MH - HYUNDAI N1 - NISSAN P3 - PLYMOUTH PO - PORSCHE S3 - SAAB S3 - SUZUKI T2 - TOYOTA V1 - VOLVO

VW - VOLKSWAGEN

Vehicle Identification Number (Continued)

1981 and later

The model year of the vehicle is usually the tenth character. The values are:

VIN_10 =

	L - 1990	Y - 2000
A - 1980	M - 1991	1 - 2001
B - 1981	N - 1992	2 - 2002
C - 1982	P - 1993	3 - 2003
D - 1983	R - 1994	4 - 2004
E - 1984	S - 1995	5 - 2005
F - 1985	T - 1996	6 - 2006
G - 1986	V - 1997	7 - 2007
H - 1987	W - 1998	8 - 2008
J - 1988	X - 1999	9 - 2009
K - 1989		

1981 and later

Variable VIN_LNGT This is the actual length of the vehicle identification number

Element = 1-17 - Actual value 99 - Unknown VIN length

Vehicle Make

1991 and later

Variable = MAKE

Element = [In numerical order]

02 - Jeep 33 - Austin/Austin Healey Aston Martin Kaiser-Jeep 34 - BMW Bentley Willys Jeep 35 - Datsun Bertone 03 - AM General Nissan Bricklin
Willys Jeep 35 - Datsun Bertone
03 - AM General Nissan Bricklin
06 - Chrysler 36 - Fiat Citroen
07 - Dodge 37 - Honda DeLorean
08 - Imperial 38 - Isuzu Desta
09 - Plymouth 39 - Jaguar Ferrari
10 - Eagle 40 - Lancia Gazelle
12 - Ford 41 - Mazda Hillman
13 - Lincoln 42 - Mercedes-Benz Jensen
14 - Mercury 43 - MG Lada
18 - Buick 44 - Peugeot Lamborghini
18 - Opel 45 - Porsche Lotus
19 - Cadillac 46 - Renault Maserati
20 - Chevrolet 47 - Saab Maybach
21 - Oldsmobile 48 - Subaru Mini Copper
22 - Pontiac 49 - Toyota Morgan Morgan
23 - GMC 50 - Triumph Morris
24 - Saturn 51 - Volvo Reliant (British)
25 - Grumman 52 - Mitsubishi Rolls-Royce
29 - Other Domestic 53 - Suzuki Simca
Avanti 54 - Acura Singer
Checker 55 - Hyundai Spyker
DeSoto 56 - Merkur Sunbeam
Excalibur 57 - Yugo TVR
Hudson 58 - Infiniti 70 - BSA
Packard 59 - Lexus 71 - Ducati
Panoz 60 - Daihatsu 72 - Harley-Davidson
Saleen 61 - Sterling 73 - Kawasaki
Studebaker 62 - Land Rover 74 - Moto Guzzi
Stutz 63 – KIA 75 - Norton
30 - Volkswagen 64 - Daewoo 76 - Yamaha
31 - Alfa Romeo

1991 and later

80 - Brockway	89 - White/Autocar	Divco
81 - Diamond Reo	White GMC	Hino
Reo	90 - Bluebird	Mid Bus
82 - Freightliner	91 - Eagle Coach	Neoplan
83 - FWD	92 - Gillig	Orion
84 - International Harvester	93 - MCI	Oshkosh
Navistar	94 - Thomas Built	Scania
85 - Kenworth	98 - Other Make	Sterling
86 - Mack	Auto-Union-DKW	UD
87 - Peterbilt	Carpenter	Van Hool
88 - Iveco Magirus	Collins Bus	Western Star
	DINA	99 - Unknown Make

1991 and later

Variable = MAKE

Element = [In alphabetical order]

54 - Acura 31 - Alfa Romeo 03 - AM General 01 - American Motors 69 - Aston Martin 32 - Audi 33 - Austin/Austin Healey 29 - Avanti 98 - Auto-Union-DKW 69 - Bentley 69 - Bertone 90 - Bluebird 34 - BMW 69 - Bricklin 80 - Brockway 70 - BSA 18 - Buick 19 - Cadillac 98 - Carpenter 29 - Checker 20 - Chevrolet 06 - Chrysler 69 - Citroen 98 - Collins Bus 64 - Daewoo 60 - Daihatsu 35 - Datsun 69 - DeLorean 29 - DeSoto 69 - Desta 81 - Diamond Reo 98 - DINA	71 - Ducati 10 - Eagle 91 - Eagle Coach 29 - Excalibur 69 - Ferrari 36 - Fiat 12 - Ford 82 - Freightliner 83 - FWD 69 - Gazelle 92 - Gillig 23 - GMC 25 - Grumman 72 - Harley-Davidson 69 - Hillman 98 - Hino 37 - Honda 29 - Hudson 55 - Hyundai 08 - Imperial 58 - Infiniti 84 - International Harvester 38 - Isuzu 88 - Iveco Magirus 39 - Jaguar 69 - Jensen 02 - Jeep 02 - Kaiser-Jeep 73 - Kawasaki 85 - Kenworth 63 - KIA 69 - Lada	40 - Lancia 62 - Land Rover 59 - Lexus 13 - Lincoln 69 - Lotus 86 - Mack 69 - Maserati 69 - Maybach 41 - Mazda 93 - MCI 42 - Mercedes-Benz 14 - Mercury 56 - Merkur 98 - Mid Bus 69 - Mini Cooper 43 - MG 52 - Mitsubishi 69 - Morgan 69 - Morris 74 - Moto Guzzi 84 - Navistar 98 - Neoplan 35 - Nissan 75 - Norton 21 - Oldsmobile 18 - Opel 98 - Orion 98 - Oshkosh 69 - Other Imports 29 - Other Domestic 98 - Other Make 29 - Packard

1991 and later

44 - Peugeot	69 - Singer	69 - TVR
09 - Plymouth	69 - Spyker	98 - UD
22 - Pontiac	61 - Sterling	99 - Unknown Make
45 - Porsche	98 - Sterling	98 - Van Hool
69 - Reliant (British)	29 - Studebaker	30 - Volkswagen
46 - Renault	29 - Stutz	51 - Volvo
69 - Rolls-Royce	48 - Subaru	98 - Western Star
81 - Reo	69 - Sunbeam	89 - White/Autocar
47 - Saab	53 - Suzuki	89 - White GMC
29 - Saleen	94 - Thomas Built	02 - Willys Jeep
24 - Saturn	49 - Toyota	76 - Yamaha
98 - Scania	50 - Triumph	57 - Yugo
69 - Simca		

1975 to 1990

Variable = MAKE

Element = [In numerical order]

01 - American Motors	35 - Datsun	58 - Infiniti (Not before
02 - Jeep	36 - Fiat	1988)
03 - AM General	37 - Honda	59 - Other Imports
06 - Chrysler	38 - Isuzu	60 - BSA
07 - Dodge	39 - Jaguar	61 - Ducati
08 - Imperial	40 - Lancia	62 - Harley-Davidson
09 - Plymouth	41 - Mazda	63 - Kawasaki
10 - Eagle (Not before	42 - Mercedes-Benz	64 - Moto Guzzi
1988)	43 - MG	65 - Norton
12 - Ford	44 - Peugeot	67 - Yamaha
13 - Lincoln	45 - Porsche	69 - Other Motor Cycle
14 - Mercury	46 - Renault	70 - Moped
18 - Buick	47 - Saab	80 - Brockway
19 - Cadillac	48 - Subaru	81 - Diamond Reo
20 - Chevrolet	49 - Toyota	82 - Freightliner
21 - Oldsmobile	50 - Triumph	83 - FWD
22 - Pontiac	51 - Volvo	84 - International Harvester
23 - GMC	52 - Mitsubishi (Not before	85 - Kenworth
29 - Other Domestic	1982)	86 - Mack
30 - Volkswagen	53 - Suzuki (Not before	87 - Peterbilt
31 - Alfa Romeo	1987)	88 - White
32 - Audi	57 - Lexus (Not before	95 - Other Truck/Bus
33 - Austin-Healey	1988)	98 - Other Make
•	,	99 - Unknown Make

Note: For 1986 and earlier data, one may have to refer to the first several values, 01-09, with a single digit rather than a double digit with a leading "0" zero, e.g., 6 for Chrysler rather than 06 for Chrysler. This may be system-dependent.

1975 to 1990

Variable = MAKE

Element = [In alphabetical order]

03 - AM General08 - Imperial29 - Other Domestic01 - American Motors58 - Infiniti (Not before59 - Other Imports32 - Audi1990)98 - Other Make33 - Austin-Healey84 - International Harvester69 - Other Motor Cycle34 - BMW38 - Isuzu95 - Other Truck/Bus80 - Brockway39 - Jaguar87 - Peterbilt60 - BSA02 - Jeep44 - Peugeot18 - Buick63 - Kawasaki09 - Plymouth19 - Cadillac85 - Kenworth22 - Pontiac20 - Chevrolet40 - Lancia45 - Porsche06 - Chrysler57 - Lexus (Not before46 - Renault35 - Datsun1990)47 - Saab81 - Diamond Reo13 - Lincoln48 - Subaru07 - Dodge86 - Mack53 - Suzuki (Not before61 - Ducati41 - Mazda1987)10 - Eagle (Not before42 - Mercedes-Benz49 - Toyota1988)14 - Mercury50 - Triumph	31 - Alfa Romeo	37 - Honda	21 - Oldsmobile
32 - Audi 1990) 98 - Other Make 33 - Austin-Healey 84 - International Harvester 69 - Other Motor Cycle 34 - BMW 38 - Isuzu 95 - Other Truck/Bus 80 - Brockway 39 - Jaguar 87 - Peterbilt 60 - BSA 02 - Jeep 44 - Peugeot 18 - Buick 63 - Kawasaki 09 - Plymouth 19 - Cadillac 85 - Kenworth 22 - Pontiac 20 - Chevrolet 40 - Lancia 45 - Porsche 06 - Chrysler 57 - Lexus (Not before 46 - Renault 35 - Datsun 1990) 47 - Saab 81 - Diamond Reo 13 - Lincoln 48 - Subaru 07 - Dodge 86 - Mack 53 - Suzuki (Not before 61 - Ducati 41 - Mazda 1987) 10 - Eagle (Not before 42 - Mercedes-Benz 49 - Toyota	03 - AM General	08 - Imperial	29 - Other Domestic
33 - Austin-Healey 34 - BMW 38 - Isuzu 95 - Other Truck/Bus 80 - Brockway 39 - Jaguar 60 - BSA 02 - Jeep 44 - Peugeot 18 - Buick 63 - Kawasaki 09 - Plymouth 19 - Cadillac 20 - Chevrolet 40 - Lancia 45 - Porsche 06 - Chrysler 35 - Datsun 1990) 47 - Saab 81 - Diamond Reo 13 - Lincoln 48 - Subaru 07 - Dodge 86 - Mack 51 - Mazda 1987) 10 - Eagle (Not before 40 - Other Motor Cycle 69 - Other Motor Cycle	01 - American Motors	58 - Infiniti (Not before	59 - Other Imports
34 - BMW 38 - Isuzu 95 - Other Truck/Bus 80 - Brockway 39 - Jaguar 87 - Peterbilt 60 - BSA 02 - Jeep 44 - Peugeot 18 - Buick 63 - Kawasaki 09 - Plymouth 19 - Cadillac 85 - Kenworth 22 - Pontiac 20 - Chevrolet 40 - Lancia 45 - Porsche 06 - Chrysler 57 - Lexus (Not before 46 - Renault 35 - Datsun 1990) 47 - Saab 81 - Diamond Reo 13 - Lincoln 48 - Subaru 07 - Dodge 86 - Mack 53 - Suzuki (Not before 61 - Ducati 41 - Mazda 1987) 10 - Eagle (Not before 42 - Mercedes-Benz 49 - Toyota	32 - Audi	1990)	98 - Other Make
80 - Brockway 39 - Jaguar 87 - Peterbilt 60 - BSA 02 - Jeep 44 - Peugeot 18 - Buick 63 - Kawasaki 09 - Plymouth 19 - Cadillac 85 - Kenworth 22 - Pontiac 20 - Chevrolet 40 - Lancia 45 - Porsche 06 - Chrysler 57 - Lexus (Not before 46 - Renault 35 - Datsun 1990) 47 - Saab 81 - Diamond Reo 13 - Lincoln 48 - Subaru 07 - Dodge 86 - Mack 53 - Suzuki (Not before 61 - Ducati 41 - Mazda 1987) 10 - Eagle (Not before 42 - Mercedes-Benz 49 - Toyota	33 - Austin-Healey	84 - International Harvester	69 - Other Motor Cycle
60 - BSA 02 - Jeep 44 - Peugeot 18 - Buick 63 - Kawasaki 09 - Plymouth 19 - Cadillac 85 - Kenworth 22 - Pontiac 20 - Chevrolet 40 - Lancia 45 - Porsche 06 - Chrysler 57 - Lexus (Not before 46 - Renault 35 - Datsun 1990) 47 - Saab 81 - Diamond Reo 13 - Lincoln 48 - Subaru 07 - Dodge 86 - Mack 53 - Suzuki (Not before 61 - Ducati 41 - Mazda 1987) 10 - Eagle (Not before 42 - Mercedes-Benz 49 - Toyota	34 - BMW	38 - Isuzu	95 - Other Truck/Bus
18 - Buick 63 - Kawasaki 09 - Plymouth 19 - Cadillac 85 - Kenworth 22 - Pontiac 20 - Chevrolet 40 - Lancia 45 - Porsche 06 - Chrysler 57 - Lexus (Not before 46 - Renault 35 - Datsun 1990) 47 - Saab 81 - Diamond Reo 13 - Lincoln 48 - Subaru 07 - Dodge 86 - Mack 53 - Suzuki (Not before 61 - Ducati 41 - Mazda 1987) 10 - Eagle (Not before 42 - Mercedes-Benz 49 - Toyota	80 - Brockway	39 - Jaguar	87 - Peterbilt
19 - Cadillac 85 - Kenworth 22 - Pontiac 20 - Chevrolet 40 - Lancia 45 - Porsche 06 - Chrysler 57 - Lexus (Not before 46 - Renault 35 - Datsun 1990) 47 - Saab 81 - Diamond Reo 13 - Lincoln 48 - Subaru 07 - Dodge 86 - Mack 53 - Suzuki (Not before 61 - Ducati 41 - Mazda 1987) 10 - Eagle (Not before 42 - Mercedes-Benz 49 - Toyota	60 - BSA	02 - Jeep	44 - Peugeot
20 - Chevrolet 40 - Lancia 45 - Porsche 06 - Chrysler 57 - Lexus (Not before 46 - Renault 35 - Datsun 1990) 47 - Saab 81 - Diamond Reo 13 - Lincoln 48 - Subaru 07 - Dodge 86 - Mack 53 - Suzuki (Not before 61 - Ducati 41 - Mazda 1987) 10 - Eagle (Not before 42 - Mercedes-Benz 49 - Toyota	18 - Buick	63 - Kawasaki	09 - Plymouth
06 - Chrysler 57 - Lexus (Not before 46 - Renault 35 - Datsun 1990) 47 - Saab 81 - Diamond Reo 13 - Lincoln 48 - Subaru 07 - Dodge 86 - Mack 53 - Suzuki (Not before 61 - Ducati 41 - Mazda 1987) 10 - Eagle (Not before 42 - Mercedes-Benz 49 - Toyota	19 - Cadillac	85 - Kenworth	22 - Pontiac
35 - Datsun 1990) 47 - Saab 81 - Diamond Reo 13 - Lincoln 48 - Subaru 07 - Dodge 86 - Mack 53 - Suzuki (Not before 61 - Ducati 41 - Mazda 1987) 10 - Eagle (Not before 42 - Mercedes-Benz 49 - Toyota	20 - Chevrolet	40 - Lancia	45 - Porsche
81 - Diamond Reo13 - Lincoln48 - Subaru07 - Dodge86 - Mack53 - Suzuki (Not before61 - Ducati41 - Mazda1987)10 - Eagle (Not before42 - Mercedes-Benz49 - Toyota	06 - Chrysler	57 - Lexus (Not before	46 - Renault
07 - Dodge86 - Mack53 - Suzuki (Not before61 - Ducati41 - Mazda1987)10 - Eagle (Not before42 - Mercedes-Benz49 - Toyota	35 - Datsun	1990)	47 - Saab
61 - Ducati 41 - Mazda 1987) 10 - Eagle (Not before 42 - Mercedes-Benz 49 - Toyota	81 - Diamond Reo	13 - Lincoln	48 - Subaru
10 - Eagle (Not before 42 - Mercedes-Benz 49 - Toyota	07 - Dodge	86 - Mack	53 - Suzuki (Not before
	61 - Ducati	41 - Mazda	1987)
1988) 14 - Mercury 50 - Triumph	10 - Eagle (Not before	42 - Mercedes-Benz	49 - Toyota
	1988)	14 - Mercury	50 - Triumph
36 - Fiat 43 - MG 99 - Unknown Make	36 - Fiat	43 - MG	99 - Unknown Make
12 - Ford 52 - Mitsubishi (Not before 30 - Volkswagen	12 - Ford	52 - Mitsubishi (Not before	30 - Volkswagen
82 - Freightliner 1982) 51 - Volvo	82 - Freightliner	1982)	51 - Volvo
83 - FWD 70 - Moped 88 - White	83 - FWD	70 - Moped	88 - White
23 - GMC 64 - Moto Guzzi 67 - Yamaha	23 - GMC	64 - Moto Guzzi	67 - Yamaha
62 - Harley-Davidson 65 - Norton	62 - Harley-Davidson	65 - Norton	

Note: For 1986 and earlier data, one may have to refer to the first several values, 01-09, with a single digit rather than a double digit with a leading "0" zero, e.g., 6 for Chrysler rather than 06 for Chrysler. This may be system-dependent.

Vehicle Maneuver

1982 and later

Variable = VEH_MAN

Element = 01 - Going Straight

02 - Slowing or Stopping in Traffic Lane

03 - Starting in Traffic Lane04 - Stopped in Traffic Lane

05 - Passing or Overtaking another Vehicle

06 - Leaving a Parked Position

07 - Parked

08 - Entering a Parked Position

09 - Maneuvering to Avoid

10 - Turning Right: Right Turn on Red Permitted

11 - Turning Right: Right Turn on Red Not Permitted

12 - Turning Right: Right Turn on Red Not Applicable or Not Known if Permitted

13 - Turning Left

14 - Making a U-Turn

15 - Backing Up (not parking)

16 - Changing Lanes or Merging

17 - Negotiating a Curve

98 - Other

99 - Unknown

VEH_MAN is the maneuver that the driver was executing just prior to entering a crash situation. For the maneuver that the driver executed to attempt to avoid the crash, see the variable AVOID under Crash Avoidance Maneuver.

Vehicle Make/Vehicle Model

1991 and later

The make data is concatenated with the model data to form the make-model variable. The first two digits identify the make, the last three digits identify the model. If one needs to select cars based on make and model the variable of choice is VINA_MOD rather than MAK_MOD.

Variable = MAK MOD

Element =

01 American Motors* (AMER)	02 Jeep* (Includes Willys**/Kaiser-Jeep)	
*Note: Alliance, Encore, Premier (including L, DL,	(Cont.) (AMER)	
and Limited) is coded under Renault (46).	*Note: Jeep DJ-Series are coded under Make 03, Model 466.	
Automobiles	**Note: Willys Jeep can be coded 401, or 999.	
01001 AMER Rambler/American		
01002 AMER Rebel/Matador/Marlin	SUV/Light Trucks (Cont.)	
01003 AMER Ambassador	02405 AMER Liberty	
01004 AMER Pacer	02406 AMER Commander	
01005 AMER AMX	02421 AMER Cherokee (thru 1983)	
01006 AMER Javelin	02431 AMER Grand Wagoneer	
01007 AMER Hornet/Concord	02481 AMER Pickup	
01008 AMER Spirit/Gremlin	02482 AMER Comanche	
01009 AMER Eagle	02498 AMER Other	
01010 AMER Eagle SX-4	02499 AMER Unknown	
01398 AMER Other		
01399 AMER Unknown	03 AM General (AMGN)	

02 Jeep* (Includes Willys**/Kaiser-Jeep) (AMER)

*Note: Jeep DJ-Series are coded under Make 03, Model 466.

SUV/Light Trucks

02401 AMER CJ-2/CJ-3/CJ-4 02402 AMER CJ-5/CJ-6/CJ-7/CJ-8 02403 AMER YJ Series/Wrangler 02404 AMER Cherokee (1984-on)

SUV/Light Trucks

03401 AMGN Dispatcher 03402 AMGN Hummer 03421 AMGN Hummer (SUV from 1993-2003; see 03431 for 2004-on) (for Pickup see 03481) 03431 AMGN Hummer (2004-on; see 03421 for 1993-2003) 03466 AMGN Dispatcher

^{**}Note: Willys Jeep can be coded 401, or 999.

1991 and later

03 AM General (Cont.) (AMGN)	06 Chrysler/DaimlerChrysler (Cont.)	
CLIV/I indet Transler	(CHRY)	
SUV/Light Trucks 03481 AMGN Hummer (Pickup) (for SUV	Automobiles (Cont.)	
see 03421 for 1993-2003;	06031 CHRY TC (Maserati Sport)	
see 03421 for 1993-2003, see 03431 for 2004-on)	06035 CHRY Conquest	
03498 AMGN Other	06041 CHRY Concorde	
03499 AMGN Unknown	06042 CHRY LHS	
	06043 CHRY Sebring	
Medium/Heavy Trucks	06044 CHRY Cirrus	
03884 AMGN Medium/Heavy Truck	06050 CHRY Executive	
(Military off-road)	06051 CHRY 300M 300/300C	
03898 AMGN Other	06052 CHRY PT Cruiser	
03899 AMGN Unknown	06053 CHRY Prowler (2002-on) (1997,	
	1999-2001 see 09 Plymouth)	
Buses	06054 CHRY Pacifica	
03983 AMGN Rear engine, flat front	06055 CHRY Crossfire	
03988 AMGN Other	06398 CHRY Other	
03989 AMGN Unknown	06399 CHRY Unknown	
Vehicles	SUV/Light Trucks	
03998 AMGN Other	06441 CHRY Town & Country	
03999 AMGN Unknown (AM GENERAL)	06442 CHRY Voyager (2000-on) (1984-	
,	2000 see 09 Plymouth)	
06 Chrysler/DaimlerChrysler (CHRY)	06499 CHRY Unknown	
Automobiles	Vehicles	
Automobiles 06009 CHRY Cordoba	06999 CHRY Unknown (CHRYSLER)	
06010 CHRY New Yorker (thru 1978)/	,	
Newport/5 th Avenue/ Imperial	07 Dodge (DODG)	
(1979-1983) (excludes all		
FWD)	Automobiles	
06014 CHRY New Yorker/E-Class/	07001 DODG Dart	
Imperial (1990-1993)/	07002 DODG Coronet/Magnum/Charger	
5 th Avenue	(thru 1978)	
06015 CHRY Laser	07003 DODG Polara/Monaco/Royal	
06016 CHRY LeBaron	Monaco	
06017 CHRY LeBaron GTS/GTC		

1991 and later

07 Dodge (Cont.) (DODG)	07 Dodge (Cont.) (DODG)
Automobiles (Cont.)	CUV/Light Trucks (Cont.)
Automobiles (Cont.)	SUV/Light Trucks (Cont.)
07004 DODG Viper	07421 DODG Ramchager
07005 DODG Challenger	07422 DODG Durango (2004-on; see
07006 DODG Aspen	07402 for 1998-2003)
07007 DODG Diplomat	07441 DODG Vista Van
07008 DODG Omni/Charger (1983-on)	07442 DODG Caravan
07009 DODG Mirada	07461 DODG B-Series Van/Ram Van/
07010 DODG St. Regis	Ram Wagon
07011 DODG Aries (K)	07462 DODG Sprinter
07012 DODG 400	07470 DODG Van derivative
07013 DODG Rampage (car-based	07471 DODG D50, Colt Pickup,
pickup)	Ram 50/Ram 100
07014 DODG 600	07472 DODG Dakota
07015 DODG Daytona	07481 DODG D-W Series Pickup
07016 DODG Lancer	07482 DODG Ram Pickup
07017 DODG Shadow	07498 DODG Other
07018 DODG Dynasty	07499-DODG Unknown
07019 DODG Spirit	Mataukawa
07020 DODG Neon	Motorhome
07021 DODG Magnum	07850 DODG Motorhome
07024 DODG Charger	Madison/Harry Tours
07025 DODG Caliber	Medium/Heavy Trucks
07033 DODG Challenger	07881 DODG CBE
07034 DODG Colt (includes 2WD Vista)	07882 DODG COE low-entry
07035 DODG Conquest	07883 DODG COE high-entry
07039 DODG Stealth	07884 DODG Unknown engine location
07040 DODG Monaco	07890 DODG COE entry position unknown
07041 DODG Intrepid	07898 DODG Other
07042 DODG Avenger	07899 DODG Unknown
07043 DODG Stratus	Duran
07398 DODG Other	Buses
07399 DODG Unknown	07981 DODG Conventional (engine out
OLD//Link (Trucks	front)
SUV/Light Trucks	07988 DODG Other
07401 DODG RaiderSport	Vahialaa
07402 DODG Durango (1998-2003 only;	Vehicles
see 07422 for 2004-on)	07998 DODG Other
	07999 DODG Unknown (DODGE)

1991 and later

08 Imperial (CHRY)	09 Plymouth (Cont.) (PLYM)
Automobiles 08010 CHRY Imperial 08398 CHRY Other 08399 CHRY Unknown	SUV/Light Trucks 09421 PLYM Trailduster 09441 PLYM Vista Van 09442 PLYM Voyager (minivan) (2001-on, see 06 Chrysler)
09 Plymouth (PLYM)	09461 PLYM Van full-size (B-Series)
Automobiles 09001 PLYM Valiant/Scamp/ Duster (thru 1976) 09002 PLYM Satellite/Belvedere 09003 PLYM Fury (Fury Gran thru 1978) 09004 PLYM Gran Fury (1980-on)	- 09471 PLYM Arrow pickup (foreign) 09498 PLYM Other 09499 PLYM Unknown Vehicles 09998 PLYM Other 09999 PLYM Unknown (PLYMOUTH)
09005 PLYM Barracuda 09006 PLYM Volare	10 Eagle* (EGIL)
09007 PLYM Caravelle	*Note: Eagle model listed under American Motors.
09008 PLYM Horizon/Turismo 09011 PLYM Reliant(K) 09013 PLYM Scamp (car-based pickup) 09017 PLYM Sundance 09019 PLYM Acclaim 09020 PLYM Neon (since 2002, see 07 Dodge) 09031 PLYM Cricket 09032 PLYM Arrow 09033 PLYM Sapporo 09034 PLYM Champ/Colt import (includes	Automobiles 10034 EGIL Summit (excludes wagon) 10037 EGIL Talon 10040 EGIL Premier 10041 EGIL Vision 10044 EGIL Medallion 10045 EGIL Summit Wagon 10398 EGIL Other 10399 EGIL Unknown
2WD Vista)	12 Ford (FORD)
09035 PLYM Conquest 09037 PLYM Laser 09038 PLYM Breeze 09039 PLYM Prowler (2002-on, see 06 Chrysler) 09398 PLYM Other 09399 PLYM Unknown	Automobiles 12001 FORD Falcon 12002 FORD Fairlane 12003 FORD Mustang/Mustang II 12004 FORD Thunderbird (all sizes) 12005 FORD LTD II

1991 and later

12 Ford (Cont.) (FOF	RD)	12 Ford (Cont.)	(FORD)
Automobiles (Cont.)		SUV/Light Trucks (Cont.)	
12006 FORD LTD/Custom/Galaxy (all		12442 FORD Windstar	
sizes)		12443 FORD Freestar	
12007 FORD Ranchero		12461 FORD E-Series Van/Eco	noline
12008 FORD Maverick		12470 FORD Van derivative	
12009 FORD Pinto		12471 FORD Ranger	
12010 FORD Torino/Gran Torino/Elite		12472 FORD Courier	
12011 FORD Granada		12473 FORD Explorer Sport Tra	ac
12012 FORD Fairmont		12481 FORD F-Series Pickup	
12013 FORD Escort/EXP/ZX2		12498 FORD Other	
12015 FORD Tempo		12499 FORD Unknown	
12016 FORD Crown Victoria		Made all and	
12017 FORD Taurus		Motorhome	
12018 FORD Probe		12850 FORD Motorhome	
12021 FORD Five Hundred		Madiana/Harana Tarraha	
12022 FORD Freestyle		Medium/Heavy Trucks	da auli.
12023 FORD Fusion		12880 FORD Pickup (pickup-sty	/ie only –
12031 FORD English Ford		over 10,000 lbs)	
12032 FORD Fiesta		12881 FORD CBE	
12033 FORD Festiva		12882 FORD COE low-entry	
12034 FORD Laser		12883 FORD COE high-entry	
12035 FORD Contour		12884 FORD Unknown engine	
12036 FORD Aspire		12890 FORD COE entry positio	n unknown
12037 FORD Focus		12898 FORD Other	
12038 FORD GT		12899 FORD Unknown	
12398 FORD Other		December	
12399 FORD Unknown		Buses	
OLIVIII intel Tourston		12981 FORD Conventional (eng	gine out
SUV/Light Trucks		front)	
12401 FORD Bronco (thru 1977)/ Bron		12988 FORD Other	
II/Explorer/ Explorer Spor	τ	Waltalaa	
12402 FORD Escape		Vehicles	
12421 FORD Bronco fullsize (1978-on))	12998 FORD Other	
12422 FORD Expediton		12999 FORD Unknown (FORD)	
12423 FORD Excursion			
12441 FORD Aerostar			

1991 and later

13 Lincoln (LINC)

14 Mercury (Merkur: See "56") (Cont.) (MERC)

Automobiles

13001 LINC Continental (thru 1981)/ Town Car

13002 LINC Mark

13005 LINC Continental (1982-on)

13011 LINC Versailles

13012 LINC LS

13013 LINC Zephyr

13398 LINC Other

SUV/Light Trucks

13401 LINC Aviator

13421 LINC Navigator

13481 LINC Blackwood

13482 LINC Mark LT

13499 LINC Unknown

Vehicles

13999 LINC Unknown (LINCOLN)

14 Mercury (Merkur: See "56") (MERC)

Automobiles

14002 MERC Cyclone

14003 MERC Capri-domestic (1967 see

14008)

14004 MERC Cougar/XR7 (1967-1997)

14006 MERC Marquis/ Monterey (car

version; for van version 2004 on see code

14444) /Grand Marquis

14008 MERC Comet

14009 MERC Bobcat

14010 MERC Montego(prior to 1976; for

2005 on see code 14020)

14011 MERC Monarch

14012 MERC Zephyr

Automobiles (Cont.)

14013 MERC Lynx/LN7 14015 MERC Topaz

14017 MERC Sable

14020 MERC Montego (2005 on)

14021 MERC Milan

14031 MERC Capri-foreign

14033 MERC Pantera-foreign

14036 MERC Tracer

14037 MERC Mystique

14038 MERC Cougar (1999-2002)

14039 MERC Marauder

14398 MERC Other

14399 MERC Unknown

SUV/Light Trucks (Cont.)

14401 MERC Mountaineer

14402 MERC Mariner

14443 MERC Villager

14444 MERC Monterey (van version; for

car version prior to 2004 see code 14006.)

14498 MERC Other

14499 MERC Unknown

Vehicles

14999 MERC Unknown (MERCURY)

18 Buick (BUIC)

Automobile (Cont.)

18001 BUIC Special/Skylark

18002 BUIC LeSabre/Centurion/Wildcat

18003 BUIC Electra/Electra 225/ Park

Avenue (1991-on)

1991 and later

18 Buick (BUIC)

Automobile

18004 BUIC Roadmaster 18005 BUIC Riviera

18007 BUIC Century

18008 BUIC Apollo/Skylark

18010 BUIC Regal (RWD only)

10010 BUIC Clark and

18012 BUIC Skyhawk

18015 BUIC Skylark(1976-1985)

18018 BUIC Somerset/Skylark

18020 BUIC Regal (FWD)

18021 BUIC Reatta

18022 BUIC LaCrosse

18023 BUIC Lucerne

18031 BUIC Opel Kadett

18032 BUIC Opel Manta

18033 BUIC Opel GT

18034 BUIC Opel Isuzu

18398 BUIC Other

18399 BUIC Unknown

SUV/Light Trucks

18401 BUIC Rendezvous

18402 BUIC Rainier

18441 BUIC Terraza

18499 BUIC Unknown

Vehicles

18999 BUIC Unknown (BUICK)

19 Cadillac (CADI)

Automobiles

19003 CADI Deville/Fleetwood (except

Limousine)

19004 CADI Limousine

19005 CADI Eldorado

19 Cadillac (Cont.) (CADI)

Automobiles (Cont.)

19006 CADI Commercial Series

19009 CADI Allante

19014 CADI Seville

19016 CADI Cimarron

19017 CADI Catera

19018 CADI CTS

19019 CADI XLR

19020 CADI SRX

19021 CADI STS

19022 CADI DTS

19398 CADI Other 19399 CADI Unknown

SUV/Light Trucks

19421 CADI Escalade/ESV (from 2004-on;

see 19431 for 2003)

19431 CADI Escalade ESV

19480 CADI Escalade EXT

19499 CADI Unknown

Vehicles

19999 CADI Unknown (CADILLAC)

20 Chevrolet (CHEV)

Automobiles

20001 CHEV Chevelle/Malibu (thru 1983)

20002 CHEV Impala/Caprice

20004 CHEV Corvette

20006 CHEV Corvair

20007 CHEV El Camino

20008 CHEV Nova (thru 1979)

20009 CHEV Camaro

20010 CHEV Monte Carlo (thru 1988)

20011 CHEV Vega

1991 and later

20 Chevrolet (Cont.)	(CHEV)	20 Chevrolet (Cont.)	(CHEV)			
Automobiles (Cont.) 20012 CHEV Monza		SUV/Light Trucks (Cont.)				
20012 CHEV Monza 20013 CHEV Chevette		20441 CHEV Astro Van				
20015 CHEV Citation		20442 CHEV Lumina APV				
20016 CHEV Cavalier		20443 CHEV Venture				
20017 CHEV Celebrity		20444 CHEV Uplander				
20019 CHEV Beretta/Corsica 20020 CHEV Lumina 20022 CHEV Cobalt 20023 CHEV HHR 20031 CHEV Spectrum 20032 CHEV Nova/Geo Prizm/Prism		20461 CHEV G-Series Van				
		20466 CHEV P-Series Van				
		20470 CHEV Van derivativ	ve			
		20471 CHEV S-10/T-10 pickup				
		20472 CHEV LUV				
		29473 CHEV Colorado (since 2004)				
20033 CHEV Sprint/Geo Sprint		20481 CHEV C,K,R,V-Series				
20034 CHEV Geo Metro/Metro		pickup/Silverado				
20035 CHEV Geo Storm		20482 CHEV Avalanche				
20036 CHEV Monte Carlo (1995-on) 20037 CHEV Malibu/Malibu Maxx		20498 CHEV Other				
20037 CHEV Malibu/Malik 20038 CHEV SSR	ou iviaxx	20499 CHEV Unknown				
20039 CHEV Aveo		Motorhome				
20398 CHEV Other		20850 CHEV Motorhome				
20399 CHEV Unknown		20000 CHEV MOIOMO				
		Medium/Heavy Trucks				
SUV/Light Trucks 20401 CHEV S-10 Blazer/TrailBlazer (2002 only; for 2003-on, see 20403)		20881 CHEV CBE				
		20882 CHEV COE low-en	try			
		20883 CHEV COE high-ei	•			
20402 CHEV Geo Tracker	r/Tracker	20884 CHEV Unknown en	igine location			
20403 CHEV TrailBlazer (2003-on; for	20890 CHEV COE entry p	osition unknown			
2002, see 20401)		20898 CHEV Other				
20404 CHEV Equinox		20899 CHEV Unknown				
20421 CHEV Fullsize Blaz		_				
20422 CHEV Suburban (fi	rom 2004-on; see					
20431 for 1950-2003)	4050 0000	20981 CHEV Conventiona	al (engine out			
20431 CHEV Suburban (fi	rom 1950-2003;	front)				
see 20422 for 2004-on)		20988 CHEV Other				

1991 and later

20 Chevrolet (Cont.) (CHEV) 22 Pontiac (Cont.) (PONT)

Vehicles Automobiles

20998 CHEV Other 22002 PONT Bonneville/Catalina/

20999 CHEV Unknown (CHEVROLET) Parisienne

22005 PONT Fiero

21 Oldsmobile (OLDS) 22008 PONT Ventura/GTO 22009 PONT Firebird/Trans AM

Automobiles 22010 PONT Grand Prix (RWD) 21001 OLDS Cutlass (RWD-only) 22011 PONT Astre

21002 OLDS Delta 88/LSS 22012 PONT Sunbird (thru 1980; 1985-on,

21003 OLDS Ninety-Eight/Regency see 22016)

21005 OLDS Toronado 22013 PONT T-1000/1000

21006 OLDS Commercial Series 22015 PONT Phoenix 21012 OLDS Starfire 22016 PONT Sunbird (1985-1994)/ J-

21015 OLDS Omega 2000/Sunfire (1995-on) 21016 OLDS Firenza 22017 PONT 6000

21017 OLDS Ciera 22018 PONT Grand AM

21018 OLDS Calais 22020 PONT Grand Prix (FWD)

21020 OLDS Cutlass (FWD) 22022 PONT G6 21021 OLDS Achieva/Alero 22023 PONT Solstice

21022 OLDS Aurora 22031 PONT LeMans (1988-on)

21023 OLDS Intrigue 22032 PONT Vibe 21398 OLDS Other 21399 OLDS Unknown 22399 PONT Unknown

SUV/Light Trucks
21401 OLDS Bravada
21441 OLDS Silhouette
22401 PONT Aztek
22403 PONR Torrent

21499 OLDS Unknown 22441 PONT Trans Sport/Montana/SV6

22499 PONT Unknown

Vehicles

21999 OLDS Unknown (**OLDSMOBILE**) Vehicles

22999 PONT Unknown (**PONTIAC**)

22 Pontiac (PONT)

23 GMC (GMC)

Automobiles Automobiles

22001 PONT LeMans/Tempest (thru 1970) 23007 GMC Caballero

23431 GMC Suburban/Yukon XL (2000-

1991 and later

23 GMC ((Cont.)	(GMC)	23 GMC ((Cont.)) ((GMC))

SUV/Light Trucks
23401 GMC Jimmy/Typhoon/Envoy
23421 GMC Fullsize Jimmy/Yukon
23422 GMC Suburban/Yukon XL (2004-on;
Vehicles
23998 GMC Other
23999 GMC Unknown (GMC)

see 20431 for 1950-2003) **24 Saturn (STRN)**

on) (1950-2003 only; see 23422 for 2004on) 24001 STRN SL 23441 GMC Safari (Minivan) 24002 STRN SC 23461 GMC G-Series van/Savana 24003 STRN SW

23466 GMC P-Series van 24004 STRN EV1/EGV1 23470 GMC Van derivative 24005 STRN LS

23471 GMC S15/T15/Somona 24006 STRN LW 23472 GMC Canyon 24007 STRN Ion

23481 GMC C,K,R,V-Series pickup/Sierra 24008 STRN Sky 23498 GMC Other 24009 STRN Aura

23499 GMC Unknown 24398 STRN Other 24399 STRN Unknown

Motorhome

23850 GMC Motor Home SUV/Light Trucks 24401 STRN Vue

Medium/Heavy Trucks 24441 STRN Relay 23881 GMC CBE 24499 STRN Unknown

23882 GMC COE low-entry
23883 GMC COE high-entry

Vehicles

23884 GMC Unknown engine location 24999 STRN Unknown (**SATURN**) 23890 GMC COE entry position unknown

23898 GMC Other **25 Grumman/Grumman-Olson (GRUM)** 23899 GMC Unknown

SUV/Light Trucks
Buses 25401 GRUM LLV
23981 GMC Conventional (engine out 25441 GRUM Step-in van

front) 25498 GRUM Other 25499 GRUM Unknown

1991 and later

25 Grumman/Grumman-Olson (Cont.) (GRUM)

Medium/Heavy Trucks 25881 GRUM CBE

25882 GRUM COE low-entry 25883 GRUM COE high-entry

Medium/Heavy Trucks (Cont.)

25884 GRUM engine location unknown 25890 GRUM entry position unknown

25898 GRUM Other 25899 GRUM Unknown

Buses

25983 GRUM Flat front, rear engine 25988 GRUM Other

Vehicles

25999 GRUM Unknown

(GRUMMAN/GRUMMAN-OLSON)

29 Other Domestic Manufacturers (-----)

Automobiles

29001 ----- Studebaker/Avanti

29002 ----- Checker 29003 ----- Panoz 29004 ---- Saleen 29398 ---- Other

29399 ----- Unknown Make

30 Volkswagen (VOLK)

Automobiles

30031 VOLK Karmann Ghia

30 Volkswagen (VOLK)

Automobiles

30032 VOLK Beetle 1300/1500 30033 VOLK Super Beetle 30034 VOLK 411/412

30035 VOLK Squareback/Fastback

30036 VOLK Rabbit 30037 VOLK Dasher 30038 VOLK Scirocco 30040 VOLK Jetta 30041 VOLK Quantum

30042 VOLK Golf/Cabriolet/Cabrio/GTI

30043 VOLK Rabbit pickup

30044 VOLK Fox 30045 VOLK Corrado 30046 VOLK Passat 30047 VOLK New Beetle 30048 VOLK Phaeton 30051 VOLK Eos 30398 VOLK Other 30399 VOLK Unknown

SUV/Light Trucks

30401 VOLK The Thing (181)

30421 VOLK Touared

30441 VOLK Vanagon/Camper

30442 VOLK Eurovan 30498 VOLK Other 30499 VOLK Unknown

Vehicles

30998 VOLK Other

30999 VOLK Unknown (VOLKSWAGEN)

1991 and later

31399 ALFA Unknown

31 Alfa Romeo (ALFA) 33 Austin/Austin Healey (Cont.)(AUST)

AutomobilesAutomobiles (Cont.)31031 ALFA Spider (Spyder)33035 AUST Mini/Mini Cooper/Mini Moke31032 ALFA Sports Sedan33398-AUST Other31033 ALFA Sprint/Special33399 AUST Unknown31034 ALFA GTV-6

Automobiles

31035 ALFA 164 (Alpha 164) **34 BMW (BMW)** 31398 ALFA Other

34031 BMW 1600/1800/2000/2002

32 Audi (AUDI) 34032 BMW Coupe (before 1975) 34033 BMW Bavarian Sedan

Automobiles 34034 BMW 3-Series 32031 AUDI Super 90 34035 BMW 5-Series 32032 AUDI 100 34036 BMW 6-Series 32033 AUDI Fox 34037 BMW 7-Series 32034 AUDI 4000 34038 BMW 8-Series 32035 AUDI 5000 34038 BMW 8-Series

32035 AUDI 5000 34039 BMW Z3 32036 AUDI 80/90 34040 BMW Z8 32037 AUDI 200 34042 BMW Z4 32038 AUDI V-8 Quattro 34398 BMW Other

32039 AUDI Coupe Quattro 34399 BMW Unknown 32040 AUDI S4/S6

32041 AUDI Cabriolet (1994-1998) SUV/Light Trucks 32042 AUDI A6 34401 BMW X5 32043 AUDI A4 34402 BMW X3

32044 AUDI A8 34499 BMW Unknown 32045 AUDI TT

Motorcycles 33 Austin/Austin Healey (AUST) 34703 BMW 125-349cc

34705 BMW 450-749cc Automobiles 34706 BMW 750cc or greater

33031 AUST Marina 34709 BMW Unknown

33032 AUST America

33033 AUST Healey Sprite Vehicles

33034 AUST Healey 100/3000 34999 BMW Unknown (**BMW**)

1991 and later

35 Nissan/Datsun (NISS-DATS)

35031 NISS F-10

Automobiles

35032 NISS 200SX/240SX

35033 NISS 210/1200/ B210

35034 NISS Z-car. ZX

35035 NISS 310

35036 NISS 510

35037 NISS 610

35038 NISS 710

35039 NISS 810/Maxima

35040 NISS Roadster

35041 NISS 311/411

35042-NISS Stanza

35043 NISS Sentra

35044-NISS Pulsar

35045 NISS Micra

35046 NISS NX 1600/2000

35047 NISS Altima

35048 NISS 350-Z

35049 NISS Murano

35050 NISS Versa

35398 NISS Other

35399 NISS Unknown

SUV/Light Trucks

35401 NISS Pathfinder

35402 NISS Xterra

35421 NISS Pathfinder Amada

35441 NISS Van

35442 NISS Axxess

35443 NISS Quest

35444 NISS Altra EV

35471 NISS Datsun/Nissan pickup

(1955-1997)

35472 NISS Frontier (1998-on)

35473 NISS Titan

35498 NISS Other

35 Nissan/Datsun (Cont.) (NISS-DATS)

SUV/Light Trucks (Cont.)

35499 NISS Unknown

Medium/Heavy Trucks

35883 NISS COE high-entry

35898 NISS Other

Medium/Heavy Trucks

35899 NISS Unknown

Vehicles

35999 NISS Unknown (NISSAN/DATSUN)

36 Fiat (FIAT)

Automobiles

36031 FIAT 124 (coupe/sedan)

36032 FIAT 124 Spider/Racer

36033 FIAT Brava/131

36034 FIAT 850 (coupe/Spider)

36035 FIAT 128

36036 FIAT X-1/9

36037 FIAT Strada

36398 FIAT Other

36399 FIAT Unknown

Medium/Heavy Trucks

36882 FIAT COE low-entry

36883 FIAT COE high-entry

36890 FIAT COE entry position unknown

36898 FIAT Other

36899 FIAT Unknown

Vehicles

36998 FIAT Other

36999 FIAT Unknown (FIAT)

1991 and later

37 Honda (Acura: See "54") (HOND) 37 Honda (Acura: See "54") (Cont.) (HOND)

Automobiles

37031 HOND Civic/CRX, del Sol 37032 HOND Accord

37033 HOND Prelude

Automobiles (Cont.)

37034 HOND 600

37035 HOND S2000

37036 HOND EV Plus

37037 HOND Insight

37038 HOND FCX

37039 HOND Fit

37398 HOND Other

37399 HOND Unknown

SUV/Light Trucks

37401 HOND Passport

37402 HOND CR-V

37403 HOND Element

37421 HOND Pilot

37441 HOND Odyssey

37471 HOND Ridgeline

37499 HOND Unknown

Motorcycles

37701 HOND 0-50cc

37702 HOND 51-124cc

37703 HOND 125-349cc

37704 HOND 350-449cc

37705 HOND 450-749cc

37706 HOND 750cc or greater

37709 HOND Unknown

All-Terrain Vehicles

37732 HOND 51-124cc

37733 HOND 125-349cc

Vehicles

37998 HOND Other

All-Terrain Vehicles (Cont.)

37739 HOND Unknown

37734 HOND 350cc or greater

37999 HOND Unknown (HONDA)

38 Isuzu (ISU)

Automobiles

38031 ISU I-Mark

38032 ISU Impulse

38033 ISU Stylus

38398 ISU Other

38399 ISU Unknown

SUV/Light Trucks

38401 ISU Trooper/Trooper II

38402 ISU Rodeo/Rodeo Sport

38403 ISU Amigo

38404 ISU VehiCROSS

38405 ISU Axiom

38421 ISU Ascender

38441 ISU Oasis

38471 ISU P'up (pickup)

38472 ISU Hombre

38473 ISU i-280

38474 ISU i-350

38498 ISU Other

38499 ISU Unknown

1991 and later

38 Isuzu (Cont.) (ISU) 40 Lancia* (LNCI) *Note: Lancia did not import in 1980. 1982 **Medium/Heavy Trucks** last year imported. 38881 ISU CBE Automobiles

38882 ISU COE low-entry 38883 ISU COE high-entry 40031 LNCI Beta Sedan - HPE 38884 ISU Unknown engine location 40032 LNCI Zagato 38890 ISU COE entry position unknown 40033 LNCI Scorpion 38898 ISU Other 40398 LNCI Other

Buses

41 Mazda (MAZD) 38981 ISU Conventional (engine out front) 38982 ISU Front engine, flat front Automobiles

38983 ISU Rear engine, flat front 38988 ISU Other

38899 ISU Unknown

Vehicles

38999 ISU Unknown (ISUZU)

39 Jaguar (JAGU)

Automobiles

39031 JAGU XJ-S, XK8, Coupe 39032 JAGU XJ/XJ6/12/XJR/XJ8/XJ8L Sedan/ Coupe

39033 JAGU XK-E 39034 JAGU S-Type 39035 JAGU XKR 39036 JAGU X-Type 39398 JAGU Other 39399 JAGU Unknown 41031 MAZD RX2 41032 MAZD RX3 41033 MAZD RX4 41034 MAZD RX7 41035 MAZD 323/GLC//Protégé/ Protégé5

41036 MAZD Cosmo 41037 MAZD 626 41038 MAZD 808 41039 MAZD Mizer 41040 MAZD R-100 41041 MAZD 616/618 41042 MAZD 1800 41043 MAZD 929

40399 LNCI Unknown

41044 MAZD MX-6 41045 MAZD Miata//MX-5 41046 MAZD MX-3 41047 MAZD Millenia 41048 MAZD MP3 41049 MAZD RX-8 41050 MAZD Mazda6 41051 MAZD Mazda3 41052 MAZD Mazda5 41053 MAZD CX-7

1991 and later

41 Mazda (Cont.) (MAZD) 42 Mercedes-Benz (Cont.)

(MERZ)

Automobiles (Cont.
41398 MAZD Other
41399 MAZD Unknown

SUV/Light Trucks 41401 MAZD Navajo 41402 MAZD Tribute 41441 MAZD MPV

41471 MAZD Pickup/B-Series Pickup

41498 MAZD Other 41499 MAZD Unknown

Vehicles

41999 MAZD Unknown (MAZDA)

42 Mercedes-Benz (MERZ)

Automobiles

42031 MERZ 200/220/230/240/250/260/

280/300/320/420

42032 MERZ 230/280 SL

42033 MERZ 300/350/380/450/500/560 SL

42034 MERZ 350/380/420/450/560 SLC

42035 MERZ 280/300 SEL

42036 MERZ 300/380/420/450/500/560/

SEL & 500/560, 600 SEC & 300/350 SDL

42037 MERZ 300/380/450 SE

42038 MERZ 600, 6.9 Sedan

42039 MERZ 190

42040 MERZ 300

42041 MERZ 400/500E

42042 MERZ C Class (1994-on)

42043 MERZ S Class (1995-on)

42044 MERZ SL Class (1995-on)

42045 MERZ SLK

Automobiles (Cont.)

42046 MERZ CL Class

42047 MERZ CLK

42048 MERZ E Class (1997-on)

42049 MERZ SLR

42050 MERZ R Class

42051 MERZ CLS Class

42398 MERZ Other

42399 MERZ Unknown

SUV/Light Trucks

42401 MERZ M/ML Class

42402 MERZ G Class

42421 GL Class

42461 MERZ Sprinter

42470 MERZ Van derivative

42498 MERZ Other

42499 MERZ Unknown

Medium/Heavy Trucks

42881 MERZ CBE

42882 MERZ COE low-entry

42883 MERZ COE high-entry

42884 MERZ Unknown engine location

42890 MERZ COE entry position unknown

42898 MERZ Other

42899 MERZ Unknown

Buses

42981 MERZ Conventional (engine out

front)

42988 MERZ Other

42989 MERZ Unknown

Vehicles

42998 MERZ Other

42999 MERZ Unknown (MERCEDES-

BENZ)

1991 and later

43 MG	(MG)	45 Porsche (Cont.)	(PORS)
-------	------	--------------------	--------

Automobiles (Cont.)
45034 PORS 924
45035 PORS 928
45036 PORS 930
45037 PORS 944
45038 PORS 959
45039 PORS 968
45040 PORS 986/Boxter
45041 PORS Cayman
45398 PORS Other
45399 PORS Unknown

44 Peugeot (PEUG)

Automobiles

44031 PEUG 304 44032 PEUG 403 44033 PEUG 404 44034 PEUG 504/505 44035 PEUG 604 44036 PEUG 405 44398 PEUG Other 44399 PEUG Unknown

Motorcycles

44701 PEUG 0-50cc 44702 PEUG 51-124cc 44709 PEUG Unknown

Vehicles

44999 PEUG Unknown (**PEUGEOT**)

45 Porsche (PORS)

Automobiles

45031 PORS 911/996 45032 PORS 912 45033 PORS 914

(Continued on Next Page)

SVU/Light Trucks 45421 PORS Cayenne

Vehicles

45999 PORS Unknown (PORSCHE)

46 Renault (RENA)

Automobiles

46031 RENA LeCar

46032 RENA Dauphine/10/R-8/Caravelle

46033 RENA 12 46034 RENA 15 46035 RENA 16 46036 RENA 17

46037 RENA 18i/Sportwagon

46039 RENA Alliance/Encore GTA,

Converible

46041 RENA Alpine 46044 RENA Medallion* 46045 RENA Premier* 46398 RENA Other 46399 RENA Unknown

*Note: Medallion and Premier listed under

Eagle after 1987.

1991 and later

47 Saab	(SAA)	48 Subaru (Cont.)	(SUBA)
---------	-------	-------------------	--------

Automobiles	Automobiles (Cont.)
47031 SAA 99/99E/900	48399 SUBA Unknown
47032 SAA Sonnet	
47033 SAA 95/96	SUV/Light Trucks
47034 SAA 9000	48401 SUBA Forester
47035 SAA 9-3	48402 SUBA B9 Tribeca
47036 SAA 9-5	48499 SUBA Unknown
47037 SAA 9-2x	
47398 SAA Other	Vehicles
47399 SAA Unknown	48999 SUBA Unknown (SUBARU)
	49 Toyota (TOYT)
SVU/Light Trucks	
47401 SAA 9-7x	Automobiles
	49031 TOYT Corona
Vehicles	49032 TOYT Corolla
47999 SAA Unknown (SAAB)	49033 TOYT Celica
	49034 TOYT Supra
48 Subaru (SUBA)	49035 TOYT Cressida
	49036 TOYT Crown
Automobiles	49037 TOYT Carina
48031 SUBA Loyale (1990-on)/DL/FE/G/	49038 TOYT Tercel
GF/GL/GLF/STD	49039 TOYT Starlet
48032 SUBA Star	49040 TOYT Camry
48033 SUBA 360	49041 TOYT MR-2/MR Spyder
48034 SUBA Legacy/Outback (prior to	49042 TOYT Paseo
2003 only; see 48045 for 2003-on)	49043 TOYT Avalon
48035 SUBA XT/XT6	49044 TOYT Solara
48036 SUBA Justy	49045 TOYT ECHO
48037 SUBA SVX	49046 TOYT Pirus
48038 SUBA Impreza	49047 TOYT Matrix
48039 SUBA RX	49048 TOYT Scion xA
48043 SUBA Brat	49049 TOYT Scion xb
48044 SUBA Baja	49050 TOYT Scion tC
48045 SUBA Outback (2003-on, see	49051 TOYT Yaris
48034 for prior to 2003)	49398 TOYT Other
48398 SUBA Other	49399 TOYT Unknown

1991 and later

49 Toyota (Cont.) (TOYT)	50 Triumph (Cont.) (TRIU)
SUV/Light Trucks	Motorcycles (Cont.)
49401 TOYT 4-Runner	50704 TRIU 350-449 cc
49402 TOYT RAV4	50705 TRIU 450-749 cc
49403 TOYT Highlander	50706 TRIU 750 cc or greater
49404 TOYT FJ Cruiser	50709 TRIU Unknown
49421 TOYT Land Cruiser	50799 TRIU Unknown (Motored cycle)
49422 TOYT Sequoia	
49441 TOYT Minivan (1984-1990)/Previa	Vehicles
(1991-on)	50999 TRIU Unknown (TRIUMPH)
49442 TOYT Sienna	
49471 TOYT Pickup	51 Volvo (VOLV)
49472 TOYT Tacoma	
49481 TOYT T-100	Automobiles
49482 TOYT Tundra	51031 VOLV 122
49498 TOYT Other	51032 VOLV 140/142/144/145
49499 TOYT Unknown	51033 VOLV 164
	51034 VOLV 240 series/DL/GL/GLT
Vehicles	51035 VOLV 260 series/GLE
49999 TOYT Unknown (TOYOTA)	51036 VOLV 1800
	51037 VOLV PV544
50 Triumph (TRIU)	51038 VOLV 760/780
	51039 VOLV 740
Automobiles	51040 VOLO 940
50031 TRIU Spitfire	51041 VOLO 960
50032 TRIU GT-6	51042 VOLO 850
50033 TRIU TR4	51043 VOLO 70 Series
50034 TRIU TR6	51044 VOLO 90 Series
50035 TRIU TR7/TR8	51045 VOLO 80 Series
50036 TRIU Herald	51046 VOLO 40 Series
50037 TRIU Stag	51047 VOLO 60 Series
50398 TRIU Other	51048 VOLO V50
50399 TRIU Unknown	51398 VOLV Other
	51399 VOLV Unknown
Motorcycles	0.0.4.
50701 TRIU 0-50 cc	SUV/Light Trucks
50702 TRIU 51-124 cc	51401 VOLV XC90
50703 TRIU 125-349 cc	

1991 and later

Automobiles

52034 MITS Galant

52036 MITS Precis

51 Volvo Cont.)	(VOLV)	52 Mitsubishi (Co	nt.)	(MITS)	
-----------------	--------	-------------------	------	--------	--

Medium/Heav	y Trucks	SUV/Light Trucks

51881 VOLV CBE 52401 MITS Montero/Montero Sport 51882 VOLV COE low-entry 52402 MITS Endeavor

51883 VOLV COE high-entry 52441 MITS Minivan 51884 VOLV Unknown engine location 52471 MITS Pickup 51890 VOLV entry position unknown 52472 MITS Raider

51890 VOLV entry position unknown 52472 MITS Raider 51898 VOLV Other 51899 VOLV Unknown 52499 MITS Unknown

Buses Medium/Heavy Trucks

51981 VOLV Conventional (engine out 52882 MITS COE low-entry

front) 52898 MITS Other 51988 VOLV Other 52899 MITS Unknown

Vehicles Buses

51999 VOLV Unknown (**VOLVO**) 52981 MITS Conventional (engine out

front)

52 Mitsubishi (MITS) 52982 MITS Front engine, flat Front 52983 MITS Rear engine, flat Front

52031 MITS Starion
52032 MITS Tredia

Vehicles

52033 MITS Cordia 52999 MITS Unknown (**MITSUBISHI**)

52988 MITS Other

52035 MITS Mirage 53 Suzuki (SUZI)

52037 MITS Eclipse Automobiles

 52038 MITS Sigma
 53031 SUZI Swift/SA310

 52039 MITS 3000 GT
 53032 SUZI Esteem

 52040 MITS Diamonte
 53033 SUZI Aerio

 52045 MITS Expo Wagon
 53034 SUZI Forenza

52046 MITS Lancer/Lancer Sportback 53035 SUZI Verona 52047 MITS Outlander 53036 SUZI Reno 52398 MITS Other 53399 SUZI Other 53399 SUZI Unknown

1991 and later

53 Suzuki (Cont.) (SUZI) **SUV/Light Trucks**

53401 SUZI Samurai

53402 SUZI Sidekick/Vitara/Vitara V6

53403 SUZI X-90

53404 SUZI Grand Vitara (2003-on; see

53402 for prior to 2003)

53405 SUZI XL7 (2003-on; see 53402 for

2002)

53498 SUZI Other

53499 SUZI Unknown

Motorcycles

53701 SUZI 0-50cc

53702 SUZI 51-124cc

53703 SUZI 125-349cc

53704 SUZI 350-499cc

53705 SUZI 450-749cc

53706 SUZI 750cc or greater

53709 SUZI Unknown

All-Terrain Vehicles

53731 SUZI 0-50cc

53732 SUZI 51-124cc

53733 SUZI 125-349cc

53734 SUZI 350cc or greater

53739 SUZI Unknown cc

Vehicles

53999 SUZI Unknown (SUZUKI)

54 Acura (ACUR)

Automobiles

54031 ACUR Integra

54032 ACUR Legend

54033 ACUR NSX

54034 ACUR Vigor

54 Acura (Cont.) (ACUR)

Automobiles (Cont.)

54035 ACUR TL

54036 ACUR RL

54037 ACUR CL

54038 ACUR RSX

54039 ACUR TSX

54398 ACUR Other

54399 ACUR Unknown

SUV/Light Trucks

54401 ACUR SLX

54421 ACUR MDX

54499 ACUR Unknown

Vehicles

54999 ACUR Unknown (ACURA)

55 Hyundai (HYUN)

Automobiles

55031 HYUN Pony

55032 HYUN Excel

55033 HYUN Sonata

55034 HYUN Scoupe

55035 HYUN Elantra

55036 HYUN Accent

55037 HYUN Tiburon

55038 HYUN XG300 (2001)/XG350 (2002-

on)

55039 HYUN Azera

55398 HYUN Other

55399 HYUN Unknown

SUV/Light Trucks

55401 HYUN Santa Fe

55402 HYUN Tucson

1991 and later

55 Hyundai (Cont.) (HYUN) 58 Infiniti (INFI)

SUV/Light Trucks (Cont.)SUV/Light Trucks55441 HYUN Entourage58401 INFI QX455499 HYUN Unknown58421 INFI QX5658499 INFI Unknown

Vehicles

55999 HYUN Unknown (**HYUNDAI**) **Vehicles** 58999 INFI Unknown (**INFINITI**)

56 Merkur (MERK)

59 Lexus (LEXS)
Automobiles

56031 MERK XR4Ti Automobiles

56032 MERK Scorpio 59031 LEXS ES-250/ES-300/330 56398 MERK Other 59032 LEXS LS-400/430

56399 MERK Unknown 59033 LEXS SC-400/300 59034 LEXS GS-300/400/430

57 Yugo (YUGO) 59035 LEXS IS-250/300/350

59036 LEXS SC-430 Automobiles 59398 LEXS Other 57031 YUGO GV/GVL/GVX 59399 LEXS Unknown

58 Infiniti (INFI) SUV/Light Trucks
59401 LEXS RX300
Automobiles 59402 LEXS GX470

 Automobiles
 59402 LEXS GX470

 58031 INFI M30
 59403 LEXS RX330/400h

 58032 INFI Q45
 59421 LEXS LX450/LX470

58033 INFI G20 59499 LEXS Unknown 58034 INFI J30

58035 INFI I30 Vehicles 58036 INFI I35 59999 LEXS Unknown (**LEXUS**)

58037 INFI G35

58038 INFI M35/M45 **60 Daihatsu (DAIH)** 58039 INFI FX35/FX45

58398 INFI Other Automobiles

58399 INFI Unknown 60031 DAIH Charade

63999 KIA Unknown (KIA)

69031 ----- Aston Martin

Automobiles

Vehicle Make/Vehicle Model (Continued)

1991 and later

61399 STLG Unknown

60 Daihatsu (Cont.) (DAIH) 63 KIA (Cont.) (KIA)

SUV/Light Trucks
60401 DAIH Rocky
63401 KIA Sportage
63402 KIA Sorrento
Vehicles
60999 DAIH Unknown (DAIHATSU)
63499 KIA Unknown

61 Sterling (STLG) Vehicles

Automobiles
61031 STLG 827
64 Daewoo (DAEW)

61398 STLG Other

64031 DAEW Lanos 62 Land Rover (LNDR) 64032 DAEW Nubira

62422 LNDR Freelander (2002-2003 only:

SUV/Light Trucks 64398 DAEW Leganza 64398 DAEW Other 62401 LNDR Discovery 64399 DAEW Unknown 62402 LNDR Defender

62403 LNDR Freelander (2004-on; see 69 Other Import (-----)

62422 for 2002-2003) 62421 LNDR Range Rover Automobiles

 see 62403 for 2004)
 69032 ------ Bricklin

 62423 LNDR LR3
 69033 ----- Citroen

 62498 LNDR Other
 69034 ----- DeLorean

 62499 LNDR Unknown
 69035 ----- Ferrari

69036 ----- Hillman 63 KIA (KIA) 69037 ----- Jensen

Automobiles 69038 ------ Lamborghini 69039 ------ Lotus

63031 KIA Sephia 69040 ------ Maserati 63032 KIA Rio/Rio5 69041 ----- Morris

63033 KIA Spectra/Spectra5 69042 ------ Rolls-Royce/Bentley

 63034 KIA Optima
 69044 ------ Simca

 63035 KIA Amanti
 69045 ----- Sunbeam

 63399 KIA Unknown
 69046 ----- TVR

1991 and later

69 Other Import (Cont.) (-----)

Automobiles (Cont.)
69048 ------ Desta
69049 ------ Reliant
69052 ----- Bertone
69053 ----- Lada
69054 ----- Mini Cooper
69055 ---- Morgan (2003-on; Prior to
2003 see 69398)
69056 ----- Maybach
69057 ----- Spyker
69398 ----- Other Imported Auto
69399 ------ Unknown Make

70 BSA (BSA)

Motorcycles

70701 BSA 0-50cc 70702 BSA 51-124cc 70703 BSA 125-349cc 70704 BSA 350-449cc 70705 BSA 450-749cc 70706 BSA 750cc or greater 70709 BSA Unknown

71 Ducati (DUCA)

Motorcycles

71701 DUCA 0-50cc 71702 DUCA 51-124cc 71703 DUCA 125-349cc 71704 DUCA 350-449cc 71705 DUCA 450-749cc 71706 DUCA 750cc or greater 71709 DUCA Unknown

72 Harley-Davidson (HD)

Motorcycles

72701 HD 0-50cc 72702 HD 51-124cc 72703 HD 125-349cc 72704 HD 350-449cc 72705 HD 450-749cc 72706 HD 750cc or greater 72709 HD Unknown

73 Kawasaki (KAWK)

Motorcycles

73701 KAWK 0-50cc 73702 KAWK 51-124cc 73703 KAWK 125-349cc 73704 KAWK 350-449cc 73705 KAWK 450-749cc 73706 KAWK 750cc or greater 73709 KAWK Unknown

All-Terrain Vehicles

73731 KAWK 0-50cc 73732 KAWK 51-124cc 73733 KAWK 125-349cc 73734 KAWK 350cc or greater 73739 KAWK Unknown

74 Moto Guzzi (MOGU)

Motorcycles 74704 MOGU 350-449cc 74705 MOGU 450-749cc 74706 MOGU 750cc or greater 74709 MOGU Unknown

1991 and later

75 Norton (NORT)

Motorcycles

75704 NORT 350-449cc 75705 NORT 450-749cc 75706 NORT 750cc or greater 75709 NORT Unknown

76 Yamaha (YAMA)

Motorcycles

76701 YAMA 0-50cc 76702 YAMA 51-124cc 76703 YAMA 125-349cc 76704 YAMA 350-449cc 76705 YAMA 450-749cc 76706 YAMA 750cc or greater 76709 YAMA Unknown

All-Terrain Vehicles

76731 YAMA 0-50cc 76732 YAMA 51-124cc 76733 YAMA 125-349cc 76734 YAMA 350cc or greater 76739 YAMA Unknown

Vehicles

76998 YAMA Other

80 Brockway (BROC)

Medium/Heavy Trucks

80881 BROC CBE
80882 BROC COE low-entry
80883 BROC COE high-entry
80884 BROC Unknown engine location
80890 BROC COE entry position unknown
80898 BROC Other

(Continued on Next Page)

80899 BROC Unknown

80 Brockway (Cont.) (BROC)

Motorhome

80850 Motorhome

Buses

80981 BROC Conventional (engine out front) 80982 BROC Front engine, flat front 80983 BROC Rear engine, flat front 80988 BROC Other

Vehicles

80998 BROC Other 80999 BROC Unknown (**BROCKWAY**)

81 Diamond Reo or Reo (DIAR)

Medium/Heavy Trucks
81881 DIAM CBE
81882 DIAM COE low-entry
81883 DIAM COE high-entry
81884 DIAM Unknown engine location
81890 DIAM COE entry position unknown
81898 DIAM Other
81899 DIAM Unknown

Motorhome

81950 DIAM Motorhome

Buses

81981 DIAM Conventional (engine out front) 81982 DIAM Front engine, flat front 81983 DIAM Rear engine, flat front 81988 DIAM Other

1991 and later

(DIAR) Diamond Reo or Reo (Cont.) **83 FWD** (FWD)

Vehicles

81998 DIAM Other

81999 DIAM Unknown (**DIAMOND REO or** 83882 FWD COE low-entry

REO)

82 Freightliner (FRHT)

SUV/Light Trucks

82461 FRHT Sprinter/Advantage

Medium/Heavy Trucks

82881 FRHT CBE

82882 FRHT COE low-entry

82883 FRHT COE high-entry

82884 FRHT Unknown engine location

82890 FRHT COE entry position unknown

82898 FRHT Other

82899 FRHT Unknown

Motorhome

82850 FRHT Motorhome

Buses

82981 FRHT Conventional (Engine out

front)

82982 FRHT Front engine, flat front

82983 FRHT Rear engine, flat front

82988 FRHT Other

Vehicles

82998 FRHT Other

82999 FRHT Unknown (FREIGHTLINER)

Medium/Heavy Trucks

83881 FWD CBE

83883 FWD COE high-entry

83884 FWD Unknown engine location

83890 FWD COE entry position unknown

83898 FWD Other

83899 FWD Unknown

Motorhome

83850 FWD Motorhome

Buses

83981 FWD Conventional (engine out

83982 FWD Front engine, flat front

83983 FWD Rear engine, flat front

83988 FWD Other

Vehicles

83998 FWD Other

83999 FWD Unknown (FWD)

84 International Harvester/Navistar

(INTL) - (NAVI)

SUV/Light Trucks

84421 INTL Scout

84431 INTL Travelall

84466 INTL Multistop Van

84481 INTL Pickup

84498 INTL Other

84499 INTL Unknown

(KW)

Vehicle Make/Vehicle Model (Continued)

1991 and later

84 International Harvester/Navistar (INTL) - (NAVI)

Medium/Heavy Truck

84881 INTL CBE

84882 INTL COE low-entry

84884 INTL Unknown engine location

84890 INTL COE entry position unknown

84898 INTL Other

84899 INTL Unknown

Motorhome

84850 INTL Motorhome

Buses

84981 INTL Conventional (engine out

84982 INTL Front engine, flat front

84983 INTL Rear engine, flat front

84988 INTL Other

Vehicles

84998 INTL Other

84999 INTL Unknown (INTL.

HARVESTER/ NAVISTAR)

85 Kenworth (KW)

Medium/Heavy Trucks

85881 KW CBE

85882 KW COE low-entry

85883 KW COE high-entry

85884 KW Unknown engine location

85890 KW COE entry position unknown

85898 KW Other

85899 KW Unknown

Motorhome

85850 KW Motorhome

Buses

85981 KW Conventional (engine out front)

85982 KW Front engine, flat front

85983 KW Rear engine, flat front

85988 KW Other

85 Kenworth (Cont.)

Vehicles

85998 KW Other

85999 KW Unknown (KENWORTH)

86 Mack (MACK)

Medium/Heavy Trucks

86881 MACK CBE

86882 MACK COE low-entry

86883 MACK COE high-entry

86884 MACK Unknown engine location

86890 MACK COE entry position unknown

86898 MACK Other

86899 MACK Unknown

Motorhome

86850 MACK Motorhome

Buses

86981 MACK Conventional (engine out

86982 MACK Front engine, flat front

86983 MACK Rear engine, flat front

86988 MACK Other

Vehicles

86998 MACK Other

86999 MACK Unknown (MACK)

1991 and later

87 Peterbilt (PTRB)

Medium/Heavy Trucks

87881 PTRB CBE

87882 PTRB COE low-entry

87883 PTRB COE high-entry

87884 PTRB Unknown engine location

87890 PTRB COE entry position unknown

87898 PTRB Other

87899 PTRB Unknown

Motorhome

87850 PTRB Motorhome

Buses

87981 PTRB Conventional (engine out

87982 PTRB Front engine, flat front

87983 PTRB Rear engine, flat front

87988 PTRB Other

Vehicles

87998 PTRB Other

87999 PTRB Unknown (**PETERBILT**)

88 Iveco Magirus* (IVEC)

*Magirus stopped production in 1985; Iveco stopped production in 1991.

Medium/Heavy Trucks

88881 IVEC CBE

88882 IVEC COE low-entry

88883 IVEC COE high-entry

88884 IVEC Unknown engine location

88890 IVEC COE entry position unknown

88898 IVEC Other

88899 IVEC Unknown

88 Iveco Magirus (Cont.) (IVEC)

Motorhome

88850 IVEC Motorhome

Buses (Cont.)

88981 IVEC Conventional (engine out

front)

88982 IVEC Front engine, flat front

88983 IVEC Rear engine, flat front

88988 IVFC Other

Vehicles

88998 IVEC Other

88999 IVEC Unknown (IVECO/MAGIRUS)

89 White/GMC (WHIT-WHGM)

Medium/Heavy Trucks

89881 WHIT CBE

89882 WHIT COE low-entry

89883 WHIT COE high-entry

89884 WHIT Unknown engine location

89890 WHIT COE entry position unknown

89898 WHIT Other

89899 WHIT Unknown

Motorhome

89850 WHIT Motorhome

Buses

89981 WHIT Conventional (engine out

89982 WHIT Front engine, flat front

89983 WHIT Rear engine, flat front

89988 WHIT Other

1991 and later

89 White/GMC (Cont.) (WHIT-WHGM) 92 Gillig (Cont.) (------)

Vehicles

89998 WHIT Other 89999 WHIT Unknown

(WHITE/AUTOCAR-WHITE/GMC)

90 Bluebird (BLUI)

SUV/Light Trucks 90461 BLUI Van Based

Buses

90981 BLUI Conventional (engine out front)

90982 BLUI Front engine, flat front 90983 BLUI Rear engine, flat front 90988 BLUI Other

Vehicles

90999 BLUI Unknown (BLUEBIRD)

91 Eagle Coach (-----)

Buses

91981 ------ Conventional (engine out front)
91982 ----- Front engine, flat front
91983 ----- Rear engine, flat front

91988 ----- Other

92 Gillig (-----)

Buses

92981 ----- Conventional (engine out front)

92982 ----- Front engine, flat front

Buses

92983 ----- Rear engine, flat front

92988 ----- Other

93 MCI (MCIN)

Buses

93981 MCIN Conventional (engine out

front)

93982 MCIN Front engine, flat front

93983 MCIN Rear engine, flat front

93988 MCIN Other

94 Thomas Built (THMS)

SUV/Light Trucks

94461 THMS van-based

Buses

94981 THMS Conventional (engine out

front)

94982 THMS Front engine, flat front

94983 THMS Rear engine, flat front

94988 THMS Other

Vehicles

94999 THMS Unknown (THOMAS BUILT)

98 Other Make* (-----)

* Occurs when make is not explicitly listed here.

Automobiles (unknown if DOMESTIC or FOREIGN)*

98398 ----- Other

* Do not use MAKE 98 if Other Domestic (29) or Other Import (69) is applicable.

1991 and later

98 Other Make (Cont.) ()	98 Other Make (Cont.) ()
SUV/Light Trucks	Motorhome
98498 Other	98850 Motorhome
Motorcycles	Buses
98701 0-50cc	98902 Neoplan
98702 51-124cc	98903 Carpenter
98703 125-349cc	98904 Collins Bus
98704 350-449cc	98905 DINA
98705 450-749cc	98906 Mid Bus
98706 750cc or greater	98907 Orion
98709 Unknown	98908 Van Hool
	98981 Conventional (engine out
All Terrain Vehicles	front
98731 0-50cc	98982 Front engine flat front
98732 51-124cc	98983 Rear engine, flat front
98733 125-349cc	98988 Other*
98734 350cc or greater	* Prior to 1999, MCI buses were coded
98739 Unknown	Other Make/Other Bus. Starting in 1999, MCI has its own Make Code 93.
Medium/Heavy Trucks	Vehicles
98802 Auto-Union-DKW	98998 Other
98803 Divco	98999 Unknown (OTHER MAKE)
98804 Western Star	occoo ommown (omen marke)
98805 Oshkosh	99 Unknown Make ()
98806 Hino	oo ommown mano (
98807 Scania	Automobiles
98808 UD	99399 Unknown
98809 Sterling	
98881 Medium/Heavy CBE	SUV/Light Trucks
98882 COE low-entry	99499 Unknown
98883 COE high-entry	
98884 Unknown engine location	Motorcycles
98890 COE entry position unknown	99701 0-50cc
98898 Other*	99702 51-124cc
* Do not use MAKE 98 if Other Domestic	99703 125-349cc
(29) or Other Import (69) is applicable.	

1991 and later

99 Unknown Make (Cont.) ()	99 Unknown Make (Cont.) ()
Motorcycles (Cont.) 99704 350-449cc 99705 450-749cc		Motorhome 99850 Motor home
99706 750cc or greater		Puese
99709 Unknown		Buses 99981 Conventional (engine out
All-Terrain Vehicles		front
99731 0-50cc		99982 Front engine flat front
99732 51-124cc		99983 Rear engine, flat front
99733 125-349cc		99988 Other
99734 350cc or greater		99989 Unknown
99739 Unknown		
		Vehicles
Medium/Heavy Trucks		99998 Other
99881 Medium/Heavy CBE		99999 Unknown (as to automobile,
99882 COE low-entry		motored cycle, light truck or truck)
99883 COE high-entry		
99884 Unknown engine locat	ion	
99890 COE entry position un	known	
99898 Other		
99899 Unknown		

1987 to 1990

The make data is concatenated with the model data to form the make-model variable. The first two digits identify the make, the next two digits identify the model. If one needs to select cars based on make and model the variable of choice is VINA_MOD rather than MAK MOD.

Variable = MAK MOD

Element =

01 American Motors* (AMER)

*Note: Alliance/Encore (including L, DL and Limited) is coded under Renault (46).

0101 AMER Rambler/American

0102 AMER Rebel/Matador

0103 AMER Ambassador

0104 AMER Pacer

0105 AMER AMX

0106 AMER Javelin

0107 AMER Hornet/Concord

0108 AMER Spirit/Gremlin

0109 AMER Eagle

0110 AMER SX4/Kammback

0172 AMER Espace (minivan)

0197 AMER Other Vehicle

0198 AMER Other (automobile)

0199 AMER Unknown (automobile)

O2 Jeep* (Including Willys**) (AMER)

* Note that Jeep DJ-Series are coded under MAKE 03, MODEL 75.

** Willys Jeep can be coded 01, 73, 97 or 0387 AMGN Bus (rear engine) 00.

0201 AMER CJ-2/CJ-3/CJ-4

0202 AMER CJ-5/CJ-6/CJ-7/CJ-8 (thru

1986, YJ 1986-on)

0203 AMER Wrangler (YJ)

(Continued on Next Page)

02 Jeep* (Including Willys**) (Cont.) (AMER)

* Note that Jeep DJ-Series are coded under MAKE 03, MODEL 75.

** Willys Jeep can be coded 01, 73, 97 or 00.

0271 AMER Cherokee

0273 AMER Pickup

0276 AMER Wagoneer

0277 AMER Comanche

0278 AMER Other (SUV/light Truck)

0279 AMER Unknown (SUV/light Truck)

0297 AMER Other Vehicle

0298 AMER Other (automobile)

0299 AMER Unknown (automobile)

0200 AMER Unknown (JEEP)

03 AM General (AMGN)

0301 AMGN Dispatcher

0375 AMGN Dispatcher DJ

0388 AMGN Other (truck)

0389 AMGN Unknown (truck)

0397 AMGN Other Vehicle

1987 to 1990

06 Chrysler (Cont.)	(CHRY)	07 Dodge	(DODG)
0397 AMGN Other Vehicle	Э	0716 DODG	Lancer
0398 AMGN Other (autom	nobile)	0717 DODG	
0399 AMGN Unknown (au		0718 DODG	Dynasty
0300 AMGN (AM GENER		0719 DODG	
•	,	0733 DODG	Challenger-import
06 Chrysler (CHRY)		0734 DODG	Colt
		0735 DODG	Conquest
0607 CHRY LeBaron			Colt-pickup/Vista
0609 CHRY Cordoba		0770 DODG	
0610 CHRY Newport/New	Yorker	0771 DODG	
0614 CHRY E-Class			Caravan:T-van/Voyager
0615 CHRY Laser			D,W-Series pickup
0616 CHRY LeBaron GTS		0774 DODG	
0631 CHRY Maserati (TC))		Van derivative
0635 CHRY Conquest		0777 DODG	
0697 CHRY Other Vehicle			Other (SUV/light truck)
0698 CHRY Other (autom			Unknown (SUV/light truck)
0699 CHRY Unknown (au	tomobile)		CBE: (medium/heavy)
			COE: low-entry
07 Dodge (DODG)		(medium/hea	
0=04 00000			COE: high-entry
0701 DODG Dart	/5.4	(medium/hea	
0702 DODG Coronet/Cha	•		Unknown engine location
0703 DODG Polara/Mona		(medium/hea	
0704 DODG Royal Monad	0		Medium bus (not van-based)
0705 DODG Challenger			Other (truck
0706 DODG Aspen			Unknown (truck)
0707 DODG Diplomat 0708 DODG Omni			COE: entry position unknown
0709 DODG Omni 0709 DODG Mirada		(medium/hea	Other Vehicle
0710 DODG St. Regis			Other (automobile)
0711 DODG Aries (K) 0712 DODG 400			Unknown (automobile) Unknown (DODGE)
0713 DODG Rampage		0100 0000	CHAHOWH (DODGE)
0714 DODG Rampage 0714 DODG 600			
07 14 0000 000			

(Continued on Next Page)

0715 DODG Daytona

1987 to 1990

08 Imperial (CHRY)	10 Eagle	(EGIL)
0810 CHRY Imperial 0897 CHRY Other Vehicle 0898 CHRY Other (automobile) 0899 CHRY Unknown (automobile)	1034 EGIL S 1037 EGIL T 1040 EGIL P 1044 EGIL M 1098 EGIL C	alon remier
09 Plymouth (PLYM)	1099 EGIL U	Inknown (EAGLE)
0901 PLYM Valiant/Duster/Scamp 0902 PLYM Satellite/Belvedere	12 Ford	(FORD)
0903 PLYM Fury 0904 PLYM Gran Fury	1201 FORD 1202 FORD	
0905 PLYM Barracuda 0906 PLYM Volare	1204 FORD	
0907 PLYM Caravelle 0908 PLYM Horizon		LTD/Galaxy/Custom
0911 PLYM Reliant (K) 0913 PLYM Scamp 0917 PLYM Sundance	1207 FORD 1208 FORD 1209 FORD	Maverick
0919 PLYM Acclaim 0931 PLYM Cricket		Torino/Gran Torino
0932 PLYM Arrow 0933 PLYM Sapporo (import)	1212 FORD 1213 FORD	
0934 PLYM Champ/Colt (import) 0935 PLYM Conquest	1214 FORD 1215 FORD	Tempo
0937 PLYM Laser 0971 PLYM Trailduster	1217 FORD	
0972 PLYM Voyager T-van 0974 PLYM Van (Voyager) 0977 PLYM Arrow pickup	1218 FORD 1231 FORD 1232 FORD	English Ford
0978 PLYM Other (SUV/light truck) 0979 PLYM Unknown (SUV/light truck)	1233 FORD	
0997 PLYM Other Vehicle 0998 PLYM Other (automobile)	1270 FORD 1271 FORD	Bronco II
0999 PLYM Unknown (automobile) 0900 PLYM Unknown (PLYMOUTH)	1272 FORD 1273 FORD 1274 FORD	F-Series pickup

1987 to 1990

12 Ford (Cont.)	(FORD)	14 Mercury	(Cont.)	(MERC)
1281 FORD Ford Cotruck) 1282 FORD Ford Comedium/heavy truct 1283 FORD Ford Comedium/heavy truct 1284 FORD Ford Comedium/heavy truct 1285 FORD Medium 1288 FORD Other comedium	r (SUV/light truck) wn (SUV/light truck) BE (medium/heavy COE low-entry ck) OE high-entry ck) Inknown engine location ck) m bus (truck) wn (truck) entry position unknown ck) Vehicle (automobile) wn (automobile)	1406 MERC 1408 MERC 1409 MERC 1410 MERC 1411 MERC 1412 MERC 1413 MERC 1415 MERC 1416 MERC 1417 MERC 1431 MERC 1431 MERC 1434 MERC 1434 MERC 1435 MERC 1436 MERC 1497 MERC 1498 MERC	Cougar XR7 Marquis/Mor Comet Bobcat Montego Monarch Zephyr Lynx LN7 Topaz Grand Marq Sable Capri-import Pantera Merkur	uis la e nobile)
13 Lincoln (LINC	5)	18 Buick	(BUIC)	
1301 LINC Contine 1302 LINC Mark 1305 LINC Contine 1311 LINC Versaille 1397 LINC Other V 1398 LINC Other (a 1399 LINC Unknow	ntal es ehicle automobile) n (automobile)	1802 BUIC 1803 BUIC 1805 BUIC 1808 BUIC 1810 BUIC 1812 BUIC 1815 BUIC	Electra/Electr Riviera Apollo Regal/Centur Skyhawk (S) Skylark	cat/Centurion a 225 y (1978-1981)
14 Mercury (MER 1402 MERC Cyclor	•	1816 BUIC 1817 BUIC 1818 BUIC	, ,	
1403 MERC Capri-		1821 BUIC		

1987 to 1990

18 Buick (Cont.) (BUIC)	20 Chevrolet (Cont.) (CHEV)	
1831 BUIC Opel Kadette	2017 CHEV Celebrity	
1832 BUIC Opel Manta/1900	2019 CHEV Baretta/Corsica 2020 CHEV	
1833 BUIC Opel GT	Lumina	
1834 BUIC Opel Isuzu	2031 CHEV Spectrum (Isuzu)	
1897 BUIC Other Vehicle	2032 CHEV Nova (Toyota)	
1898 BUIC Other (automobile)	2033 CHEV Sprint	
1899 BUIC Unknown (automobile)	2034 CHEV Geo Metro	
	2035 CHEV Geo Storm	
19 Cadillac (CADI)	2050 CHEV Geo Tracker	
	2070 CHEV S-10 Blazer	
1903 CADI Deville/Brougham	2071 CHEV Blazer	
1904 CADI Limousine	2072 CHEV Astrovan	
1905 CADI Eldorado	2073 CHEV C, K-Series pickup	
1906 CADI Commercial Series	2074 CHEV G-Series van	
1909 CADI Allante	2075 CHEV Van derivatives	
1914 CADI Seville	2076 CHEV Suburban	
1916 CADI Cimarron	2077 CHEV S-10 Luv Pickup	
1997 CADI Other Vehicle	2078 CHEV Other (SUV/light truck)	
1998 CADI Other (automobile)	2079 CHEV Unknown (SUV/light truck)	
1999 CADI Unknown (automobile)	2080 CHEV Lumina	
	2081 CHEV CBE (medium/heavy truck)	
20 Chevrolet (CHEV)	2082 CHEV COE low-entry (medium/heavy	
0004 01157/14 17 (01 17	truck)	
2001 CHEV Malibu/Chevelle	2083 CHEV COE high-entry	
2002 CHEV Caprice/Impala	(medium/heavy truck)	
2004 CHEV Corvette	2084 CHEV Unknown engine location	
2006 CHEV Corvair	(medium/heavy truck)	
2007 CHEV El Camino	2085 CHEV Bus	
2008 CHEV Nova	2088 CHEV Other (truck)	
2009 CHEV Camaro	2089 CHEV Unknown (truck)	
2010 CHEV Monte Carlo	2090 CHEV COE: entry position unknown	
2011 CHEV Vega	(medium/heavy truck)	
2012 CHEV Monza	2097 CHEV Other Vehicle	
2013 CHEV Chevette	2098 CHEV Other (automobile)	
2015 CHEV Citation	2099 CHEV Unknown (automobile)	
2016 CHEV Cavalier	2000 CHEV Unknown (CHEVROLET)	

1987 to 1990

21 Oldsmobile (OLDS)	23 GMC (GMC)
2101 OLDS Cutlass	2307 GMC Caballero/Sprint
2102 OLDS Delta 88	2370 GMC Jimmy/S-15-based
2103 OLDS Ninety-Eight	2371 GMC Jimmy full-based
2105 OLDS Toronado	2372 GMC Safari
2106 OLDS Commercial Series	2373 GMC C, K-Series pickup
2112 OLDS Starfire	2374 GMC G Van/Vandura, Rally Van
2115 OLDS Omega	2375 GMC Van derivatives
2116 OLDS Firenza	2376 GMC Suburban
2117 OLDS Ciera	2377 GMC S15
2118 OLDS Calais	2378 GMC Other (SUV/light truck)
2180 OLDS Silhouette	2379 GMC Unknown (SUV/light truck)
2197 OLDS Other Vehicle	2381 GMC CBE (medium/heavy truck)
2198 OLDS Other (automobile)	2382 GMC COE low-entry (medium/heavy
2199 OLDS Unknown (automobile)	truck)
	2383 GMC COE high-entry (medium/heavy
22 Pontiac (PONT)	truck)
COOL BONT I M. T.	2384 GMC Unknown engine location
2201 PONT LeMans/Tempest	(medium/heavy truck)
2202 PONT Bonneville/Catalina/Parisienne	
2205 PONT Fiero	2388 GMC Other (truck)
2208 PONT Ventura	2389 GMC Unknown (truck)
2209 PONT Firebird/Trans AM	2390 GMC COE entry position unknown
2210 PONT Grand Prix	(medium/heavy truck)
2211 PONT Astre	2397 GMC Other Vehicle
2212 PONT Sunbird 2213 PONT T1000/1000	2398 GMC Other (automobile)
2215 PONT 11000/1000 2215 PONT Phoenix	2399 GMC Unknown (automobile) 2300 GMC Unknown (GMC)
2216 PONT Prideriix 2216 PONT J-2000/2000	2300 GIVIC OTIKTOWIT (GIVIC)
2217 PONT 6000	29 Other Domestic Manufacturers
2218 PONT Gran AM	
2280 PONT Trans Sport	()
2297 PONT Other Vehicle	0004
2298 PONT Other (automobile)	2901 Studebaker/Avanti
2299 PONT Unknown (automobile)	2902 Checker
(automobile)	2998 Other (automobile)

1987 to 1990

30 Volkswagen (VOLK)	32 Audi (AUDI)
3031 VOLK Karmann Ghia 3032 VOLK Beetle 3033 VOLK Super Beetle 3034 VOLK 411/412 3035 VOLK Squareback/Fastback 3036 VOLK Rabbit 3037 VOLK Dasher 3038 VOLK Scirocco 3039 VOLK The Thing 3040 VOLK Jetta	3231 AUDI Super 90 3232 AUDI 100 3233 AUDI Fox 3234 AUDI 4000 3235 AUDI 5000 3236 AUDI 80/90 3237 AUDI 200 3238 AUDI Quattro 3297 AUDI Other Vehicle 3298 AUDI Other (automobile)
3041 VOLK Quantum 3042 VOLK Golf	3299 AUDI Unknown (automobile)
3043 VOLK Rabbit pickup 3044 VOLK Fox 3045 VOLK Corrado 3074 VOLK Van/Vanagon/Camper 3078 VOLK Other (SUV/light truck) 3079 VOLK Unknown (SUV/light truck) 3097 VOLK Other Vehicle 3098 VOLK Other (automobile) 3099 VOLK Unknown (automobile) 3000 VOLK Unknown (VOLKSWAGEN)	33 Austin/Austin Healery (AUST) 3331 AUST Marina 3332 AUST America 3333 AUST Healey Sprite 3334 AUST Healey 3000 3335 AUST Mini 3397 AUST Other Vehicle 3398 AUST Other (automobile) 3399 AUST Unknown (automobile)
31 Alfa Romeo (ALFA)	34 BMW (BMW)
3131 ALFA Spider 3132 ALFA Sports Sedan 3133 ALFA Sprint Veloce 3134 ALFA GTV-6 3135 ALFA 164 3197 ALFA Other Vehicle 3198 ALFA Other (automobile) 3199 ALFA Unknown (automobile)	3431 BMW 1600/2002 3432 BMW Coupe 3433 BMW Bavaria Sedan 3434 BMW 630/633 3435 BMW 318i/320i/325E 3436 BMW 524i/528i/530i/533i/535 3437 BMW 733i 3461 BMW 0-50cc 3462 BMW 51-124cc 3463 BMW 125-349cc

1987 to 1990

34 BMW (Cont.)	(BMW)	35 Nissan/Datsun (Cont.)	(NISS-DATS)
3464 BMW 350-449cc		3599 NISS Unknown (automobile)	
3465 BMW 450-749cc		3500 NISS Unknown (NISSA	N)
3466 BMW 750cc & over			
3469 BMW Unknown (cc)			
3497 BMW Other Vehicle	`	36 Fiat	(FIAT)
3498 BMW Other (automobile	,		
3499 BMW Unknown (automo	oblie)	3631 FIAT 124 Coupe/Sedan	
3400 BMW Unknown (BMW)		3632 FIAT 124 Spider	
25 Nicean/Determ	NICC DATC)	3633 FIAT Brava/131	
35 Nissan/Datsun	(NISS-DATS)		er
0504 NIOO 5 40		3635 FIAT 128	
3531 NISS F-10		3636 FIAT X-1/9	
3532 NISS 200 SX/240 SX		3637 FIAT Other Vehicle	
3533 NISS B210/210/1200	7 7	3697 FIAT Other Vehicle	lo)
3534 NISS 240/260/280/300 2 3535 NISS 310	<u>_</u> ,^	3698 FIAT Other (automobile) 3699 FIAT Unknown (automobile)	
3536 NISS 510		3099 FIAT Offknown (autom	iobile)
		27 Handa	(HOND)
3537 NISS 610		37 Honda	(HOND)
			(HOND)
3537 NISS 610 3538 NISS 710	L 311/SRL	3731 HOND Civic	(HOND)
3537 NISS 610 3538 NISS 710 3539 NISS 810/Maxima	L 311/SRL	3731 HOND Civic 3732 HOND Accord	(HOND)
3537 NISS 610 3538 NISS 710 3539 NISS 810/Maxima 3540 NISS Roadster-SPL/SRI 341) 3541 NISS PL/RL 411	L 311/SRL	3731 HOND Civic 3732 HOND Accord 3733 HOND Prelude	(HOND)
3537 NISS 610 3538 NISS 710 3539 NISS 810/Maxima 3540 NISS Roadster-SPL/SRI 341) 3541 NISS PL/RL 411 3542 NISS Stanza	L 311/SRL	3731 HOND Civic 3732 HOND Accord 3733 HOND Prelude 3734 HOND 600	(HOND)
3537 NISS 610 3538 NISS 710 3539 NISS 810/Maxima 3540 NISS Roadster-SPL/SRI 341) 3541 NISS PL/RL 411 3542 NISS Stanza 3543 NISS Sentra	L 311/SRL	3731 HOND Civic 3732 HOND Accord 3733 HOND Prelude 3734 HOND 600 3735 HOND Civic-CRX	(HOND)
3537 NISS 610 3538 NISS 710 3539 NISS 810/Maxima 3540 NISS Roadster-SPL/SRI 341) 3541 NISS PL/RL 411 3542 NISS Stanza 3543 NISS Sentra 3544 NISS Pulsar	L 311/SRL	3731 HOND Civic 3732 HOND Accord 3733 HOND Prelude 3734 HOND 600 3735 HOND Civic-CRX 3736 HOND Acura	(HOND)
3537 NISS 610 3538 NISS 710 3539 NISS 810/Maxima 3540 NISS Roadster-SPL/SRI 341) 3541 NISS PL/RL 411 3542 NISS Stanza 3543 NISS Sentra 3544 NISS Pulsar 3570 NISS MPV	L 311/SRL	3731 HOND Civic 3732 HOND Accord 3733 HOND Prelude 3734 HOND 600 3735 HOND Civic-CRX 3736 HOND Acura 3761 HOND 0-50cc	(HOND)
3537 NISS 610 3538 NISS 710 3539 NISS 810/Maxima 3540 NISS Roadster-SPL/SRI 341) 3541 NISS PL/RL 411 3542 NISS Stanza 3543 NISS Sentra 3544 NISS Pulsar 3570 NISS MPV 3572 NISS Van	L 311/SRL	3731 HOND Civic 3732 HOND Accord 3733 HOND Prelude 3734 HOND 600 3735 HOND Civic-CRX 3736 HOND Acura	(HOND)
3537 NISS 610 3538 NISS 710 3539 NISS 810/Maxima 3540 NISS Roadster-SPL/SRI 341) 3541 NISS PL/RL 411 3542 NISS Stanza 3543 NISS Sentra 3544 NISS Pulsar 3570 NISS MPV 3572 NISS Van 3577 NISS Pickup		3731 HOND Civic 3732 HOND Accord 3733 HOND Prelude 3734 HOND 600 3735 HOND Civic-CRX 3736 HOND Acura 3761 HOND 0-50cc 3762 HOND 51-124cc	(HOND)
3537 NISS 610 3538 NISS 710 3539 NISS 810/Maxima 3540 NISS Roadster-SPL/SRI 341) 3541 NISS PL/RL 411 3542 NISS Stanza 3543 NISS Sentra 3544 NISS Pulsar 3570 NISS MPV 3572 NISS Van 3577 NISS Pickup 3578 NISS Other (SUV/light tr	ruck)	3731 HOND Civic 3732 HOND Accord 3733 HOND Prelude 3734 HOND 600 3735 HOND Civic-CRX 3736 HOND Acura 3761 HOND 0-50cc 3762 HOND 51-124cc 3763 HOND 125-349cc	(HOND)
3537 NISS 610 3538 NISS 710 3539 NISS 810/Maxima 3540 NISS Roadster-SPL/SRI 341) 3541 NISS PL/RL 411 3542 NISS Stanza 3543 NISS Sentra 3544 NISS Pulsar 3570 NISS MPV 3572 NISS Van 3577 NISS Pickup 3578 NISS Other (SUV/light tr 3579 NISS Unknown (SUV/light	ruck)	3731 HOND Civic 3732 HOND Accord 3733 HOND Prelude 3734 HOND 600 3735 HOND Civic-CRX 3736 HOND Acura 3761 HOND 0-50cc 3762 HOND 51-124cc 3763 HOND 125-349cc 3764 HOND 350-449cc 3765 HOND 450-749cc 3766 HOND 750cc & over	(HOND)
3537 NISS 610 3538 NISS 710 3539 NISS 810/Maxima 3540 NISS Roadster-SPL/SRI 341) 3541 NISS PL/RL 411 3542 NISS Stanza 3543 NISS Sentra 3544 NISS Pulsar 3570 NISS MPV 3572 NISS Van 3577 NISS Pickup 3578 NISS Other (SUV/light tr 3579 NISS Unknown (SUV/lig	ruck)	3731 HOND Civic 3732 HOND Accord 3733 HOND Prelude 3734 HOND 600 3735 HOND Civic-CRX 3736 HOND Acura 3761 HOND 0-50cc 3762 HOND 51-124cc 3763 HOND 125-349cc 3764 HOND 350-449cc 3765 HOND 450-749cc 3766 HOND 750cc & over 3769 HOND Unknown (cc)	(HOND)
3537 NISS 610 3538 NISS 710 3539 NISS 810/Maxima 3540 NISS Roadster-SPL/SRI 341) 3541 NISS PL/RL 411 3542 NISS Stanza 3543 NISS Sentra 3544 NISS Pulsar 3570 NISS MPV 3572 NISS Van 3577 NISS Pickup 3578 NISS Other (SUV/light tr 3579 NISS Unknown (SUV/lig 3580 NISS Axxess 3583 NISS COE (large truck)	ruck)	3731 HOND Civic 3732 HOND Accord 3733 HOND Prelude 3734 HOND 600 3735 HOND Civic-CRX 3736 HOND Acura 3761 HOND 0-50cc 3762 HOND 51-124cc 3763 HOND 125-349cc 3764 HOND 350-449cc 3765 HOND 450-749cc 3766 HOND 750cc & over 3769 HOND Unknown (cc) 3797 HOND Other Vehicle	
3537 NISS 610 3538 NISS 710 3539 NISS 810/Maxima 3540 NISS Roadster-SPL/SRI 341) 3541 NISS PL/RL 411 3542 NISS Stanza 3543 NISS Sentra 3544 NISS Pulsar 3570 NISS MPV 3572 NISS Van 3577 NISS Pickup 3578 NISS Other (SUV/light tr 3579 NISS Unknown (SUV/lig 3580 NISS Axxess 3583 NISS COE (large truck) 3588 NISS Other (truck)	ruck)	3731 HOND Civic 3732 HOND Accord 3733 HOND Prelude 3734 HOND 600 3735 HOND Civic-CRX 3736 HOND Acura 3761 HOND 0-50cc 3762 HOND 51-124cc 3763 HOND 125-349cc 3764 HOND 350-449cc 3765 HOND 450-749cc 3766 HOND 750cc & over 3769 HOND Unknown (cc) 3797 HOND Other Vehicle 3798 HOND Other (automol	bile)
3537 NISS 610 3538 NISS 710 3539 NISS 810/Maxima 3540 NISS Roadster-SPL/SRI 341) 3541 NISS PL/RL 411 3542 NISS Stanza 3543 NISS Sentra 3544 NISS Pulsar 3570 NISS MPV 3572 NISS Van 3577 NISS Pickup 3578 NISS Other (SUV/light tr 3579 NISS Unknown (SUV/lig 3580 NISS Axxess 3583 NISS COE (large truck)	ruck) ht truck)	3731 HOND Civic 3732 HOND Accord 3733 HOND Prelude 3734 HOND 600 3735 HOND Civic-CRX 3736 HOND Acura 3761 HOND 0-50cc 3762 HOND 51-124cc 3763 HOND 125-349cc 3764 HOND 350-449cc 3765 HOND 450-749cc 3766 HOND 750cc & over 3769 HOND Unknown (cc) 3797 HOND Other Vehicle	bile) omobile)

1987 to 1990

38 Isuzu	(ISU)	41 Mazda (Cont.)		(MAZD)
00 13020	(100)	+1 Mazaa (Oont.)		(IVIALD)
3831 ISU I-Mark		4134 MAZD RX7		
3832 ISU Impulse		4135 MAZD GLC/3	222	
3833 ISU Stylus		4136 MAZD Cosm		
3839 ISU Amigo		4137 MAZD 626	U	
3870 ISU Trooper II		4138 MAZD 808		
3877 ISU Pup pickup/Rodeo		4139 MAZD Mizer		
3878 ISU Other (SUV/light truck)		4140 MAZD R-100	1	
3879 ISU Unknown (SUV/light truck)		4141 MAZD 618/6		
3897 ISU Other Vehicle		4142 MAZD 1800	10	
3898 ISU Other (automobile)		4143 MAZD 929		
3899 ISU Unknown (automobile)		4144 MAZD MX-6		
3800 ISU Unknown (Isuzu)		4145 MAZD Miata		
3000 130 OHKHOWH (13020)		4172 MAZD MPV		
20 January (1)	14011		`	
39 Jaguar (J	IAGU)	4178 MAZD Other		()
		4179 MAZD Unkno		
3931 JAGU XJ-S Coupe		4197 MAZD Other		iuckj
3932 JAGU XJ6/XJ12 Sedan/Coupe		4198 MAZD Other		
3933 JAGU XK-E		4199 MAZD Unkno		<i>.</i>)
3997 JAGU Other Vehicle		4100 MAZD Unkno	,	·)
3998 JAGU Other (automobile)		TIOO WIN LED OTHER	own (MAZDA)	
3999 JAGU Unknown (automobile)		42 Mercedes-Ben	7	(MERZ)
		42 Microcades-Deri		(IVILIXZ)
40 Lancia ((LNCI)	4231 MERZ 200/2	20/220/240/250	/260/
			20/230/240/230/ 300 (sedan and	/200/
4031 LNCI Beta Sedan/HPE			ssenger Coupe	'C' only)
4032 LNCI Beta Coupe/Zagato		4232 MERZ 230SI	•	• ,
4033 LNCI Scorpion		4232 MERZ 25030 4233 MERZ 350 S	` •	• ,
4097 LNCI Other Vehicle			800 SL/500 SL)L/300
4098 LNCI Other (automobile)		4234 MERZ 350 S		0 81 0
4099 LNCI Unknown (automobile)		4235 MERZ 280 S		USLO
		4236 MERZ 450 S		1
41 Mazda (N	(IAZD		500 SEC/420 S	
			560 SEC/420 S	LL/300
4131 MAZD RX2		4237 MERZ 300 S		`F
4132 MAZD RX3		4238 MERZ 600/6		<i>,</i> _
4133 MAZD RX4		TEOU WILINE OUU/U	.o occari	

1987 to 1990

	n
42 Mercedes-Benz (Cont.) (MERZ)	44 Peugeot (Cont.) (PEUG)
4239 MERZ 190	4434 PEUG 505/504
4275 MERZ Van derivative	4435 PEUG 604
4281 MERZ CBE (medium/heavy truck)	4436 PEUG 405
4282 MERZ COE: low-entry	4461 PEUG 0-50cc
(medium/heavy truck)	4462 PEUG 51-124cc
4283 MERZ COE: high-entry	4469 PEUG Unknown cc
(medium/heavy truck)	4497 PEUG Other Vehicle
4284 MERZ Unknown engine location	4498 PEUG Other (automobile)
(medium/heavy truck)	4499 PEUG Unknown (automobile)
4285 MERZ Medium Bus	
4288 MERZ Other (truck)	45 Porsche (PORS)
4289 MERZ Unknown (truck)	
4290 MERZ COE: entry position unknown	4531 PORS 911
(medium/heavy truck)	4532 PORS 912/912E
4297 MERZ Other Vehicle	4533 PORS 914
4298 MERZ Other (automobile)	4534 PORS 924
4299 MERZ Unknown (automobile)	4535 PORS 928
4200 MERZ Unknown (MERCEDES-BENZ)	4536 PORS 930/Turbo
	4537 PORS 944
43MG (MG)	
	4597 PORS Other Vehicle
4331 MG MG Midget	4598 PORS Other (automobile)
4332 MG MGB	4599 PORS Unknown (automobile)
4333 MG MGB-GT	,
4334 MG MGA	46 Renault (RENA)
4335 MG TA/TC/TD/TF	- terrorisant (regress)
4336 MG MGC	4631 RENA LeCar
4397 MG Other Vehicle	4632 RENA 10/Dauphine/Caravelle/R-8
4398 MG Other (automobile)	4633 RENA 12
4399 MG Unknown (automobile)	4634 RENA 15
	. 4635 RENA 16
44 Peugeot (PEUG)	4636 RENA 17
(4637 RENA R18i
4431 PEUG 304	4638 RENA Fuego
4432 PEUG 403	4639 RENA Alliance
4433 PEUG 404	4640 RENA Encore
1.001.200.101	TO TO TALLIWAY ENGOTO

1987 to 1990

46 Renault (Cont.)	(RENA)	49 Toyota	(TOYT)
4641 RENA Alpine		4933 TOYT Celica	
4644 RENA Medallion		4934 TOYT Celica Supra	
4697 RENA Other Vehicle		4935 TOYT Cressida	
4698 RENA Other (automobile)		4936 TOYT Crown	
4699 RENA Unknown (automobile)		4937 TOYT Carina	
(addoniosio)		4938 TOYT Tercel	
47 Saab	(SAA)	4000 TOV (T.O	
47 Saab	(377)	4940 TOYT Camry	
4704 CAA 00/00E/000		4941 TOYT MR2	
4731 SAA 99/99E/900		4970 TOYT 4-Runner	
4732 SAA Sonnet		4971 TOYT Land Cruiser	
4733 SAA 95/96/97		4972 TOYT Minivan	
4734 SAA 9000		4977 TOYT Chinook (pickup)	
4797 SAA Other Vehicle		4978 TOYT Other (SUV/light truck)	
4798 SAA Other (automobile)		4979 TOYT Unknown (SUV/light tru	ıck)
4799 SAA Unknown (automobile)		4997 TOYT Other Vehicle	,
		4998 TOYT Other (automobile)	
48 Subaru	(SUBA)	4999 TOYT Unknown (automobile)	
4831 SUBA FE/GF/DL/STD/GL/G/G 4832 SUBA Star 4833 SUBA 360 4834 SUBA Legacy 4835 SUBA XT 4836 SUBA Justy 4843 SUBA Brat 4878 SUBA Other (SUV/light truck) 4879 SUBA Unknown (SUV/light truck) 4897 SUBA Other Vehicle 4898 SUBA Other (automobile) 4899 SUBA Unknown (automobile) 4800 SUBA Unknown (SUBARU)		4900 TOYT Unknown (TOYOTA) 50 Triumph 5031 TRIU Spitfire 5032 TRIU GT6 5033 TRIU TR4 5034 TRIU TR6 5035 TRIU TR7/TR8 5036 TRIU Herald 5037 TRIU Stag 5061 TRIU 0-50cc 5062 TRIU 51-124 cc 5063 TRIU 125-349 cc	(TRIU)
49 Toyota	(TOYT)	5064 TRIU 350-449 cc	
	/	5065 TRIU 450-749 cc	
4931 TOYT Corona 4932 TOYT Corolla		5066 TRIU 750cc & more 5069 TRIU Unknown (cc)	

1987 to 1990

50 Triumph (Cont.)	(TRIU)	52 Mitsubishi	(MITS)
5007 TDIII OIL		FOOD MITO To a l'a	
5097 TRIU Other Vehicle		5232 MITS Condition	
5098 TRIU Other (automobile)		5233 MITS Cordia	
5099 TRIU Unknown (automobile)		5234 MITS Galant/Sigma	
5000 TRIU Unknown (TRIUMPH)		5235 MITS Mirage	
		5336 MITS Precis	
51 Volvo	(VOLV)	5237 MITS Eclipse	
		5270 MITS Montero	
5131 VOLV 122		5272 MITS Minivan	,
5132 VOLV 142/144/145		5277 MITS pickup Mighty Max/SPX	
5133 VOLV 164		5278 MITS Other (SUV/light truck)	
5134 VOLV 240/242/244/245		5298 MITS Other (automobile)	
5135 VOLV 262/264/265		5299 MITS Unknown (automobile)	
5136 VOLV 1800		5200 MITS Unknown (MITSUBISHI)
5137 VOLV P-544			
5138 VOLV 760/780 GLE		53 Suzuki	(SUZI)
5139 VOLV 740 GLE			
5181 VOLV CBE (medium/heavy t	ruck)	5331 SUZI SA 310/GLX	
5182 VOLV COE low-entry:		5334 SUZI Swift	
(medium/heavy truck)		5339 SUZI Sidekick	
5183 VOLV COE high-entry:		5361 SUZI 0-0cc	
(medium/heavy truck)		5362 SUZI 51-124cc	
5184 VOLV Unknown engine locat	,	5363 SUZI 125-349cc	
(medium/heavy truck		5364 SUZI 350-449cc	
5185 VOLV Medium bus	,	5365 SUZI 450-749cc	
5188 VOLV Other (truck)		5366 SUZI 750cc & over	
5189 VOLV Unknown (truck)		5369 SUZI Unknown (cc)	
5190 VOLV COE: entry position ur	nknown	5370 SUZI SJ-410/Samurai	
(medium/heavy truck		5378 SUZI Other (SUV/light truck)	
5197 VOLV Other Vehicle		5388 SUZI Other (truck)	
5198 VOLV Other (automobile)		5397 SUZI Other Vehicle	
5199 VOLV Unknown (automobile)	5300 SUZI Unknown (SUZUKI)	
5100 VOLV Unknown (VOLVO)	•	(,	
(57 Lexus	(LEXS)
52 Mitsubishi	(MITS)	· = 3/40	(
	, ,	5731 LEXS-250	
5231 MITS Starion		5732 LEXS LS-400	

1987 to 1990

58 Infiniti (INFI)	60 BSA (Cont.)	(BSA)
5831 INFI M30 5832 INFI Q45 59 Other Import ()	6065 BSA 450-749cc 6066 BSA 750cc and over 6069 BSA Unknown (cc) 6097 BSA Other Vehicle	
or canon import	-	
5931 Aston Martin 5932 Bricklin 5933 Citroen 5934 DeLorean 5935 Ferrari 5936 Hillman 5937 Jensen 5938 Lamborghini 5939 Lotus	61 Ducati 6161 DUCA 0-50cc 6162 DUCA 51-124cc 6163 DUCA 125-349cc 6164 DUCA 350-449cc 6165 DUCA 450-749cc 6166 DUCA 750cc and over 6169 DUCA Unknown (cc)	(DUCA)
5940 Maserati	6197 DUCA Other Vehicle	
5941 Morris 5942 Rolls-Royce/Bentley 5943 Rover 5944 Simca 5945 Sunbeam 5946 TVR 5947 Daihatsu (Charade) 5948 Desta (APV-utility) 5949 Reliant (British) 5950 Yugo 5951 Hyundai 5952 Sterling 5998 Other (automobile) (e.g., Morgan, Singer)	62 Harley-Davidson 6261 HD 0-50cc 6262 HD 51-124cc 6263 HD 125-349cc 6264 HD 350-449cc 6265 HD 450-749cc 6266 HD 750cc and over 6269 HD Unknown (cc) 6297 HD Other Vehicle	(HD)
60 BSA (BSA)	6361 KAWK 0-50cc	
6061 BSA 0-50cc 6062 BSA 51-124cc 6063 BSA 125-349cc 6064 BSA 350-449cc	- 6362 KAWK 51-124cc 6363 KAWK 125-349cc 6364 KAWK 350-449cc 6365 KAWK 450-749cc 6366 KAWK 750cc and over	

1987 to 1990

63 Kawasaki (Cont.)	(KAWK)	69 Other Motorcycle ()	
6369 KAWK Unknown (cc) 6397 KAWK Other Vehicle		6961 0-50cc 6962 51-124cc 6963 125-349cc		
64 Moto Guzzi	(MOGU)	6964 350-449cc		
6461 MOGU 0-50cc 6462 MOGU 51-124cc 6463 MOGU 125-349cc 6464 MOGU 350-449cc		6965 450-749cc 6966 750cc and over 6969 Unknown (cc) 6997 Other Vehicle		
6465 MOGU 450-749cc		70 Moped – Use if Make Not listed	\	
6466 MOGU 750cc and over 6469 MOGU Unknown (cc) 6497 MOGU Other Vehicle		7061 0-50cc 7062 51-124cc	<u></u>	
65 Norton	(NORT)	7069 Unknown (cc)		
6561 NORT 0-50cc 6562 NORT 51-124cc 6563 NORT 125-349cc 6564 NORT 350-449cc 6565 NORT 450-749cc 6566 NORT 750cc and over 6569 NORT Unknown (cc) 6597 NORT Other Vehicle		8080 BROC Motorhome 8081 BROC CBE (medium/heavy truck) 8082 BROC COE low-entry (medium/heavy truck) 8083 BROC COE high-entry: (medium/heavy truck) 8084 BROC Unknown engine location	ŕ	
67 Yamaha	(YAMA)	(medium/heavy truck) 8085 BROC Bus (Conventional (engir	ne out	
6761 YAMA 0-50cc 6762 YAMA 51-124cc 6763 YAMA 125-349cc 6764 YAMA 350-449cc 6765 YAMA 450-749cc 6766 YAMA 750cc and over 6769 YAMA Unknown (cc) 6797 YAMA Other Vehicle		front) 8086 BROC Bus (flat front, front engine) 8087 BROC Bus (flat front, rear engine) 8088 BROC Other (truck) 8089 BROC Unknown (truck) 8090 BROC COE entry position unknown (medium/heavy truck) 8097 BROC Other Vehicle	ne) ne)	

1987 to 1990

81 Diamond Reo or Reo (DIAR)	83 FWD (FWD)
8180 DIAR Motorhome	8380 FWD Motorhome
8181 DIAR Motornome 8181 DIAR CBE (medium/heavy truck)	8381 FWD CBE (medium/heavy truck)
8182 DIAR COE low-entry: (medium/heavy	8382 FWD COE low-entry (medium/heavy
truck)	truck)
8183 DIAR COE high-entry (medium/heavy truck)	8383 FWD COE high-entry (medium/heavy truck)
8184 DIAR Unknown engine location (medium/heavy truck)	8384 FWD Unknown engine location (medium/heavy truck)
8185 DIAR Bus	8385 FWD Bus
8186 DIAR Bus (flat front, front engine)	8386 FWD Bus (flat front, front engine)
8187 DIAR Bus (flat front, rear engine)	8387 FWD Bus (flat front, rear engine)
8188 DIAR Other (truck)	8388 FWD Other (truck)
8189 DIAR Unknown (truck)	8389 FWD Unknown (truck)
8190 DIAR COE entry position unknown	8390 FWD COE entry position unknown
(medium/heavy truck)	8397 FWD Other Vehicle
8197 DIAR Other Vehicle	
	84 International Harvester (INTL)
82 Freightliner or White Freightliner	
(FRHT)	8471 INTL Scout
	8473 INTL Pickup/panel
8280 FRHT Motorhome	8475 INTL Multistop
8281 FRHT CBE (medium/heavy truck)	8476 INTL Travellall
8282 FRHT COE low-entry (medium/heavy	8478 INTL Other (SUV/light truck)
truck)	8479 INTL Unknown (SUV/light truck)
8283 FRHT COE high-entry	8480 INTL Motorhome
(medium/heavy truck)	8481 INTL CBE (medium/heavy truck)
8284 FRHT Unknown engine location (medium/heavy truck)	8482 INTL COE low-entry (medium/heavy truck)
8285 FRHT Bus	8483 INTL COE high-entry (medium/heavy
8286 FRHT Bus (flat front, front engine)	truck)
8287 FRHT Bus (flat front, rear engine) 8288 FRHT Other (truck)	8484 INTL Unknown engine location (medium/heavy truck)
8289 FRHT Unknown (truck)	8485 INTL Bus (conventional)
8290 FRHT COE entry position unknown	8486 INTL Bus (flat front, front engine)
(medium/heavy truck)	8487 INTL Bus (flat front, rear engine)
8297 FRHT Other Vehicle	8488 INTL Other truck

1987 to 1990

84 International Hearvester (Cont.)	86 Mack (Cont.) (MACK)	
8489 INTL Unknown truck 8490 INTL COE entry position unknown (medium/heavy truck) 8497 INTL Other Vehicle 8400 INTL Unknown (INTERNATIONAL)	8685 MACK Bus 8686 MACK Bus (flat front, front engine) 8687 MACK Bus (flat front, rear engine) 8688 MACK Other (truck) 8689 MACK Unknown (truck) 8690 MACK COE entry position unknown	
HARVESTER)	(medium/heavy truck) 8697 MACK Other Vehicle	
05 1/	- 0097 WACK Office Verlicle	
85 Kenworth (KW)	07 Detenbile (PTDD)	
	87 Peterbilt (PTRB)	
8580 KW Motorhome		
8581 KW CBE (medium/heavy truck)	8780 PTRB Motorhome	
8582 KW COE low-entry (medium/heavy	8781 PTRB CBE (medium/heavy truck)	
truck)	8782 PTRB COE low-entry (medium/heavy	
8583 KW COE high-entry (medium/heavy	truck)	
truck)	8783 PTRB COE high-entry	
8584 KW Unknown engine location	(medium/heavy truck)	
(medium/heavy truck)	8784 PTRB Unknown engine location	
8585 KW Bus	(medium/heavy truck)	
8586 KW Bus (flat front, front engine)	8785 PTRB Bus	
8587 KW Bus (flat front, rear engine)	8786 PTRB Bus (flat front, front engine)	
8588 KW Other (truck)	8787 PTRB Bus (flat front, rear engine)	
8589 KW Unknown (truck)	8788 PTRB Other (truck)	
8590 KW COE entry position unknown	8789 PTRB Unknown (truck)	
8597 KW Other Vehicle	8790 PTRB COE entry position unknown	
	8797 PTRB Other Vehicle	
86 Mack (MACK)	•	
(iiii tory	88 White (WHIT)	
8680 Mack MACK Motorhome	(******)	
8681 MACK CBE (medium/heavy truck)	8880 WHIT Motorhome	
8682 MACK COE low-entry	8881 WHIT CBE (medium/heavy truck)	
(medium/heavy truck)	8882 WHIT COE low-entry (medium/heavy	
8683 MACK COE high-entry	truck)	
• •	,	
(medium/heavy truck) 8684 MACK Unknown engine location (medium/heavy truck)	8883 WHIT COE high-entry (medium/heavy truck)	

1987 to 1990

88 White (Cont.) (WHIT)	98 Other Make ()
8884 WHIT Unknown engine location (medium/heavy truck) 8885 WHIT Bus 8886 WHIT Bus (flat front, front engine)	9800 Other Unknown 9897 Other Vehicle 9899 Other Unknown auto
8887 WHIT Bus (flat front, rear engine)	99 Unknown Make ()
8888 WHIT Other (truck) 8889 WHIT Unknown (truck) 8890 WHIT COE entry position unknown (medium/heavy truck) 8897 WHIT Other Vehicle 95 Other (truck or bus) ()	9900 Unknown (automobile/motored cycle/ light truck/ truck) 9969 Unknown (motored cycle) 9979 Unknown (SUV/light truck 9989 Unknown (truck) 9997 Unknown (e.g., snowmobile/
9501 Autocar 9502 Auto-Union-DKW 9503 Divco 9504 Western Star 9578 Other (SUV/light truck) 9588 Other (truck)	go-cart) 9999 Unknown (automobile)

(CHRY)

Vehicle Make/Vehicle Model (Continued)

1982 to 1986

The make data is concatenated with the model data to form the make-model variable. The first two digits identify the make the next two digits identify the model. If one needs to select cars based on make and model the variable of choice is VINA_MOD rather than MAK_MOD.

Variable = MAK_MOD

Element =

01 American Motors * (AMER * NOTE: Alliance/Encore (including L, DL	,	02 Jeep*	(AMER)
Limited) is coded under Renault (46)		03, Model 75.	eries are coded under Make
0101 AMER Rambler/American 0102 AMER Rebel/Matador		0298 AMER Other	•
		0299 AMER Unkno	own (automobile)
0103 AMER Ambassador		0200 AMER Unkno	own (JEEP)
0104 AMER Pacer			,
0105 AMER AMX		03 AM General	(AMGN)
0106 AMER Javelin			(**************************************
0107 AMER Hornet/Concord	0301 AMGN Dispatcher		
0108 AMER Spirit/Gremlin		0375 AMGN Dispa	
0109 AMER Eagle		0387 AMGN Bus (i	
0110 AMER SX4/Kammback		`	O ,
0172 AMER Espace (minivan)		0388 AMGN Other	` ,
0198 AMER Other (automobile)		0389 AMGN Unkno	,
0199 AMER Unknown (automobile	1	0397 AMGN Other	
O 133 AMEN OHKHOWH (autoHobile)	0398 AMGN Othe	,
		0399 AMGN Unkno	own (automobile)
02 Jeep*	(AMER)	0300 AMGN Unkno	own (AM GENERAL)
* Note that Jeep DJ-Series are coded under Make			

 Note that Jeep DJ-Series are coded under Make 03, Model 75.

0201 AMER CJ-2/CJ-3/CJ-4
0202 AMER CJ-5/CJ-6/CJ-7/CJ-8
0271 AMER Cherokee
0273 AMER Pickup
0276 AMER Wagoneer
0277 AMER Comanche
0278 AMER Other (SUV/light truck)
0279 AMER Unknown (SUV/light truck)

(Continued on Next Page)

06 Chrysler

1982 to 1986

06 Chrysler (Cont.)	(CHRY)	07 Dodge (Cont.)	(DODG)
0698 CHRY Other (automobile)		0782 DODG COE low-entry	
0699 CHRY Unknown (automob		(medium/heavy t	ruck)
(- ,	0783 DODG COE high-entry	,
07 Dodge	(DODG)	(medium/heavy t	ruck)
<u> </u>	(2020)	0784 DODG Unknown engine	
0701 DODG Dart		(medium/heavy t	
0702 DODG Coronet/Charger/N	/lagnum	0785 DODG Medium Bus (not	van-based)
0703 DODG Polara/Monaco	nagrium	0788 DODG Other (truck)	·
0704 DODG Royal Monaco		0789 DODG Unknown (truck)	
0705 DODG Challenger		0790 DODG COE, entry positi	on unknown
0706 DODG Aspen		(medium/heavy t	ruck)
0707 DODG Diplomat		0797 DODG Other Vehicle	
0708 DODG Omni		0798 DODG Other (automobile	e)
0709 DODG Mirada		0799 DODG Unknown (autom	
0710 DODG St. Regis		0700 DODG Unknown (DODGE	≣)
0711 DODG Aries (K)			
0712 DODG 400		08 Imperial	(CHRY)
0713 DODG RAMPAGE			
0714 DODG 600		0810 CHRY Imperial	
0715 DODG Daytona		0897 CHRY Other Vehicle	
0716 DODG Lancer		0898 CHRY Other (automobile))
0717 DODG Shadow		0899 CHRY Unknown (automobile)	
0732 DODG Arrow		`	•
0733 DODG Challenger (import)	09 Plymouth	(PLYM)
0734 DODG Colt			,
0735 DODG Conquest		0901 PLYM Valiant/Duster/Sca	amp
0743 DODG Colt pickup, Vista \	√an	0902 PLYM Satellite/Belveder	•
0771 DODG Ramcharger		0903 PLYM Fury	
0772 DODG Caravan		0904 PLYM Gran Fury	
0773 DODG D, W-Series Picku	p	0905 PLYM Barracuda	
0774 DODG Van		0906 PLYM Volare	
0777 DODG Dakota/D50		0907 PLYM Caravelle	
0778 DODG Other (SUV/light tr	,	0908 PLYM Horizon	
0779 DODG Unknown (SUV/lig		0911 PLYM Reliant (K)	
0781 DODG CBE (medium/hea	vy truck)	0913 PLYM Scamp \ ^	
		0917 PLYM Sundance	

1982 to 1986

09 Plymouth (Cont.) (PLYM)	12 Ford (Cont.) (FORD)
09 Plymouth (Cont.) (PLYM) 0931 PLYM Cricket 0932 PLYM Arrow 0933 PLYM Sapporo (import) 0934 PLYM Champ/Colt (import) 0935 PLYM Conquest 0971 PLYM Trailduster 0972 PLYM Voyager	12 Ford (Cont.) (FORD) 1232 FORD Fiesta 1233 FORD Laser 1270 FORD Bronco II 1271 FORD Bronco 1272 FORD Aerostar 1273 FORD F-Series pickup 1274 FORD Van
0974 PLYM Van (Voyager) 0977 PLYM Arrow pickup 0978 PLYM Other (SUV/light truck) 0979 PLYM Unknown (SUV/light truck) 0997 PLYM Other Vehicle 0998 PLYM Other (automobile) 0999 PLYM Unknown (automobile) 0900 PLYM Unknown (PLYMOUTH)	1275 FORD Van Derivative 1277 FORD Ranger 1278 FORD Other (SUV/light truck) 1279 FORD Unknown (SUV/light truck) 1281 FORD CBE (medium/heavy truck) 1282 FORD COE low-entry (medium/heavy truck) 1283 FORD COE high-entry (medium/heavy truck)
12 Ford (FORD) 1201 FORD Falcon 1202 FORD Fairlane 1203 FORD Mustang/Mustang II 1204 FORD Thunderbird 1205 FORD LTD II 1206 FORD LTD/Galaxy/Torino 1207 FORD Ranchero 1208 FORD Maverick 1209 FORD Pinto	1284 FORD Unknown engine location (medium/heavy truck) 1285 FORD Medium Bus 1288 FORD Other (truck) 1289 FORD Unknown (truck) 1290 FORD COE, entry position unknown 1297 FORD Other Vehicle 1298 FORD Other (automobile) 1299 FORD Unknown (automobile) 1200 FORD Unknown (FORD)
1210 FORD Torino/Gran Torino 1211 FORD Granada 1212 FORD Fairmont 1213 FORD Escort 1214 FORD EXP 1215 FORD Tempo 1216 FORD Crown Victoria 1217 FORD Taurus 1231 FORD English Ford	13 Lincoln (LINC) 1301 LINC Lincoln Continental 1302 LINC Mark 1311 LINC Versailles 1397 LINC Other Vehicle 1398 LINC Other (automobile) 1399 LINC Unknown (LINCOLN)

1982 to 1986

14 Mercury	(MERC)	18 Buick (Cont.)	(BUIC)
1402 MERC Cyclone		1831 BUIC Opel Kadette	
1403 MERC Capri-Domestic		1832 BUIC Opel Manta/1900	
1404 MERC Cougar		1833 BUIC Opel GT	
1405 MERC Cougar XR7		1834 BUIC Opel Isuzu	
1406 MERC Marquis/Monterey		1397 BUIC Other Vehicle	
1408 MERC Comet		1898 BUIC Other (automobile)	
1409 MERC Bobcat		1899 BUIC Unknown (automobile)	
1410 MERC Montego			
1411 MERC Montego		19 Cadillac	(CADI)
1412 MERC Zephyr			
1413 MERC Lynx		1903 CADI DeVille/Brougham	
1414 MERC LN7		1904 CADI Limousine	
1415 MERC Topaz		1905 CADI Eldorado	
1416 MERC Grand Marquis		1906 CADI Commercial Series	
1417 MERC Sable		1909 CADI Allante	
1431 MERC Capri - Import		1914 CADI Seville	
1433 MERC Pantera		1916 CADI Cimarron	
1434 MERC Merkur		1997 CADI Other Vehicle	
1435 MERC Scorpio		1998 CADI Other (automobile)	
1497 MERC Other Vehicle		1999 CADI Unknown (automobile)	
1498 MERC Other (automobile			
1499 MERC Unknown (automobil	e)	20 Chevrolet	(CHEV)
18 Buick	(BUIC)	2004 CLIEV Malibu/Chayalla	
		2001 CHEV Malibu/Chevelle	
1801 BUIC Regal/Century/Specia	ıl	2002 CHEV Caprice/Impala	
1802 BUIC LeSabre/Wildcat/Cent		2004 CHEV Corveir	
1803 BUIC Electra, Electra 225		2006 CHEV Corvair	
1805 BUIC Riviera		2007 CHEV El Camino	
1808 BUIC Apollo		2008 CHEV Nova 2009 CHEV Camaro	
1810 BUIC Regal			
1812 BUIC Skyhawk		2010 CHEV Monte Carlo	
1815 BUIC Skylark		2011 CHEV Vega	
1816 BUIC Skylark J/T		2012 CHEV Monza	
1817 BUIC Centruy A/T		2013 CHEV Chevette	
1818 BUIC Somerset		2015 CHEV Citation	
		2016 CHEV Cavalier	

1982 to 1986

20 Chevrolet (Cont.) (CHEV)	21 Oldsmobile (Cont.) (OLDS)
20 Chevrolet (Cont.) 2017 CHEV Celebrity 2019 CHEV Baretta/Corsica 2031 CHEV Spectrum (Isuzu-made) 2032 CHEV Nova (Toyota) 2033 CHEV Sprint 2070 CHEV Blazer S-10 2071 CHEV Blazer 2072 CHEV Astrovan 2073 CHEV C, K-Series pickup 2074 CHEV G-Series Van 2075 CHEV Van Derivatives 2078 CHEV Other (SUV/light truck) 2079 CHEV Unknown (SUV/light truck) 2081 CHEV CBE (medium/heavy truck) 2082 CHEV COE low-entry (medium/heavy truck) 2083 CHEV COE high-entry (medium/heavy truck) 2084 CHEV Unknown engine location	21 Oldsmobile (Cont.) 2112 OLDS Starfire 2115 OLDS Omega 2116 OLDS Firenza 2117 OLDS Ciera 2118 OLDS Calais 2197 OLDS Other Vehicle 2198 OLDS Other (automobile) 2199 OLDS Unknown (automobile) 22 Pontiac (PONT) 2201 PONT LeMans/Tempest 2202 PONT Bonneville/Cataline/Parisienne 2205 PONT Fiero 2208 PONT Ventura 2209 PONT Firebird/Trans Am 2210 PONT Grand Prix 2211 PONT Astre 2212 PONT Sunbird
(medium/heavy truck) 2085 CHEV BUS 2088 CHEV Other (truck) 2089 CHEV Unknown (truck) 2090 CHEV COE, entry position unknown 2097 CHEV Other Vehicle 2098 CHEV Other (automobile 2099 CHEV Unknown (automobile) 2000 CHEV Unknown (CHEVROLET)	2213 PONT T1000/1000 2215 PONT Phoenix 2216 PONT J-2000 2217 PONT 6000 2218 PONT Grand AM 2297 PONT Other Vehicle 2298 PONT Other (automobile) 2299 PONT Unknown (automobile)
21 Oldsmobile (OLDS)	23 GMC (GMC)
2101 OLDS Cutclass 2102 OLDS Delta 88 2103 OLDS Ninety-Eight 2105 OLDS Toronado 2106 OLDS Commercial Series	2307 GMC Caballero/Sprint 2370 GMC Jimmy S-15 2371 GMC Jimmy (full-size truck based) 2372 GMC Safari (minivan) 2373 GMC C, K-Series pickup 2374 GMC G Van/Vandura, Rally Van

1982 to 1986

23 GMC (Cont.) (GMC)	30 Volkswagen (Cont.) (VOLK)
2375 GMC Van Derivatives	3037 VOLK Dasher
2376 GMC Suburban	3038 VOLK Scirocco
2277 GMC S15	3039 VOLK The Thing
2378 GMC Other (SUV/light truck)	3040 VOLK Jetta
2379 GMC Unknown (SUV/light truck)	3041 VOLK Quantum
2381 GMC CBE (medium/heavy truck)	3042 VOLK Golf
2382 GMC COE low-entry (medium/heavy	3072 VOLK Rabbit pickup
truck)	3074 VOLK Van/Vanagon/Camper
2383 GMC COE high-entry (medium/heavy	3078 VOLK Other (SUV/light truck)
truck)	3079 VOLK Unknown (SUV/light truck)
2384 GMC Unknown engine location	3097 VOLK Other Vehicle
(medium/heavy truck)	3098 VOLK Other (automobile)
2385 GMC BUS	3099 VOLK Unknown (automobile)
2388 GMC Other (truck)	3000 VOLK Unknown (VOLKSWAGEN)
2389 GMC Unknown (truck)	
2390 GMC COE, entry position unknown	31 Alfa Romeo (ALFA)
(medium/heavy truck)	
2397 GMC Other Vehicle	3131 ALFA Spider
2398 GMC Other (automobile)	3132 ALFA Sports Sedan
2399 GMC Unknown (automobile)	3133 ALFA Sprint Veloce
2300 GMC Unknown (GMC)	3134 ALFA GTV-6
	3197 ALFA Other Vehicle
29 Other Domestic ()	3198 ALFA Other (automobile)
	3199 ALFA Unknown (automobile)
2901 Studebaker/Avanti	
2902 Checker	32 Audi (AUDI)
2998 Other (automobile)	
	3231 AUDI Super 90
30 Volkswagen (VOLK)	3232 AUDI 100
	3233 AUDI Fox
3031 VOLK Karmann Ghia	3234 AUDI 4000
3032 VOLK Beetle	3235 AUDI 5000
3033 VOLK Super Beetle	3236 AUDI Quattro
3034 VOLK 411/412	3297 AUDI Other Vehicle
3035 VOLK Squareback/Fastback	3298 AUDI Other (automobile)
3036 VOLK Rabbit	3299 AUDI Unknown (automobile)

1982 to 1986

3331 AUST Marina 3332 AUST America 3333 AUST Healey Sprite 3333 AUST Healey Sprite 3334 AUST Healey 3000 3538 NISS 710 3335 AUST Mini 3397 AUST Other Vehicle 3540 NISS Roadster (SPL 311/SRL 341) 3398 AUST Other (automobile) 3541 NISS PL 411/RL 411 3399 AUST Unknown (automobile) 3542 NISS Stanza 3543 NISS Sentra 344 BMW (BMW) (BMW) 3570 NISS MPV 3431 BMW 1600, 2002 3572 NISS Pickup 3572 NISS Pickup 3572 NISS Pickup 3572 NISS Pickup 3578 NISS Other (SUV/light truck) 3538 NISS COE (large truck) 3583 NISS COE (large truck) 3435 BMW 318i, 320i, 325E 3436 BMW 524i, 528i, 530i, 533i 3437 BMW 733i 3461 BMW 0-50cc 3462 BMW 51-124cc 3463 BMW 125-349cc 3465 BMW 350-449cc 3466 BMW 350-449cc 3466 BMW 350-749cc 3466 BMW 750cc or over 3469 BMW Unknown (cc) 3467 BMW Unknown (cc) 3468 BMW 750cc or over 3469 BMW Unknown (cc) 3467 BMW Other Vehicle 3467 BMW Other Vehicle 3634 FIAT Brava/131 3497 BMW Other Vehicle 3634 FIAT Brava/131 3634 FIAT Brava/131 3634 FIAT Brava/131 3634 FIAT Brava/131	33 Austin/Austin Healey	(AUST)	35 Nissan/Datsun (Cont.)	(NISS)
3332 AUST America 3333 AUST Healey Sprite 3333 AUST Healey Sprite 3334 AUST Healey 3000 3538 NISS 710 3335 AUST Mini 3539 NISS 810 Maxima 3397 AUST Other Vehicle 3540 NISS Roadster (SPL 311/SRL 341) 3398 AUST Unknown (automobile) 3541 NISS PL 411/RL 411 3399 AUST Unknown (automobile) 3542 NISS Stanza 3543 NISS Sentra 3543 NISS Sentra 3544 NISS Pulsar 3544 NISS Pulsar 3543 NISS Sentra 3543 NISS Pickup 3570 NISS MPV 3431 BMW 1600, 2002 3578 NISS Other (SUV/light truck) 3432 BMW Coupe 3578 NISS Other (SUV/light truck) 3433 BMW Bavaria Sedan 3583 NISS COE (large truck) 3435 BMW 318i, 320i, 325E 3436 BMW 524i, 528i, 530i, 533i 3437 BMW 733i 3599 NISS Unknown (automobile) 3599 NISS Unknown (automobile) 3599 NISS Unknown (parsun) 3599 NISS Unknown (Darsun) 3662 BMW 125-349cc 3663 BMW 125-349cc 3666 BMW 750cc or over 3663 BMW 124 Spider 3469 BMW Unknown (cc) 3633 FIAT Brava/131 3497 BMW Other Vehicle	_			
3333 AUST Healey Sprite 3334 AUST Healey 3000 3538 NISS 710 3335 AUST Mini 3397 AUST Other Vehicle 3540 NISS Roadster (SPL 311/SRL 341) 3398 AUST Unknown (automobile) 3541 NISS PL 411/RL 411 3399 AUST Unknown (automobile) 3542 NISS Stanza 3543 NISS Sentra 3544 NISS Pulsar 3544 NISS Pulsar 3570 NISS MPV 3431 BMW 1600, 2002 3572 NISS Pickup 3572 NISS Pickup 3578 NISS Other (SUV/light truck) 3583 NISS COE (large truck) 3434 BMW 630, 633 3435 BMW 318i, 320i, 325E 3436 BMW 524i, 528i, 530i, 533i 3437 BMW 733i 3461 BMW 0-50cc 3462 BMW 51-124cc 3463 BMW 125-349cc 3463 BMW 125-349cc 3464 BMW 350-449cc 3465 BMW 350-449cc 3465 BMW 350-449cc 3466 BMW 750cc or over 3469 BMW Unknown (cc) 3469 BMW Unknown (cc) 3469 BMW Unknown (cc) 3469 BMW Unknown (cc) 3464 BMW 350 (Coupe & Spyder)				
3334 AUST Healey 3000 3335 AUST Mini 3397 AUST Other Vehicle 3540 NISS Roadster (SPL 311/SRL 341) 3398 AUST Other (automobile) 3541 NISS PL 411/RL 411 3399 AUST Unknown (automobile) 3542 NISS Stanza 3543 NISS Pulsar 3544 NISS Pulsar 3570 NISS MPV 3431 BMW 1600, 2002 3432 BMW Coupe 3432 BMW Coupe 3433 BMW Bavaria Sedan 3434 BMW 630, 633 3435 BMW 318i, 320i, 325E 3436 BMW 524i, 528i, 530i, 533i 3437 BMW 733i 3461 BMW 0-50cc 3462 BMW 51-124cc 3463 BMW 125-349cc 3463 BMW 350-449cc 3465 BMW 350-449cc 3466 BMW 750cc or over 3469 BMW Unknown (cc) 3497 BMW Other Vehicle 3634 FIAT Brava/131 3497 BMW Other Vehicle 3634 FIAT Brava/131 3497 BMW Other Vehicle 3634 FIAT Brava/131 3699 NISS Uchara (FIAT)				
3335 AUST Mini 3397 AUST Other Vehicle 3540 NISS Roadster (SPL 311/SRL 341) 3398 AUST Other (automobile) 3541 NISS PL 411/RL 411 3599 AUST Unknown (automobile) 3542 NISS Stanza 3543 NISS Sentra 3544 NISS Pulsar 3540 NISS Other (SUV/light truck) 3541 NISS Pulsar 3540 NISS Pulsar 3540 NISS Other (SUV/light truck) 3541 NISS Pulsar 3540 NISS Pulsar 3540 NISS Pulsar 3540 NISS Other (SUV/light truck) 3541 NISS Pulsar 3540 NISS Pulsar 3540 NISS Other (SUV/light truck) 3541 NISS Pulsar 3540 NISS Pulsar 3540 NISS Other (SUV/light truck) 3541 NISS Pulsar 3540 NISS Pulsar 3540 NISS Other (SUV/light truck) 3541 NISS Pulsar 3540 NISS Other (SUV/light truck) 3541 NISS Pulsar 3541 NISS Pulsar 3542 NISS Pulsar 3540 NISS Other (SUV/light truck) 3541 NISS Pulsar 3542 NISS Other (SUV/light truck) 3541 NISS Pulsar 3542 NISS Other (SUV/light truck) 3545 NISS Other (SUV/light truck)				
3397 AUST Other Vehicle 3398 AUST Other (automobile) 3398 AUST Unknown (automobile) 3541 NISS PL 411/RL 411 3599 AUST Unknown (automobile) 3542 NISS Stanza 3543 NISS Sentra 3544 NISS Pulsar 3570 NISS MPV 3572 NISS Pickup 3578 NISS Other (SUV/light truck) 3578 NISS Other (SUV/light truck) 3579 NISS Unknown suv/light truck) 3583 NISS COE (large truck) 3435 BMW 318i, 320i, 325E 3436 BMW 524i, 528i, 530i, 533i 3437 BMW 733i 3461 BMW 0-50cc 3462 BMW 51-124cc 3463 BMW 125-349cc 3463 BMW 350-449cc 3465 BMW 350-449cc 3466 BMW 750cc or over 3469 BMW Unknown (cc) 3467 BMW Other Vehicle 3584 NISS Other (automobile) 3599 NISS Unknown (automobile) 3500 NISS Unknown (DATSUN) 3590 NISS Unknown (DATSUN)				
3398 AUST Other (automobile) 3399 AUST Unknown (automobile) 3542 NISS Stanza 3543 NISS Sentra 3544 NISS Pulsar 3570 NISS MPV 3431 BMW 1600, 2002 3572 NISS Pickup 3432 BMW Coupe 3578 NISS Other (SUV/light truck) 3433 BMW Bavaria Sedan 3434 BMW 630, 633 3435 BMW 318i, 320i, 325E 3436 BMW 524i, 528i, 530i, 533i 3437 BMW 733i 3448 BMW 0-50cc 3462 BMW 51-124cc 3463 BMW 125-349cc 3463 BMW 350-449cc 3465 BMW 350-449cc 3466 BMW 750cc or over 3469 BMW Unknown (cc) 3497 BMW Other Vehicle 3634 FIAT Brava/131 3497 BMW Other Vehicle 3634 FIAT Brava/131 3641 NISS PL 411/RL 411 3542 NISS Stanza 3543 NISS Cellor 3544 NISS Pulsar 3548 NISS Other (SUV/light truck) 3579 NISS Unknown suv/light truck) 3579 NISS Other Vehicle 3599 NISS Other (automobile) 3599 NISS Unknown (automobile) 3599 NISS Unknown (DATSUN) 3590 NISS Unknown (DATSUN)				
3399 AUST Unknown (automobile) 3542 NISS Stanza 3543 NISS Sentra 3548 NISS Pulsar 3570 NISS MPV 3570 NISS MPV 3572 NISS Pickup 3578 NISS Other (SUV/light truck) 3578 NISS Other (SUV/light truck) 3579 NISS Unknown suv/light truck) 3579 NISS Other Vehicle 3578 NISS Other (SUV/light truck) 3579 NISS Unknown suv/light truck) 3579 NISS Other Vehicle 3597 NISS Other (automobile) 3599 NISS Unknown (automobile) 3599 NISS Unknown (batsun)			•	L 341)
3543 NISS Sentra 3544 NISS Pulsar 3570 NISS MPV 3431 BMW 1600, 2002 3432 BMW Coupe 3433 BMW Bavaria Sedan 3434 BMW 630, 633 3435 BMW 318i, 320i, 325E 3436 BMW 524i, 528i, 530i, 533i 3461 BMW 0-50cc 3462 BMW 51-124cc 3463 BMW 125-349cc 3464 BMW 350-449cc 3465 BMW 450-749cc 3466 BMW 750cc or over 3469 BMW Unknown (cc) 3543 NISS Sentra 3544 NISS Pulsar 3570 NISS Other (SUV/light truck) 3579 NISS Unknown suv/light truck) 3583 NISS COE (large truck) 3599 NISS Other (automobile) 3599 NISS Unknown (automobile) 3599 NISS Unknown (DATSUN) 3500 NISS Unknown (DATSUN) 367 Fiat (FIAT) 3632 FIAT 124 (Coupe/Sedan) 3633 FIAT Brava/131 3634 FIAT Brava/131 3634 FIAT 850 (Coupe & Spyder)	` ,			
34 BMW (BMW) 3431 BMW 1600, 2002 3570 NISS MPV 3432 BMW Coupe 3578 NISS Other (SUV/light truck) 3433 BMW Bavaria Sedan 3579 NISS Unknown suv/light truck) 3434 BMW 630, 633 3583 NISS COE (large truck) 3435 BMW 318i, 320i, 325E 3597 NISS Other Vehicle 3436 BMW 524i, 528i, 530i, 533i 3599 NISS Other (automobile) 3437 BMW 733i 3599 NISS Unknown (automobile) 3461 BMW 0-50cc 3500 NISS Unknown (DATSUN) 3462 BMW 51-124cc 3646 BMW 350-449cc 3463 BMW 450-749cc 3631 FIAT 124 (Coupe/Sedan) 3466 BMW 750cc or over 3632 FIAT 124 Spider 3469 BMW Unknown (cc) 3633 FIAT Brava/131 3497 BMW Other Vehicle 3634 FIAT 850 (Coupe & Spyder)	3399 AUST Unknown (automobile)			
3570 NISS MPV 3431 BMW 1600, 2002 3432 BMW Coupe 3578 NISS Other (SUV/light truck) 3579 NISS Unknown suv/light truck) 3579 NISS Unknown suv/light truck) 3583 NISS COE (large truck) 3597 NISS Other Vehicle 3597 NISS Other Vehicle 3599 NISS Other (automobile) 3599 NISS Unknown (automobile) 3599 NISS Unknown (automobile) 3599 NISS Unknown (batsun) 3590 NISS Unknown (batsun)				
3431 BMW 1600, 2002 3432 BMW Coupe 3433 BMW Bavaria Sedan 3434 BMW 630, 633 3435 BMW 318i, 320i, 325E 3436 BMW 524i, 528i, 530i, 533i 3461 BMW 0-50cc 3462 BMW 51-124cc 3463 BMW 125-349cc 3464 BMW 350-449cc 3465 BMW 450-749cc 3466 BMW 750cc or over 3469 BMW Unknown (cc) 3578 NISS Other (SUV/light truck) 3579 NISS Unknown suv/light truck) 3583 NISS COE (large truck) 3597 NISS Other Vehicle 3598 NISS Other (automobile) 3599 NISS Unknown (automobile) 3590 NISS Unknown (DATSUN) 366 Fiat (FIAT)	34 BMW	(BMW)		
3432 BMW Coupe 3433 BMW Bavaria Sedan 3434 BMW 630, 633 3435 BMW 318i, 320i, 325E 3436 BMW 524i, 528i, 530i, 533i 3461 BMW 0-50cc 3462 BMW 51-124cc 3463 BMW 125-349cc 3464 BMW 350-449cc 3465 BMW 750cc or over 3466 BMW 750cc or over 3469 BMW Unknown (cc) 3497 BMW Other Vehicle 3578 NISS Other (SUV/light truck) 3579 NISS Unknown suv/light truck) 3583 NISS COE (large truck) 3597 NISS Other (automobile) 3598 NISS Other (automobile) 3599 NISS Unknown (automobile) 3500 NISS Unknown (DATSUN) 36 Fiat (FIAT)				
3432 BMW Coupe 3433 BMW Bavaria Sedan 3434 BMW 630, 633 3435 BMW 318i, 320i, 325E 3436 BMW 524i, 528i, 530i, 533i 3461 BMW 0-50cc 3462 BMW 51-124cc 3463 BMW 125-349cc 3464 BMW 350-449cc 3465 BMW 450-749cc 3466 BMW 750cc or over 3469 BMW Unknown (cc) 3578 NISS Other (SUV/light truck) 3579 NISS Unknown suv/light truck) 3583 NISS COE (large truck) 3597 NISS Other Vehicle 3598 NISS Other (automobile) 3599 NISS Unknown (automobile) 3500 NISS Unknown (DATSUN) 367 Fiat (FIAT) 3598 NISS Other (SUV/light truck) 3599 NISS Unknown suv/light truck) 3597 NISS Other Vehicle	3431 BMW 1600, 2002			
3433 BMW Bavaria Sedan 3434 BMW 630, 633 3435 BMW 318i, 320i, 325E 3436 BMW 524i, 528i, 530i, 533i 3461 BMW 0-50cc 3462 BMW 51-124cc 3463 BMW 125-349cc 3464 BMW 350-449cc 3465 BMW 450-749cc 3466 BMW 750cc or over 3469 BMW Unknown (cc) 3497 BMW Other Vehicle 3598 NISS Other (automobile) 3599 NISS Unknown (automobile) 3590 NISS Unknown (DATSUN) 36 Fiat (FIAT) 3631 FIAT 124 (Coupe/Sedan) 3632 FIAT 124 Spider 3633 FIAT Brava/131 3497 BMW Other Vehicle 3634 FIAT 850 (Coupe & Spyder)	,			
3434 BMW 630, 633 3435 BMW 318i, 320i, 325E 3436 BMW 524i, 528i, 530i, 533i 3437 BMW 733i 3461 BMW 0-50cc 3462 BMW 51-124cc 3463 BMW 125-349cc 3464 BMW 350-449cc 3465 BMW 450-749cc 3466 BMW 750cc or over 3469 BMW Unknown (cc) 3497 BMW Other Vehicle 3598 NISS Other (automobile) 3599 NISS Unknown (automobile) 3500 NISS Unknown (batsun) 36 Fiat (FIAT) 3631 FIAT 124 (Coupe/Sedan) 3632 FIAT 124 Spider 3633 FIAT Brava/131 3634 FIAT 850 (Coupe & Spyder)	•			()
3435 BMW 318i, 320i, 325E 3436 BMW 524i, 528i, 530i, 533i 3437 BMW 733i 3461 BMW 0-50cc 3462 BMW 51-124cc 3463 BMW 125-349cc 3464 BMW 350-449cc 3465 BMW 450-749cc 3466 BMW 750cc or over 3469 BMW Unknown (cc) 3497 BMW Other Vehicle 3598 NISS Other Vehicle 3598 NISS Unknown (automobile) 3599 NISS Unknown (DATSUN) 3699 NISS Unknown (DATSUN) 3699 NISS Unknown (DATSUN) 3600 NISS Unknown (DATSUN) 3600 NISS Unknown (DATSUN) 3610 FIAT 124 (Coupe/Sedan) 3631 FIAT 124 (Coupe/Sedan) 3632 FIAT 124 Spider 3633 FIAT Brava/131 3634 FIAT 850 (Coupe & Spyder)				
3436 BMW 524i, 528i, 530i, 533i 3437 BMW 733i 3461 BMW 0-50cc 3462 BMW 51-124cc 3463 BMW 125-349cc 3464 BMW 350-449cc 3465 BMW 450-749cc 3466 BMW 750cc or over 3469 BMW Unknown (cc) 3497 BMW Other Vehicle 3599 NISS Other (automobile) 3599 NISS Unknown (patsun) 3699 NISS Unknown (patsun) 3600 NISS Unknown (patsun) 361 Fiat (Fiat) 3631 FIAT 124 (Coupe/Sedan) 3632 FIAT 124 Spider 3633 FIAT Brava/131 3634 FIAT 850 (Coupe & Spyder)	· · · · · · · · · · · · · · · · · · ·			
3437 BMW 733i 3461 BMW 0-50cc 3462 BMW 51-124cc 3463 BMW 125-349cc 3464 BMW 350-449cc 3465 BMW 450-749cc 3466 BMW 750cc or over 3469 BMW Unknown (cc) 3469 BMW Other Vehicle 3500 NISS Unknown (automobile) 3500 NISS Unknown (patsun) 368 Fiat (FIAT) 369 NISS Unknown (automobile) 3500 NISS Unknown (patsun) 360 Fiat (FIAT) 367 FIAT 124 (Coupe/Sedan) 3632 FIAT 124 Spider 3633 FIAT Brava/131 3634 FIAT 850 (Coupe & Spyder)	· · · · · · · · · · · · · · · · · · ·			
3462 BMW 51-124cc 3463 BMW 125-349cc 3464 BMW 350-449cc 3465 BMW 450-749cc 3466 BMW 750cc or over 3469 BMW Unknown (cc) 3469 BMW Other Vehicle 3631 FIAT 124 (Coupe/Sedan) 3632 FIAT 124 Spider 3633 FIAT Brava/131 3497 BMW Other Vehicle 3634 FIAT 850 (Coupe & Spyder)	· · · · · · · · · · · · · · · · · · ·		,	
3463 BMW 125-349cc 3464 BMW 350-449cc 3465 BMW 450-749cc 3466 BMW 750cc or over 3469 BMW Unknown (cc) 3469 BMW Other Vehicle 3631 FIAT 124 (Coupe/Sedan) 3632 FIAT 124 Spider 3633 FIAT Brava/131 3634 FIAT 850 (Coupe & Spyder)	3461 BMW 0-50cc		3500 NISS Unknown (DATSUN)	
3464 BMW 350-449cc 3465 BMW 450-749cc 3631 FIAT 124 (Coupe/Sedan) 3466 BMW 750cc or over 3632 FIAT 124 Spider 3469 BMW Unknown (cc) 3633 FIAT Brava/131 3497 BMW Other Vehicle 3634 FIAT 850 (Coupe & Spyder)	3462 BMW 51-124cc			
3465 BMW 450-749cc 3631 FIAT 124 (Coupe/Sedan) 3466 BMW 750cc or over 3632 FIAT 124 Spider 3469 BMW Unknown (cc) 3633 FIAT Brava/131 3497 BMW Other Vehicle 3634 FIAT 850 (Coupe & Spyder)	3463 BMW 125-349cc		36 Fiat	(FIAT)
3466 BMW 750cc or over 3632 FIAT 124 Spider 3469 BMW Unknown (cc) 3633 FIAT Brava/131 3497 BMW Other Vehicle 3634 FIAT 850 (Coupe & Spyder)	3464 BMW 350-449cc			
3466 BMW 750cc or over 3632 FIAT 124 Spider 3469 BMW Unknown (cc) 3633 FIAT Brava/131 3497 BMW Other Vehicle 3634 FIAT 850 (Coupe & Spyder)	3465 BMW 450-749cc		3631 FIAT 124 (Coupe/Sedan)	
3497 BMW Other Vehicle 3634 FIAT 850 (Coupe & Spyder)	3466 BMW 750cc or over			
	3469 BMW Unknown (cc)		3633 FIAT Brava/131	
	3497 BMW Other Vehicle		3634 FIAT 850 (Coupe & Spyder)	
3498 BMW Other (automobile) 3635 FIAT 128	3498 BMW Other (automobile)			
3499 BMW Unknown automobile) 3636 FIAT X-1/9	3499 BMW Unknown automobile)		3636 FIAT X-1/9	
3400 BMW Unknown (BMW) 3637 FIAT Strada	3400 BMW Unknown (BMW)		3637 FIAT Strada	
3697 FIAT Other Vehicle			3697 FIAT Other Vehicle	
35 Nissan/Datsun (NISS) 3698 FIAT Other (automobile)	35 Nissan/Datsun	(NISS)	,	
3699 FIAT Unknown (automobile)			3699 FIAT Unknown (automobile)	
3531 NISS F-10	3531 NISS F-10			
3532 NISS 200 SX 37 Honda (HOND			37 Honda	(HOND
3533 NISS B210/210/1200				
	3534 NISS 240/260/280/300		3731 HOND Civic	

1982 to 1986

37 Honda (Cont.)	(HOND	39 Jaguar (Cont.)	(JAGU)
3732 HOND Accord 3733 HOND Prelude 3734 HOND 600		3997 JAGU Other Vehicle 3998 JAGU Other (automobile) 3999 JAGU Unknown (automobile	.)
3735 HOND Civic-Crx		3999 JAGO Olikilowii (autolilobile	;)
3736 HOND Acura		40 Lancia	(LNCI)
3761 HOND 0-50cc 3762 HOND 51-124cc		4004 I NOI Data Cadas // IDE	
3763 HOND 125-349cc		4031 LNCI Beta Sedan/HPE 4032 LNCI Beta Coupe/Zagato	
3764 HOND 350-449cc		4033 LNCI Scorpion	
3765 HOND 450-749cc 3766 HOND 750cc or over		4097 LNCI Other Vehicle	
3769 HOND Unknown (cc)		4098 LNCI Other (automobile) 4099 LNCI Unknown (automobile)	
3797 HOND Other Vehicle		4099 LINCT OTIKTIOWIT (automobile)	
3798 HOND Other (automobile) 3799 HOND Unknown (automobile	١	41 Mazda	(MAZD)
3700 HOND Unknown (HONDA))		
		4131 MAZD RX2 4132 MAZD RX3	
38 Isuzu	(ISU)	4132 MAZD RX3 4133 MAZD RX4	
2024 ICLLI Maula		4134 MAZD RX7	
3831 ISU I-Mark 3832 ISU Impulse		4135 MAZD GLC/323	
3833 ISU Aska		4136 MAZD Cosmo 4137 MAZD 626	
3870 ISU Trooper II		4138 MAZD 808	
3877 ISU P'up (Rodeo pickup)		4139 MAZD Mizer	
3878 ISU Other (SUV/light truck) 3879 ISU Unknown (SUV/light truc	k)	4140 MAZD R-100	
3897 ISU Other Vehicle)	(X)	4141 MAZD 618/616 4142 MAZD 1800	
3898 ISU Other (automobile)		4143 MAZD 1800 4143 MAZD 929	
3899 ISU Unknown (automobile)		4172 MAZD Pickup	
3800 ISU Unknown (ISUZU)		4178 MAZD Other (SUV/light truck	
20 Januar	/ IA CII)	4179 MAZD Unknown (SUV/light	truck)
39 Jaguar	(JAGU)		
3931 JAGU XJ-S Coupe		4198 MAZD Other (automobile) 4199 MAZD Unknown (automobile)	5)
3932 JAGU XJ6/XJ12 Sedan/Coup 3933 JAGU XK-E	e	4100 MAZD Unknown (MAZDA)	·)

1982 to 1986

42 Mercedes-Benz	(MERZ)	43 MG (Cont.)	(MG)
4231 MERZ 200/220/230/240	N/250/290/	4334 MG MGA	
		4335 MG TA/TC/TD/TF	
300 (Sedan and	o passeriger		
Coupe 'C' only)	2 Daggangar)	4336 MG MGC	
4232 MERZ 230 SL/280 SL (4397 MG Other Vehicle	
4233 MERZ 350 SL/450 SL/3		4398 MG Other (automobile)	
4234 MERZ 350 SLC/450 SL		4399 MG Unknown (automobile)	
4235 MERZ 300 SEL/280 SE			<u> </u>
4236 MERZ 450 SEL/380 SE		44 Peugeot	(PEUG)
SEL/500 SEC/4	20 SEL/560		
SEL/560 SEC		4431 PEUG 304	
4237 MERZ 380 SE/450 SE		4432 PEUG 403	
4238 MERZ 600/6.9 SEDAN		4433 PEUG 404	
4239 MERZ 190		4434 PEUG 505/504	
4275 MERZ Van Derivative		4435 PEUG 604	
4281 MERZ CBE (medium/he	•	4461 PEUG 0-50cc	
4282 MERZ COE low entry (medium/heavy		4462 PEUG 51-124cc	
truck)		4469 PEUG Unknown (cc)	
4283 MERZ COE high entry	(I)	4497 PEUG Other Vehicle	
(medium/heavy		4498 PEUG Other (automobile)	
4284 MERZ Unknown engine (medium/heavy		4499 PEUG Unknown (automobile	e)
4285 MERZ Medium Bus		45 Porsche	(PORS)
4288 MERZ Other (truck)		40 1 0100110	(1 0110)
4289 MERZ Unknown (truck)		4531 PORS 911	
4290 MERZ COE, entry posit		4531 FORS 911 4532 PORS 912/912E	
(medium/heavy	truck)	4532 PORS 912/912E 4533 PORS 914	
4297 MERZ Other Vehicle		4533 FORS 914 4534 PORS 924	
4298 MERZ Other (automobi		4534 PORS 924 4535 PORS 928	
4299 MERZ Unknown (auton	,		
4200 MERZ Unknown (MERC	EDES-BENZ)	4536 PORS 930/Turbo 4537 PORS 944	
		4537 PORS 944 4538 PORS 959	
43 MG	(MG)	4536 PORS 959 4597 PORS Other Vehicle	
	-		
4331 MG MG Midget		4598 PORS Other (automobile) 4599 PORS Unknown (automobile)	2)
4332 MG MGB		4599 FORS UNKNOWN (automobile	5)
4333 MG MGB GT			

1982 to 1986

46 Renault (RENA)	49 Toyota (TOYT)
4631 RENA LeCar 4632 RENA 10/Dauphine/Caravelle/R-8 4633 RENA 12 4634 RENA 15 4635 RENA 16 4636 RENA 17 4637 RENA R18i 4638 RENA Fuego 4639 RENA Alliance 4640 RENA Encore 4641 RENA Alpine 4697 RENA Other Vehicle 4698 RENA Other (automobile) 4699 RENA Unknown (automobile) 47 Saab (SAA) 4731 SAA 99/99E/900/9000 4732 SAA Sonnet 4733 SAA 95/96/97 4797 SAA Other Vehicle	4931 TOYT Corona 4932 TOYT Corolla 4933 TOYT Celica 4934 TOYT Celica Supra 4935 TOYT Cressida 4936 TOYT Crown 4937 TOYT Carina 4938 TOYT Tercel 4939 TOYT Starlet 4940 TOYT Camry 4941 TOYT MR2 4970 TOYT 4-Runner 4971 TOYT Landcruiser 4972 TOYT Mini-Van 4974 TOYT Chinook 4977 TOYT Pickup 4978 TOYT Other (SUV/light truck) 4779 TOYT Unknown (SUV/light truck) 4798 TOYT Other (automobile) 4999 TOYT Unknown (automobile)
4798 SAA Other (automobile) 4799 SAA Unknown (automobile)	4900 TOYT Unknown (TOYOTA) 50 Triumph (TRIU)
48 Subaru (SUBA)	
4831 SUBA FE/GF/DL/STD/GL/G/GLF 4832 SUBA Star 4833 SUBA 360 4843 SUBA Brat 4878 SUBA Other (SUV/light truck) 4879 SUBA Unknown (SUV/light truck) 4897 SUBA Other Vehicle 4898 SUBA Other (automobile) 4899 SUBA Unknown (automobile) 4800 SUBA Unknown (SUBARU)	5001 TRIU Spitfire 5002 TRIU GT6 5003 TRIU TR4 5004 TRIU TR6 5005 TRIU TR7/TR8 5036 TRIU Herald 5037 TRIU Stag 5061 TRIU 0-50cc 5062 TRIU 51-124cc 5063 TRIU 125-349cc

1982 to 1986

50 Triumph (Cont.)	(TRIU)	52 Mitsubishi	(MITS)
<u> </u>	(11110)		(
5064 TRIU 350-449cc		5231 MITS Starion	
5065 TRIU 450-749cc		5232 MITS Tredia	
5066 TRIU 750cc or more		5233 MITS Cordia	
5069 TRIU Unknown (cc)		5234 MITS Galant	
5097 TRIU Other Vehicle		5235 MITS Mirage	
5098 TRIU Other (automobile)		5270 MITS Montero	
5099 TRIU Unknown (automobile)		5272 MITS Mini-Van	
5000 TRIU Unknown (тrіимрн)		5277 MITS Pickup	
		5298 MITS Other (automobile)	
51 Volvo	(VOLV)	5299 MITS Unknown (automobile)	
	,	5200 MITS Unknown (MITSUBISHI)	
5131 VOLV 122			
5132 VOLV 142/144/145		53 Suzuki	(SUZI)
5133 VOLV 164			
5134 VOLV 242/244/245		5331 SUZI SA 310	
5135 VOLV 262/264/265		5361 SUZI 0-50cc	
5136 VOLV 1800		5362 SUZI 51-124cc	
5137 VOLV P-544		5363 SUZI 125-349cc	
5138 VOLV 760/780 GLE		5364 SUZI 350-449cc	
5139 VOLV 740 GLE		5365 SUZI 450-749cc	
5181 VOLV CBE (medium/heavy tr		5366 SUZI 750cc or over	
5182 VOLV COE low-entry (medius	m/heavy	5369 SUZI Unknown (cc)	
truck)		5370 SUZI SJ-410	
5183 VOLV COE high-entry		5397 SUZI Other Vehicle	
(medium/heavy truck)		5300 SUZI Unknown (SUZUKI)	
5184 VOLV Unknown engine locati			
(medium/heavy truck))	59 Other Import	()
5185 VOLV Medium Bus			
5188 VOLV Other (truck)		5931 Aston Martin	
5189 VOLV Unknown (truck)	len overn	5932 Bricklin	
5190 VOLV COE, entry position un		5933 Citroen	
(medium/heavy truck) 5197 VOLV Other Vehicle)	5934 Delorean	
5197 VOLV Other Verlicle 5198 VOLV Other (automobile)		5935 Ferrari	
5199 VOLV Unknown (automobile)		5936 Hillman	
5100 VOLV Unknown (volvo)		5937 Jensen	
orod volv originality (volvo)		5938 Lamborghini	

1982 to 1986

59 Other Import (Cont.) ()	61 Ducati (Cont.)	(DUCA)
5939 Lotus 5940 Maserati 5941 Morris	6169 DUCA Unknown (cc) 6197 DUCA Other Vehicle	
5942 Rolls Royce/Bentley	62 Harley-Davidson	(HD)
5943 Rover		
5944 Simca	6261 HD 0-50cc	
5945 Sunbeam 5946 TVR	6262 HD 51-124cc	
5946 TVR 5947 Daihatsu (Charade)	6263 HD 125-349cc	
5947 Damatsu (Charade) 5948 Desta (APV-utility)	6264 HD 350-449cc	
5949 Reliant (British)	6265 HD 450-749cc	
5950 Yugo	6266 HD 750cc and over	
5951 Hyundai	6269 HD Unknown (cc)	
5998 Other (automobile) (e.g.,	6297 HD Other Vehicle	
Morgan, Singer)	62 Kawasaki	(1/ 4 \4/1/)
	63 Kawasaki	(KAWK)
60 BSA (BSA)	6361 KAWK 0-50cc	
	6362 KAWK 51-124cc	
6061 BSA 0-50cc	6363 KAWK 125-349cc	
6062 BSA 51-124cc	6364 KAWK 350-449cc	
6063 BSA 125-349cc	6365 KAWK 450-749cc	
6064 BSA 350-449cc	6366 KAWK 750cc and over	
6065 BSA 450-749cc	6369 KAWK Unknown (cc)	
6066 BSA 750cc and over	6397 KAWK Other Vehicle	
6069 BSA Unknown (cc)		
6097 BSA Other Vehicle	64 Moto-Guzzi	(MOGU)
61 Ducati (DUCA)		
(2001)	6461 MOGU 0-50cc	
6161 DUCA 0-50cc	6462 MOGU 51-124cc	
6162 DUCA 51-124cc	6463 MOGU 125-349cc	
6163 DUCA I 125-349cc	6464 MOGU 350-449cc	
6164 DUCA 350-449cc	6465 MOGU 450-749cc	
6165 DUCA I 450-749cc	6466 MOGU 750cc and over 6469 MOGU Other (cc)	
6166 DUCA 750cc and over	6497 MOGU Other Vehicle	
	0797 MOGO Other Verlicle	

1982 to 1986

65 NORTON	(NORT)	80 Brockway (BR	OC)
<u> </u>	(110111)	- 20 Diodinay (Di	
6561 NORT 0-50cc		8080 BROC Motorhome	
6562 NORT 51-124cc		8081 BROC CBE (medium/heavy truck	()
6563 NORT 125-349cc		8082 BROC COE low-entry	•)
6564 NORT 350-449cc		(medium/heavy truck)	
6565 NORT 450-749cc		8083 BROC COE high-entry	
6566 NORT 750cc and over		(medium/heavy truck)	
6569 NORT Unknown (cc)		8084 BROC Unknown engine location	
6597 NORT Other Vehicle		(medium/heavy truck)	
		8085 BROC Bus	
67 Yamaha	(YAMA)	8086 BROC Bus (flat front, front engine	e)
Of Famana	(TAMA)	8087 BROC Bus (flat front, rear engine	,
6761 YAMA 0-50cc		8088 BROC Other (truck)	,
6762 YAMA 51-124cc		8089 BROC Unknown (truck)	
6763 YAMA 125-349cc		8090 BROC COE, entry position unknown	own
6764 YAMA 350-449cc		(medium/heavy truck)	
6765 YAMA 450-749cc		8097 BROC Other Vehicle	
6766 YAMA 750cc and over			
6769 YAMA Unknown (cc)		81 Diamond Reo or Reo (D	IAR)
6797 YAMA Other Vehicle		(2)	
0707 TAWAY OTHER VEHICLE		8180 DIAR Motorhome	
69 Other Motored Cycle	()	8181 DIAR CBE (medium/heavy truck)	
os other motored cycle	()	8182 DIAR COE low-entry	
6064 0 5000		(medium/heavy truck)	
6961 0-50cc 6962 51-124cc		8183 DIAR COE high-entry	
6963 125-349cc		(medium/heavy truck)	
6964 350-449cc		8184 DIAR Unknown engine location	
6965 450-749cc		(medium/heavy truck)	
6966 750cc and over		8185 DIAR Bus	
6969 Other (cc)		8186 DIAR Bus (flat front, front engine)
6997 Other Vehicle		8187 DIAR Bus (flat front, rear engine)	,
0997 Other verticle		8188 DIAR Other (truck)	
70 Manad	()	8189 DIAR Unknown (truck)	
70 Moped	()	8390 DIAR COE, entry position unknown	wn
7004 0.50		(medium/heavy truck)	
7061 0-50cc		8197 DIAR Other Vehicle	
7062 51-124cc			
7069 Unknown (cc)			

1982 to 1986

82 Freightliner or White Frelightliner	84 International Harvester (INTL)-(NAVI)
(FRHT)	
	8471 INTL Scout
8280 FRHT Motorhome	8473 INTL Pickup/Panel
8281 FRHT CBE (medium/heavy truck)	8475 INTL Multistop
8282 FRHT COE low-entry	8476 INTL Travellall
(medium/heavy truck)	8478 INTL Other (SUV/light truck)
8283 FRHT COE high-entry	8479 INTL Unknown (SUV/light truck)
(medium/heavy truck)	8480 INTL Motorhome
8284 FRHT Unknown engine location	8481 INTL CBE (medium/heavy truck)
(medium/heavy truck)	8482 INTL COE low-entry
8285 FRHT Bus	(medium/heavy truck)
8286 FRHT Bus (flat front, front engine)	8483 INTL COE high-entry
8287 FRHT Bus (flat front, rear engine)	(medium/heavy truck)
8288 FRHT Other (truck)	8484 INTL Unknown engine location
8289 FRHT Unknown (truck)	(medium/heavy truck)
8290 FRHT COE, entry position unknown	8485 INTL Bus (Conventional)
(medium/heavy truck)	8486 INTL Bus (flat front, front engine)
8297 FRHT Other Vehicle	8487 INTL Bus (flat front, rear engine)
0207 TRITI Othor Verhole	8488 INTL Other (truck)
83 FWD (FWD)	8489 INTL Unknown (truck)
03 FWD (FWD)	8490 INTL COE, entry position unknown
COCC FIND M. ()	(medium/heavy truck)
8380 FWD Motorhome	8497 INTL Other Vehicle
8381 FWD CBE (medium/heavy truck)	8400 INTL Unknown
8382 FWD COE low-entry	(INTERNATIONAL HARVESTER)
(medium/heavy truck)	(INTERNATIONAL HARVESTER)
8383 FWD COE high-entry	QE Kanwarth (KM)
(medium/heavy truck)	85 Kenworth (KW)
8384 FWD Unknown engine location	
(medium/heavy truck)	8580 KW Motorhome
8385 FWD Bus	8581 KW CBE (medium/heavy truck)
8386 FWD Bus (flat front, front engine)	8582 KW COE low-entry
8387 FWD Bus (flat front, rear engine)	(medium/heavy truck)
8388 FWD Other (truck)	8583 KW COE high-entry
8389 FWD Unknown (truck)	(medium/heavy truck)
8390 COE, entry position unknown	8584 KW Unknown engine location
(medium/heavy truck)	(medium/heavy truck)
8397 FWD Other Vehicle	

1982 to 1986

85 Kenworth (Cont.) (KW)	87 Peterbilt (Cont.) (PTRB)
8585 KW Bus 8586 KW Bus (flat front, front engine) 8587 KW Bus (flat front, rear engine) 8588 KW Other (truck) 8589 KW Unknown (truck) 8590 KW COE, entry position unknown (medium/heavy truck) 8597 KW Other Vehicle	8782 PTRB COE low-entry (medium/heavy truck) 8783 PTRB COE high-entry (medium/heavy truck) 8784 PTRB Unknown engine location (medium/heavy truck) 8785 PTRB Bus 8786 PTRB Bus (flat front, front engine) 8787 PTRB Bus (flat front, rear engine)
86 Mack (MACK)	8788 PTRB Other (truck)
8680 MACK Motorhome 8681 MACK CBE (medium/heavy truck) 8682 MACK COE low-entry (medium/heavy truck)	8789 PTRB Unknown (truck) 8790 PTRB COE, entry position unknown (medium/heavy truck) 8797 PTRB Other Vehicle
8683 MACK COE high-entry	88 White (WHIT)
(medium/heavy truck) 8684 MACK Unknown engine location	8880 WHIT Motorhome 8881 WHIT CBE (medium/heavy truck) 8882 WHIT COE low-entry
87 Peterbilt (PTRB)	8888 WHIT Other (truck)
8780 PTRB Motorhome 8781 PTRB CBE (medium/heavy truck)	8889 WHIT Unknown (truck) 8890 WHIT COE, entry position unknown (medium/heavy truck) 8897 WHIT Other Vehicle

1982 to 1986

95 Other (Truck or Bus)	()	99 Unknown Make	()
9501 Autocar 9502 Auto-Union-DKW 9503 Divco 9504 Western Star 9578 Other (SUV/light truck) 9588 Other (truck) 9597 Other Vehicle (bus)		9900 Unknown (as to aut motored cycle ligh truck) 9969 Unknown (motored 9979 Unknown (SUV/ligh 9989 Unknown (truck) 9999 Unknown (automob	t truck, or cycle) t truck)
98 Other Make	()	•	
9800 Unknown 9897 Other Vehicle 9899 Unknown (automobile))		

1975 to 1981

The make data is concatenated with the model data to form the make-model variable. The first digit or two identifies the make, the last two digits identifies the model. The early years of data had different values but have been changed to the values listed here. If one needs to select cars based on make and model the variable of choice is VINA_MOD rather than MAK_MOD.

Variable = MAK_MOD

Values =

01 American Motors	(AMER)	03 AM General	(AMGN)
101 AMER Rambler/American 102 AMER Rebel/Matador 103 AMER Ambassador 104 AMER Pacer 105 AMER AMX 106 AMER Javelin 107 AMER Hornet/Concord 108 AMER Spirit/Gremlin 109 AMER Eagle 110 AMER SX4/Kammback	(AWEK)	301 AMGN Dispatcher 375 AMGN Dispatcher (DJ-Series 387 AMGN Bus (rear engine) 388 AMGN Other (truck) 389 AMGN Unknown (truck) 398 AMGN Other (automobile) 399 AMGN Unknown (automobile) 300 AMGN Unknown (AM GENERA	s) AL)
198 AMER Other (automobile)		06 Chrysler	(CHRY)
199 AMER Unknown (automobile)		607 CHRY LeBaron 609 CHRY Cordoba	
02 Jeep	(AMER)	610 CHRY Newport/NewYorker	
		698 CHRY Other (automobile)	
201 AMER CJ-2/CJ-3/CJ-4		699 CHRY Unknown (automobile)
202 AMER CJ-5/CJ-6/CJ-7/CJ-8			
271 AMER Cherokee 273 AMER Pickup		07 Dodge	(DODG)
276 AMER Wagoneer 278 AMER Other (SUV/light truck) 279 AMER Unknown (SUV/light truck) 298 AMER Other (automobile) 299 AMER Unknown (automobile) 200 AMER Unknown (JEEP)	uck)	701 DODG Dart 702 DODG Coronet/Charger/Mag 703 DODG Polara/Monaco 704 DODG Royal Monaco 705 DODG Challenger 706 DODG Aspen	jnum

1975 to 1981

07 Dodge	(DODG)	09 Plymouth	(PLYM)
707 DODO Dintonot		OOA DI VIA Vallant/Dustan/Orana	
707 DODG Diplomat 708 DODG Omni		901 PLYM Valiant/Duster/Scamp	
709 DODG Omni 709 DODG Mirada		902 PLYM Satellite/Belvedere	
		903 PLYM Fury 904 PLYM Gran Fury	
710 DODG St. Regis 711 DODG Aries		905 PLYM Barracuda	
732 DODG Arrow		906 PLYM Volare	
		907 PLYM Caravelle	
733 DODG Challenger-Import 734 DODG Colt		908 PLYM Horizon	
734 DODG Coll 771 DODG Ramcharger		911 PLYM Reliant	
771 DODG Ramcharger 772 DODG D50/Colt Pickup		931 PLYM Cricket	
773 DODG D30/Golf Fickup		932 PLYM Arrow	
774 DODG Van		933 PLYM Sapporo	
778 DODG Vall 778 DODG Other (SUV/light truck)		934 PLYM Champ	
779 DODG Unknown (SUV/light truck)		971 PLYM Trailduster	
781 DODG CBE (medium/heavy tr	•	972 PLYM Arrow pickup	
782 DODG COE low-entry	ucity	974 PLYM Van (Voyager)	
(medium/heavy truck	1	978 PLYM Other (SUV/light truck)	
783 DODG COE high-entry	•/	979 PLYM Unknown (SUV/light tru	ıck)
(medium/heavy truck)	998 PLYM Other (automobile)	1011)
784 DODG Unknown engine locati	,	999 PLYM Unknown (automobile)	
(medium/heavy truck		900 PLYM Unknown (PLYMOUTH)	
785 DODG Medium Bus (not van-b	,	(-2	
788 DODG Other (truck)	oucou,	12 Ford	(FORD)
789 DODG Unknown (truck)		121010	(I OND)
798 DODG Other (automobile)		1201 FORD Falcon	
799 DODG Other (automobile)		1201 FORD Faicon 1202 FORD Fairlane	
700 DODG Unknown (DODGE)		1203 FORD Mustang/Mustang II	
(,		1203 FORD Mustarig/Mustarig II 1204 FORD Thunderbird	
08 Imperial	(CHRY)	1204 FORD Thunderbild 1205 FORD LTD II	
	-	1206 FORD LTD/Galaxy/Custom	
810 CHRY Imperial		1207 FORD Ranchero	
898 CHRY Other (automobile)		1208 FORD Maverick	
899 CHRY Unknown (automobile)		1209 FORD Pinto	

1975 to 1981

12 Ford (Cont.)	(FORD)	14 Mercury	(MERC)
1210 FORD Torino/Gran Torino		1402 MERC Cyclone	
1211 FORD Granada		1403 MERC Capri-Domestic	
1212 FORD Fairmont		1404 MERC Cougar	
1213 FORD Escort		1405 MERC Cougar XR7	
1231 FORD English Ford		1406 MERC Marquis/Monterey	
1232 FORD Fiesta		1408 MERC Comet	
1233 FORD Pantera		1409 MERC Bobcat	
1271 FORD Bronco		1410 MERC Montego	
1272 FORD Courier Pickup		1411 MERC Monarch	
1273 FORD F-Series Pickup		1412 MERC Zephyr	
1274 FORD Van		1413 MERC Lynx	
1275 FORD Van derivative		1431 MERC Capri-Import	
1278 FORD Other (SUV/light truck		1498 MERC Other (automobile)	
1279 FORD Unknown (SUV/light tr	uck)	1499 MERC Unknown (automobile	!)
1281 FORD CBE (medium/heavy t	ruck)		
1282 FORD COE low-entry		18 Buick	(BUIC)
(medium/heavy truck)		
1283 FORD COE high-entry		1801 BUIC Regal/Century/Special	
(medium/heavy truck		1802 BUIC LeSabre/Wildcat/Centu	ırion
1284 FORD Unknown engine locat	ion	1803 BUIC Electra, Electra 225	
(medium/heavy truck)	1805 BUIC Riviera	
1285 FORD Medium Bus		1808 BUIC Apollo	
1288 FORD Other (truck)		1812 BUIC Skyhawk	
1289 FORD Unknown (truck)		1815 BUIC Skylark	
1298 FORD Other (automobile)		1831 BUIC Opel Kadette	
1299 FORD Unknown (automobile)	1832 BUIC Opel Manta/1900	
1200 FORD Unknown (FORD)		1833 BUIC Opel GT	
		1834 BUIC Opel Isuzu	
13 Lincoln	(LINC)	1898 BUIC Other (automobile)	
	(- /	1899 BUIC Unknown (automobile)	
1301 LINC Continental		1000 Dolo Officiowii (automobile)	
1302 LINC Mark		40 Codillos	(CADI)
1311 LINC Versailles		19 Cadillac	(CADI)
1398 LINC Other (automobile)		4000 OADID \////	
1399 LINC Unknown (automobile)		1903 CADI DeVille/Brougham	
1000 En 10 Officiown (actornobile)		1904 CADI Limousine	
		1905 CADI Eldorado	

1975 to 1981

19 Cadillac (Cont.)	(CADI)	20 Chevrolet (Cont.)	(CHEV)
1906 CADI Commercial Series		2084 CHEV Unknown engine loca	ation
1914 CADI Seville		(medium/heavy truc	
1916 CADI Cimarron		2085 CHEV Bus	11)
1998 CADI Other (automobile)		2088 CHEV Other (truck)	
1999 CADI Unknown (automobile))	2089 CHEV Unknown (truck)	
		2098 CHEV Other (automobile)	
20 Chevrolet	(CHEV)	2099 CHEV Unknown (automobile	
		2000 CHEV Unknown (CHEVROLE	ET)
2001 CHEV Malibu/Chevelle			
2002 CHEV Caprice/Impala		21 Oldsmobile	(OLDS)
2004 CHEV Corvette			
2006 CHEV Corvair		2101 OLDS Cutlass	
2007 CHEV El Camino		2102 OLDS Delta 88	
2008 CHEV Nova		2103 OLDS Ninety-Eight	
2009 CHEV Camaro		2105 OLDS Toronado	
2010 CHEV Monte Carlo		2106 OLDS Commercial Series 2112 OLDS Starfire	
2011 CHEV Vega 2012 CHEV Monza		2112 OLDS Staffie 2115 OLDS Omega	
2013 CHEV Monza		2198 OLDS Other (automobile)	
2015 CHEV Citation		2199 OLDS Unknown (automobile)	<u>2)</u>
2016 CHEV Cavalier		2100 GESG CHIMIOWII (actornosii	3)
2071 CHEV Blazer		22 Pontiac	(PONT)
2072 CHEV LUV pickup		ZZ I Olido	(1 0111)
2073 CHEV C, K-Series pickup		2201 PONT LeMans/Tempest	
2074 CHEV G-Series Van		2202 PONT Bonneville, Catalina	
2075 CHEV Van Derivatives		2208 PONT Ventura	
2076 CHEV Sururban		2209 PONT Firebird/Trans Am	
2078 CHEV Other (SUV/light truck		2210 PONT Grand Prix	
2079 CHEV Unknown (SUV/light t		2211 PONT Astra	
2081 CHEV CBE (medium/heavy	truck)	2212 PONT Sunbird	
2082 CHEV COE low-entry	~ \	2215 PONT Phoenix	
(medium/heavy truck 2083 CHEV COE high-entry	()	2216 PONT J-2000	
(medium/heavy truck	()	2298 PONT Other (automobile	,
(inicalani/nicavy truck	' /	2299 PONT Unknown (automobile	9)

1975 to 1981

23 GMC	(GMC)	30 Volkswagen	(VOLK)
2207 CMC Caballara/Sprint		3007 VOLK Dasher	
2307 GMC Caballero/Sprint		3008 VOLK Scirocco	
2371 GMC Jimmy			
2373 GMC C, K-Series Pickup		3009 VOLK The Thing	
2374 GMC G Van/Vandura, Rally Va	arı	3010 VOLK Jetta	
2375 GMC Van Derivatives		3072 VOLK Rabbit pickup	_
2376 GMC Suburban		3074 VOLK Van/Vanagon/Campe	
2378 GMC Other (SUV/light truck)	1-1	3078 VOLK Other (SUV/light truck	
2379 GMC Unknown (SUV/light truck		3079 VOLK Unknown (SUV/light to	ruck)
2381 GMC CBE (medium/heavy truc	ck)	3098 VOLK Other (automobile)	
2382 GMC COE low-entry		3099 VOLK Unknown (automobile	
(medium/heavy truck)		3000 VOLK Unknown (VOLKSWAG	EN)
2383 GMC COE high-entry			
(medium/heavy truck)		31 Alfa Romeo	(ALFA)
2384 GMC Unknown engine location	1		
(medium/heavy truck)		3101 ALFA Spider	
2385 GMC Bus		3102 ALFA Sports Sedan	
2388 GMC Other (truck)		3103 ALFA Sprint Veloce	
2389 GMC Unknown (truck)		3198 ALFA Other (automobile	
2398 GMC Other (automobile)		3199 ALFA Unknown (automobile)	١
2399 GMC Unknown (automobile)		O 100 MEI M OTIMIOWIT (datorilobilo)	,
2300 GMC Unknown (GMC)		22 Ad:	(ALIDI)
		32 Audi	(AUDI)
Other Domestic (-)	0004 AUDI 0	
•		3201 AUDI Super 90	
2901 Studebaker/Avanti		3202 AUDI 100	
2902 Checker		3203 AUDI Fox	
2998 Other (automobile)		3204 AUDI 4000	
2556 Strict (datornosiic)		3205 AUDI 5000	
20 Valkowagan (V	VOL K	3298 AUDI Other (automobile)	
30 Volkswagen (V	VOLK)	3299 AUDI Unknown (automobile)	
2224 1/214/4			
3001 VOLK Karmann Ghia		33 Austin/Austin Healey	(AUST)
3002 VOLK Beetle			
3003 VOLK Super Beetle		3301 AUST Marina	
3004 VOLK 411/412		3302 AUST America	
3005 VOLK Squareback/Fastback		3303 AUST Healey Sprite	
3006 VOLK Rabbit		3304 AUST Healey 3000	

1975 to 1981

33 Austin/Austin Healey	(AUST)	35 Datsun (Cont.)	(DATS)
3305 AUST Mini 3398 AUST Other (automobile)		3511 DATS PL 411/RL 411 3572 DATS Pickup	
3399 AUST Unknown (automobile)	3578 DATS Other (SUV/light truck 3579 DATS Unknown (SUV/light t	
34 BMW	(BMW)	3598 DATS University (automobile)	
3401 BMW 1600, 2002 3402 BMW Coupe		3599 DATS Unknown (automobile 3500 DATS Unknown (DATSUN)	··)
3403 BMW Bavaria Sedan		36 Fiat	(FIAT)
3404 BMW 630, 633 3405 BMW 320i 3406 BMW 528i, 530i 3407 BMW 733i 3461 BMW 0-50 cc 3462 BMW 51-124 cc 3463 BMW 125-349 cc 3464 BMW 350-449 cc 3465 BMW 450-749 cc 3466 BMW 750 cc or over 3469 BMW Unknown (cc) 3498 BMW Other (automobile) 3499 BMW Unknown (automobile) 3400 BMW Unknown (BMW)		3601 FIAT 124 (Coupe/Sedan) 3602 FIAT 124 (Spider) 3603 FIAT Brava/131 3604 FIAT 850 (Coupe/Spyder) 3605 FIAT 128 3606 FIAT X-1/9 3607 FIAT Strada 3698 FIAT Other (automobile) 3699 FIAT Unknown (automobile)	(HOND)
35 Datsun	(DATS)	3702 HOND Accord 3703 HOND Prelude	
	(/	3704 HOND 600	
3501 DATS F-10		3761 HOND 0-50 cc	
3502 DATS 200 SX		3762 HOND 51-124 cc	
3503 DATS B210/210/1200 3504 DATS 240/260/280		3763 HOND 125-349 cc 3764 HOND 350-449 cc	
3505 DATS 310		3765 HOND 450-749 cc	
3506 DATS 510		3766 HOND 750 cc or over	
3507 DATS 610		3769 HOND Unknown (cc)	
3508 DATS 710		3798 HOND Other (automobile)	- \
3509 DATS 810 3510 DATS Roadster (SPL 311/SI	RL 311)	3799 HOND Unknown (automobile 3700 HOND Unknown (HONDA)	9)

1975 to 1981

38 Isuzu	(ISU)	41 Mazda	(MAZD)
3801 ISU Gemini 3872 ISU Rodeo (pickup) 3878 ISU Other (SUV/light truck) 3879 ISU Unknown (SUV/light truck) 3898 ISU Other (automobile) 3899 ISU Unknown (automobile) 3800 ISU Unknown (ISUZU)	·	4111 MAZD 618/616 4112 MAZD 1800 4172 MAZD Pickup 4178 MAZD Other (SUV/light tr 4179 MAZD Unknown (SUV/light) 4198 MAZD Other (automobile) 4199 MAZD Unknown (automobile) 4100 MAZD Unknown (MAZDA)	ht truck)
39 Jaguar	(JAGU)	42 Mercedes-Benz	(MERZ)
3901 JAGU XJ-S Coupe 3902 JAGU XJ6/XJ12 Sedan/Coup 3903 JAGU XK-E 3998 JAGU Other (automobile) 3999 JAGU Unknown (automobile) 40 Lancia 4001 LNCI Beta Sedan/HPE 4002 LNCI Beta Coupe/Zagato 4003 LNCI Scorpion 4098 LNCI Other (automobile) 4099 LNCI Unknown (automobile)		4201 MERZ 200/220/230/240/2 (Sedan and 5-passenger Coupe 4202 MERZ 230 SL/280 SL (2-) 4203 MERZ 350 SL/450 SL/380 4204 MERZ 350 SLC/450 SLC/ 4205 MERZ 350 SEL/280 SEL 4206 MERZ 450 SEL/380 SEL 4207 MERZ 450 SE 4208 MERZ 600/6.9 Sedan 4281 MERZ CBE (medium/hear 4282 MERZ COE low-entry (medium/heavy tru 4283 MERZ COE high-entry	e "C" only) passenger)) SL /380 SLC vy truck)
41 Mazda	(MAZD)	(medium/heavy tru	
4101 MAZD RX2 4102 MAZD RX3 4103 MAZD RX4 4104 MAZD RX7 4105 MAZD GLC 4106 MAZD Cosmo 4107 MAZD 626 4108 MAZD 808 4109 MAZD Mizer 4110 MAZD R-100		(medium/heavy tro (medium/heavy tro 4285 MERZ Medium Bus 4288 MERZ Other (truck) 4289 MERZ Unknown (truck) 4298 MERZ Other (automobile) 4299 MERZ Unknown (automobile) 4200 MERZ Unknown (MERCED	uck) bile)

1975 to 1981

4603 RENA 12

43 MG	(MG)	46 Renault (Cont.)	(RENA)
4301 MG MG Midget 4302 MG MGB 4303 MG MGB-GT 4304 MG MGA 4305 MG TA/TC/TD/TF 4306 MG MGC 4398 MG Other (automobile) 4399 MG Unknown (automobile)		4604 RENA 15 4605 RENA 16 4606 RENA 17 4607 RENA RI8i 4698 RENA Other (automobile) 4699 RENA Unknown (automobile)	e) (SAA)
44 Peugeot	(PEUG)	4701 SAA 99/99E/900	
4401 PEUG 304 4402 PEUG 403 4403 PEUG 404 4404 PEUG 505/504 4405 PEUG 604 4498 PEUG Other (automobile) 4499 PEUG Unknown (automobile))	4702 SAA Sonnet 4703 SAA 95/96/97 4772 SAA Pickup 4774 SAA Chinook 4778 SAA Other (SUV/light truck) 4779 SAA Unknown (SUV/light truck) 4798 SAA Other (automobile) 4799 SAA Unknown (automobile)	uck)
45 Porsche	(PORS)	48 Subaru	(SUBA)
4501 PORS 911 4502 PORS 912/912E 4503 PORS 914 4504 PORS 924 4505 PORS 928 4506 PORS 930/Turbo 4598 PORS Other (automobile) 4599 PORS Unknown (automobile))	4801 SUBA FE/GF/DL/STD/GL/G 4802 SUBA Star 4803 SUBA 360 4872 SUBA Brat 4878 SUBA Other (SUV/light truck 4879 SUBA Unknown (SUV/light tal 4898 SUBA Other (automobile) 4899 SUBA Unknown (automobile)	<) :ruck)
46 Renault	(RENA)		
4601 RENA LeCar 4602 RENA 10/Dauphine/Caravell	e/R-8		

1975 to 1981

49 Toyota (Cont.)	(TOYT)	51 Volvo (Cont.)	(VOLV)
4901 TOYT Corona		5102 VOLV 142/144/145	
4902 TOYT Corolla		5102 VOLV 142/144/143	
4903 TOYT Celica		5104 VOLV 242/244/245	
4904 TOYT Celica Supra		5105 VOLV 262/264/265	
4905 TOYT Cressida		5106 VOLV 1800	
4906 TOYT Crown		5107 VOLV P-544	
4907 TOYT Carina		5181 VOLV CBE (medium/heavy t	ruck)
4908 TOYT Tercel		5182 VOLV COE low-entry	. 4.0.1.
4909 TOYT Starlet		(medium/heavy truck)
4971 TOYT Land Cruiser		5183 VOLV COE high-entry	,
4998 TOYT Other (automobile)		(medium/heavy truck)
4999 TOYT Unknown (automobile)		5184 VOLV Unknown engine locat	
4900 TOYT Unknown (TOYOTA)		(medium/heavy truck	
,		5185 VOLV Medium Bus	,
50 Triumph	(TRIU)	5188 VOLV Other (truck)	
	(1111)	5189 VOLV Unknown (truck)	
5001 TRUI Spitfire		5198 VOLV Other (automobile)	
5002 TRUI GT6		5199 VOLV Unknown (automobile)	
5003 TRUI TR4		5100 VOLV Unknown (volvo)	
5004 TRUI TR6			
5005 TRUI TR7/TR8		59 Other Import	()
5006 TRUI Herald			
5007 TRUI Stag		5931 Aston Martin	
5061 TRUI 0-50 cc		5932 Bricklin	
5062 TRUI 51-124 cc		5933 Citroen	
5063 TRUI 125-349 cc		5934 DeLorean	
5064 TRUI 350-449 cc		5935 Ferrari	
5065 TRUI 450-749 cc		5936 Hillman	
5066 TRUI 750 cc or more		5937 Jensen	
5069 TRUI Unknown (cc)		5938 Lamborghini	
5098 TRUI Other (automobile)		5939 Lotus	
5099 TRUI Unknown (automobile)		5940 Maserati	
5000 TRUI Unknown (TRIUMPH)		5941 Morris	
		5942 Rolls-Royce/Bentley	
51 Volvo	(VOLV)	5943 Rover	
		5944 Simca	
5101 VOLV 122		5945 Sunbeam	

1975 to 1981

59 Other Import (Cont.)	()	63 Kawasaki	(KAWK)
5946 TVR		6361 KAWK 0-50 cc	
5998 Other (automobile) (e.a	6362 KAWK 51-124 cc	
Morgan, Singer)	(9-,	6363 KAWK 125-349 cc	
334, 2 32,		6364 KAWK 350-449 cc	
60 BSA	(BSA)	6365 KAWK 450-749 cc	
00 2071	(50/1)	6366 KAWK 750 cc and over	
6061 BSA 0-50 cc		6369 KAWK Unknown (cc)	
6062 BSA 51-124 cc			
6063 BSA 125-349 cc		64 Moto Guzzi	(MOGU)
6064 BSA 350-449 cc			,
6065 BSA 450-749 cc		6461 MOGU 0-50 cc	
6066 BSA 750 cc and over		6462 MOGU 51-124 cc	
6069 BSA Unknown (cc)		6463 MOGU 125-349 cc	
,		6464 MOGU 350-449 cc	
61 Ducati	(DUCA)	6465 MOGU 450-749 cc	
	(= = = = -)	6466 MOGU 750 cc and over	
6161 DUCA 0-50 cc		6469 MOGU Unknown (cc)	
6162 DUCA 51-124 cc			
6163 DUCA 125-349 cc		65 Norton	(NORT)
6164 DUCA 350-449 cc			
6165 DUCA 450-749 cc		6561 NORT 0-50 cc	
6166 DUCA 750 cc and over		6562 NORT 51-124 cc	
6169 DUCA Unknown (cc)		6563 NORT 125-349 cc	
,		6564 NORT 350-449 cc	
62 Harley-Davidson	(HD)	6565 NORT 450-749 cc	
<u></u>	()	6566 NORT 750 cc and over	
6261 HD 0-50 cc		6569 NORT UNKNOWN (cc)	
6262 HD 51-124 cc			
6263 HD 125-349 cc		66 Suzuki	(SUZI)
6264 HD 350-449 cc			· ·
6265 HD 450-749 cc		6661 SUZI 0-50 cc	
6266 HD 750 cc and over		6662 SUZI 51-124 cc	
6269 HD Unknown (cc)		6663 SUZI 125-349 cc	
` '		6664 SUZI 350-449 cc	

1975 to 1981

66 Suzuki (Cont.)	(SUZI)	80 Brockway	(BROC)
6665 SUZI 450-749 cc 6666 SUZI 750 cc and over 6669 SUZI Unknown (cc)		8083 BROC COE high-entry (medium/heavy truck 8084 BROC Unknown engine loca (medium/heavy truck	tion
67 Yamaha	(YAMA)	8085 BROC Bus	
6761 YAMA 0-50 cc 6762 YAMA 51-124 cc 6763 YAMA 125-349 cc 6764 YAMA 350-449 cc		8086 BROC Bus (flat front, front en 8087 BROC Bus (flat front, rear en 8088 BROC Other (truck) 8089 BROC Unknown (truck)	
6765 YAMA 450-749 cc		81 Diamond Reo	(DIAR)
6766 YAMA 750 cc and over 6769 YAMA Unknown (cc)		8180 DIAR Motorhome 8181 DIAR CBE (medium/heavy tr	·uck)
69 Other Motored Cycle	()	8182 DIAR COE low-entry	.\
6961 0-50 cc 6962 51-124 cc 6963 125-349 cc 6964 350-449 cc 6965 450-749 cc 6966 750 cc and over 6969 unknown (cc)		(medium/heavy truck 8183 DIAR COE high-entry (medium/heavy truck 8184 DIAR Unknown engine locati (medium/heavy truck 8185 DIAR Bus 8186 DIAR Bus (flat front, front eng 8187 DIAR Bus (flat front, rear eng 8188 DIAR Other (truck) 8189 DIAR Unknown (truck)	(i) ion (i) gine)
70 Moped	()	o ros Birat Gridiowii (a dok)	
7061 0-50 cc 7062 51-124 cc 7069 Unknown (cc) 80 Brockway 8080 BROC Motorhome 8081 BROC CBE (medium/heavy 8082 BROC COE low-entry (medium/heavy truck		8280 FRHT Motorhome 8281 FRHT CBE (medium/heavy t 8282 FRHT COE low-entry (medium/heavy truck 8283 FRHT COE high-entry (medium/heavy truck	(FRHT)

1975 to 1981

-		
82 Freightliner or White Freightliner (Cont.) (FRHT)	84 International Harvester (Cont.) (INTL)	
()	8483 INTL COE high-entry	
8284 FRHT Unknown engine location	(medium/heavy truck)	
(medium/heavy truck)8285	8484 INTL Unknown engine location	
FRHT Bus	(medium/heavy truck)	
8286 FRHT Bus (flat front, front engine)	8485 INTL Bus	
8287 FRHT Bus (flat front, front engine)	8486 INTL Bus (flat front, front engine)	
8288 FRHT Other (truck)	8487 INTL Bus (flat front, rear engine)	
8289 FRHT Unknown (truck)	8488 INTL Other (truck)	
0209 FRITT OTIKITOWIT (truck)	8489 INTL Unknown (truck)	
OO FIAID (FIAID)	8400 INTL Unknown (INTERNATIONAL	
83 FWD (FWD)	HARVESTER)	
	HARVESTER)	
8380 BWD Motorhome	OF Manuscrib (MAN)	
8381 BWD CBE (medium/heavy truck)	85 Kenworth (KW)	
8382 BWD COE low-entry (medium/heavy		
truck)	8580 KW INTL Motorhome	
8383 BWD COE high-entry (medium/heavy	8581 KW CBE (medium/heavy truck)	
truck)	8582 KW COE low-entry (medium/heavy	
8384 BWD Unknown engine location	truck)	
(medium/heavy truck)	8583 KW COE high-entry (medium/heavy	
8385 BWD Bus	truck)	
8386 BWD Bus (flat front, front engine)	8584 KW Unknown engine location	
8387 BWD Bus (flat front, rear engine)	(medium/heavy truck)	
8388 BWD Other (truck)	8585 KW Bus	
8389 BWD Unknown (truck)	8586 KW Bus (flat front, front engine)	
-	8587 KW Bus (flat front, rear engine)	
84 International Harvester (INTL)	8588 KW Other (truck)	
	8589 KW Unknown (truck)	
8471 INTL Scout		
8473 INTL Pickup/Panel	86 Mack (MACK)	
8475 INTL Multistop		
8476 INTL Travellall	8680 MACK Motorhome	
8478 INTL Other (SUV/light truck)	8681 MACK CBE (medium/heavy truck)	
8479 INTL Unknown (SUV/light truck)	8682 MACK COE low-entry	
8480 INTL Motorhome	(medium/heavy truck)	
8481 INTL CBE (medium/heavy truck)	,	
8482 INTL COE low-entry (medium/		
heavy truck)		
: , ,		

1975 to 1981

86 Mack (Cont.)	(MACK)	88 White (Cont.)	(WHIT)
8683 MACK COE high-entry (medium/heavy truck	()	8883 WHIT COE high-entry (medium/heavy truck	()
8684 MACK Unknown engine loca (medium/heavy truck		8884 WHIT Unknown engine locat (medium/heavy truck	
8685 MACK Bus			
8686 MACK Bus (flat front, front e	•	8885 WHIT Bus	
8687 MACK Bus (flat front, rear el	ngine)	8886 WHIT Bus (flat front, front en	• ,
8688 MACK Other (truck)		8887 WHIT Bus (flat front, rear en	gine)
8689 MACK Unknown (truck)		8888 WHIT Other (truck)	
	<u> </u>	8889 WHIT Unknown (truck)	
87 Peterbilt	(PTRB)	OF Other (Truck or Bus)	
0700 DTDD M / J		95 Other (Truck or Bus)	()
8780 PTRB Motorhome	1 \	0504	
8781 PTRB CBE (medium/heavy		9501 Autocar	
8782 PTRB COE low-entry (media	ım/	9502 Auto-Union-DKW	
heavy truck)		9503 Divco	
8783 PTRB COE high-entry	د/	9504 Western Star	.\
(medium/heavy trucl	,	9578 Other (SUV/light truck	·)
8784 PTRB Unknown engine loca (medium/heavy trucl		9588 Other (truck)	
8785 PTRB Bus		98 Other Make	()
8786 PTRB Bus (flat front, front el			
8787 PTRB Bus (flat front, rear er	igine)	9800 Unknown	
8788 PTRB Other (truck)		9899 Unknown (automobile)
8789 PTRB Unknown (truck)		·	,
00 MH ''	() 4 () 11 = \	99 Unknown Make	()
88 White	(WHIT)		
8880 WHIT Motorhome 8881 WHIT CBE (medium/heavy truck) 8882 WHIT COE low-entry (medium/ heavy truck)		9900 Unknown (as to auton motored cycle, light t truck) 9979 Unknown (SUV/light to 9989 Unknown (truck)	truck, or
		9999 Unknown (automobile)

Vehicle Number

This is repeated in the Person File.

1975 and later

Variable = VEH_NO

Element = 00 - Used for People who are not Motor Vehicle Occupants 01 - 99

All vehicles will have a positive integer value. The value 0 is only used for pedestrians, cyclists, etc., in the Person File.

This variable is in each Vehicle and Person record. Together with the State Case, ST_CASE, it forms a unique identifier for the vehicle within the year. VEH_NO and ST_CASE **ARE OFTEN** used together as a key, when a Vehicle File and Person File, are merged, from the same year. This is done to insure that the correct occupants are placed in the proper vehicle. When nonoccupants must be counted one should merge by VEH_NO, but do not merge with the VEHICLE File. For example, to obtain information on the day of the week, injury severity, and race merge the Accident File with the Person File using ST_CASE and merge that result with the Multiple Cause of Death (MCD) data [this data is generally not available to the public] using ST_CASE, VEH_NO and PER_NO. Note: If this data is merged with the Vehicle File, then one looses all nonoccupants. So there is a difference between merging with the VEH_NO and with the Vehicle File.

Also see: ST_CASE, State Case, in any file.

Nonoccupants have VEH_NO = 00, in this case see N_MOT_NO under Nonmotorist Striking Vehicle Number in the Person File.

Vehicle Role

This is repeated in the Person File.

1975 and later

Variable = IMPACTS

Element = Blank

0 - Non-Collision

1 - Striking

2 - Struck

3 - Both

9 - Unknown

Note when a vehicle is both striking and struck, i.e., Value = 3, the event cannot simultaneously be at the same point of the vehicle. A vehicle must have at least one striking impact point and a struck impact point. A classic example is a chain reaction rear-end crash, where a vehicle which is both striking and struck is located within the chain.

VIN Body Type

This is repeated in the Person File.

1982 and later

except as noted

Variable = VIN_BT

This is a **CHARACTER** variable in **UPPER CASE**.

The VINA program decodes these data and partitions vehicles into three classes, passenger vehicles, trucks, and motorcycles.

Element =

AT - Motorcycle All-Terrain

BU - Bus
CB - Truck Chassis and Cab CB - Passenger Vehicle Cab & Chassis
(Luv)
CC - Truck Conventional Cab
CG - Truck Cargo Van
CH - Truck Crew Chassis
CL - Truck Club Chassis
CM - Truck Concrete or Transit Mixer
CP - Truck Crew Pickup
CP - Passenger Vehicle Coupe
CR - Truck Crane
CS - Truck Super Cab/Chassis Pickup
CU - Truck Custom Pickup
CV - Truck Convertible (Jeep Commando,
Suzuki Samurai, Dodge Dakota)
CV - Passenger Vehicle Convertible
CY - Truck Cargo Cutaway
DP - Truck Dump
DS - Truck Tractor Truck (diesel)
EC - Truck Extended Cargo Van
EN - Motorcycle Enduro
ES - Truck Extended Sport Van
EV - Truck Extended Van
EW - Truck Extended Window Van

(Continued on Next Page)

FB - Truck Flat-bed or Platform

VIN Body Type (Continued)

This is repeated in the Person File.

1982 and later

except as noted

FC - Truck Forward Control

FT - Truck Fire Truck

GG - Truck Garbage or Refuse

GL - Truck Gliders

GN - Truck Grain

HB - Passenger Vehicle Hatchback number doors unknown

HO - Truck Hopper

HR - Passenger Vehicle Hearse

HT - Passenger Vehicle Hardtop number doors unknown

IC - Truck Incomplete Chassis

IE - Truck Incomplete Ext Van

LB - Passenger Vehicle Liftback

LG - Truck Logger

LL - Truck Suburban & Carry-All

LM - Passenger Vehicle Limousine

MH - Truck Motorized Home

MK - Motorcycle Mini-Bike

MN - Motorcycle Mini Moto Class

MP - Motorcycle Moped

MP - Truck Multipurpose

MR - Motorcycle Mini Road/Trail

MS - Motorcycle Motor Scooter

MV - Truck Maxi-Van

MX - Motorcycle Moto Cross

MY - Truck Motorized Cutaway

MY - Motorcycle Mini-Cycle

NB - Passenger Vehicle Notchback

PC - Truck Club Cab Pickup

PD - Truck Parcel Delivery

PK - Truck Pickup

PK - Passenger Vehicle Pickup, Truck

commonly registered passengers

PM - Truck Pickup with Camper Mounted on Bed

PN - Truck Panel

PS - Truck Super Cab Pickup

RC - Motorcycle Racer

PN - Passenger Vehicle Panel, Truck commonly registered as passengers

RD - Truck Roadster (Jeep, Jeep Commando)

RD - Passenger Vehicle Roaster

RS - Motorcycle Road/Street

RT - Motorcycle Road/Trail

S1 - Truck One-Seat

S2 - Truck Two-Seat

SB - Passenger Vehicle Sport Hatchback

SC - Passenger Vehicle Sport Coupe

SD - Passenger Vehicle Sedan, number doors unknown

SN - Truck Step Van

SP - Truck Sport Pickup

ST - Truck Stake or Rack

SV - Truck Sports Van

SV - Passenger Vehicle Sport Van

SW - Passenger Vehicle Station Wagon

SW - Truck Station Wagon

(Jeep Wagoneer etc.)

T - Motorcycle Dirt TB - Truck Tilt Cab

TL - Truck Tilt Tandem

TL - Motorcycle Trail/Dirt

TM - Truck Tandem

TN - Truck Tank

TR - Motorcycle Trails

TR - Truck Tractor (gasoline)

VIN Body Type (Continued)

This is repeated in the Person File.

1982 and later

except as noted

UT - Passenger Vehicle Utility, truck commonly registered as passenger

UT - Truck Utility (Blazer, Jimmy, Scout, etc.)

VC - Truck Van Camper VD - Truck Display Van

VN - Truck Van

VT - Truck Vanette (includes Metro and Handy Van)

VW - Truck Window Van

WK - Truck Tow Truck Wrecker WW - Truck Wide Wheel Wagon

WW - Passenger Vehicle Wide-Wheel Wagon

XT - Truck Travel-all YY - Truck Cutaway

99 - Unknown

VIN Chassis-Truck

1975 - 1981

Variable = CHAS_TR

Element = 99

This seems to be a useless variable in FARS. When it has a value, the value is 99. This variable may have had a use in the early versions of FARS, but I have not been able to find any documentation on its use

VIN Model

This is repeated in the Person File.

1975 and later

Variable = VINA_MOD

The VIN Model, for automobiles, is obtained from the VINA program for automobiles of model year 1966 and later that have verifiable VIN numbers. If one needs to select cars based on make and model the variable of choice is VINA MOD rather than MAK MOD.

This is a **CHARACTER** variable in **UPPER CASE** three characters long.

The VINA_MOD is only unique within the vehicle make. That is, different makes of vehicles can have the same VINA MOD. To ensure that the correct vehicle is selected the variable MAKE must be used in conjunction with VINA MOD. Both variables. VINA MOD and MAKE, are in both the Vehicle file and the Person File.

The values for VINA MOD are contained in Appendix F of PC VINA User's Manual, and are 183 pages long in the 1994 edition.

There are two columns headed VINA CODE. For passenger cars, or what Polk calls passenger vehicles, the FARS variable VINA_MOD can be set to either the VINA code for the series name, i.e., the first column, or it can be set to the value of the sub-series name, the last column. Therefore one must search for values in both columns.

For trucks the first column labeled VINA CODE, series name, is the FARS variable SER TR. When using the variable SER TR all model names, last column are included. If one wishes to select a specific truck model one uses the FARS variable VINA_MOD set to the value in the last VINA CODE column.

VIN Series Truck

This is repeated in the Person File.

1975 and later

Variable = SER TR

This is an element that identifies the type of truck, i.e., body style. This material comes from analysis of the Vehicle Identification Number.

This is a CHARACTER variable in UPPER CASE three characters long.

The values for SER_TR are contained in Appendix F of *PC VINA User's Manual, and are* 183 pages long in the 1994 edition. The values for SER_TR are in the truck section of Appendix F. They are the first column headed VINA CODE for the series name. When using the variable SER_TR all model names, in the last column are included. If one wishes to select a specific truck model one uses the FARS variable VINA_MOD set to the value in the last column headed VINA CODE.

Violations Charged

1997 and later

Variables = VIOLCHG1 or VIOLCHG2 or VIOLCHG3

Element =

RECKLESS/CARELESS/HIT-AND-RUN OFFENSES

- 01 Manslaughter or Homicide
- 02 Willful Reckless Driving; Driving to Endanger; Negligent Driving
- 03 Unsafe Reckless (Not Willful, Wanton Reckless) Driving
- 04 Inattentive, Careless, Improper Driving
- 05 Fleeing or Eluding Police
- 06 Fail to Obey Police, Fireman, Authorized Person Directing
 Traffic
- 07 Hit-and-Run, Fail to Stop After Crash
- 08 Fail to Give Aid, Information, Wait for Police after Crash
- 09 Serious Violation Resulting in Death

IMPAIRMENT OFFENSES

- 11 Driving While Intoxicated (*Alcohol or Drugs*) or BAC above Limit (*Any Detectable BAC for CDLs*)
- 12 Driving While Impaired; Driving Under Influence of Substance Not Intended to Intoxicate
- 13 Driving Under Influence of Substance not intended to intoxicate
- 14 Drinking While Operating
- 15 Illegal Possession of Alcohol or Drugs
- 16 Driving With Detectable Alcohol
- 18 Refusal to Submit to Chemical Test
- 19 Alcohol, Drug, or Impairment Violations Generally

SPEED-RELATED OFFENSES

- 21 Racing
- 22 Speeding (Above the Speed Limit)
- 23 Speed Greater Than Reasonable and Prudent (Not Necessarily Over the Limit)
- 24 Exceeding Special Speed Limit (e.g., for Trucks, Buses, Cycles, or on Bridge, in School Zone, etc.)
- 25 Energy Speed (Exceeding 55 mph, Non-Pointable)
- 26 Driving Too Slowly
- 29 Speed-Related Violations Generally

Violations Charged (Continued)

1997 and later

Variables = VIOLCHG1 or VIOLCHG2 or VIOLCHG3

Element =

RULES OF THE ROAD – TRAFFIC SIGN & SIGNALS

- 31 Fail to Stop for Red Signal
- 32 Fail to Stop for Flashing Red
- 33 Violation of Turn on Red (Fail to Stop & Yield, Yield to Pedestrians before Turning)
- 34 Fail to Obey Flashing Signal (Yellow or Red)
- 35 Fail to Obey Signal Generally
- 36 Violate RR Grade Crossing Device/Regulations
- 37 Fail to Obey Stop Sign
- 38 Fail to Obey Yield Sign
- 39 Fail to Obey Traffic Control Device Generally

RULES OF THE ROAD - TURNING, YIELDING, SIGNALING

- 41 Turn in Violation of Traffic Control (*Disobey Signs, Turn Arrow or Pavement Markings; this is not a Right-on-Red violation*)
- 42 Improper Method & Position of Turn (*Too Wide, Wrong Lane*)
- 43 Fail to Signal for Turn or Stop
- 45 Fail to Yield to Emergency Vehicle
- 46 Fail to Yield Generally
- 48 Enter Intersection When Space Insufficient
- 49 Turn, Yield, Signaling Violations Generally

RULES OF THE ROAD – WRONG SIDE, PASSING & FOLLOWING

- 51 Driving Wrong Way on One-Way Road
- 52 Driving on Left, Wrong Side of Road Generally
- 53 Improper, Unsafe Passing
- 54 Pass on Right (Drive off Pavement to Pass)
- 55 Pass Stopped School Bus
- 56 Fail to Give Way When Overtaken
- 58 Following Too Closely
- 59 Wrong Side, Passing, Following Violations Generally

Violations Charged (Continued)

1997 and later

Variables = VIOLCHG1 or VIOLCHG2 or VIOLCHG3

Element =

RULES OF THE ROAD - LANE USAGE

- 61 Unsafe or Prohibited Lane Change
- 62 Improper Use of Lane (Enter of 3-Lane Road, HOV Designated Lane)
- 63 Certain Traffic to Use Right Lane (Trucks, Slow Moving, etc.)
- 66 Motorcycle Lane Violations (*More than two per Lane, Riding Between Lanes, etc.*)
- 67 Motorcyclist Attached to another Vehicle
- 69 Lane Violations Generally

NON-MOVING – LICENSE & REGISTRATION VIOLATIONS

- 71 Driving While License Withdrawn
- 72 Other Driver License Violations
- 73 Commercial Driver Violations
- 74 Vehicle Registration Violations
- 75 Fail to Carry Insurance Card
- 76 Driving Uninsured Vehicle
- 79 Non-Moving Violations Generally

EQUIPMENT

- 81 Lamp Violations
- 82 Brake Violations
- 83 Failure to Require Restraint Use (by Self or Passenger)
- 84 Motorcycle Equipment Violations (Helmet, Special Equipment)
- 85 Violation of Hazardous Cargo Regulations
- 86 Size, Weight, Load Violations
- 89 Equipment Violations Generally

OTHER VIOLATIONS

- 91 Parking
- 92 Theft, Unauthorized Use of Motor Vehicle
- 93 Driving Where Prohibited (*Sidewalk, Limited Access, Off Truck Route*)
- 98 Other Moving Violation
- 99 Unknown Violation

Violations Charged (Continued)

1982 to 1996

Variable = VIOL_CHG

Element = 0 - None

1 - Alcohol or Drugs

2 - Speeding

3 - Alcohol or Drugs and Speeding

4 - Reckless Driving

5 - Driving With Suspended or Revoked License

6 - Other Moving Violation7 - Non-Moving Violation

8 - Violation, Type Unknown or Other Violation

9 - Unknown

1975 to 1981

Variable = VIOL_CHG

Element = 0 - None

1 - Yes

2 - Pending 9 - Unknown

Weight (Auto)

This is repeated in the Person File.

1975 and later

Variable = VIN_WGT

Element = 0 - Not available

up to 9998 - Actual weight of automobile in pounds

9999 - Value not coded

The Fatality Analysis Reporting System collects information on the weight of cars involved in fatal crashes. Vehicle weight is not generally available for light trucks, however, the weight element, WGTCD_TR, is. NHTSA often partitions car weight into six classes. This has been done in *An Analysis of Fires in Passenger Cars, Light Trucks, and Vans*, Tessmer, DOT HS 808 208, 1994; *Passenger Car Weight and Injury Severity in Single-Vehicle Nonrollover Crashes*, Partyka and Boehly, 1989; ESV Report 89-2b-O-005 and *Development of Databases in Support of an Analysis of Fire Incidence Using the Fatal Accident Reporting System*, Walz and Klein, September 14, 1993. The partition is defined as:

CAR WEIGHT CLASSES

Class	Weight Range in Pounds
Class 1	Car Weight < 1,950
Class 2	1,950 ≤ Car Weight < 2,450
Class 3	2,450 ≤ Car Weight < 2,950
Class 4	2,950 ≤ Car Weight < 3,450
Class 5	3,450 ≤ Car Weight < 3,950
Class 6	3,950 ≤ Car Weight

Note: If you are going to use this variable as a continuous variable, consider defining a new variable, say AUTO_WT as AUTO_WT = VIN_WT/1000. That is, AUTO_WT is the weight of the car in 1,000s of lbs. Its coefficient is less likely to be zero.

Wheelbase (Auto)

This is repeated in the Person File.

1975 and later

Variables = WHLBS_LG The longest and shortest wheelbase respectively for the

WHLBS_SH manufactured model as determined by the VINA program for automobiles made since 1966.

Element = 0000 - Value not available from the VINA program

up to 9998 - Actual value in inches

9999 - Value not coded

THE

PERSON

FILE

Person File X-Ref

SAS Contents	1975-20 Reference			Coding and Validation Ma							
Variable (Bold)	Heading	Page	#	N	Name F	Page					
AGE (1975 and later)	Age		P-1	P6	Age	491					
AIR_BAG (1975 to 1990 – no	Protection System data collection) (1991 to		P-72 d later)	P11	Air Bag Availability/Deployment	517					
ALC_DET	Alcohol		P-2	P17	Method of Alcohol Determination by Police	535					
(1975 to 1986 – no	data collection) (1987 a	nd later)									
ALC_RES	Alcohol		P-2	P18	Alcohol Test Type/ Alcohol Test Results	539					
(1975 to 1990 – se	e TEST_RES) (1991 an	d later)									
Ambulance	Body Type (39 & 4 (1975-1979), Special Use (since	,	P-7, P-86								
Arterial	Roadway Function	n Class	P-76								
ATST_TYP (1975 to 1997 – no	Alcohol (Continue data collection) (1998 to	•	P-3 d later)		Alcohol Test Type/ ohol Test Results	539					
AUT_REST (1975 to 1989) (19	Protection System 90) (1991 and later – no		<i>ied)</i> P-72								
Bicyclist	Person Type		P-59								
Bike path	Location		P-49								
BODY_TYP (1975 to 1981) (19	Body Type 82 to 1990) (1991 and la	iter)	P-7, V-2	V10	Body Type	267					
Buses	Body Type	P-7, P-10, P-	-12, P-15								
Cars	Body Type	P-7, P-10, P-	12, P-13,								
CERT_NO (1975 to 1990 – no	Death Certificate I data collection) (1991 a		P-19	SP1	Death Certificate Number	599					
Collector	Roadway Function	n Class	P-76								

SAS Contents	1975-200 Reference			С	oding and Validation Ma	2007 anual
Variable (Bold)	Heading	Page	#	ľ	Name	<u>Page</u>
COUNTY (1975 and later)	City/County	F	P-17, A-2	A6	County	29
Crosswalk	Location		P-49			
Cyclist	Person Type		P-59			
DAY (1975 and later)	Date	F	P-18, A-4	A8	Accident Date	31
DEATH_DA (1975 and later)	Date		P-18	P25	Death Date	579
DEATH_HR (1975 and later)	Time		P-89	P26	Death Time	583
DEATH_MN (1975 and later)	Time		P-89	P26	Death Time	583
DEATH_MO (1975 and later)	Date		P-18	P25	Death Date	579
DEATH_TM (1975 and later)	Time		P-89	P26	Death Time	583
DEATH YR (1975 to 1997) (19	Date 198 and later)		P-18	P25	Death Date	579
DOA (1975 to 2000 – no	Transported for Tread data collection) (2001 and	•	P-45	P23	Taken to Hospital or Treatmen Facility	t 573
DRINKING (1975 and later)	Alcohol		P-3		Alcohol Test Type/Result phol Test Results	539
Driver	Person Type		P-59			
DRUGRES1 (1975 to 1990 – no	Drugs P-2 data collection) (1991 to 1				et Results eter)	553
DRUGRES2 (1975 to 1990 – no	Drugs P-2 o data collection) (1991 to 1				st Results ater)	553
DRUGRES3 (1975 to 1990 – no	Drugs P-2 data collection) (1991 to 1				st Results lter)	553
DRUGS (1975 to 1990 – no	Drugs o data collection) (1991 and	d later)	P-21	P19	Police-Reported Other Drug Involvement	545

SAS 1975-2007 2007 Contents **Reference Guide Coding and Validation Manual** Variable (Bold) Heading Page # Name Page **DRUGTEST** P-21 P21 **Drug Test Type** 549 Drugs (1975 to 1990 - no data collection) (1991 to 1992) (1993 and later - see DRUGTST1, DRUGTST2, and DRUGTST3) **DRUGTST1** Drugs P-21 P21 Drug Test Type 549 (1975 to 1990 - no data collection) (1991 to 1992 - see DRUGTEST) (1993 and later) P-21 Drug Test Type 549 DRUGTST2 Drugs P21 (1975 to 1990 - no data collection) (1991 to 1992 - see DRUGTEST) (1993 and later) P-21 P21 Drug Test Type 549 **DRUGTST3** Drugs (1975 to 1990 - no data collection) (1991 to 1992 - see DRUGTEST) (1993 and later) P-22 547 **DRUG DET** P20 Method of Other Drug Drugs **Determination by Police** (1975 to 1990 - no data collection) (1991 and later) P-20 **DRUG RES** P21 Drug Test Results 553 (1975 to 1990 - no data collection) (1991 to 1992) (1993 and later - see DRUGRES1, DRUGRES2, and DRUGRES3) P-23 **EJECTION Ejection Extrication** P12 Ejection 521 (1975 and later) P-23 523 **EJ PATH** Ejection Extrication P13 Ejection Path (1975 to 1990 – no data collection) (1991 and later) P-25, V-31 297 EMER_USE **Emergency Use** V15 Emergency Use (1975 to 1976 – no collection) (1977 and later) **EXTRICAT Ejection Extrication** P-24 P14 Extrication 525 (Continued) (1975 and later) Female Sex P-85 Fire Truck Body Type (42) P-12, P-86 (1975-1979),Special Use (since 1980) **FIRE EXP** Fire Occurrence P-27, V-34 V36 Fire Occurrence 405 (1975 and later) A17 First Harmful Event 61 HARM_EV Harmful Event P-28, A-16, V-35 (1975 to 1981) (1982 to 2003) (2004 and later) Head-on Manner of Collision P-50, P-53 Helmet Protection System Use P-72, P-74

P-76

Roadway Function Class

Highway

SAS Contents	1975-2007 Reference Gui	de	Coding and Validation Ma	2007 anual
Variable (Bold)	Heading	Page #	Name	<u>Page</u>
HISPANIC (1975 to 1998 – no	Race/Hispanic Origin o data collection) (1999 to 2000)	P-61 (2001 and later)	SP3 Race/Hispanic Origin	605
HOSPITAL (1975 to 1976 – no	Transported for Treatme data collection) (1977 to 2000)	•	P23 Taken to Hospital or Treatment Facility	t 573
HOUR (1975 and later)	Time	P-89, A-75	A9 Accident Time	35
Ice	Related Factors Person Level (83) (Continued)	P-69		
IMPACT1 (1975 to 1993) (19	Impact 994 and later)	P-46, V-54	V21 Impact Point Initial/Principal	311
IMPACT2 (1975 to 1993) (19	Impact 994 and later)	P-46, V-54	V21 Impact Point Initial/Principal	311
IMPACTS (1975 and later)	Vehicle Role	P-102, V-187	V22 Vehicle Role	319
INJ_SEV (1975 and later)	Injury Severity	P-48	P22 Injury Severity	569
Interstate	Roadway Function Class	P-76, P-77		
LAG_HRS (1975 and later)	Time	P-89	P25 Death Date	579
LAG_MINS (1975 and later)	Time	P-89	P25 Death Date	579
Light trucks	Body TypeP-7, P-8, P-10), P-12, and P-13		
LOCATION (1975 to 1981) (19	Location (Nonmotorist) 982 and later)	P-49	P15 Nonoccupant Location	527
MAKE (1975 to 1990) (19	Vehicle Make 991 and later)	P-95, V-102	V8 Vehicle Make	177
Male	Sex	P-85		
MAK_MOD (1975 to1981) (19	See Vehicle Model in the Vehicle Section 82 to 1986) (1987 to 1990) (1991		V8, Vehicle Make, V9 Vehicle Model	177 177

SAS Contents	1975-20 Reference	-		C	oding and Validatior	2007 Manual
Variable (Bold)	Heading	Page #	ŧ	N	Name	Page
MAN_COLL (1975 to 1977) (19	Manner of Collision 78 to 2001) (2002 and la		V-62	A18	Manner of Collision	77
MAN_REST (1975 to 1990) (199	Protection System 91 and later – see REST	Use (Continued) _USE)) P-72	P10	Protection System Use	513
MCYCL DS (1975 and later)	Motorcycle Data	P-56	V-68			
Merge files	Person Number, State Case, and Vehicle Nur	P-58, P-88, and	I P-93			
Military	Special Use		P-86			
·	·	5.00	. 7.4	4.0	A 	0.5
MINUTE (1975 and later)	Time	P-89,	A-74	A9	Accident Time	35
MOD_YEAR (1975 and 1997) (1	Model Year 998 and later)	P-55,	V-66	V11	Model Year	271
MONTH (1975 and later)	Date	P-18, A-4	V-18	A8	Accident Date	31
Motorcycles	Body Type or Motorcycle Da	P-8, P-9, P-10, ta P-15,	P-12, P-56			
N MOT NO (1975 to 1981 – no	Nonmotorist/Nono Striking Vehicle data collection) (1982 a	Number	P-57	P5	Nonoccupant Striking Vehicle Number	489
Override	Impact		P-46			
Passenger Vehicles	Body Type	P-7, P-10, P-12	P-13			
Pedestrian	Person Type		P-59			
PER_NO (1975 and later)	Person Number		P-58	P4	Person Number	487
PER_TYP (1975 to 1981) (198	Person Type 82 to 1993) (1994 and la	ter)	P-59	P8	Person Type	495
Pickups	Body Type	P-7, P-10, P-12	P-14			
Police	Special Use		P-86			

SAS 1975-2007 2007 Contents Reference Guide Coding and Validation Manual

Variable

(Bold)	Heading	Page	#	N	lame	<u>Page</u>
P_CF1 (1975 to 1981) (198	Related Factors Person 82 and later)	Level	P-63	P27	Related Factors – Person Level	585
P_CF2 (1975 to 1981) (198	Related Factors Person 82 and later)	Level	P-63	P27	Related Factors – Person Level	585
P CF3 (1975 to 1981) (198	Related Factors Person 82 and later)	Level	P-63	P27	Related Factors – Person Level	585
RACE (1975 to 1998 – no	Race/Hispanic Origin data collection) (1999 to 2000)	(2001 and I	P-61 ater)	SP3	Race/Hispanic Origin	605
Rain	Related Factors Person Level (60) & (8		7, P-69			
Rear-end	Manner of Collision		P-50			
REST USE (1975 to 1990 – se	Protection System Use e MAN_REST) (1991 to 1993) ((1994 and la	P-72 iter)	P10	Protection System Use	513
ROAD FNC (1975 to 1980 – no	Roadway Function Clas data collection) (1981 to 1986)		6, A-58 ater)	A11	Roadway Function Class	39
ROLLOVER (1975 to 1977 – no	Rollover data collection) (1978 and late		8, V-82	V19	Rollover	307
Rural	Roadway Function Clas	S	P-76			
SCH BUS (1975 to 1976 – no	School-Bus-Related data collection) (1977 and late		9, A-68	A34	School-Bus-Related	133
School bus	School-Bus-Related or Special Use	P-7	9, P-86			
Seat belt	Protection System Use		P-72			
SEAT_POS (1975 to 1981) (198	Seating Position 82 and later)		P-82	P9	Seating Position	507
SER TR (See VIN Manual fo	VIN Series Truck or Level)	P-107	, V-193	V12	Vehicle Identification Number	273
SEX (1975 and later)	Sex		P-85	P7	Sex	493
Shoulder (road)	Location		P-49			

SAS Contents	1975-20 Reference				C	oding and Validation	2007 on Manual
Variable (Bold)	Heading	Pag	je :	#	1	Name	Page
Sideswipe	Manner of Collisio	n		P-51			
Snow	Related Factors Person Level (60) & (83)	P-67	', P-69			
SPEC_USE (1975 and later)	Special Use		P-86	6, V-83	V14	Special Use	293
Speeding	Related Factors (4 Person Level	14)	P-66	5, P-71			
STATE (1975 and later)	State			P-87	P1	State Number	17
Striking Vehicle (i.e., vehicle the	Vehicle Role nat hit something)			P-102			
ST CASE (1975 and later)	State Case			P-88	P1	State Number	17
Taxi	Special Use			P-86			
TEST_RES	Alcohol			P-2	P18	Alcohol Test Type/ Alcohol Test Results	539
(1975 to 1990) (199	91 and later see ALC_R	ES)					
TOW_VEH (1975 to 1976 – no	Towed Trailing Undata collection) (1977 to), V-88) to 1981) (Vehicle Trailer d later)	343
TOXCLGY (1975 to 1986 – no	Drugs data collection) (1987 to	o 1990) (1991	and la	P-22 ter – no da		tion)	
Trucks	Body Type	P-8, P-10, P-1		, P-12, d P-15			
UNDERRIDE (1975 to 1993 – no	Impact data collection) (1994 a	nd later)		P-46	V23	Underride/Override	323
Unknowns	Unknowns			P-92			
Urban	Roadway Function	Class		P-76			
Utility vehicles	Body Type	P-7, P-1	0, and	d P-13			
Vans	Body Type P-7	, P-10, P-1	2, and	d P-14			

SAS Contents	1975-2007 Reference Guid	e	C	oding and Validation Ma	2007 nual
Variable (Bold)	Heading P	age #		Name	<u>Page</u>
VEH_NO (1975 and later)	Vehicle Number	P-101, V-186	P3	Vehicle Number	485
VE_FORMS (1975 – no data co	Vehicle Forms P- Submitted ollection) (1976 to 1981) (1982 and	93, A-86, V-97	A4	Vehicle Number	23
VINA_MOD (1975 and later)	VIN Model	P-106, V-192	V12	Vehicle Identification Number	273
VIN_BT (1975 to 1981) (19	VIN Body Type 82 and later)	P-103, V-188	V12	Vehicle Identification Number	273
VIN_WGT (1975 and later)	Weight (Auto)	P-108, V-198			
Weight	Weight (Auto) or Weight Element (Trucks)	P-108, P-109			
WGTCD_TR (1975 and later)	Weight Element (Trucks)	P-109, V-199			
WHLBS_LG (1975 and later)	Wheelbase (Auto)	P-110, V-200			
WHLBS SH (1975 and later)	Wheelbase (Auto)	P-110, V-200			
WORK INJ (1975 to 1986 – no	Fatal Injury at Work data collection) (1987 and later)	P-26	SP2	Fatal Injury at Work	603

	FARS PERSON FILE VARIABLES																																
	Year																																
Variable	1 9 7 5	1 9 7 6	1 9 7 7	1 9 7 8	1 9 7 9	1 9 8 0	1 9 8 1	1 9 8 2	1 9 8 3	1 9 8 4	1 9 8 5	1 9 8 6	1 9 8 7	1 9 8 8	1 9 8	1 9 9	1 9 9	1 9 9	1 9 9 3	1 9 9	1 9 9 5	1 9 9 6	1 9 9 7	1 9 9 8	1 9 9	2 0 0	2 0 0	2 0 0 2	2 0 0 3	2 0 0 4	2 0 0 5	2 0 0 6	2 0 0 7
AGE	A	A	A	A	A	A	A	A	A	A	A	A	A	A	9 A	A	A	2 A	A	4 A	A	A	A	A	A	A	A	A	A	A	A	A	A
AIR BAG	<u>^</u>	_	_	_	_	_	_	_	_	_	_	_	_	_	_	_	A	A	A	A	A	A	A	В	В	В	В	В	 B	В	В	В	В
ALC DET	<u> </u>	_	_	_	_	_	_	_	-	-	-	-	Α	Α	Α	Α	A	A	Α	Α	A	A	A	A	A	A	A	A	В	С	С	С	C
ACL RES	† <u>-</u>	-	-	-	-	-	-	-	-	-	-	T_	-	-	-	-	A	Α	Α	Α	В	В	В	В	В	В	В	В	В	С	С	С	С
AUT REST	A	Α	В	В	В	С	С	С	С	С	С	С	С	С	С	D	_	-	-	-	-	-	-	-	-	-	-			-	_	-	_
ATST_TYP	-	-	-	-	-	-	-	-	-	-	-	-	-	-	-	-	-	-	-	-	-	-	-	Α	Α	Α	В	В	В	С	С	С	С
BODY TYP	Α	Α	Α	Α	Α	Α	Α	В	В	В	В	В	В	В	В	В	С	С	D	D	D	D	D	D	D	D	D	D	D	D	D	D	D
CERT_NO	T -	-	-	-	-	-	-	-	-	-	-	-	-	-	-	-	Α	Α	Α	Α	Α	Α	Α	Α	Α	Α	Α	Α	Α	Α	Α	Α	Α
COUNTY	Α	Α	Α	Α	Α	Α	Α	Α	Α	Α	Α	Α	Α	Α	Α	Α	Α	Α	Α	Α	Α	Α	Α	Α	Α	Α	Α	Α	Α	Α	Α	Α	Α
DAY	Α	Α	Α	Α	Α	Α	Α	Α	Α	Α	Α	Α	Α	Α	Α	Α	Α	Α	Α	Α	Α	Α	Α	Α	Α	Α	Α	Α	Α	Α	Α	Α	Α
DEATH_DA	Α	Α	Α	Α	Α	Α	Α	Α	Α	Α	Α	Α	Α	Α	Α	Α	Α	Α	Α	Α	Α	Α	Α	Α	Α	Α	Α	Α	Α	Α	Α	Α	Α
DEATH_HR	Α	Α	Α	Α	Α	Α	Α	Α	Α	Α	Α	Α	Α	Α	Α	Α	Α	Α	Α	Α	Α	Α	Α	Α	Α	Α	Α	Α	Α	Α	Α	Α	Α
DEATH_MN	Α	Α	Α	Α	Α	Α	Α	Α	Α	Α	Α	Α	Α	Α	Α	Α	Α	Α	Α	Α	Α	Α	Α	Α	Α	Α	Α	Α	Α	Α	Α	Α	Α
DEATH_MO	Α	Α	Α	Α	Α	Α	Α	Α	Α	Α	Α	Α	Α	Α	Α	Α	Α	Α	Α	Α	Α	Α	Α	Α	Α	Α	Α	Α	Α	Α	Α	Α	Α
DEATH_TM	Α	Α	Α	Α	Α	Α	Α	Α	Α	Α	Α	Α	Α	Α	Α	Α	Α	Α	Α	Α	Α	Α	Α	Α	Α	Α	Α	Α	Α	Α	Α	Α	Α
DEATH_YR	Α	Α	Α	Α	Α	Α	Α	Α	Α	Α	Α	Α	Α	Α	Α	Α	Α	Α	Α	Α	Α	Α	Α	В	В	В	В	В	В	В	В	В	В
DOA	-	-	-	-	-	-	-	-	-	-	-	-	-	-	-	-	-	-	-	-	-	-	-	-	-	-	Α	Α	Α	Α	Α	Α	Α
DRINKING	Α	Α	Α	Α	Α	Α	Α	Α	Α	Α	Α	Α	Α	Α	Α	Α	Α	Α	Α	Α	Α	Α	Α	Α	Α	Α	Α	Α	Α	Α	Α	Α	Α
DRUGRES1	-	-	-	-	-	-	-	-	-	-	-	-	-	-	-	-	-	-	Α	Α	Α	Α	Α	Α	Α	Α	Α	Α	Α	Α	Α	Α	Α
DRUGRES2	-	-	-	-	-	-	-	-	-	-	-	-	-	-	-	-	-	-	Α	Α	Α	Α	Α	Α	Α	Α	Α	Α	Α	Α	Α	Α	Α_
DRUGRES3	-	-	-	-	-	-	-	-	-	-	-	-	-	-	-	-	-	-	Α	Α	Α	Α	Α	Α	Α	Α	Α	Α	Α	Α	Α	Α	Α_
DRUGS	-	-	-	-	-	-	-	-	-	-	-	-	-	-	-	-	Α	Α	Α	Α	Α	Α	Α	Α	Α	Α	Α	Α	Α	Α	Α	Α	Α
DRUGTEST	-	-	-	-	-	-	-	-	-	-	-	-	-	-	-	-	Α	Α	-	-	-	-	-	-	-	-	-	-	-	-	-	-	-
DRUGTST1	-	-	-	-	-	-	-	-	-	-	-	-	-	-	-	-	-	-	Α	Α	Α	Α	Α	Α	Α	Α	Α	Α	Α	Α	Α	Α	_A_
DRUGTST2	-	-	-	-	-	-	-	-	-	-	-	-	-	-	-	-	-	-	Α	Α	Α	Α	Α	Α	Α	Α	Α	Α	Α	Α	Α	Α	Α
DRUGTST3	-	-	-	-	-	-	-	-	-	-	-	-	-	-	-	-	-	-	Α	A	Α	Α	Α	Α	Α	Α	Α	Α	Α	Α	Α	Α	Α
DRUG_DET	-	-	-	-	-	-	-	-	-	-	-	-	-	-	-	-	Α	Α	Α	Α	Α	Α	Α	Α	Α	Α	Α	Α	Α	Α	Α	Α	Α
DRUG_RES	ļ -	-	-	-	-	-	-	-	-	-	-	-	-	-	-	-	A	A	-	-	-	-	-	-	-	-	-	-	-	-	-	-	-
EJECTION	A	Α	Α	Α	Α	Α	Α	Α	Α	Α	Α	Α	Α	Α	Α	Α	A	A	Α	A	A	A	A	A	A	A	A	A	A	A	A	Α	В
EJ_PATH	-			-	-	-		-	-		-		-	-	-		Α	A	Α	A	A	Α	Α	Α	A	A	Α	Α	A	A	A	A	Α

											FAR	SP	ERS	SON	I FIL	_E \	/AR	IAB	LES	3													
																•	Yea	r															
	1	1	1	1	1	1	1	1	1	1	1	1	1	1	1	1	1	1	1	1	1	1	1	1	1	2	2	2	2	2	2	2	2
	9	9	9	9	9	9	9	9	9	9	9	9	9	9	9	9	9	9	9	9	9	9	9	9	9	0	0	0	0	0	0	0	0
Variable	5	7 6	7	8	7 9	8	8	8 2	8	8	8 5	8	8	8	8	9	9	9	9	9 4	9 5	9	9 7	9	9	0	0	0 2	0 3	0 4	5	0	0 7
EMER USE		-	A	A	A	A	A	A	A	A	A	A	A	A	A	A	A	A	A	A	A	A	A	A	A	A	A	A	A	A	A	A	A
EXTRICAT	A	Α	A	A	A	A	A	A	A	A	A	Α	Α	A	A	Α	A	A	A	A	A	A	A	A	Α	Α	A	Α	Α	Α	Α	Α	A
FIRE EXP	Α	Α	Α	Α	Α	Α	Α	Α	Α	Α	Α	Α	Α	Α	Α	Α	Α	Α	Α	Α	Α	Α	Α	Α	Α	Α	Α	Α	Α	Α	Α	Α	Α
HARM_EV	Α	Α	Α	Α	Α	Α	Α	В	В	В	В	В	В	В	В	В	В	В	С	D	D	D	Е	F	F	F	F	F	F	G	Н	Н	Н
HISPANIC	-	-	-	-	-	-	-	-	-	-	-	-	-	-	-	-	-	-	-	-	-	-	-	-	Α	В	С	С	С	С	С	С	С
HOSPITAL	-	-	Α	Α	Α	Α	Α	Α	Α	Α	Α	Α	Α	Α	Α	Α	Α	Α	Α	Α	Α	Α	Α	Α	В	В	С	С	С	С	С	С	D
HOUR	Α	Α	Α	Α	Α	Α	Α	Α	Α	Α	Α	Α	Α	Α	Α	Α	Α	Α	Α	Α	Α	Α	Α	Α	Α	Α	Α	Α	Α	Α	Α	Α	Α
IMPACT1	Α	Α	Α	Α	Α	Α	Α	Α	Α	Α	Α	Α	Α	Α	Α	Α	Α	Α	Α	В	В	В	В	В	В	В	В	В	В	В	В	В	В
IMPACT2	Α	Α	Α	Α	Α	Α	Α	Α	Α	Α	Α	Α	Α	Α	Α	Α	Α	Α	Α	В	В	В	В	В	В	В	В	В	В	В	В	В	В
IMPACTS	Α	Α	Α	Α	Α	Α	Α	Α	Α	Α	Α	Α	Α	Α	Α	Α	Α	Α	Α	Α	Α	Α	Α	Α	Α	Α	Α	Α	Α	Α	Α	Α	Α
INJ_SEV	Α	Α	Α	Α	Α	Α	Α	Α	Α	Α	Α	Α	Α	Α	Α	Α	Α	Α	Α	Α	Α	Α	Α	Α	Α	Α	Α	Α	Α	Α	Α	Α	Α
LAG_HRS	Α	Α	Α	Α	Α	Α	Α	Α	Α	Α	Α	Α	Α	Α	Α	Α	Α	Α	Α	Α	Α	Α	Α	Α	Α	Α	Α	Α	Α	Α	Α	Α	Α
LAG_MINS	Α	Α	Α	Α	Α	Α	Α	Α	Α	Α	Α	Α	Α	Α	Α	Α	Α	Α	Α	Α	Α	Α	Α	Α	Α	Α	Α	Α	Α	Α	Α	Α	Α
LOCATION	Α	Α	Α	Α	Α	Α	Α	В	В	В	В	В	В	В	В	В	В	В	В	В	В	В	В	В	В	В	В	В	В	В	В	С	С
MAKE	Α	Α	Α	Α	Α	Α	Α	В	В	В	В	В	С	С	С	D	E	E	E	E	E	Е	Е	E	Е	E	E	E	E	E	Е	E	E
MAK_MOD	Α	Α	Α	Α	Α	Α	Α	В	В	В	В	В	С	С	С	С	D	D	D	D	D	D	D	D	D	D	D	D	D	D	D	D	D
MAN_COLL	Α	Α	Α	В	В	В	В	В	В	В	В	В	В	В	В	В	В	В	В	В	В	В	В	В	В	В	В	С	С	С	С	С	С
MAN_REST	A	A	Α	Α	Α	A	A	Α	Α	Α	Α	Α	Α	A	A	Α	-	-	-	-	-	-	-	-	-	-	-	-	-	-	-	-	-
MCYCL_DS	A	Α	Α	Α	Α	A	Α	Α	Α	Α	Α	Α	Α	Α	Α	Α	Α	Α	Α	Α	Α	Α	Α	Α	Α	Α	Α	Α	Α	Α	Α	Α	Α
MINUTE	A	Α	A	Α.	A	A	Α.	A	A	Α	A	A	Α	Α	Α	A	Α	Α	Α	A	Α	Α	Α.	Α_	Α_	Α_	Α_	Α_	Α_	Α_	Α_	Α	Α
MOD_YEAR	A	Α	A	Α.	Α	A	Α.	A	A	Α	A	A	Α	Α	Α	A	Α	Α	Α	A	Α	Α	Α.	В	В	В	В	В	В	В	В	B .	В
MONTH	A	Α	Α	Α	Α	A	A	A	A	A	A	A	A	A	A	A	A	Α	A	A	A	A	A	A	A	A	Α	A	A	A	A	A	Α
N_MOT_NO	-	-	-	-	-	ļ-	-	A	A	Α	A	A	Α	A	A	A	Α	Α	A	A	A	A	A	Α	A	A	Α	A	A	A	A	Α	Α
PER_NO	A	A	A	Α	A	A	A	A	A	A	A	A	A	A	A	A	A	A	A	A	A	A	A	Α	A	A	Α	A	A	Α	Α	Α	Α
PER_TYP	A	A	A	A	A	A	A	В	В	В	В	В	В	В	В	В	В	В	В	С	С	С	С	С	С	C	C	С	С	С	С	С	D
P_CF1	A	В	В	В	В	В	В	С	С	С	С	С	С	С	С	С	С	С	C	С	D	D	D	D	D	E	F	G	G	G	G	G	H
P_CF2	A	В	В	В	В	В	В	С	С	С	С	С	С	С	С	С	С	С	C	С	D	D	D	D	D	E	F	G	G	G	G	G	<u>H</u>
P_CF3	A	В	В	В	В	В	В	С	С	С	С	С	С	С	С	С	С	С	С	С	D	D	D	D	D	E	F	G	G	G	G	G	H
RACE	-	-	-	-	-	-	-	-	-	-	-	-	-	-	-	-		_		- -	-	-	-	-	A	В	С	С	G	G	G	G	G
REST_USE	<u> </u>		-	-		<u> - </u>	-			-	<u> </u>	L	-	-	-		Α	Α	Α	В	В	В	В	В	В	В	В	В	В	В	В	В	В

											FAR	S P	ERS	108	I FIL	_E V	/AR	IAB	LES	3		FARS PERSON FILE VARIABLES													
		Year																																	
Variable	1 9 7 5	1 9 7 6	1 9 7 7	1 9 7 8	1 9 7 9	1 9 8 0	1 9 8 1	1 9 8 2	1 9 8 3	1 9 8 4	1 9 8 5	1 9 8 6	1 9 8 7	1 9 8 8	1 9 8 9	1 9 9	1 9 9	1 9 9	1 9 9 3	1 9 9	1 9 9 5	1 9 9 6	1 9 9 7	1 9 9 8	1 9 9	2 0 0 0	2 0 0	2 0 0 2	2 0 0 3	2 0 0 4	2 0 0 5	2 0 0 6	2 0 0 7		
ROAD FNC	-	-	-	-	-	-	A	A	A	A	A	A	В	В	В	В	В	В	В	В	В	В	В	В	В	В	В	В	В	В	В	В	В		
ROLLOVER	-	-	-	Α	Α	Α	Α	Α	Α	Α	Α	Α	Α	Α	Α	Α	A	Α	Α	Α	Α	A	Α	Α	Α	Α	Α	Α	Α	Α	Α	Α	Α		
SCH_BUS	-	-	Α	Α	Α	Α	Α	Α	Α	Α	Α	Α	Α	Α	Α	Α	Α	Α	Α	Α	Α	Α	Α	Α	Α	Α	Α	Α	Α	Α	Α	Α	Α		
SEAT_POS	Α	Α	Α	Α	Α	Α	Α	В	В	В	В	В	В	В	В	В	В	В	В	В	В	В	В	В	В	В	В	В	В	В	В	В	В		
SER_TR	S	Е	Е	-	٧	ı	N	-	М	Α	N	U	Α	L	-	F	0	R	-	L	Е	٧	Е	L	-	-	-	-	-	-	-	- 1	-		
SEX	Α	Α	Α	Α	Α	Α	Α	Α	Α	Α	Α	Α	Α	Α	Α	Α	Α	Α	Α	Α	Α	Α	Α	Α	Α	Α	Α	Α	Α	Α	Α	Α	Α		
SPEC_USE	Α	Α	Α	Α	Α	Α	Α	Α	Α	Α	Α	Α	Α	Α	Α	Α	Α	Α	Α	Α	Α	Α	Α	Α	Α	Α	Α	Α	Α	Α	Α	Α	Α		
STATE	Α	Α	Α	Α	Α	Α	Α	Α	Α	Α	Α	Α	Α	Α	Α	Α	Α	Α	Α	Α	Α	Α	Α	Α	Α	Α	Α	Α	Α	Α	Α	Α	Α		
ST_CASE	Α	Α	Α	Α	Α	Α	Α	Α	Α	Α	Α	Α	Α	Α	Α	Α	Α	Α	Α	Α	Α	Α	Α	Α	Α	Α	Α	Α	Α	Α	Α	Α	Α		
TEST_RES	Α	Α	Α	Α	Α	Α	Α	Α	Α	Α	Α	Α	Α	Α	Α	Α	-	-	-	-	-	-	-	-	-	-	-	-	-	-		-	-		
TOW_VEH	-	-	Α	Α	Α	В	В	С	С	С	С	С	С	С	С	С	С	С	С	С	С	С	С	С	С	С	С	С	С	С	С	С	С		
TOXCLGY	-	-	-	-	-	-	-	-	-	-	-	-	Α	Α	Α	Α	-	-	-	-	-	-	-	-	-	-	-	-	-	-	-	-	-		
VEH_NO	Α	Α	Α	Α	Α	Α	Α	Α	Α	Α	Α	Α	Α	Α	Α	Α	Α	Α	Α	Α	Α	Α	Α	Α	Α	Α	Α	Α	Α	Α	Α	Α	Α		
VE_FORMS	-	Α	Α	Α	Α	Α	Α	В	В	В	В	В	В	В	В	В	В	В	В	В	В	В	В	В	В	В	В	В	В	В	В	В	В		
VINA_MOD	Α	Α	Α	Α	Α	Α	Α	Α	Α	Α	Α	Α	Α	Α	Α	Α	Α	Α	Α	Α	Α	Α	Α	Α	Α	Α	Α	Α	Α	Α	Α	Α	Α		
VIN_BT	-	-	-	-	-	-	-	Α	Α	Α	Α	Α	Α	Α	Α	Α	Α	Α	Α	Α	Α	Α	Α	Α	Α	Α	Α	Α	Α	Α	Α	Α	Α		
VIN_WGT	Α	Α	Α	Α	Α	Α	Α	Α	Α	Α	Α	Α	Α	Α	Α	Α	Α	Α	Α	Α	Α	Α	Α	Α	Α	Α	Α	Α	Α	Α	Α	Α	Α_		
WGTCD_TR	Α	Α	Α	Α	Α	Α	Α	Α	Α	Α	Α	Α	Α	Α	Α	Α	Α	Α	Α	Α	Α	Α	Α	Α	Α	Α	Α	Α	Α	Α	Α	Α	Α		
WHLBS_LG	Α	Α	Α	Α	Α	Α	Α	Α	Α	Α	Α	Α	Α	Α	Α	Α	Α	Α	Α	Α	Α	Α	Α	Α	Α	Α	Α	Α	Α	Α	Α	Α	Α		
WHLBS_SH	Α	Α	Α	Α	Α	Α	Α	Α	Α	Α	Α	Α	Α	Α	Α	Α	Α	Α	Α	Α	Α	Α	Α	Α	Α	Α	Α	Α	Α	Α	Α	Α	Α		
WORK_INJ	-	-	-	-	-	-	-	-	-	-	-	-	Α	Α	Α	Α	Α	Α	Α	Α	Α	Α	A	Α	Α	Α	Α	Α	Α	Α	Α	A	Α		

Age

1975 and later

Variable = AGE

Element = Blanks

00 - Up to one year

01 - 96 Age of the Individual in Years

97 - 97 Years Old or Older

99 - Unknown

Alcohol

1987 and later

Variable = ALC_DET (Method of Alcohol Determination by Police)

Element =

- 1 Evidential Test (Breath, Blood, Urine)
- 2 Preliminary Breath Test (PBT)
- 3 Behavioral
- 4 Passive Alcohol Sensor (PAS)
- 5 Observed
- 8 Other (e.g., saliva test)
- 9 Not Reported

Note: 1975 to 1979 data on the type of blood alcohol test were collected, but this data has since been removed from the analysis files.

1991 and later

Variable = ALC_RES (Alcohol Test Result)

Element = Blanks

- 00-93 Actual Value of blood alcohol concentration (BAC) test. (A value of 10 is a BAC of .10. The decimal is implied before first digit. The BAC is expressed as grams per deciliter or a clinical evaluation of the same.)
- 94 .94 or Greater (since 1995 the value 94 should be interpreted as .94 or greater)
- 95 Test Refused
- 96 None Given
- 97 AC Test Performed, Results Unknown
- 98 PBT Positive Reading with No Actual Value (since 2004)
- 99 Unknown if Tested

1975 to 1990

Variable = TEST_RES (Alcohol Test Result)

Element =

- 00 94 Actual Value of BAC test. A value of 10 is a BAC of .10. The decimal is implied before first digit. The BAC is expressed as grams per deciliter or a clinical evaluation of the same.
- 95 Test Refused 96 - None Given
- 97 AC Test Performed, Results Unknown
- 99 Unknown

2004 and later

Variable = ATST_TYP (Alcohol Test Type)

Element = 00 - Not Tested for Alcohol

01 - Whole Blood

02 - Breathalyzer "BAC"

03 - Urine 04 - Vitreous

05 - Blood Plasma/Serum

06 - Blood Clot

07 - Liver

08 - Other Test Type

09 - Unknown/Not Reported

10 - Preliminary Breath Test (PBT)

98 - Positive Reading with No Actual Value (since 2006)

1998 to 2003

Variable = ATST_TYP (Alcohol Test Type)

Element = 0 - Not Tested for Alcohol

1 - Whole Blood

2 - Breath "BAC"

3 - Urine

4 - Vitreous

5 - Blood Plasma/Serum

6 - Blood Clot

7 - Liver

8 - Other Test Type

9 - Unknown/Not Reported (since 2001)

1975 and later

Variable = DRINKING

Element = 0 - No (Alcohol Not Involved)

1 - Yes (Alcohol Involved)

8 - Not Reported

9 - Unknown (Police Reported)

Alcohol Multiple Imputation Code Example:

```
Alcohol data in FARS is often missing. NHTSA uses an imputation process to
scientifically create sound statistical estimates for the missing ALCOHOL
values. NHTSA uses a variety of characteristics including police-reported
drinking, age, gender, Protection system use, type of crash, time of day, and
driver of striking or struck vehicle to determine a distribution of alcohol
consumption for each missing data point.
The program below is an example of how NHTSA uses the imputed values.
     THIS PROGRAM CREATES
                              * /
                                    * /
     FIGURE 2 OF ALCOHOL REPORT
     ALCOHOL-RELATED FATALITIES BY YEAR */
     NATIONAL ESTIMATES
     PATH NAMES AER SYSTEM SPECIFIC */
OPTIONS NODATE NONUMBER PS=66 LS=165 MISSING='0' nofmterr;
PROC DATASETS LIBRARY=WORK;
DELETE MIDATA;
RUN;
QUIT;
** THE BY VARIABLE LIST, CAN BE YEAR STATE, ETC.;
%LET DO_VAR=YEAR;
/*USE YOUR PATH NAME FOR THE LOCATION OF THE DRIVER IMPUTED BAC DATA */
libname drvbac 'O:\TONJAL\DRVBAC';
%MACRO RUN_FATALS;
     This example is for a single year 2004 to 2004 */
%DO Y=2004 %TO 2004;
%LET YR=%SUBSTR(&Y,3,2);
    USE YOUR PATH NAMES FOR THE FARS ACCIDENT DATA */
LIBNAME FARS&YR "L:\FARSSAS\FARS&YR";
      STEP 1: MERGE FARS ACCIDENT FILE WITH THE */
     DRIVER IMPUTED BAC DATA */
```

```
DATA MULT_IMP;
     MERGE FARS&YR..ACCIDENT (KEEP=ST_CASE FATALS &DO_VAR month IN=A)
drvbac.drvbac&yr (IN=B);
     BY ST_CASE;
      IF A AND B;
     WEIGHT=FATALS;
      %MACRO MI;
     %DO I=1 %TO 10;
     IF A\&I=0 THEN APC\&I=1; /*(BAC = 0.00)
     ELSE APC&I=0;
     IF (1<=A&I<=14) THEN BPC&I=1; /*(0.01<=BAC<=0.04)
     ELSE BPC&I=0;
     IF (A&I>=15) THEN CPC&I=1; /*(0.05<=BAC<=0.07) */
     ELSE CPC&I=0;
     YEAR=&Y;
      %END;
      %MEND MI;
      %MI;
RUN;
     STEP 2: APPEND FOR MULTIPLE YEARS;
PROC APPEND BASE=MIDATA DATA=MULT_IMP FORCE;
RUN;
%END;
PROC SORT DATA=MIDATA;
BY &DO_VAR;
RUN;
     STEP 3: SUMMARY STATS ALONG THE BY VARIABLES;
%MACRO MI;
%DO I=1 %TO 10;
PROC MEANS NOPRINT DATA=MIDATA;
     VAR APC&I BPC&I CPC&I;
     BY &DO_VAR;
     FREQ FATALS;
     OUTPUT OUT=CASE&I N=TOTAL SUM=ASBAC&I BSBAC&I CSBAC&I
           MEAN=AS_PP&I BS_PP&I CS_PP&I;
RUN;
%END;
%MEND MI;
%MI;
RUN;
```

```
STEP 4: COMBINE RESULTS FROM 10 ESTIMATES;
DATA COMBINE_IMPS;
      %MACRO COMBINE;
      %DO I=1 %TO 10;
            SET CASE&I;
      SBAC0=MEAN(ASBAC1,ASBAC2,ASBAC3,ASBAC4,ASBAC5,ASBAC6,ASBAC7,ASBAC8,ASBA
C9, ASBAC10);
      SBAC1=MEAN(BSBAC1,BSBAC2,BSBAC3,BSBAC4,BSBAC5,BSBAC6,BSBAC7,BSBAC8,BSBA
C9, BSBAC10);
      SBAC2=MEAN(CSBAC1,CSBAC2,CSBAC3,CSBAC4,CSBAC5,CSBAC6,CSBAC7,CSBAC8,CSBA
C9, CSBAC10);
            SBAC3=SBAC1+SBAC2;
      %END;
      %MEND COMBINE;
      %COMBINE;
      FATALS=1; /*SINCE THIS HAS FINAL RESULTS, SET WEIGHT TO 1 */
RUN;
DATA FINAL;
     SET COMBINE_IMPS;
RUN;
     STEP 5: TABULATE RESULTS;
     USE YOUR PATH NAME FOR THE OUTPUT PDF FILE */
ODS PDF FILE='C:\ANALYSIS\ALCOHOL\RUNS\ALCOHOL-RELATED FATALITIES.PDF';
PROC TABULATE DATA=FINAL MISSING out=test;
      CLASS &DO VAR;
      VAR SBACO SBAC1 SBAC2 SBAC3 TOTAL;
      TABLE (YEAR=''), (TOTAL='Total'*(sum*f=comma6.)
                                    (SBAC2='0.15+')*(SUM*F=COMMA6.
PCTSUM<TOTAL>*F=5.1))/
      RTS=20 BOX='';
      KEYLABEL N=' ' ALL='Total' SUM='Num' PCTSUM='Percent';
      TITLE1 'FATALITIES IN MOTOR VEHICLE TRAFFIC CRASHES';
      TITLE2 'alcohol-related ';
RUN;
ODS PDF CLOSE;
%MEND RUN FATALS;
%RUN_FATALS;
```

Body Type

This comes from the Vehicle File

(Also see V_CONFIG and CARGO_BT for trucks and buses as well as VIN_BT, VIN body type.)

1991 and later

Except as noted By numerical order

Variable = BODY TYP

Element =

- 01 Convertible (excludes sunroof, T-bar)
- 02 2-Door Sedan/Hardtop/Coupe
- 03 3-Door/2-Door Hatchback
- 04 4-Door Sedan/Hardtop
- 05 5-Door/4-Door Hatchback
- 06 Station Wagon (excluding van and truck-based)
- 07 Hatchback, number of doors unknown
- 08 Other auto (1991 1993 only)
- 08 Sedan/Hardtop, number of doors unknown (since 1994)
- 09 Unknown auto type (1991 1993 only)
- 09 Other or Unknown automobile type (since 1994)
- 10 Auto-Based Pickup
- 11 Auto-Based Panel (cargo station wagon, auto-based ambulance or hearse)
- 12 Large Limousine more than 4 side doors or stretch chassis
- 13 Three-Wheel Automobile or Automobile Derivative
- 14 Compact Utility (ANSI D-16 Utility Vehicle Categories "Small" and "Midsize")
- 15 Large Utility (ANSI D-16 Utility Vehicle Categories "Full Size" and "Large")
- 16 Utility Station Wagon
- 19 Utility Unknown Body
- 20 Minivan
- 21 Large Van Includes van-based buses
- 22 Step Van or Walk-In Van
- 23 Van Motorhome (deleted in 2003 and later)
- 24 Van-Based School Bus (1993 to 2002 only)
- 25 Van-Based Transit Bus (1993 to 2002 only)
- 28 Other Van Type (Hi-Cube Van)
- 29 Unknown Van Type
- 30 Compact Pickup (Gross Vehicle Weight, GVWR, < 4,500 lbs)
- 31 Standard Pickup (4,500 lbs GVWR < 10,000 lbs)
- 32 Pickup with Slide-In Camper
- 33 Convertible Pickup
- 39 Unknown (pickup style) Light Conventional Truck Type (Continued on Next Page)

This comes from the Vehicle File.

Also see V CONFIG and CARGO BT for trucks and buses as well as VIN BT, VIN body type.

1991 and later

Except as noted By numerical order

- 40 Cab Chassis-Based (includes light stake, light dump, light tow, rescue vehicles)
- 41 Truck-Based Panel
- 42 Light-Truck-Based motorhome (*chassis mounted*)
- 45 Other Light Conventional Truck Type (*includes stretched suburban limousine*)
- 48 Unknown Light Truck Type (not a pickup)
- 49 Unknown Light Vehicle Type (automobile, utility vehicle, van or light truck)
- 50 School Bus
- 51 Cross-Country/Intercity Bus (i.e., Greyhound)
- 52 Transit Bus (city Bus)
- 58 Other Bus Type
- 59 Unknown Bus Type
- 60 Step Van
- 61 Single-Unit Straight Truck (10,000 lbs.<GVWR< or =19,500 lbs.)
- 62 Single-Unit Straight Truck (19,500 lbs.<GVWR< or =26,000 lbs.)
- 63 Single-Unit Straight Truck (GVWR>26,000 lbs.)
- 64 Single-Unit Straight Truck (GVWR unknown)
- 65 Medium/Heavy Truck-Based Motorhome
- 66 Truck/Tractor (cab only, or with any number of trailing units: any weight)
- 67 Medium/Heavy Pickup (GVWR > 10,000 lbs.) [since 2001]
- 71 Unknown if single-unit or combination unit Medium Truck (10,000 lbs < GVWR < 26,000 lbs)
- 72 Unknown if single-unit or combination-unit Heavy Truck (GVWR>26,000 lbs.)
- 73 Camper or Motorhome, Unknown Truck Type
- 78 Unknown Medium/Heavy Truck Type
- 79 Unknown Truck Type
- 80 Motorcycle
- 81 Moped (motorized bicycle)
- 82 Three-Wheel Motorcycle/Moped Not All-Terrain Vehicle

This comes from the Vehicle File.

Also see V_CONFIG and CARGO_BT for trucks and buses as well as VIN_BT, VIN body type.

1991 and later

Except as noted By numerical order

- 83 Off-Road Motorcycle (2-wheel) (since 1993)
- 88 Other Motored Cycle Type (mini-bikes, motor scooters)
- 89 Unknown Motored Cycle Type
- 90 ATV (all-terrain vehicle; includes 3 or 4 wheels)
- 91 Snowmobile
- 92 Farm Equipment Other Than Trucks
- 93 Construction Equipment Other Than Trucks (includes graders)
- 94 Motorized Wheel Chair (since 1997)
- 97 Other Vehicle Type (includes go-cart, forklift, city street sweeper, dune/swamp buggy, golf cart)
- 99 Unknown Body Type

This comes from the Vehicle File.

Also see V CONFIG and CARGO BT for trucks and buses as well as VIN BT, VIN body type.

1982 to 1990

By numerical order

Variable = BODY TYP

Element = 01 - Convertible

02 - 2-Door Sedan/HT/Coupe

03 - 3-Door/2-Door Hatchback

04 - 4-Door Sedan/HT

05 - 5-Door/4-Door Hatchback

06 - Station Wagon

07 - Hatchback/number of doors unknown

08 - Other Auto

09 - Unknown Auto Type

10 - Auto Pickup

11 - Auto Panel

12 - Short Utility/Not Truck-Based

13 - Large Limousine

14 - 3-Wheel vehicle unknown body type

20 - Motorcycle

21 - Moped

27 - 3-Wheel Motorcycle or Moped

28 - Other Cycle

29 - Unknown Cycle

30 - School Bus

31 - Cross-Country/Intercity

32 - Transit Bus

38 - Other Bus

39 - Unknown Bus

40 - Van

41 - Van Commercial Cutaway

42 - Van Motorhome

48 - Other Van type

49 - Unknown Van type

50 - Pickup

51 - Pickup w/Slide-In Camper

52 - Pickup-Based Motorhome

53 - Cab Chassis Based

54 - Truck-Based Panel

55 - Truck-Based SW

56 - Truck-Based Utility

This comes from the Vehicle File.

Also see V_CONFIG and CARGO_BT for trucks and buses as well as VIN_BT, VIN body type.

1982 to 1990

By numerical order

- 58 Other Light Conventional Truck
- 59 Unknown Light Convent Truck
- 67 Utility, Base Body Unknown
- 69 Unknown Light Truck
- 70 Straight Truck, low GVW
- 71 Straight Truck, medium GVW
- 72 Straight Truck, high GVW
- 73 Medium/Heavy Truck Motorhome
- 74 Truck/Tractor
- 75 Unknown Med Truck
- 76 Unknown Heavy Truck
- 77 Camper/Motorhome
- 78 Single-Unit Straight Truck GVW Unknown
- 79 Unknown Truck Type
- 80 Snowmobile
- 81 Farm Equipment/Not Trucks
- 82 ATV, Dune/Swamp Buggy
- 83 Construction Equipment/Not Trucks
- 88 Other
- 89 Unknown Other Vehicle
- 90 Three-Wheel Vehicle Unknown Body Type
- 99 Unknown Body Type

This comes from the Vehicle File.

1975 to 1981

By numerical order

Variable = BODY_TYP

Element =

- 01 Convertible
- 02 2-Door Sedan HT/Coupe
- 03 4-Door Sedan HT
- 04 Hatchback
- 05 Car-Pickup Body
- 06 Station Wagon
- 07 On/Off Road Vehicle Jeep CJ-S, Bronco, Blazer, Scout, etc. (1975-1979)
- 08 Other Auto
- 09 Unknown Auto Type
- 15 Motorcycle
- 16 Moped
- 17 Other Cycle
- 18 Unknown Cycle
- 25 School Bus
- 26 Cross-County
- 27 Transit Bus
- 28 Other Bus
- 29 Unknown Bus
- 35 Snowmobile
- 36 Farm Equipment
- 37 Dune/Swamp Buggy
- 38 Construction Equipment
- 39 Ambulance/Hearse Type
- 40 Large Limousine
- 41 Camper/Motorhome
- 42 Firetruck
- 43 On/Off Road Vehicle Jeep CJ-S, Bronco, Blazer, Scout, etc. (1980-1981)
- 44 Other Special Vehicle
- 45 Ambulance EMS
- 50 Pickup
- 51 Van
- 52 Truck Based Station Wagon
- 53 Straight Truck, Low GVW
- 54 Straight Truck, Medium GVW

This comes from the Vehicle File.

1975 to 1981

By numerical order

55 - Straight Truck, High GVW

56 - Straight Truck, Unknown GVW

57 - Two-Unit Truck

58 - Multi-Unit Truck

59 - Truck-Tractor

60 - Unknown Type Truck

99 - Unknown

Vehicle (Body Type) Classification

Variable = BODY_TYP by NHTSA vehicle category

NHTSA has precise definitions for several vehicle categories, such as passenger cars, pickups, buses etc. For some categories, one will also need the variable TOW_VEH.

LE is less than or equal EQ is equal

Vehicle Body		Data Year and Code	
Type Classification	1975-1981 (BODY_TYP)	1982-1990 (BODY_TYP)	1991 and later (BODY_TYP)
Passenger Cars	01 LE BODY_TYP LE 09	01 LE BODY_TYP LE 11 OR BODY_TYP EQ 67	01 LE BODY_TYP LE 11
Light Trucks	BODY_TYP EQ 43 OR BODY_TYP EQ 50 OR BODY_TYP EQ 52 OR (BODY_TYP EQ 60 AND TOW_VEH EQ 0)	BODY_TYP EQ 12 OR 50 LE BODY_TYP LE 51 OR 53 LE BODY_TYP LE 56 OR 58 LE BODY_TYP LE 59 OR 68 LE BODY_TYP LE 69 OR (BODY_TYP EQ 79 AND [TOW_VEH EQ 0 OR TOW_VEH EQ 9])	14 LE BODY_TYP LE 19 OR 30 LE BODY_TYP LE 41 OR 45 LE BODY_TYP LE 49 OR (BODY_TYP EQ 79 AND [TOW_VEH EQ 0 OR TOW_VEH EQ 9])
Utility Vehicles Note that utility vehicles are also part of the light- truck category	BODY_TYP EQ 43	14 LE BODY_TYP LE 19 BODY_TYP EQ 12 OR BODY_TYP EQ 56 OR BODY_TYP EQ 68	14 LE BODY_TYP LE 19

Body Type (Continued) This comes from the Vehicle File.

Vehicle (Body Type) Classification

Variable = BODY_TYP BY NHTSA vehicle category

Vehicle Body Type Classification	Data Year and Code		
	1975-1981 (BODY_TYP)	1982-1990 (BODY_TYP)	1991 and later (BODY_TYP)
Pickups	BODY_TYP EQ 50	50 LE BODY_TYP LE 51	30 LE BODY_TYP LE 39 {See BODY_TYP value 67 from 2001}
Vans	BODY_TYP EQ 51	40 LE BODY_TYP LE 41 OR 48 LE BODY_TYP LE 49	20 LE BODY_TYP LE 22 OR 28 LE BODY_TYP LE 29 {OR 24 LE BODY_TYP LE 25 since 1993}
Light Trucks & Vans	BODY_TYP EQ 43 OR 50 LE BODY_TYP LE 52 OR (BODY_TYP EQ 60 AND TOW_VEH EQ 0)	BODY_TYP EQ 12 OR 40 LE BODY_TYP LE 41 OR 48 LE BODY_TYP LE 51 OR 53 LE BODY_TYP LE 56 OR 58 LE BODY_TYP LE 59 OR 68 LE BODY_TYP LE 69 OR (BODY_TYP EQ 79 AND [TOW_VEH EQ 0 OR TOW_VEH EQ 9])	14 LE BODY_TYP LE 22 OR 28 LE BODY_TYP LE 41 OR 45 LE BODY_TYP LE 49 OR (BODY_TYP EQ 79 AND [TOW_VEH EQ 0 OR TOW_VEH EQ 9]) {OR 24 LE BODY_TYP LE 25 since 1993}
Passenger Vehicles	01 LE BODY_TYP LE 09 OR BODY_TYP EQ 43 OR 50 LE BODY_TYP LE 52 OR (BODY_TYP EQ 60 AND TOW_VEH EQ 0)	01 LE BODY_TYP LE 12 OR 40 LE BODY_TYP LE 41 OR 48 LE BODY_TYP LE 51 OR 53 LE BODY_TYP LE 56 OR 58 LE BODY_TYP LE 59 OR 67 LE BODY_TYP LE 69 OR (BODY_TYP EQ 79 AND [TOW_VEH EQ 0 OR TOW_VEH EQ 9])	01 LE BODY_TYP LE 11 OR 14 LE BODY_TYP LE 22 OR 28 LE BODY_TYP LE 41 OR 45 LE BODY_TYP LE 49 OR (BODY_TYP EQ 79 AND [TOW_VEH EQ 0 OR TOW_VEH EQ 9]) {OR 24 LE BODY_TYP LE 25 since 1993}
Medium Trucks	53 LE BODY_TYP LE 54 OR BODY_TYP EQ 56	70 LE BODY_TYP LE 71 OR BODY_TYP EQ 75 OR BODY_TYP EQ 78	60 LE BODY_TYP LE 62 OR BODY_TYP EQ 64 OR BODY_TYPEQ 67 BODY_TYP EQ 71

Body Type (Continued) This comes from the Vehicle File.

Vehicle (Body Type) Classification

Variable = BODY_TYP BY NHTSA vehicle category

Vehicle Body Type Classification	Data Year and Code			
	1975-1981 (BODY_TYP)	1982-1990 (BODY_TYP)	1991 and later (BODY_TYP)	
Heavy Trucks	BODY_TYP EQ 55 OR 57 LE BODY_TYP LE 59 OR (BODY_TYP EQ 60 AND TOW_VEH EQ 1)	BODY_TYP EQ 72 OR BODY_TYP EQ 74 OR BODY_TYP EQ 76 OR (BODY_TYP EQ 79 AND [1 LE TOW_VEH LE 4])	BODY_TYP EQ 63 OR BODY_TYP EQ 66 OR BODY_TYP EQ 72 OR BODY_TYP EQ 78 OR (BODY_TYP EQ 79 AND [1 LE TOW_VEH LE 4])	
Large Trucks	53 LE BODY_TYP LE 59 OR (BODY_TYP EQ 60 AND TOW_VEH EQ 1)	70 LE BODY_TYP LE 72 OR 74 LE BODY_TYP LE 76 OR BODY_TYP EQ 78 OR (BODY_TYP EQ 79 AND [1 LE TOW_VEH LE 4])	60 LE BODY_TYP LE 64 OR 66 LE BODY_TYP LE 67 OR 71 LE BODY_TYP LE 72 OR BODY_TYP EQ 78 OR (BODY_TYP EQ 79 AND [1 LE TOW_VEH LE 4])	
Combination Trucks	([53 LE BODY_TYP LE 56] AND TOW_VEH EQ 1) OR 57 LE BODY_TYP LE 59 OR (BODY_TYP EQ 60 AND TOW_VEH EQ 1)	(70 LE BODY_TYP LE 72) AND [1 LE TOW_VEH LE 4]) OR BODY_TYP EQ 74 OR (75 LE BODY_TYP LE 76) AND [1 LE TOW_VEH LE 4]) OR (78 LE BODY_TYP LE 79) AND [1 LE TOW_VEH LE 4])	(60 LE BODY_TYP LE 64 AND [1 LE TOW_VEH LE 4]) OR (71 LE BODY_TYP LE 72 AND [1 LE TOW_VEH LE 4]) OR (78 LE BODY_TYP LE 79 AND [1 LE TOW_VEH LE 4]) OR BODY_TYP EQ 66	
Single-Unit Trucks		[70 LE BODY_TYP LE 72 OR 75 LE BODY_TYP LE 76 OR BODY_TYP EQ 78] AND [TOW_VEH EQ 0 OR TOW_VEH EQ 9]	[60 LE BODY_TYP LE 64 OR 71 LE BODY_TYP LE 72 OR BODY_TYP EQ 78 OR BODY_TYP EQ 67] AND [TOW_VEH EQ 0 OR TOW_VEH EQ 9] See V_CONFIG	
Motorcycles	15 LE BODY_TYP LE 18	20 LE BODY_TYP LE 29	80 LE BODY_TYP LE 89	
Buses	25 LE BODY_TYP LE 29	30 LE BODY_TYP LE 39	50 LE BODY_TYP LE 59 See V_CONFIG	

1991 and later

* Within the yearly NHTSA publication <u>Traffic Safety Facts</u>, the term "Light Trucks" includes vans.

Note BODY_TYP 12, large limousines and BODY_TYP 13, three-wheel automobiles or automobile derivatives, are not included as part of Passenger Cars or Passenger Vehicles.

When defining **School Buses** 1993 and later be sure to include the **new** body type **24** (**van-based school bus**). However, body type 24 is not part of Buses.

When defining **Transit Buses** 1993 and later be sure to include the **new** body type **25** (**van-based transit bus**). However, body type **25** is not part of Buses.

Note: A single-unit truck that tows another vehicle, or a bobtail, is considered a combination truck.

1982 to 1990

* Within the yearly NHTSA report <u>Fatal Accident Report System</u>, the term "Light Truck" includes vans. Utility vehicles are also part of the light-truck category.

Note: BODY_TYP 13, large limousines and BODY_TYP 14, three-wheel automobiles or automobile derivatives, are not included as part of Passenger Cars or Passenger Vehicles.

Note: A single-unit truck that tows another vehicle, or a bobtail by itself, is considered a combination truck.

1975 to 1981

- * Within the yearly NHTSA report <u>Fatal Accident Reporting System</u>, the term "Light Trucks" includes Vans.
- ** Note that utility vehicles are also part of the light truck category

The body type data does not track with the original documentation. For example, the documentation states that BODY_TYP EQ 7 is for utility vehicles. However, when the files are examined one sees that BODY_TYP EQ 43 is the value that will provide the desired result. The files have been modified to make the early years for this variable compatible with 1981.

Note: BODY_TYP 40, large limousines, are not included as part of Passenger Cars or Passenger Vehicles.

City/County

The city data are found in the Accident File

1975 and later

Variable = CITY

Element = Blanks

0000 - Not Applicable

0001-9996 - Use GSA Geographical Elements

9997 - Other 9999 - Unknown

Variable = COUNTY

Element = Blanks

000 - Not Applicable

001-996 - Use GSA Geographical Codes

997 - Other 999 - Unknown

Note: GSA geographical codes are some what stable. Occasionally one element will be divided into two elements.

If you need a copy of the current city/county elements contact GSA at 202-501-0176 or 202-219-0077.

Date

1975 and later

Variables = DAY (of the crash/accident, also in the Accident File)

DEATH DA (Day of the month of the death)

Element = 01-31 - The Day of the Month

1975 and later

Variables = MONTH (of the crash/accident also in the Accident file)
DEATH_MO (Month of the death)

Element = 01-12 - The Month (01 = January ... 12 = December)

1998 and later

Variable = DEATH_YR

Element = ALL four digits of the year, e.g., 1998 for 1998.

Note that a person can die the year <u>after</u> the crash year.

1975 to 1997

Variable = DEATH_YR

Element = Last two digits of the year, e.g., 92 for 1992.

Note that a person can die the year after the crash year

Death Certificate Number

1991 and later

Variable = CERT_NO

Element = Blanks

00000000000 - Not Applicable (not a fatality) 12 0's

Any Numeric Characters 999999999999 - Unknown 12 9's

First four digits is the GSA City element where the death occurred

9997 - No element for this city

9999 - City where death occurred cannot be found on death certificate

Digits 5 & 6 GSA State Element

Last 6 digits Sequence Number (as assigned by State Vital

Statistics Department)

Drugs

1993 and later

Note the FARS coder may have used any of the three variables to code a result of a drug test. One must test all three variables to insure that the selected result is included.

Variables = DRUGRES1, or DRUGRES2, or DRUGRES3

Element = 000 - Not Tested for Drugs

001 - No Drugs Reported

100-295 - Narcotic

300-395 - Depressant

400-495 - Stimulant

500-595 - Hallucinogen

600-695 - Cannabinol

700-795 - Phencyclidine (PCP)

800-895 - Anabolic Steroid

900-995 - Inhalant

996 - Other Drugs

997 - Tested for Drugs, Results Unknown

998 - Tested for Drugs, Drugs Found, Type Unknown

999 - Unknown if Tested for Drugs

1991 to 1992

Variable = DRUG RES

Element = 00 - Not Tested for Drugs

01 - No Drugs Reported

02 - Narcotic

03 - Depressant

04 - Stimulant

05 - Hallucinogen

06 - Cannabinol

07 - Phencyclidine (PCP)

08 - Inhalant

09 - Multiple Drugs (From elements 02 to 08)

10 - Other Drugs (all other drugs excluding nicotine, aspirin, alcohol)

97 - Tested for Drugs, Results Unknown

98 - Tested for Drugs, Drugs Found, Type Unknown

99 - Unknown if Tested for Drugs

Drugs (Continued)

1993 and later

Variables = DRUGTST1 or DRUGTST2 or DRUGTST3

Element = 0 - Not Tested for Drugs

1 - Blood Test2 - Urine Test

3 - Both: Blood and Urine Tests (since 1993)

7 - Unknown Test Type 8 - Other Type Test

9 - Unknown if Tested for Drugs

1991 to 1992

Variable = DRUGTEST

Element = 0 - Not Tested For Drugs

1 - Blood Test 2 - Urine Test

7 - Unknown Test Type 8 - Other Type Test

9 - Unknown if Tested for Drugs

1991 and later

Variable = DRUGS (Police - Reported Drug Involvement)

Element = 0 - No (Alcohol Not Involved)

1 - Yes (Alcohol Involved)

8 - Not Reported

9 - Unknown (Police Reported)

1991 and later

Variable = DRUG_DET (Method of Other Drug Determination by Police)

Element = Blank

1 - Evidential Test (*Blood, Urine*)

2 - Drug Recognition Technician (DRT) determination

3 - Behavioral

7 - Other

8 - Not Reported

Drugs (Continued)

1987 to 1990

Variable = TOXCLGY

Element = 0 - No blood test given

BLOOD TEST GIVEN, RESULTS KNOWN

- 1 No Drugs Reported
- 2 Drugs Reported (excluding nicotine, aspirin)
- 3 Not tested for Drugs

BLOOD TEST GIVEN, RESULTS UNKNOWN

- 7 Test for Drugs, Results, Unknown
- 8 Unknown if Tested for Drugs
- 9 Unknown if Drug Test Given

Ejection Extrication

2007 and later

Variable = EJECTION

Element = Blank

0 - Not Ejected

1 - Totally Ejected

2 - Partially Ejected

8 - Not Applicable

9 - Unknown

1975 to 2006

Variable = EJECTION

Element = Blank

0 - Not Ejected or Not Applicable

1 - Totally Ejected

2 - Partially Ejected

9 - Unknown

In the mid 70s there were a large number of people coded as ejection unknown and a corresponding small number of people coded as not ejected. However, the totally ejected and partially ejected counts are the same magnitude as in later years.

1991 and later

Variable = EJ PATH

Element = Blank

- 0 Not Ejected/Not Applicable
- 1 Through Side Door Opening (all side doors)
- 2 Through Side Window (all side windows, bus side windows)
- 3 Through Windshield (front windshield only)
- 4 Through Back Window (standard rear window, back window of Bronco, van)
- 5 Through Back Door/Tailgate (station wagon tailgate, back door of truck, back door of Bronco, van)
- 6 Through Roof Opening (sun roof, convertible top down, t-top, targa top)
- 7 Through Roof (convertible top up)
- 8 Other Path (e.g., back of pickup truck, torn-off roof, car cut in half)
- 9 Unknown/Unknown Path

Ejection Extrication (Continued)

1975 and later

Variable = EXTRICAT

Element = Blank

0 - Not Extricated1 - Extricated9 - Unknown

From 1975 to 1976 the EXTRICAT and EJECTION variables were combined in a single field. The files were changed in 1977 to the current format. In 1975 and 1976 there are fewer persons identified as not extricated than in later years. Both the count of extricated persons and unknowns seem high for these years. From 1977 to 1981 there was not an edit check to prevent one coding an occupant as being both ejected and extricated. There are 69, 48, 83, 98, and 88 persons coded as both totally ejected and extricated in the 1977, 1978, 1979, 1980, and 1981 respectively.

In Massachusetts, if an occupant is not injured, data for Protection system use and ejection are not coded on the police crash report.

NHTSA'S Ejection		
	Data Year and Element	
Classification	1975 and later	
	(EJECTION)	
Not Ejected	0	
Ejected	1-2	
Unknown	9	

Emergency Use

This comes from the Vehicle file.

1977 and later

Variable = EMER_USE

Element = 0 - No

1 - Yes Only if the vehicle was being used as an emergency vehicle at the time of the crash.

Fatal Injury at Work

1987 and later

Variable = WORK_INJ

Element = Blank

0 - No (the injury was not at work)1 - Yes (the injury was on the job)

8 - Not Applicable (the victim was not a fatality use)

9 - Unknown

Fire Occurrence

This comes from the Vehicle file

1975 and later

Variable = FIRE_EXP

Element = Blank

0 - No Fire

1 - Fire Occurred in Vehicle during Crash

From 1975 to 1979 if an explosion occurred in the vehicle, with or without a fire, this variable would also be set to 1.

Harmful Event

HARM_EV is from the Accident Files and is repeated here

2004 and later

Variables = HARM EV

First harmful event applies to the crash. The most harmful event variable M_HARM applies to the vehicle. Harmful events are judgment calls of the FARS analysts based on the data within the police crash report. Note that Most Harmful Event M_HARM was not collected prior to 1979.

Element = 01 - Overturn/Rollover

This element is used if a vehicle rotates 90° or more, side-to-side or end-to-end, producing the first damage or injury. For motorcycles, laying the motorcycle down on its side is sufficient to code overturn if damage or injury is produced.

02 - Fire/Explosion

03 - Immersion

04 - Gas Inhalation

This element includes injury or death from carbon monoxide fumes leaking from a motor vehicle in transport.

05 - Fell/Jumped From Vehicle

The element is used when falling or jumping (not suicide) from the vehicle is the first event causing damage or injury. For example, a passenger of a motor vehicle in transport leans against the car door, it opens and the passenger falls out and is injured by the fall.

06 - Injured in Vehicle

Use where an occupant is injured during an unstabilized situation without a collision. Examples: a pickup truck stops short and its load crashes through the passenger compartment, injuring or killing the driver, or a part of the engine comes loose and bounces back into its own vehicle.

07 - Other Non-Collision

As an example, driving off a cliff where damage is not the result of an overturn or collision with an object.

- 08 Pedestrian
- 09 Pedalcycle
- 10 Railway Train
- 11 Animal

This element is used for collisions with animals (domesticated or wild) that are not themselves being used as transportation or to draw a wagon, cart or other transport device. See element 49 for ridden animals and animals drawing transport devices. See Driver Level-Related Factor. - 83 – Live Animal in Road to determine if it applies.

12 - Motor Vehicle in Transport on Same Roadway

Use this element when one motor vehicle collides with another motor vehicle on an undivided highway or the same side of a divided highway.

HARM EV is from the Accident Files and is repeated here

2004 and later

13 - Motor Vehicle in Transport on Other Roadway

This element differs from Element 12 in that it applies to events where a vehicle leaves one roadway and enters a different roadway, having a collision with a motor vehicle in transport in a different roadway. Example: one vehicle travels across the median of a divided highway, enters oncoming traffic, and is struck; or, when a vehicle traveling on an overpass, leaves the trafficway and strikes or is stuck by vehicle traveling on a trafficway below.

Element 13 should not be used in an "at intersection crash" (where the First Harmful Event occurs in the intersection).

14 - Parked Motor Vehicle (not In Transport)

This element refers to the collision of a motor vehicle in transport with a motor vehicle not in transport. Parked motor vehicle includes vehicles parked outside the roadway and those parked in the roadway in lanes not designed for travel at the time of crash. (Do not include Vehicle/Driver Level information for the parked vehicle. Do include Person Level information if there were occupants in the vehicle.). Occupants of parked motor vehicles are coded Non-motorists.

15 - Non-motorist on Personal Conveyance

A personal conveyance is (1) a human-powered, non-motorized device not propelled by pedaling, (2) such devices even when motorized. Includes rideable toys (roller skates, inline skates, skateboards, skates, baby carriages, scooters, toy wagons), motorized rideable toys (motorized skateboard, motorized scooter, motorized toy car), devices for personal mobility assistance (Segway-style devices, motorized and non-motorized wheelchairs, handicapped scooters).

Exclusions: Golf carts, low-speed vehicles (LSV), go-carts, mini-bikes are excluded because they are motor vehicles (see Collision with Motor Vehicle Elements.)

16 - Thrown or Falling Object

This element is a non-collision event and, unless there is another collision during the crash, IMPACT POINTS for the vehicle involved must be coded 00 Examples: falling tree/rock, dropping/throwing something off bridge, throwing a snowball. However, it does not have to come from above. Excludes cataclysms.

17 - Boulder

This element is a rock of sufficient mass that when struck by a motor vehicle moves very little and remains basically intact. It may be considered as a fixed object.

HARM EV is from the Accident Files and is repeated here

2004 and later

18 - Other Object (not fixed)

This element is used for fallen trees, already lying in roadway; construction cones or barrels on road (temporary).

See Element 45- Working Construction, Maintenance or Utility Vehicles for transport devices used as equipment (i.e., cherry picker at work, paint striper at work, etc.).

19 - Building

20 - Impact Attenuator/Crash Cushion

This element is used if a device for controlling the absorption of energy is released during vehicle collision *("crash cushions")*. Its most common application involves the protection of fixed roadside objects such as bridge piers, elevated gores at exit ramps, etc. Examples include barrels filled with water or sand, and plastic collapsible structures.

21 - Bridge Pier or Abutment

This element refers to support structures most likely to be struck by vehicles passing under bridges (see element 43-Other Fixed Object for vehicles striking the bottom of a bridge while traveling on a trafficway underneath it). If the vehicle first strikes a concrete barrier protecting a bridge pier or abutment, use element 25-Concrete Traffic Barrier.

Bridge Pier – a square or round column of stone, concrete, brick, steel, or wood for supporting a bridge between abutments.

Bridge Abutment – wall supporting the ends of a bridge generally retaining or supporting the embankment under bridge ends and composed of stone, concrete, brick, or wood. (*Includes wing-walls*.)

22 - Bridge Parapet End

This element is used for components of the upper portion of bridges. The end of a low wall that runs along the outer most edge of the roadway or sidewalk on the bridge and usually composed of brick, stone, or concrete. The term "balustrade" is often used synonymously with "parapet."

23 - Bridge Rail

This element is for components of the upper portion of bridges. A wooden, brick, stone, concrete, or metal fence-like wall which runs along the outermost edge of the roadway or sidewalk on the bridge or a rail constructed along the top of a parapet.

- g) A bridge does not need to support another roadway. It may be an overpass for a train or even for a viaduct (water conduit).
- h) See bridge components diagram for bridge elements 21, 22 and 23.
- i) Barriers as in elements 24, 25 and 26 refer to a physical structure such as a guardrail, a concrete safety barrier or a rock wall that has the primary function of preventing cross-median travel by deflecting and redirecting vehicles along the roadway on which they were traveling. Therefore, trees, curbing, rumble strips, and drain depressions are not barriers.

Element 50 (Bridge Overhead Structure) is used when striking the bottom of a bridge while traveling on a trafficway underneath it.

HARM EV is from the Accident Files and is repeated here

2004 and later

24 - Guardrail Face

This element represents a low barrier running along the edge of a road shoulder either on the right or the left and which has the primary longitudinal structure composed of metal (plates, cable, mesh, box beam, etc.).

A guardrail is differentiated from element 25-Concrete Traffic Barrier by the material making up the greatest part of the longitudinal portion of the structure. In the case of guardrails, these are metal whereas in concrete barriers these are concrete (including concrete rails).

Guardrails that serve as bridge rails should be coded 23 - Bridge Rail.

25 - Concrete Traffic Barrier

Refers to the longitudinal traffic barriers constructed of concrete and located on the outside of the road surface, in a median, or in gore areas. This includes all temporary concrete barriers regardless of location (i.e., temporary Jersey barrier on a bridge being used to control traffic during bridge repair/construction). Concrete walls (vertical side surfaces) do not apply here; see element 39-Wall.

When a vehicle is traveling under a bridge and strikes a concrete barrier used to protect the bridge pier or abutment use element 25.

26 - Other Traffic Barrier

This element is used for all other longitudinal barriers such as wood or rock and unknown barrier composition types.

27 - Highway/Traffic Sign Post

This element is used when the post supporting a traffic sign, or the sign itself, is hit by a motor vehicle in transport. Includes mile markers. (See element 46 for traffic signal supports.)

28 - Overhead Sign Support/Sign

This element is used when the sign supported is above the highway. The difference between elements 27 and 28 is the location of the sign (overhead or the side of the road).

29 - Luminary/Light Support

This element refers to supports for highway lighting systems, not including other private lighting systems (e.g., parking lot lights). Support does not include other fixed objects to which lighting is affixed (e.g., telephone poles).

30 - Utility Pole

Electrical, telephone, cable and other utility pole supports.

31 - Other Post, Other Pole, or Other Support

This element is used for posts other than highway signs. (e.g., reflectors on poles along side of roadway, parking meters, flag poles, etc.). (For mailbox posts, use element 53 – Mail Box (since 2004))

32 - Culvert

This element is any structure entirely under the roadway (*driveway or entranceway*) and less than 20 feet in span measured along the center line of the roadway.

HARM EV is from the Accident Files and is repeated here

2004 and later

33 - Curb

This element is a concrete or asphalt structure up to 12 inches in height, which borders the roadway. It provides drainage control and pavement edge delineation. The face of the curb may be sloped or vertical. Be careful that the PAR provides some indication that damage has occurred when a vehicle strikes a curb.

- 34 Ditch
- 35 Embankment Earth
- 36 Embankment Rock, Stone, or Concrete
- 37 Embankment Material Type Unknown

Element 35-37 (Embankments) are raised structures to hold back water, to carry a roadway, or the result of excavation or washout (including erosion) that may be faced with earth (element 35) or rock (sometimes called a berm), stone or concrete (element 36). An embankment can usually be differentiated from a wall by its incline, whereas a wall is usually vertical. However, there are exceptions; such as a retaining wall which may be inclined or a vertical embankment caused by a natural event such as a washout.

In crashes involving a field approach or crossing, if in doubt about when to use elements 32, 34 (*Culvert/Ditch*) or elements 35-37 (*Embankment*) use these criteria:

- m) Use element 32, 34 if the driver would not have been able to recover from the ditch even if there had been no field approach *(crossing)*.
- n) Use element 35, 36, 37 if the driver would have been able to recover from the ditch, but struck the field approach *(crossing)* prior to doing so.
- o) Use element 35, 36, 37 if it is not known whether or not the driver would have been able to recover from the ditch and a field approach (crossing) is involved.

38 - Fence

This element includes the fence posts. A fence can be made of wood, chain link, stone, etc. (not shrub hedges serving as containment for property).

39 - Wall

This element is a primarily vertical (\pm 15 degrees from vertical) structure composed of concrete, metal, timber, or stone which is not part of a building or a fence but typically is used for retaining earth, abating noise, and separating areas but not for containment as in the primary function of a fence. Also not included as walls are wing-walls, which are attached to ends of bridge abutments and extend back at an angle from the roadway. Wing-walls should be coded as element 21.

- 40 Fire Hydrant
- 41 Shrubbery

HARM EV is from the Accident Files and is repeated here

2004 and later

42 - Tree (Standing Tree Only)

This element is used when a vehicle strikes a standing tree. If a vehicle strikes a tree lying in the roadway, use element 18 – Other Object (Not Fixed). If a tree falls on a vehicle as it is passing by, use element 16 – Thrown or Falling Object.

43 - Other Fixed Object

This is used when the object is fixed (considered a permanent structure) and is not described by any of the other fixed object elements. Includes utility wires and guy wires attached to utility poles.

44 - Pavement Surface Irregularity

Potholes, grooves, and grates are examples.

45 - Working Construction, Maintenance or Utility Vehicles

This element is used when the motor vehicle in transport strikes a construction, maintenance, or utility vehicle, which is working and not "in transport." Examples: cherry picker working on the telephone lines, a paint striper vehicle painting lines on the road, a tractor mowing grass on trafficway, a county/state snow plow plowing snow, a highway dump truck dumping asphalt for a new travel lane, etc.

Note: Before 2004, this element was called "Transport Device Used as Equipment." It included other working activities in addition to construction, maintenance, and utility work on trafficways. From 2004 forward, element 45 excludes working activities other than highway construction, maintenance or utility vehicles (e.g., garage truck picking up trash, mail/delivery trucks while making deliveries, personal vehicles plowing snow, police vehicles at a construction work site, etc.). Use Related Factors Vehicle Level element 42-Other Working Vehicle (Not Construction, Maintenance, Utility, Police, Fire, or EMS Vehicle) to identify these vehicles.

A question may arise when a police, fire, or emergency medical vehicle is struck on the roadway while at the scene of a crash, at a traffic stop, as traffic control, or at a construction/maintenance site. The question becomes, Has its function changed from being a motor vehicle in transport to a working vehicle?" The answer is "No." These situations are treated as motor vehicles in transport striking another motor vehicle in transport (elements 12 or 13 are used.) Use Related Factors – Vehicle Level element 41 – Police, Fire, or EMS Vehicle Working at the Scene of an Emergency or Performing Other Traffic Control Activities to identify that this vehicle was struck while performing these work activities.

Taxis/limousines and commercial buses, etc., are always considered to be "in transport" because their primary work function is to transport persons from one place to another. (See elements 12, 13, or 14).

HARM EV is from the Accident Files and is repeated here

2004 and later

46 - Traffic Signal Support/Signal

47 - Vehicle Occupant Struck or Run Over by Own Vehicle (since 1997)

Use this element when an occupant falls or comes out of a vehicle and is struck or run over by that vehicle. This does not apply to occupants ejected during overturns.

48 - Collision With Snow Bank

Used when snow fall and/or road plowing creates essentially fixed barriers of snow/ice which are not snow-covered earth or rock embankments.

49 - Ridden Animal or Animal-Drawn Conveyance

This element is used for collisions with animals being used as transportation. This includes ridden animals and animals (or teams of animals) drawing a transport device (e.g., a horse drawing a sleigh, a team of horses drawing a stage coach, etc.).

50 - Bridge Overhead Structure

This element is used when a vehicle strikes the bottom of a bridge while traveling on a trafficway underneath the bridge.

51 - Jackknife

This element applies to a condition that occurs to an articulated vehicle, (any vehicle with a trailing unit(s) connected by a hitch, e.g., truck tractor or single-unit truck with one or more trailers, articulated bus, car pulling a boat on a trailer, etc.) while in motion. The condition reflects a loss of control of the vehicle by the driver in which the trailer(s) yaws from its normal straight-line path behind the power unit.

52 - Guardrail End

This element is coded if a vehicle strikes the end of a guardrail. Guardrails can have a separate flat or rounded piece of metal attached to the end of an expanse of guardrail face.

53 - Mail Box

54 - Motor Vehicle Struck by Falling/Shifting Cargo or Anything Set in Motion by another Motor Vehicle in Transport

55 - Other Not In-Transport Motor Vehicle (since 2005)

60 - Cargo/Equipment Loss or Shift

This element should not be used for the vehicle setting the object in motion in a collision crash. Element 60 is only used as a first harmful event for non-collision crashes.

61 - Equipment Failure (blown tire, brake failure, etc.)

62 - Separation of Units

This element is used when a trailing unit separates from its power unit or another trailing unit(s). This applies to truck tractors with trailers, a single-unit truck with a trailer, and other vehicles pulling trailers (e.g., car pulling a boat or motorhome).

HARM EV is from the Accident Files and is repeated here

2004 and later

63 - Ran Off Road - Right

64 - Ran Off Road - Left

These elements 63 and 64 are used if a driver loses control of vehicle and runs off road. Identification of running off road can be determined from diagram. These elements can be used anytime in the event sequence before or after any harmful events.

65 - Cross Median/Centerline

This element is used when a vehicle completely crosses the median and enters the shoulder or travel lanes on the opposite side of a divided highway. It also includes crossing over the enter line of a two-way, undivided highway.

66 - Downhill Runaway

67 - Vehicle Went Airborne

Officer must indicate by narrative or diagram that the vehicle left the ground (excludes simple rollover) because vehicle drove off cliff, propelled into air after striking another vehicle or traversing a berm. Officer states, "launched, vaulted, or went airborne." Driving off bridge and landing on road or vehicle below.

99 - Unknown

HARM EV is from the Accident Files and is repeated here

1982 to 2003

Variables = HARM E

Element = 01 - Overturn/Rollover

This element is used if a vehicle rotates 90° or more, side-to-side or end-to-end, producing the first damage or injury. For motorcycles, laying the motorcycle down on its side is sufficient to code overturn if damage or injury is produced.

- 02 Fire/Explosion
- 03 Immersion
- 04 Gas Inhalation

This element includes injury or death from carbon monoxide fumes leaking from a motor vehicle in transport.

05 - Fell From Vehicle (Other Than Cargo/Equipment Loss or Shift)

The element is used when falling or jumping (not suicide) from the vehicle is the first event causing damage or injury. For example, a passenger of a motor vehicle in transport leans against the car door, it opens, and the passenger falls out, and is injured by the fall.

06 - Injured in Vehicle (Other Than Cargo/Equipment Loss or Shift)

Use where an occupant is injured during an unstabilized situation without a collision. Examples: a pickup truck stops short and its load crashes through passenger compartment, injuring or killing the driver, or a part of the engine comes loose and bounces back into its own vehicle.

07 - Other Non-Collision

As an example, driving off a cliff where damage is not the result of an overturn or collision with an object.

- 08 Pedestrian
- 09 Pedalcycle
- 10 Railway Train
- 11 Animal

This element is used for collisions with animals (domesticated or wild) that are not themselves being used as transportation or to draw a wagon, cart or other transport device. See element 49 for ridden animals and animals drawing transport devices. See Driver Level-Related Factor. - 83 – Live Animal in Road to determine if it applies.

12 - Motor Vehicle in Transport on Same Roadway

Use this element when one motor vehicle collides with another motor vehicle on an undivided highway or the same side of a divided highway.

13 - Motor Vehicle in Transport on Other Roadway

This element differs from element 12 in that it applies to events where a vehicle leaves one roadway and enters a different roadway, having a collision with a motor vehicle in transport in a different roadway. Example: One vehicle travels across the median of a divided highway, enters oncoming traffic and is struck; or, when a vehicle traveling on an overpass, leaves the trafficway and strikes or is stuck by a vehicle traveling on a trafficway below.

Element 13 should not be used in an "at intersection crash" (where the First Harmful Event occurs in the intersection).

HARM EV is from the Accident Files and is repeated here

1982 to 2003

Variables = HARM E

14 - Parked Motor Vehicle (Not In Transport)

This element refers to the collision of a motor vehicle in transport with a motor vehicle not in transport. Parked motor vehicles include vehicles parked outside the roadway and those parked in the roadway in lanes not designed for travel at the time of crash. (Do not include Vehicle/Driver Level information for the parked vehicle. Do include Person Level information if there were occupants in the vehicle.) Occupants of parked motor vehicles are coded "Nonmotorists."

15 - Other Type Nonmotorist

Wheelchair occupants, skateboarders, human-propelled sled riders, as an example.

16 - Thrown or Falling Object

This element is a non-collision event and, unless there is another collision during the crash, IMPACT POINTS for the vehicle involved must be coded "00" Examples: Falling tree/rock, dropping/throwing something off bridge, throwing a snowball. However, it does not have to come from above. Excludes cataclysms.

17 - Boulder

This element is a rock of sufficient mass that when struck by a motor vehicle moves very little and remains basically intact. It may be considered as a fixed object.

18 - Other Object (not fixed)

This element e.g., fallen tree, already laying in roadway; construction cones or barrels on road *(temporary)*.

See element 45- Working Construction, Maintenance or Utility Vehicles for transport devices used as equipment (i.e., cherry picker at work, paint striper at work, etc.).

19 - Building

20 - Impact Attenuator/Crash Cushion

This element is used if a device for controlling the absorption of energy is released during vehicle collision ("crash cushions"). Its most common application involves the protection of fixed roadside objects such as bridge piers, elevated gores at exit ramps, etc. Examples include barrels filled with water or sand, and plastic collapsible structures.

HARM EV is from the Accident Files and is repeated here

1982 to 2003

Variables = HARM E

21 - Bridge Pier or Abutment

This element refers to support structures most likely to be struck by vehicles passing under bridges (see element 43-Other Fixed Object for vehicles striking the bottom of a bridge while traveling on a trafficway underneath it). If the vehicle first strikes a concrete barrier protecting a bridge pier or abutment, use element 25-Concrete Traffic Barrier.

Bridge Pier – a square or round column of stone, concrete, brick, steel, or wood for supporting a bridge between abutments.

Bridge Abutment – wall supporting the ends of a bridge generally retaining or supporting the embankment under bridge ends and composed of stone, concrete, brick, or wood. (*Includes wing-walls*.)

22 - Bridge Parapet End

This element is used for components of the upper portion of bridges. The end of a low wall which runs along the outer most edge of the roadway or sidewalk on the bridge and usually composed of brick, stone, or concrete. The term "balustrade" is often used synonymously with "parapet."

23 - Bridge Rail

This element is for components of the upper portion of bridges. A wooden, brick, stone, concrete, or metal fence-like wall which runs along the outermost edge of the roadway or sidewalk on the bridge or a rail constructed along the top of a parapet.

- g) A Bridge does not need to support another roadway. It may be an overpass for a train or even for a viaduct (water conduit).
- h) See bridge components diagram for bridge elements 21, 22 and 23.
- i) Barriers as in elements 24, 25 and 26 refer to a physical structure such as a guardrail, a concrete safety barrier or a rock wall that has the primary function of preventing cross-median travel by deflecting and redirecting vehicles along the roadway on which they were traveling. Therefore, trees, curbing, rumble strips, and drain depressions are not barriers.

Element 50 (*Bridge Overhead Structure*) is used when striking the bottom of a bridge while traveling on a trafficway underneath it.

24 - Guardrail Face

This element represents a low barrier running along the edge of a road shoulder either on the right or the left and which has the primary longitudinal structure composed of metal (plates, cable, mesh, box beam, etc.).

A guardrail is differentiated from element 25-Concrete Traffic Barrier by the material making up the greatest part of the longitudinal portion of the structure. In the case of guardrails, this is metal whereas in concrete barriers this is concrete (*including concrete rails*).

Guardrails, which serve as bridge rails, should be coded 23 – Bridge Rail.

HARM EV is from the Accident Files and is repeated here

1982 to 2003

Variables = HARM E

25 - Concrete Traffic Barrier

Refers to the longitudinal traffic barriers constructed of concrete and located on the outside of the road surface, in a median, or in gore areas. This includes all temporary concrete barriers regardless of location (i.e., temporary Jersey barrier on a bridge being used to control traffic during bridge repair/construction). Concrete walls (vertical side surfaces) do not apply here; see element 39-Wall.

When a vehicle is traveling under a bridge and strikes a concrete barrier used to protect the bridge pier or abutment, use element 25.

26 - Other Traffic Barrier

This element is used for all other longitudinal barriers such as wood or rock and unknown barrier composition types.

27 - Highway/Traffic Sign Post

This element is used when the post supporting a traffic sign, or the sign itself, is hit by a motor vehicle in transport. Includes mile markers. (See Element 46 for traffic signal supports.)

28 - Overhead Sign Support/Sign

This element is used when the sign supported is above the highway. The difference between elements 27 and 28 is the location of the sign (overhead or the side of the road).

29 - Luminary/Light Support

This element refers to supports for highway lighting systems, not including other private lighting systems (e.g., parking lot lights). Support does not include other fixed objects to which lighting is affixed (e.g., telephone poles).

30 - Utility Pole

Electrical, telephone, cable and other utility pole supports.

31 - Other Post, Other Pole, or Other Support

This element is used for posts other than highway signs. (e.g., reflectors on poles along side of roadway, parking meters, flag poles, etc.). (For mailbox posts, use element "53 – Mail Box (since 2004))

32 - Culvert

This element is any structure entirely under the roadway (driveway or entranceway) and less than 20 feet in span measured along the center line of the roadway.

33 - Curb

This element is a concrete or asphalt structure up to 12 inches in height, which borders the roadway. It provides drainage control and pavement edge delineation. The face of the curb may be sloped or vertical. Be careful that the PAR provides some indication that damage has occurred when a vehicle strikes a curb.

HARM EV is from the Accident Files and is repeated here

1982 to 2003

Variables = HARM E

- 34 Ditch
- 35 Embankment Earth
- 36 Embankment Rock, Stone, or Concrete

37 - Embankment - Material Type Unknown

Element 35-37 (Embankments are raised structures to hold back water, to carry a roadway, or the result of excavation or washout (including erosion) that may be faced with earth (Element 35) or rock (sometimes called a berm), stone or concrete (element 36). An embankment can usually be differentiated from a wall by its incline, whereas a wall is usually vertical. However, there are exceptions; such as a retaining wall which may be inclined or a vertical embankment caused by a natural event such as a washout.

In crashes involving a field approach or crossing, if in doubt about when to use elements 32, 34 (*Culvert/Ditch*) or elements 35-37 (*Embankment*), use this criteria:

- p) Use element 32,34 if the driver would not have been able to recover from the ditch even if there had been no field approach (*crossing*).
- q) Use element 35,36,37 if the driver would have been able to recover from the ditch, but struck the field approach (*crossing*) prior to doing so.
- r) Use element 35,36,37 if it is not known whether the driver would have been able to recover from the ditch and a field approach *(crossing)* is involved.

38 - Fence

This element includes the fence posts. A fence can be made of wood, chain link, stone, etc. (not shrub hedges serving as containment for property).

39 - Wall

This element is a primarily vertical (\pm 15 degrees from vertical) structure composed of concrete, metal, timber, or stone which is not part of a building or a fence but typically is used for retaining earth, abating noise, and separating areas but not for containment as in the primary function of a fence. Also not included as walls are wing-walls, which are attached to ends of bridge abutments and extend back at an angle from the roadway. Wing-walls should be coded as element 21.

- 40 Fire Hydrant
- 41 Shrubbery
- 42 Tree (Standing Tree Only)

This element is used when a vehicle strikes a standing tree. If a vehicle strikes a tree lying in the roadway, use element 18 – Other Object (Not Fixed). If a tree falls on a vehicle as it is passing by, use element 16 – Thrown or Falling Object.

HARM EV is from the Accident Files and is repeated here

1982 to 2003

Variables = HARM E

43 - Other Fixed Object

This is used when the object is fixed (considered a permanent structure) and is not described by any of the other fixed object elements. Includes utility wires and guy wires attached to utility poles.

44 - Pavement Surface Irregularity (1993 only)

Potholes, grooves, and grates, are examples.

45 - Transport Device Used as Equipment (1993-2003)

This element includes a cherry picker at work, a paint striper vehicle striping road, tractor mowing grass on trafficway, snow plowing snow, etc.

45 - Working Construction, Maintenance or Utility Vehicles (since 2004)

This element is used when the motor vehicle in transport strikes a construction, maintenance or utility vehicle, which is working and not "in transport." Examples: cherry picker working on the telephone lines, a paint striper vehicle painting lines on the road, a tractor mowing grass on trafficway, a county/state snow plow plowing snow, a highway dump truck dumping asphalt for a new travel lane, etc.

Note: Before 2004, this element was called "Transport Device Used as Equipment." It included other working activities in addition to construction, maintenance and utility work on trafficways. From 2004 forward, element 45 excludes working activities other than highway construction, maintenance or utility vehicles (e.g., garage truck picking up trash, mail/delivery trucks while making deliveries, personal vehicles plowing snow, police vehicles at a construction work site, etc.). Use Related Factors Vehicle Level element 42-Other Working Vehicle (Not Construction, Maintenance, Utility, Police, Fire, or EMS Vehicle) to identify these vehicles.

A question may arise when a police, fire or emergency medical vehicle is struck on the roadway while at the scene of an crash, at a traffic stop, as traffic control, or at a construction/maintenance site. The question becomes, Has its function changed from being a motor vehicle in transport to a working vehicle?" The answer is "No." These situations are treated as motor vehicles in transport striking another motor vehicle in transport (elements 12 or 13 are used.) Use Related Factors – Vehicle Level element 41 – Police, Fire, or EMS Vehicle Working at the Scene of an Emergency or Performing Other Traffic Control Activities to identify that this vehicle was stuck while performing these work activities.

Taxis/limousines and commercial buses, etc., are always considered to be "in transport" because their primary work function is to transport persons from one place to another. (See elements 12, 13, or 14).

46 - Traffic Signal Support/Signal

HARM EV is from the Accident Files and is repeated here

1982 to 2003

Variables = HARM E

47 - Vehicle Occupant Struck or Run Over by Own Vehicle (since 1997)

Use this element when an occupant falls or comes out of a vehicle and is struck or run over by that vehicle. This does not apply to occupants ejected during overturns.

48 - Collision With Snow Bank (since 1997)

Used when snow fall and/or road plowing creates essentially fixed barriers of snow/ice which are not snow-covered earth or rock embankments.

49 - Ridden Animal or Animal-Drawn Conveyance (since 1998)

This element is used for collisions with animals being used as transportation. This includes ridden animals and animals (or teams of animals) drawing a transport device (e.g., a horse drawing a sleigh, a team of horses drawing a stage coach, etc.).

50 - Bridge Overhead Structure

This element is used when a vehicle strikes the bottom of a bridge while traveling on a trafficway underneath the bridge.

51 - Jackknife (causing injury or damage) (since 2004)

This element applies to a condition that occurs to an articulated vehicle (any vehicle with one or more trailing units connected by a hitch, e.g., truck tractor or single-unit truck with one or more trailers, an articulated bus, a car pulling a boat on a trailer, etc.) while in motion. The condition reflects a loss of control of the vehicle by the driver in which the trailer yaws from its normal straightline path behind the power unit.

52 - Guardrail End (since 2004)

This element is coded if a vehicle strikes the end of a guardrail. Guardrails can have a separate flat or rounded piece of metal attached to the end of an expanse of guardrail face.

53 - Mail Box (since 2004)

54 - Motor Vehicle Struck by Falling/Shifting Cargo or Anything Set in Motion by Another Motor Vehicle In Transport (since 2004)

60 - Cargo/Equipment Loss or Shift (causing injury or damage) (since 2004)

This element should not be used for the vehicle setting the object in motion in a collision crash. Element "60" is only used as a first harmful event for non-collision crashes.

99 - Unknown

This is used when it is not known what the First Harmful Event is. For example, if a series of harmful events occurred, and it's unclear which was first.

HARM EV is from the Accident Files and is repeated here

1982 to 2003

Variables = HARM E

If either first harmful event, HARM_EV, or most harmful event, M_HARM, is used, it is often a good idea to construct a two-way table of harmful event by State and check for consistency. For example, in the 1989 FARS data in the cases where a vehicle fire was identified, that is FIRE_EXP =1, Virginia coded M_HARM as 02 Fire/Explosion for all cases. In the same year for the crashes where a vehicle fire was identified, that is FIRE_EXP =1, Connecticut, Delaware, Idaho, Kansas, Mississippi, New Hampshire, Oklahoma, Rhode Island, South Dakota, and Wyoming never coded M_HARM as 02 Fire/Explosion. That is, different States code harmful events differently.

HARM EV is from the Accident Files and is repeated here

1975 to 1981

Variables = HARM EV

Element = 01 - Overturn

02 - Fire/Explosion

03 - Immersion

04 - Gas Inhalation

05 - Fell from Vehicle

06 - Injured in Vehicle

07 - Other Non-Collision

08 - Pedestrian

09 - Pedalcycle

10 - Railway Train

11 - Animal

12 - Motor Vehicle in Transport

13 - Motor Vehicle in Transport in Other Roadway

14 - Parked Motor Vehicle

15 - Other Type Nonmotorist

16 - Other Object

17 - Bridge or Overpass (1975 to 1978 only)

18 - Building

19 - Culvert

20 - Curb or Wall

21 - Divider

22 - Embankment

23 - Fence

24 - Guard Rail

25 - Light Support

26 - Sign Post

27 - Tree/Shrubbery

28 - Utility Pole

29 - Other Pole/Support

30 - Impact Attenuator

31 - Other Fixed Object

32 - Bridge or Overpass [Passing Under] (1979 to 1981 only)

33 - Bridge or Overpass [Passing Over] (1979 to 1981 only)

99 - Unknown

Transported for Treatment by

2007 and later

Variable = HOSPITAL

Element = Blank

0 - No Transported

1 – Yes, EMS

2 - Yes, Law Enforcement

3 - Yes, Other

4 – Yes, Transported by Unknown Source

9 - Unknown

2001 to 2006

Variable = HOSPITAL

Element = Blank

0 - No

1 - Yes

9 - Unknown

Was the individual taken to a hospital or treatment facility? See the section "Injury Severity" for Died at the Scene or Died En Route.

1977 to 2000

Variable = HOSPITAL

Element = 0 - No

1 - Yes

7 - Died at the Scene (1999-2000)

8 - Died En Route (1999-2000)

9 - Unknown

Was the individual taken to a hospital or treatment facility?

This field exists in the 1975 and 1976 file, but is not initialized, i.e., it has no values.

2001 and later

Died at Scene/En Route

Variable: = DOA

Element = Blank

0 - Not Applicable

7 - Died at Scene

8 - Died En Route

9 - Unknown

Impact

This comes from the Vehicle file

1994 and later

Variables = IMPACT1 Initial (or first) impact point IMPACT2 Principal impact point

Element = Blanks

00 - Non-Collision

01-12 - Clock Points (See coding manual)

13 - Top

14 - Undercarriage

18 - This Vehicle Set Something in Motion Causing Injury or Damage (Not a Clock Point) (since 2004)

A vehicle that **propels part of its load or** has set something in motion striking another vehicle, person, or property and causing injury or damage may not have a normal impact point: **only the load has made contact with the person or other property**. However, a **value** must be coded. **Use Impact Point element 18 for these set-in-motion conditions.**

99 - Unknown

1994 and later

Variable = UNDERIDE

Element = 0 - No Underride or Override

WITH MOTOR VEHICLE IN TRANSPORT

- 1 Underride (Compartment Intrusion)
- 2 Underride (No Compartment Intrusion)
- 3 Underride (Compartment Intrusion Unknown)

WITH OTHER VEHICLE

- 4 Underride (Compartment Intrusion)
- 5 Underride (No Compartment Intrusion)
- 6 Underride (Compartment Intrusion Unknown)
- 7 Override, Motor Vehicle in Transport

This element is used when a motor vehicle overrides another motor vehicle in transport.

8 - Override, Other Vehicle

This element is used when a motor vehicle overrides a parked motor vehicle or a transport device in use as equipment.

9 - Unknown if Underride or Override

Impact (Continued)

Note: the striking vehicle, not the vehicle struck, determines the underride/override condition. After the crash, in the case of an override or underride one vehicle is over the other. If the striking vehicle is over the other, then the crash is an override. If the striking vehicle is under the other, the crash is an underride. See Vehicle Role variable = IMPACTS.

See the note on the page about using and interpreting the variable UNDERIDE.

1975 to 1993

Variables = IMPACT1 Initial (*or first*) impact point IMPACT2 Principal impact point

Element = 00 - Non-Collision

01-12 - Clock Points (See coding manual)

13 - Top

14 - Undercarriage

15 - Underride (1980-1993 only) 16 - Override (1982-1993 only)

99 - Unknown

Note the striking vehicle, not the vehicle struck, determines the underride/override condition. From 1975 to 1993 both the initial and principal impacts were counted. In the event and only in the event, that the initial or principal impact point was an underride/override were the variable IMPACT1 or IMPACT2 flagged/counted as such. However, all other underrides/overrides were not counted, nor should they have been counted. IMPACTS WERE COUNTED, NOT UNDERRIDES! Therefore, the variable UNDERIDE was added to the FARS system in 1994.

The variable UNDERIDE, like all FARS variables, is dependent on the data contained in police crash reports. The NASS/CDS system is based on the efforts of professional crash investigators performing detailed analysis of approximately 5, 000 crashes a year. An analysis of the 1994-1996 FARS and NASS/CDS data systems and the 1997 Trucks in Fatal Accident file revealed that underrides and overrides are generally not identified on the police crash reports.

Injury Severity

1975 and later

Variable = INJ_SEV

Element = Blank

0 - No Injury (O)

- 1 Possible Injury (C)
- 2 Nonincapaciting Evident Injury (B)
- 3 Incapaciting Injury (A)
- 4 Fatal Injury (K)
- 5 Injured, Severity Unknown (since 1978)
- 6 Died Prior to Crash

This code refers to non-motor vehicle fatalities that are involved in an crash resulting in a motor vehicle fatality. Examples include heart attack victims, homicide victims, and suicides.

9 - Unknown

Data from 1979 and earlier have been modified to conform to the structure above. It is important to realize that some States do not collect data on persons who were in a crash but were not injured. In particular, data for non-injured occupants for Indiana, Iowa, Maryland, and Virginia are often missing. If the analysis being performed depends on non-injured occupants -- for example some paired comparisons -- check the data at the State level.

Location (Nonmotorist)

1982 and later

Variable = LOCATION

Element = Blank

- 00 Not Applicable Vehicle Occupant
 - (Includes Railway Train Occupants since 2006)
- 01 Intersection In Crosswalk
- 02 Intersection On Roadway, Not in Crosswalk
- 03 Intersection On Roadway, Crosswalk not Available
- 04 Intersection On Roadway, Crosswalk Availability Unknown
- 05 Intersection Not on Roadway
- 09 Intersection Unknown
- 10 Non-Intersection In Crosswalk
- 11 Non-Intersection On Roadway, Not in Crosswalk
- 12 Non-Intersection On Roadway, Crosswalk not Available
- 13 Non-Intersection On Roadway, Crosswalk Availability Unknown
- 14 Non-Intersection In Parking Lane
- 15 Non-Intersection On Road Shoulder
- 16 Non-Intersection Bike Path
- 17 Non-Intersection Outside Trafficway
- 18 Non-Intersection Other, Not a Roadway
- 19 Non-Intersection Unknown
- 99 Unknown

1975 to 1981

Variable = LOCATION

Element = 00 - Not Applicable - Vehicle Occupant

- 01 Intersection In Crosswalk
- 02 Intersection Sidewalk, Median, Island, Shoulder, Other
- 03 Intersection On Roadway
- 04 Intersection Unknown
- 05 Non-Intersection In Crosswalk
- 06 Non-Intersection Sidewalk, Median, Island, Shoulder, Other
- 07 Non-Intersection Bike Path
- 08 Non-Intersection On Road Shoulder
- 09 Non-Intersection Outside Trafficway
- 10 Non-Intersection On Roadway
- 11 Non-Intersection In Parking Lane (since 1980)
- 12 Non-Intersection Unknown
- 99 Unknown

Manner of Collision

This comes from the Accident File and is repeated in the Vehicle File.

<u>See the note at the end of this section, on the change in the interpretation of Manner of Collision from 2001 to 2002</u>

2002 and later

Variable = MAN COLL

Element = Blanks

00 - Not Collision with Motor Vehicle in Transport

01 - Front-to-Rear (Includes Rear-End)

A rear-end collision is one in which the front end of one vehicle collides with the back of another vehicle, while the two vehicles are traveling in the same direction. Use element 01 for all rear-end crashes and all crashes in which the front of one vehicle comes in contract with the rear of another in the First Harmful Event, regardless of the original direction of travel.

With these crashes a portion of the front bumper, grill, or headlights of one vehicle (*Clockpoint 12*) made contact with a portion of the rear bumper, taillights, or rear of the other vehicle (*Clockpoint 06*) in the First Harmful Event."

02 - Front-to-Front (Includes Head-On)

A "head-on" collision is one in which the front end of one vehicle collides with the front end of another vehicle, while the two vehicles are traveling in toward each other.

This element 02 is used for all head-on crashes and all crashes in which the fronts of both vehicles make contact as the First Harmful Event, regardless of the original direction of travel. Since 2002 direction of force is no longer used in determining head-on collisions.

03 - Angle - Front-to-Side, Same Direction

Used for angle crashes where the front of one vehicle makes contact with any point along the side of another in the First Harmful Event and the orientation of the vehicles at impact is in the same direction. This does not include right angles or broadside crashes (See element 05).

04 - Angle - Front-to-Side, Opposite Direction

This element is used for angle crashes where the front of one vehicle makes contact with any point along the side of another in the First Harmful Event and the orientation of the vehicles at impact is in the opposing directions. This does not include right angles or broadside crashes (See element 05).

05 - Angle - Front-to-Side, Right Angle (Includes Broadside)

Used for "broadside" or "T-bone" crashes in which front-to-side contact is made, and the vehicles are at a right-angle position. The front of one vehicle can make contact anywhere along the side of the other, not just Clockpoints 03 or 09.

This is repeated in the Vehicle and Person files.

<u>See the note at the end of this section, on the change in the interpretation of Manner of Collision from 2001 to 2002</u>

2002 and later

06 - Angle - Front-to-Side/Angle-Direction Not Specified

Used when the police indicate that it is an "angle" crash without providing enough detail in the narrative and diagram to determine the orientation of the vehicles in the First Harmful Events.

07 - Sideswipe - Same Direction

08 - Sideswipe - Opposite Direction

Sideswipe, elements 07 or 08 are used if the following are true for both vehicles involved in the First Harmful Event.

- 10 The initial engagement does not overlap the corner of either vehicle by more than four inches, so there is no significant involvement of the front or rear surface areas.
- 11 There is no pocketing of the impact in the suspension areas. The impact then swipes along the surface of the vehicle parallel to the direction of travel.
- 12 There is low retardation of the force along the surface of the vehicle.
- 13 End-swipes are coded as element 11 Other.

09 - Rear-to-Side

This element is used for crashes where the rear of a vehicle, and not the front, makes contact with the side of another. This happens when a vehicle backs up into the side of another vehicle.

10 - Rear-to-Rear

11 - Other (End-Swipes and Others)

This element is used for collisions where one vehicle's end swipes another vehicle instead of their sides swiping. Also, this element is used for any collision between two motor vehicles where the collision is not described by elements 01-10. An example is when one vehicle is airborne and makes contact with its front to the other vehicle's hood or top.

99 - Unknown

This is repeated in the Vehicle and Person files.

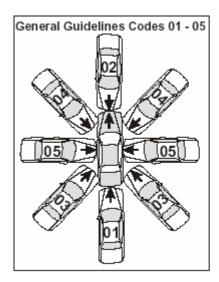
<u>See the note at the end of this section on the change in the interpretation of Manner of Collision from 2001 to 2002</u>

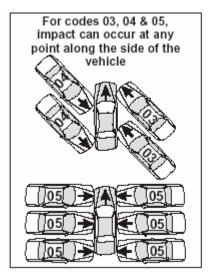
2002 and later

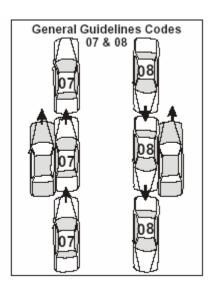
NOTES:

Refers only to crashes in which the FIRST HARMFUL EVENT is a collision between two motor vehicles in transport (codes 12 and 13).

Use the Diagrams below to help determine Manner of Collision codes 01-05, 07-08







Since 2002, this element has been based on the impact location (front, side or rear) and vehicle orientation (facing in the same or opposite directions) of the contact vehicles in the First Harmful Event. The use of "direction of force" will no longer be used in determining this element. Prior to 2002, the "direction of force" immediately preceding the collision was allowed to be considered, especially in head-on collisions.

This is repeated in the Vehicle and Person files.

<u>See the note at the end of this section on the change in the interpretation of Manner of Collision from 2001 to 2002</u>

1978 to 2001

Variable = MAN_COLL

Element = 0 - Not Collision With Motor Vehicle in Transport

1 - Rear-End

2 - Head-On

3 - Rear-to-Rear

4 - Angle

5 - Sideswipe, Same Direction

6 - Sideswipe, Opposite Direction

9 - Unknown

1975 to 1977

Variable = MAN_COLL

Element = 0 - Not Collision With Motor Vehicle in Transport

1 - Rear-End

2 - Head-On

3 - Rear-to-Rear

4 - Angle

7 - Sideswipe (may either be same or opposite direction)

9 - Unknown

Note in the original files, from 1975 to 1977 sideswipe was coded as 5 but has since been changed to 7. These years are not consistent with the documentation of the time.

This is repeated in the Vehicle and Person files.

<u>See the note below on the change in the interpretation of Manner of Collision from 2001 to 2002</u>

Note: From 1975 to 2001, the manner of collision is totally dependent on the directions of travel of the vehicles involved. The directions of travel of the vehicles is often misunderstood. The direction of a vehicle is determined by the **pre-crash condition** direction of travel, just before the vehicle goes out of control. Example (1): Assume two vehicles are heading toward each other on the same roadway, one going north and the other going south. If the southbound vehicle skids on a patch of ice and turns 180° and immediately is struck in the rear by the vehicle going north, then the manner of collision is "Head-On" not "Rear-End." Example (2): Had the vehicle going north sideswiped the southbound vehicle, which after the ice skid was pointed north, the manner of collision would be "Sideswipe **Opposite** Direction," even though both vehicles are pointed north at the time of the sideswipe. **The pre-crash condition directions of travel, for both vehicles, determine the outcome.** These examples involve a rotation of a vehicle just before the crash and can account for 20 to 30 percent of the coded cases. See "Impact" in the vehicle section of this guide.

Starting in 2002 and later, the manner of collision is dependent on the geometry of the points of impact. That is, Example (1) above is now coded 01, Front-to-Rear (includes **Rear-End**) and Example (2), is now coded 07, Sideswipe, **Same** Direction. This is a major change in the MAN_COLL variable. Care must be taken when using this variable over a time period that spans 2001 to 2002.

NHTSA'S MANNER OF COLLISION CONVENTION				
Classification	Data Year and Code (MAN_COLL)			
	1975-1977	1978-2001	2002 and later	
Not Collision with Motor Vehicle in Transport	0	0	00	
Rear-End	1	1	01	
Head-On	2	2	02	
Angle	4	4	03-06	
Sideswipe	7	5, 6	07-08	
Other	3	3	09-11	
Unknown	9	9	99	

Model Year

This comes from the Vehicle File

1998 and later

Variable = MOD_YEAR

Element = 0000-9998 (A 4 Digit Field)

9999 - Unknown

A vehicle manufactured as a 1985 model is coded as 1985.

1975 to 1997

Variable = MOD_YEAR

Element = 00-98

99 - Unknown

A vehicle manufactured as a 1985 model is coded as 85.

Motorcycle Data

This comes from the Vehicle file

1975 and later

Variable = MCYCL_DS - This variable is repeated in the Person file.

Element = Motorcycle Displacement - This is the piston bore measured in

cubic centimeters. This is a numeric value (example, Honda 160 cc

engine). This field is 4 positions long.

1975 to 1981

Variable = MCYCL_TY

Element = Motorcycle Type (or Bike Type). This is the VINA Body Type

(example, Dirt Bike). This information is in the VINA documentation.

Nonmotorist/Nonoccupant Striking Vehicle Number

This element applies only to nonmotorists/nonoccupants and reflects the vehicle that made contact with the nonmotorist/nonoccupant being coded.

The number must match the vehicle number of the striking vehicle. This number is similar to VEH_NO, except that the nonmotorist/nonoccupant was struck by the vehicle, rather than being within the vehicle.

1982 and later

Variable = N_MOT_NO

Element = 00 - Not Applicable - Vehicle Occupant

01 - 98 - Assigned Vehicle Number

99 - Unknown

Person Number

Each occupant of the vehicle is numbered and each nonoccupant is numbered, in the case of a nonoccupant the vehicle number is zero. The numbers for occupants are consecutive, for each vehicle, beginning with 01. Numbers are never skipped. Drivers do not have to be coded 01. Nonoccupants are identified by vehicle number 0 and are numbered consecutively starting with 01 for each nonmotorist. To get drivers see variable PER_TYP, under Person Type.

1975 and later

Variable = PER NO

Element = 01

PER_NO can be used in merges, e.g., when merging the FARS person file with the multiple cause of death file.

Person Type

1994 and later

Variable = PER_TYP

Element = 01 - Driver

02 - Passenger of a Motor Vehicle in Transport

03 - Occupant of a Motor Vehicle Not in Transport

04 - Occupant of a Non-Motor Vehicle Transport Device

05 - Pedestrian

06 - Bicyclist

07 - Other Cyclist

08 - Persons on Personal Conveyances (since 2007)

08 - Other Pedestrian (includes Persons on Personal Conveyances) – (1994-2006)

09 - Unknown Occupant Type in a Motor Vehicle in Transport

10 - Persons In/On Buildings (since 2007)

19 - Unknown Type of Nonmotorist

99 - Unknown

1982 to 1993

Variable = PER TYP

Element = 1

- 1 Driver of a Motor Vehicle in Transport
- 2 Passenger of a Motor Vehicle in Transport
- 3 Occupant of a Motor Vehicle Not in Transport
- 4 Occupant of a Nonmotor Vehicle Transport Device e.g., horse and buggy
- 5 Nonoccupant Pedestrian
- 6 Nonoccupant Bicyclist
- 7 Nonoccupant Other Cyclist
- 8 Nonoccupant Other or Unknown
- 9 Unknown Occupant Type in a Motor Vehicle in Transport

Person Type 1975 to 1981 (Continued)

1975 to 1981

Variable = PER_TYP

Element = 1 - Driver

2 - Passenger

3 - Nonmotorist: Pedestrian4 - Nonmotorist: Pedalcylist

5 - Nonmotorist: Occupant of Non-Traffic-Unit Vehicle

8 - Nonmotorist: Other or Unknown

9 - Occupant: Unknown Type

Note the early data has been modified to fit this format. For example, from 1975 to 1977 there was a value for fatal crashes involving a nonmotorist in an animal drawn vehicle. This data has been reclassified into one of the values above.

NHTSA'S Person Type			
Classification	Data Year and Element (PER_TYP)		
	1975-1981	1982-1993	1994 and later
Motorists (Occupants)			
Driver	1	1	01
Passenger	2, 9	2, 9	02, 09
Nonmotorists (Nonoccupants)			
Pedestrian	3	5	05
Pedalcyclist	4	6,7	06, 07
Other nonmotorist	5	3, 4	03, 04, 08
Other/Unknown nonmotorist	8	8	-
Unknown nonmotorist type	-	-	19
Unknown			
Unknown	-	-	99

Race/Hispanic Origin

2001 and later

Variable = HISPANIC

[This variable is only coded for fatalities]

Element = Blanks

00 - Not a Fatality (Not Applicable)

01 - Mexican

02 - Puerto Rican

03 - Cuban

04 - Central or South American

05 - European Spanish

06 - Hispanic - Origin Not Specified or Other Origin

07 - Non-Hispanic

99 - Unknown

2001 and later

Variable = RACE

[This variable is only coded for fatalities]

Element = Blanks

00 - Not a Fatality (Not Applicable)

01 - White

02 - Black

03 - American Indian (includes Aleuts and Eskimos)

04 - Chinese

05 - Japanese

06 - Hawaiian (includes part-Hawaiian)

07 - Filipino

18 - Asian Indian

19 - Other Indian (includes South and Central America)

28 - Korean

38 - Samoan

48 - Vietnamese

58 - Guamanian

68 - Other Asian or Pacific Islander

78 - Asian or Pacific Islander, No Specific (Individual) Race

97 - Multiple Races (individual races not specified; ex., "mixed")

98 - All Other Races

99 - Unknown

Race/Hispanic Origin (Continued)

1999 to 2000

Variable = HISPANIC

[This variable is only coded for fatalities]

Element = 00 - Not a Fatality, Not Applicable

01 - Mexican

02 - Puerto Rican

03 - Cuban

04 - Central or South American

05 - Other or Unknown Hispanic (1999)

05 - European Spanish (2000)

06 - Hispanic - Not Specified (1999)

06 - Other Hispanic Origin (2000)

07 - Non-Hispanic

99 - Unknown

1999 to 2000

Variable = RACE

[This variable is only coded for fatalities]

Element = 00 - Not a Fatality, Not Applicable

01 - White

02 - Black

03 - American Indian (includes Aleuts and Eskimos)

04 - Chinese

05 - Japanese

06 - Hawaiian (includes part-Hawaiian)

07 - Filipino

18 - Asian Indian

19 - Other Indian (includes South and Central America) (2000)

28 - Korean

38 - Samoan

48 - Vietnamese

58 - Guamanian

68 - Other Asian or Pacific Islander in Areas Reporting 18-58

78 - Combined Other Asian or Pacific Islander, includes elements 18-68 for areas that do not report them separately

97 - Multiple Races (individual races not specified; ex., "mixed") (2000 only)

98 - All Other Races

99 - Unknown

Related Factors Person Level

Note: There are also vehicle-level-related factors in the Vehicle File, VEH_CF1 and VEH_CF2 and driver-related-factors, also in the Vehicle File, namely DR_CF1, DR_CF2, DR_CF3 and (DR_CF4 since 1997). There are also crash-related-factors CF1, CF2, and CF3 in the Accident File.

Note the FARS coder may have used any of the three variables to code a related factor. One must test all three variables to insure that the selected related factor is included.

Person-related-factors for all drivers are coded 00. Person-related-factors for non-drivers can have non-zero values as listed below.

1982 and later

except as noted

Variables = P CF1 or P CF2 or P CF3

Element = 00

- 00 Not Applicable Driver/None
- 01 Not Visible

Hidden by curve of road, vegetation, darkness, glare. Dressed in dark clothing.

02 - Darting, Running or Stumbling (since 1995) into Roadway

Condition denotes "entering from off roadway."

Walking included.

Bicyclist can be used.

03 - Improper Crossing or Roadway or Intersection

The intention is to cross roadway and crossing improperly. Includes jaywalking.

04 - Walking/Riding with or Against Traffic, Playing, Working, Sitting, Lying, Standing etc. in Roadway

Condition denotes "in the roadway."

Does not include "riding a bike in roadway."

Does not include construction or maintenance personnel.

05 - Interfering with Driver

Obstructing driver's view.

Striking driver with body or object.

Rambunctious individuals who make driver inattentive, even without touching driver or controls.

Motorcycle passenger (or other cyclist) shifting weight or affecting driver control.

06 - III, Passed Out (since 1995)/Blackout

Diabetic reactions, seizure, heart attack, high/low blood pressure, fainting.

07 - Emotional (e.g., Depression, Angry, Disputed)

Fighting, disagreements, depressed, and emotionally upset.

08 - Mentally Challenged (since 1995)

Mental illness/retardation may be included.

09 - Construction/Maintenance/Utility Worker (*since 1995*) Highway department, contractor, utility company personnel, etc. (Continued on Next Page)

1982 and later

except as noted

10 - Inattentive

Reading, talking, eating.

11 - Walking With Cane or Crutches

Can only be used to describe pedestrian or occupant of non-motor vehicle transport device.

12 - Restricted to Wheelchair

This is primarily non-motorized wheelchair occupants outside of vehicle. Only for occupants of non-motorized vehicle transport devices.

13 - Paraplegic (1982-1994)

13 - Motorized Wheelchair Rider (since 1998)

Pedestrian riding in a motorized wheelchair.

14 - Impaired Due to Previous Injury

Includes only person injured from previous crash at this scene.

See element 11 on Driver Level and element 17 on Related Factors-Person Level.

Element 19 on Crash Level is used with this element.

15 - Deaf (1982-1994)

16 - Blind

Legally blind.

17 - Other Physical Impairment

Individuals missing a limb, an eye, or with hearing impairment/deaf. Also includes individuals with injuries resulting from previous incident, not a previous crash (at this scene) which is then coded under 14. Paraplegic

18 - Mother of Dead Fetus

Fetus dies in or as a result of this crash.

19 - Pedestrian

This pedestrian is jogging.

NON-MOTOR-VEHICLE-OPERATOR-RELATED FACTORS:

- 20 Leaving Vehicle Unattended in Roadway (1982-1994)
- 20 Running off Road (2000 and 2001 only)
- 21 Overloading or Improper Loading of Vehicle with Passengers or Cargo

Overloading bicycle, passenger, or handlebars.

22 - Towing or Pushing Vehicle Improperly (before 2003)

23 - Failing to [*Dim Lights or, since 1995*] Have Lights on When Required

Vehicle being used as equipment or bicyclist fails to have lights on when required.

24 - Operating Without Required Equipment

Bicyclists operating without required equipment; helmets, reflectors, lights, or equipment is defective.

1982 and later

except as noted

NON-MOTOR-VEHICLE-OPERATOR-RELATED FACTORS:

- 25 Creating Unlawful Noise or Using Equipment Prohibited by Law
- 26 Following Improperly

Bicyclist following too closely or attempting to grab on to vehicle. Also applies to skateboard riders, rollerbladers, etc.

27 - Improper or Erratic Lane Changing

Bicyclists, rollerbladers, skateboard riders, etc., weaving in and out of traffic.

- 28 Failure to Keep in Proper Lane or Running off Road (1982-1999)
- 28 Failure to Keep in Proper Lane (2000 and later)

Bicyclist fails to keep in bicycle lane.

Nonmotorist or a vehicle that is acting as equipment fails to stay in proper lane.

Going straight in a turn lane.

29 - Illegal Driving on Road Shoulder, in Ditch, on Sidewalk, on Median

Nonmotorists driving off pavement or roadway, physically driving on shoulder, etc.

30 - Making Improper Entry to or Exit from Trafficway

Nonmotorist entering highway from adjacent pasture, field.

Nonmotorist entering highway on exit ramp, or exiting on entrance ramp, going the wrong way.

Note: not to be confused with element50-Driving on Wrong Side of Road.

32 - Opening Vehicle Closure into Moving Traffic or While Vehicle is in Motion (*since 2001*)

Opening trunk while vehicle is moving.

Opening door into moving traffic.

33 - Passing where Prohibited by Posted Signs, Pavement Markings, Hill or Curve, or School Bus Displaying Warning not to Pass Line

Passing stopped school bus.

Crossing over solid line to pass.

Passing uphill. Mainly violations as designated by traffic controls.

- 34 Passing on Wrong Side
- 35 Passing with Insufficient Distance or Inadequate Visibility or Failing to Yield to Overtaking Vehicle

Mainly passing violations based on faulty judgment.

36 - Operating the Vehicle in Other Erratic, Reckless, Careless or Negligent Manner [or Operating at Erratic or Suddenly Changing Speeds, (since 1995)]

Acceleration followed by sudden braking.

1982 and later

except as noted

NON-MOTOR-VEHICLE-OPERATOR-RELATED FACTORS:

37 - Traveling on Prohibited Trafficway (since 1995)

Pedestrians and nonmotorists on areas prohibited by law, such as interstates.

38 - Failure to Yield Right of Way

Primarily intersection-related.

Care should be used to distinguish yield violations from lane violations.

39 - Failure to Obey Actual Traffic Signs, Traffic Control Devices or Traffic Officers; Failure to Obey Safety Zone Traffic Laws

Oftentimes incorrectly coded in conjunction with 38-Failure to Yield. Care must be used to distinguish from 38.

When nonmotorist does not stop when required by traffic control, code in 39. When nonmotorist stops, but fails to yield, code as '38' (*4-way stops*).

Violating yield sign, code as 38 and 39.

Non-motorist passing around railroad gates.

40 - Passing Through or Around Barrier Positioned to Prohibit or Channel Traffic

Denotes demarcated area.

41 - Failure to Observe Warnings or Instructions on Vehicles Displaying Them

Failure to follow construction instructions (i.e., arrows directing traffic mounted on vehicle), instructions on emergency vehicles (ambulances, fire trucks, police cars).

Failure to observe right – turn warning on trucks, buses.

Failure to heed hazard lights on disabled vehicle, school bus arm.

42 - Failure to Signal Intentions

Failure to signal either by vehicle turn signal or by hand.

43 - Giving Wrong Signal

44 - Driving Too Fast for Conditions or in Excess of Posted Maximum

Conditions denote: weather, sharp curves, bridges, tunnels, school zone, traffic, person or road.

Speed greater than reasonable or prudent.

45 - Driving Less Than Posted Maximum

Driving too slowly, so as to impede traffic.

46 - Operating at Erratic or Suddenly Changing Speeds

47 - Making Right Turn From Left-Turn Lane, Left Turn From Right-Turn Lane

To distinguish from 27-Improper Lane Change; police officer must have knowledge of driver's intention.

48 - Making Other Improper Turn

To distinguish from 39-Failure to Obey Traffic Controls, element 48 implies judgment-oriented actions, not those explicitly stated by the law (too wide at right or left turn, unsafe U-turns).

1982 and later

except as noted

NON-MOTOR-VEHICLE-OPERATOR-RELATED FACTORS:

49 - Driving Wrong Way on One-Way Trafficway

To distinguish from 50-Driving on Wrong Side of Road. On a divided highway, although each side is "one-way," driving against traffic should be coded as 50 not 49.

50 - Driving on Wrong Side of Road (intentional or unintentional) (since 1995)

To distinguish from 28-Failure to Keep in Proper Lane; when a vehicle loses control, crosses a divided highway, it is coded as 28 not 50.

51 - Operator Inexperience

Nonmotorist unfamiliar with vehicle.

52 - Unfamiliar with Roadway

Nonmotorist unfamiliar with roadway, based on the judgment of the police officer.

53 - Stopping in Roadway (vehicle not abandoned)

53 signifies vehicles both in the process of stopping and already stopped. This code usually implies unusual condition and excludes stopping in traffic or stopping for a traffic control device.

54 - Underriding a Parked Truck

55 - Getting off/out of or on/Into Moving Transport Vehicle

Only describes passenger of a transport vehicle, occupant of a non-motor vehicle transport device, pedestrian, and "Other Pedestrian."

56 - Getting off/out of or on/Into Non-Moving Transport Vehicle (1982 to 2001 only)

- 56 Non-Driver Flees Scene (since 2005)
- 57 Improper Tire Pressure (since 1995)

Signifies that improper tire pressure is not a defect, but rather the irresponsibility of nonmotorist.

58 - Locked Wheel (since 1995)

Occurs when braking too suddenly as noted by police officer.

59 - Overcorrecting (since 1995)

Based on the judgment of the police officer, with knowledge of nonmotorist' intention.

Over steering.

VISION OBSCURED BY

- 60 Rain, Snow, Fog, Smoke, Sand, Dust
- 61 Reflected Glare, Bright Sunlight, Headlights
- 62 Curve, Hill, or Other Design Features (*including traffic signs, embankment*)
- 63 Building, Billboard, [other structure, since 1995]
- 64 Trees, Crops, Vegetation (Continued on Next Page)

1982 and later

except as noted

VISION OBSCURED BY

65 - Motor Vehicle (including load)

Vision obscured by:

Car stopped on roadway.

Tractor-trailer moving on road.

School bus stopped, loading or unloading children.

66 - Parked Vehicle

Vision obscured by:

Vehicle stopped on shoulder, in parking lane.

67 - Splash or Spray or Passing Vehicle

68 - Inadequate Lighting System

69 - Obstructing Angles on Vehicle

Vision obscured by:

Obstructing angles on the driver's vehicle.

Not to be confused with visual obstructions from other vehicles. (See elements 65 and 66.)

70 - Mirrors

Vision obscured by:

Rear view

Side mirrors

Others

71 - Mirrors - Other

72 - Other Visual Obstruction

Example, trailer (only) left parked.

AVOIDING, SWERVING, OR SLIDING DUE TO

- 73 Severe Crosswind
- 74 Wind From Passing Truck
- 75 Slippery or Loose Surface

Refers to actual condition of roadway surface, i.e., loose gravel roadway. Slippery or old worn blacktop.

Newly paved surface.

76 - Tire Blow-Out or Flat

77 - Debris or Objects in Road

Nails, glass, trash cans, tire retread, trash, dead animals, pile of sand, etc.

- 78 Ruts, Holes, Bumps in Road
- 79 Live Animals in Road
- 80 Vehicle in Road

Includes both contact and non-contact vehicles that remain at the scene.

81 - Phantom Vehicle

Non-contact vehicle that leaves the scene as described by the police officer.

1982 and later

except as noted

AVOIDING, SWERVING, OR SLIDING DUE TO

- 82 Pedestrian, Pedalcyclist, or Other Nonmotorist
- 83 Ice, Snow, Slush, Water, [sand, dirt, oil, wet leaves, (since 1995)] on Road

This is for the substances on roadway that causes roadway to be slick, which may interfere with traction.

These are not part of the roadway design (see element "75").

OTHER NONMOTORIST FACTORS

- 84 Jay walk (1982 to 1994 only)
- 85 Jog (1982 to 1994 only)
- 86 Emergency Services Personnel (since 2007)
- 87 Police or Law Enforcement Officer (since 2002)

Federal, State or local law enforcement officer working at the time of the accident.

Includes: Military and Park Police, Border Patrol and all other sworn law enforcement officers.

- 88 Seat Back Not in Normal Upright Position, Seat Back Reclined (since 2002)
- 90 Nonmotorist Pushing a Vehicle

Not part of "Avoiding, Swerving or Sliding" section.

99 - Unknown

1975 to 1981

Note Values 02 to 06 correspond to 01 to 05 for the 1982 and later data. Values of 20 and higher correspond directly the same values for 1982 and later.

Related Factors (Person level)

Variables = P_CF1 or P_CF2 or P_CF3

Element = 00 - Not Applicable - Driver/None - All Other Persons

- 01 Physical Impairments
- 02 Not Visible
- 03 Darting or Running into Road
- 04 Improper Crossing of Roadway or Intersection
- 05 Walking/Riding With or Against Traffic, Playing, Working, Sitting, Lying, Standing, etc., in Roadway
- 06 Interfering with Driver (since 1976)

NON-MOTOR-VEHICLE-OPERATOR-RELATED FACTORS:

- 20 Leaving Vehicle Unattended in Roadway
- 21 Overloading or Improper Loading of Vehicle with Passengers or Cargo
- 22 Towing or Pushing Vehicle Improperly
- 23 Failing to Have Lights on When Required
- 24 Operating Without Required Equipment
- 25 Creating Unlawful Noise or Using Equipment Prohibited by Law
- 26 Following Improperly
- 27 Improper or Erratic Lane-Changing
- 28 Failure to Keep in Proper Lane or Running off Road
- 29 Illegal Driving on Road Shoulder, in Ditch, on Sidewalk, on Median
- 30 Making Improper Entry to or Exit from Trafficway
- 33 Passing Where Prohibited by Posted Signs, Pavement Markings, Hill, or Curve, or School Bus Displaying Warning Not to Pass
- 34 Passing on Wrong Side
- 35 Passing with Insufficient Distance or Inadequate Visibility or Failing to Yield to Overtaking Vehicle
- 36 Operating the Vehicle in Other Erratic, Reckless, Careless or Negligent Manner
- 38 Failure to Yield Right of Way

1975 to 1981

NON-MOTOR-VEHICLE-OPERATOR-RELATED FACTORS:

- 39 Failure to Obey Traffic Signs, Traffic Control Devices or Traffic Officers, Failure to Observe Safety Zone
- 40 Passing Through or Around Barrier Positioned to Prohibit or Channel Traffic
- 41 Failure to Observe Warnings or Instructions on Vehicles
 Displaying Them
- 42 Failure to Signal Intentions
- 43 Giving Wrong Signal
- 44 Driving Too Fast for Conditions or in Excess of Posted Speed Limit
- 45 Driving Less Than Posted Maximum
- 46 Operating at Erratic or Suddenly Changing Speeds
- 47 Making Right Turn From Left Turn Lane or Making Left Turn From Right Turn Lane
- 48 Making Improper Turn
- 49 Driving Wrong Way on One-Way Roadway
- 50 Driving on Wrong Side of Road
- 51 Operator Inexperience
- 52 Unfamiliar with Roadway
- 99 Unknown

Protection System Use

1994 and later

Variable = REST_USE

Element = Blanks

00 - None Used/Not Applicable - Not a Motor Vehicle Occupant (since 2005)

00 - None Used - Vehicle Occupant; Not Applicable (1994-2004 only)

01 - Shoulder Belt

02 - Lap Belt

03 - Lap and Shoulder Belt

04 - Child Safety Seat

05 - Motorcycle Helmet

06 - Bicycle Helmet

08 - Restraint Used - Type Unknown

13 - Safety Belt Used Improperly

14 - Child Safety Seat Used Improperly

15 - Helmets Used Improperly

99 - Unknown

Note: Bicycle helmets are sometimes worn while riding a variety of personal conveyances.

1991 to 1993

Variable = REST_USE

Element =

310 - 11201_00E

0 - None Used - Vehicle Occupant/Not Applicable-Nonmotorist

1 - Shoulder Belt

2 - Lap Belt

3 - Lap and Shoulder Belt

4 - Child Safety Seat

5 - Motorcycle Helmet

8 - Restraint Used - Type Unknown or Other Including
Other Helmet

9 - Unknown

Protection System Use (Continued)

1998 and later

Air Bag Availability / Deployment

Variable = AIR_BAG

Element = Blanks

00 - Nonmotorist (Not a Motor Vehicle Occupant (Since2005))

DEPLOYED (for This Seat)

- 01 From Front (steering wheel, dashboard) (since 2007)
- 01 Deployed Air Bag From Front (1998-2006)
- 02 From Side (door, seat, canopy) (since 2007)
- 02 Deployed Air Bag From Side (1998-2006)
- 07 From Other Direction (knee, airbelt, etc.) (since 2007)
- 07 Deployed Air Bag Other Direction (1998-2006)
- 08 Deployed Air Bag Multiple Directions
- 09 Deployed Air Bag Direction Unknown

NOT DEPLOYED (for This Seat)

- 20 Air Bag Available but Not Deployed for This Seat
- 28 Air Bag Available and Switched Off

UNKNOWN IF DEPLOYED

29 - Air Bag Available, Deployment Not Known for This Seat

NOT AVAILABLE

- 30 Air Bag Not Available for This Seat
- 31 Air Bag Previously Deployed and Not Replaced
- 32 Air Bag Disabled or Removed
- 99 Unknown (If Airbag Available)

1991 to 1997

Variable = AIR_BAG

Element = 0 - Nonmotorist

- 3 Deployed Air Bag
- 4 Non-Deployed Air Bag
- 9 Unknown or Not Applicable

Protection System Use (Continued)

1990 only

Variable = AUT_REST (Also see MAN_REST, manual restraint)

Element = 0 - Nonmotorist

3 - Deployed Air Bag

4 - Non-Deployed Air Bag

9 - Unknown

1975 to 1989

Variable = AUT_REST (Also see MAN_REST, manual restraint)

Element = 0 - Nonmotorist or Not Applicable

1 - Automatic Belt in Use

2 - Automatic Belt Not in Use

3 - Deployed Air Bag (*no data 1983 - 1985*)

4 - Non-Deployed Air Bag (no data 1983 - 1987)

5 - Passive Belt [i.e., Passive Belt in Use] (1977-1979 only)

9 - Unknown

From 1975 to 1979 the variable AUT REST had a different coding structure. It has since been changed to the structure above.

1975 to 1990

Variable = MAN_REST (Also see AUT_REST, automatic restraint above)

0 - None Used - Vehicle Occupant; Not Applicable - Nonmotorist Element =

1 - Shoulder Belt

2 - Lap Belt

3 - Lap and Shoulder Belt

4 - Child Safety Seat

5 - Motorcycle Helmet

8 - Restraint Used - Type Unknown or Other Including Other Helmet

9 - Unknown

Note: From 1975 to 1985 in Mississippi MAN_REST was always coded as 0.

In Massachusetts, if an occupant is not injured, data for restraint use and ejection are not coded on the police crash report.

Protection System Use (Continued)

NHTSA'S Protection System Use					
	D	Data Year and Element			
Classification	1975-1981 (MAN_REST)	1982-1993 (REST_USE)	1994-and later (REST_USE)		
Not Used	0	0	00, 15		
Used	1-5, 8	1-5, 8	01-06, 08, 13-14		
Unknown	9	9	99		

Note: Historically, child safety seat used improperly was classified as "Not Used." In June 2003, this attribute was re-classified as USED. All other improperly used protection systems were placed in categories as appropriate.

Roadway Function Class

This comes from the Accident File

1987 and later

Variable = ROAD_FNC

Element = 01 - R

- 01 Rural Principal Arterial Interstate
- 02 Rural Principal Arterial Other
- 03 Rural Minor Arterial
- 04 Rural Major Collector
- 05 Rural Minor Collector
- 06 Rural Local Road or Street
- 09 Rural Unknown
- 11 Urban Principal Arterial Interstate
- 12 Urban Principal Arterial Other Freeways or Expressways
- 13 Urban Principal Arterial
- 14 Urban Minor Arterial
- 15 Urban Collector
- 16 Urban Local Road or Street
- 19 Urban Unknown
- 99 Unknown

1981 to 1986

Variable = ROAD_FNC

Element =

- 1 Principal Arterial Interstate
- 2 Principal Arterial Other Urban Freeways and Expressways
- 3 Principal Arterial Other
- 4 Minor Arterial
- 5 Urban Collector
- 6 Major Rural Collector
- 7 Minor Rural Collector
- 8 Local Road or Street
- 9 Unknown

Roadway Function Class (Continued) This comes from the Accident File

NHTSA'S Roadway Function Class Convention			
Classification	Data Year and Element (ROAD_FNC)		
	1981-1986	1987 and later	
Interstate, principal arterial	1	01, 11	
Freeway and expressway, principal arteri	2	12	
Principal arterial, other	3	02, 13	
Minor arterial	4	03, 14	
Collector	5, 6, 7	04, 05, 15	
Local	8	06, 16	
Unknown	9	09, 19, 99	

NHTSA'S Land Use (Rural/Urban) Convention			
	Data Year and Element		
Classification	1981-1986 (LAND_USE)	1987 and later (ROAD_FNC)	
Rural	2	01-06, 09	
Urban	1	11-16, 19	
Unknown	9	99	

NHTSA'S Interstate and Non-Interstate Convention			
	Data Year and Element		
Classification	1975-1980 (CL_TWAY)	1981-1986 (ROAD_FNC)	1987 and later (ROAD_FNC)
Interstate	1	1	01, 11
Non-Interstate	2-8	2-8	02-06, 12-16
Unknown	9	9	09, 19, 99

An interesting visual of rural and urban roadways can be found at: http://ntl.bts.gov/lib/23000/23100/23121/09RoadFunction.pdf

Rollover

This comes from the Vehicle File

1978 and later

Variable = ROLLOVER

Element = 0 - No Rollover

1 - First Event

2 - Subsequent Event

1975 to 1977

DATA NOT AVAILABLE

NHTSA'S Rollover		
Classification	Data Year and Element	
	1978 and later (REL_JUNC)	
No Rollover	0	
Rollover	1-2	

School-Bus-Related

This comes from the Accident File

1977 and later

Variable = SCH_BUS

School Bus - refers to a motor vehicle which satisfies the following criteria:

- externally identifiable to other traffic units as a school/pupil transport vehicle:
- operated or owned by a public school or private school;
- where the institution's students may range from pre-school through high school;
- whose occupants, if any, are associated with the institution; and,
- the vehicle is in operations at the time of the crash to and from the school or on a school-sponsored activity or trip.

Element = 0 - No

This element is used if it cannot be determined that a school bus or a vehicle functioning as a school bus was involved or if the "school bus" was merely a "phantom" vehicle in the crash and was not engaged in activity or movement related to boarding or discharging passengers (e.g., a motorist claims a school bus ran him off the road but made no contact; a school bus in the left lane blocks the view of a motorist making a right-turn-on-red; etc.)

1 - Yes

Crashes in which a vehicle functioning as a school bus was directly or indirectly involved.

This element applies to crashes in which a school bus or a **vehicle functioning as a school bus** was directly or indirectly involved. Vehicles functioning as a school bus may not be externally identifiable as a school/ pupil transport vehicle, but do meet all of the other criteria above and, therefore, qualify as vehicles used as school buses.

School-Bus-Related (Continued)

This comes from the Accident File

Examples:

- 1. A transit bus at the time of the crash, used exclusively (no other passengers except students) to transport students to/from school or school-related activity.
- 2. Vans or station wagons used by schools to pick up/drop off students only (does not include parents in private vehicles picking up/dropping off students).

The "school bus" does not have to be a traffic unit in the crash, but it must have been involved in some school-related activity (e.g., children boarding or alighting from the bus; bus stopping at or pulling away from the location of such activity; etc.).

Note: Also check the variable SPEC_USE in the Vehicle File. When the variable SPEC_USE is set to the value 2 then the vehicle is used as a school bus.

This element applies to crashes in which a vehicle functioning as a school bus was directly or indirectly involved. The "school bus" does not have to be a traffic unit in the crash, but it must have been involved in some school-related activity (e.g., children boarding or alighting from the bus, bus stopping at or pulling from a location of such activity, etc.)

If school-bus-related is yes, then the crash and <u>all</u> fatalities in that crash are school-bus-related.

A school bus crash is (1) a motor vehicle crash in which a school bus, with or without a pupil on board, is involved directly as a contact vehicle, or (2) a motor vehicle crash or an other-road-vehicle crash in which a school bus, with or without a pupil or board, is involved indirectly as a non-contact vehicle.

Additional explanation inclusions:

A collision involving a motor vehicle in transport in which one (or more) school bus strikes or *is* struck by another road vehicle *(directly involved)*.

A collision involving a pedestrian in which a child approaching or leaving a school bus, stopped and with its red lights flashing, is struck and injured by a motor vehicle (indirectly involved).

A collision crash or non-collision crash involving a motor vehicle in transport passing a school bus stopped and with its red lights flashing (the school bus is a non-contact vehicle indirectly involved).

School-Bus-Related (Continued)

This comes from the Accident File

A collision crash in which a child approaching or leaving a school bus, stopped and with its red light flashing, is struck and injured by a pedalcyclist (school bus indirectly involved).

Additional explanation exclusions:

A collision crash or non-collision crash involving a motor vehicle which is normally used as a school bus, but is carrying only senior citizens when the collision occurs.

Seating Position

1982 and later

Variable = SEAT POS

Element = 00 - Nonmotorist (1982 to 2004)

00 - Not a Motor Vehicle Occupant (Since 2005)

11 - Front Seat - Left Side (*Driver's Side*)

12 - Front Seat - Middle

13 - Front Seat - Right Side

18 - Front Seat - Other

19 - Front Seat - Unknown

21 - Second Seat - Left Side (*Driver's Side*)

22 - Second Seat - Middle

23 - Second Seat - Right Side

28 - Second Seat - Other

29 - Second Seat - Unknown

31 - Third Seat - Left Side (*Driver's Side*)

32 - Third Seat - Middle

33 - Third Seat - Right Side

38 - Third Seat - Other

39 - Third Seat - Unknown

41 - Fourth Seat - Left Side (Driver's Side)

42 - Fourth Seat - Middle

43 - Fourth Seat - Right Side

48 - Fourth Seat - Other

49 - Fourth Seat - Unknown

50 - Sleeper Section of Cab (Truck)

51 - Other Passenger in enclosed passenger or cargo area [Includes passengers in 5th row of 15-seat, 5-row vans since 2002] [Includes injured full-size-bus occupants]

52 - Other Passenger in unenclosed passenger or cargo area

53 - Other Passenger in passenger or cargo area, unknown whether or not enclosed

54 - Trailing Unit

55 - Riding on Vehicle Exterior

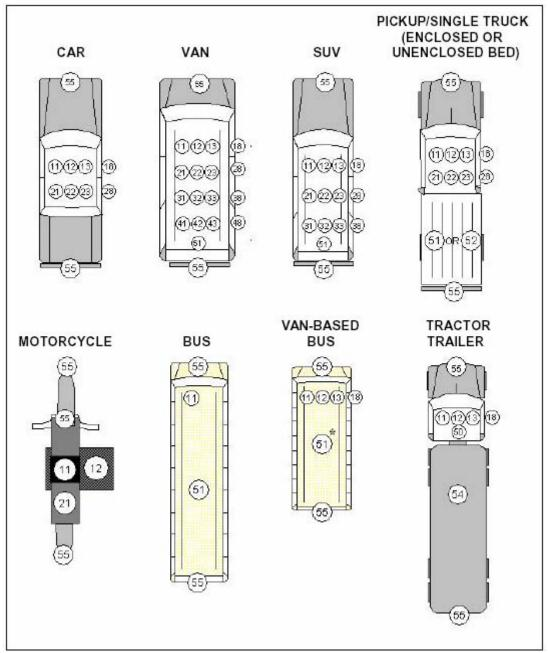
99 - Unknown

Note: Starting in 2003 Person Level Forms are submitted for uninjured occupants of van-based buses.

Seating Position (Continued)

1982 and later

Seating Position



^{*} For van-based buses, use the actual seating position if known, or use element 51 for the second, third, and fourth rows, if actual seating position is not known.

Seating Position (Continued)

1975 to 1981

Variable = SEAT_POS

Element = 00 - Nonmotorist

01 - Front Seat - Left Side (Driver's Side)

02 - Front Seat - Middle

03 - Front Seat - Right Side

04 - Second Seat - Left Side (Driver's Side)

05 - Second Seat - Middle

06 - Second Seat - Right Side

07 - Third Seat - Left Side (Driver's Side)

08 - Third Seat - Middle

09 - Third Seat - Right Side

10 - Front Seat - Other

11 - Second Seat - Other

12 - Third Seat - Other

13 - Other Passenger

14 - Cab Sleeper

15 - Vehicle Exterior

99 - Unknown

Sex

1975 and later

Variable = SEX

Element = Blank

1 - Male

2 - Female

9 - Unknown

NOTE: From 1975 to 1981, if no information was known about the hit-and-run vehicle and/or driver, then neither the vehicle form nor the driver form were filled out and were not **counted** in the FARS census. Starting in 1982 both a vehicle and a driver form were filled out and the data were identified as unknown. This is why there were approximately only 20 to 40 drivers with unknown sex listed in the FARS data set from 1975 to 1981 and 700 to 1000 drivers with unknown sex from 1982 on.

On March 22, 1995, a quick review of the 1994 Annual Report File revealed that of the 768 persons in the 1994 file with unknown sex; over 90 percent were involved in hit-and-run crashes.

Special Use

This comes from the Vehicle File.

1975 and later

Except as noted

Variable = SPEC_USE

Element = 0 - No Special Use

1 - Taxi

2 - Vehicle Used as School Bus

3 - Vehicle Used as Other Bus

4 - Military

5 - Police

6 - Ambulance (since 1980)

7 - Firetruck (since 1982)

9 - Unknown

State

1975 and later

Variables = STATE State in which the *crash* occurred from Accident File

Element = GSA state elements except for 43, Puerto Rico

If the object of the analysis is to examine the effects of the environment then use REG_STAT rather than STATE.

01 - Alabama
02 - Alaska
04 - Arizona
05 - Arkansas
06 - California
08 - Colorado
09 - Connecticut
10 - Delaware

11 - District of Columbia

12 - Florida
13 - Georgia
15 - Hawaii
16 - Idaho
17 - Illinois
18 - Indiana
19 - Iowa
20 - Kansas
21 - Kentucky
22 - Louisiana
23 - Maine
24 - Maryland

25 - Massachusetts

26 - Michigan 27 - Minnesota 28 - Mississippi 29 - Missouri 30 - Montana 31 - Nebraska 32 - Nevada

33 - New Hampshire 34 - New Jersey 35 - New Mexico 36 - New York 37 - North Carolina

38 - North Dakota 39 - Ohio 40 - Oklahoma 41 - Oregon 42 - Pennsylvania 43 - Puerto Rico 44 - Rhode Island 45 - South Carolina 46 - South Dakota 47 - Tennessee 48 - Texas

52 - Virgin Islands (since 2004)
51 - Virginia
53 - Washington
54 - West Virginia
55 - Wisconsin
56 - Wyoming

49 - Utah

50 - Vermont

State Case

1975 and later

Variable = ST_CASE

This variable is in each Accident, Vehicle and Person record. It is a combination of the GSA State element and an assigned consecutive number. It is a unique identifier for the crash within the year. It is used as the key, when any two of these files, from the same year, are merged.

This variable is stored as a numeric variable of six characters, the first two characters are the State element, and the next four characters are the case number, with leading zeros if necessary.

Also see: VEH_NO, Vehicle Number, in the Vehicle File or Person File and PER_NO, Person Number, in the Person File.

Time

1975 and later

Variables = HOUR (from the Accident File) or DEATH_HR or LAG HRS

> Element = 00 - 24 - Valid Military Times 99 - Unknown

Variables = MINUTE (from the Accident File)
or DEATH_MN
or LAG MINS

Element = 00-59 - The minute 99 - Unknown

Variable = DEATH_TM

Element = four digits DEATH_HR followed by DEATH_MN, e.g., 0643 for 6:43 a.m.

HOUR and MINUTE are the time of the crash, hours and minutes.

DEATH HR and DEATH MN are the times, hours and minutes, of the death.

LAG_HRS and LAG_MINS are computed as the time, hours and minutes, between the time of the crash and the time of death.

Towed Trailing Unit

This comes from the Vehicle File

1982 and later

Variable = TOW_VEH

Element = 0 - No

1 - Yes, One Trailing Unit2 - Yes, Two Trailing Units

3 - Yes, Three or More Trailing Units

4 - Yes, Number of Trailing Units Unknown

5 - Vehicle Towing Another Motor Vehicle (since 2004)

9 - Unknown

1980 to 1981

Variable = TOW_VEH

Element = 0 - No 1 - Yes

1979

Variable = TOW_VEH

Element = 0 - No

1 - Travel-Trailer/Camper

2 - Other Car Trailer

8 - Other 9 - Unknown

Towed Trailing Unit (Continued)

This comes from the Vehicle File

1977 to 1978

Variable = TOW_VEH

Element = 0 - No

1 - Travel-Trailer/Camper2 - Other Car Trailer

3 - Fifth-Wheel Trailer

4 - Truck Trailer

8 - Other

9 - Unknown

1975 to 1976

Variable = TOW_VEH

Element = 0 - No

1 - Travel-Trailer/Camper

2 - Other Car Trailer

3 - Fifth-Wheel Trailer

4 - Truck Trailer

5 - Other

8 - Not Reportable

9 - Unknown

Unknowns

1982 and later

Starting in 1982, in the case of a hit-and-run crash, a vehicle-driver form and a person level form for the driver are filled out. When the information about the vehicle-driver or person is not known -- which is often the case with hit-and-runs -- the values are coded as unknown.

Example: Between 1982 and 1994, the number of drivers coded with unknown sex fluctuated between 700 and 1,000, approximately 1.5 percent of all drivers involved in fatal crashes. Reviewing the 768 persons in the 1994 Annual Report file all the persons were drivers and 90 percent of them were involved in hit-and-run crashes.

1975 to 1981

In the event of a hit-and-run crash, if the vehicle information was **not** known, then **no** vehicle form was filled out. Likewise, if **no** information was known on the person level (usually the driver of the unknown vehicle), then a person level form was **not** filled out. The result is that the number of unknowns is much smaller for this time period than in 1982 and later.

Example: From 1975 to 1980, there were 30 to 40 drivers coded with unknown sex approximately 0.05 percent of all drivers involved in fatal crashes. In 1981 the number of drivers with unknown sex rose to over 300, approximately 0.5 percent of all drivers involved in fatal crashes.

Vehicle Forms Submitted (Number of)

This comes from the Accident File and is repeated in the Vehicle File.

1982 and later

Variable = VE_FORMS

Element = 01-99

This counts the number of vehicles in transport involved in the crash. Legally parked vehicles are not included.

Note: In the case of a hit-and-run crash, a vehicle-driver form and a person level form for the driver are filled out. When the information about the vehicle-driver or person is not known, which is often the case with hit-and-runs, the values are coded as unknown.

1976 to 1981

Variable = VE_FORMS

Element = 00-99

This counts the vehicle forms submitted, see note on vehicles below. It is unlikely that the number of vehicles involved in the crash is greater than the number of Vehicle Forms plus two.

Note: In the event of a hit-and-run crash, if the vehicle information was not known, then <u>no</u> <u>vehicle form was filled out</u>. Likewise, if no information was known on the person level, usually the driver of the unknown vehicle, then <u>a person level form was **not** filled out</u>. The result is that the number of unknowns is much smaller for this time period than in 1982 and later.

Vehicle Forms Submitted (Number of) (Continued)

This comes from the Accident File and is repeated in the Vehicle File

1976 to 1981

Variable = VE_FORMS

Element = 00-99

This counts the Vehicle forms submitted, see note on vehicles below. It is unlikely that the number of vehicles involved in the crash is greater than the Number of Vehicle Forms plus two.

Note: In the event of a hit-and-run crash, if the vehicle information was not known, then <u>no vehicle form was filled out</u>. Likewise, if no information was known on the person level, usually the driver of the unknown vehicle, then <u>a Person Level form was **not** filled out</u>. The result is that the number of unknowns is much smaller for this time period than 1982 and later.

Vehicle Make

This comes from the Vehicle File

1991 and later

Variable = MAKE

Element = [In numerical order]

01 - American Motors 02 - Jeep Kaiser-Jeep Willys Jeep 03 - AM General 06 - Chrysler 07 - Dodge 08 - Imperial 09 - Plymouth 10 - Eagle 12 - Ford 13 - Lincoln 14 - Mercury 18 - Buick 18 - Opel 19 - Cadillac 20 - Chevrolet 21 - Oldsmobile 22 - Pontiac 23 - GMC 24 - Saturn 25 - Grumman 29 - Other Domestic Avanti Checker DeSoto Excalibur Hudson Packard Panoz Saleen Stutz	30 - Volkswagen 31 - Alfa Romeo 32 - Audi 33 - Austin/Austin Healey 34 - BMW 35 - Datsun Nissan 36 - Fiat 37 - Honda 38 - Isuzu 39 - Jaguar 40 - Lancia 41 - Mazda 42 - Mercedes-Benz 43 - MG 44 - Peugeot 45 - Porsche 46 - Renault 47 - Saab 48 - Subaru 49 - Toyota 50 - Triumph 51 - Volvo 52 - Mitsubishi 53 - Suzuki 54 - Acura 55 - Hyundai 56 - Merkur 57 - Yugo 58 - Infiniti 59 - Lexus 60 - Daihatsu 61 - Sterling	62 - Land Rover 63 - KIA 64 - Daewoo 69 -Other Imports
---	---	--

Vehicle Make (Continued) This comes from the Vehicle File

1991 and later

74 - Moto Guzzi	87 - Peterbilt	DINA
75 - Norton	88 - Iveco Magirus	Divco
76 - Yamaha	89 - White/Autocar	Hino
80 - Brockway	White GMC	Mid Bus
81 - Diamond Reo	90 - Bluebird	Neoplan
Reo	91 - Eagle Coach	Orion
82 - Freightliner	92 - Gillig	Oshkosh
83 - FWD	93 - MCI	Scania
84 - International Harvester	94 - Thomas Built	Sterling
Navistar	98 - Other Make	UD
85 - Kenworth	Auto-Union-DKW	Van Hool
86 - Mack	Carpenter	Western Star
	Collins Bus	99 - Unknown Make

Vehicle Make (Continued) This comes from the Vehicle File

1991 and later

Variable = MAKE

Element = [In alphabetical order]

54 - Acura	07 - Dodge	69 - Lamborghini
31 - Alfa Romeo	71 - Ducati	40 - Lancia
03 - AM General	10 - Eagle	62 - Land Rover
01 - American Motors	91 - Eagle Coach	59 - Lexus
69 - Aston Martin	29 - Excalibur	13 - Lincoln
32 - Audi	69 - Ferrari	69 - Lotus
33 - Austin/Austin Healey	36 - Fiat	86 - Mack
29 - Avanti	12 - Ford	69 - Maserati
98 - Auto-Union-DKW	82 - Freightliner	69 - Maybach
69 - Bentley	83 - FWD	41 - Mazda
69 - Bertone	69 - Gazelle	93 - MCI
90 - Bluebird	92 - Gillig	42 - Mercedes-Benz
34 - BMW	23 - GMC	14 - Mercury
69 - Bricklin	25 - Grumman	56 - Merkur
80 - Brockway	72 - Harley-Davidson	98 - Mid Bus
70 - BSA	69 - Hillman	69 - Mini Cooper
18 - Buick	98 - Hino	43 - MG
19 - Cadillac	37 - Honda	52 - Mitsubishi
98 - Carpenter	29 - Hudson	69 - Morgan
29 - Checker	55 - Hyundai	69 - Morris
20 - Chevrolet	08 - Imperial	74 - Moto Guzzi
06 - Chrysler	58 - Infiniti	84 - Navistar
69 - Citroen	84 - International Harvester	98 - Neoplan
98 - Collins Bus	38 - Isuzu	35 - Nissan
64 - Daewoo	88 - Iveco Magirus	75 - Norton
60 - Daihatsu	39 - Jaguar	21 - Oldsmobile
35 - Datsun	69 - Jensen	18 - Opel
69 - DeLorean	02 - Jeep	98 - Orion
29 - DeSoto	02 - Kaiser-Jeep	98 - Oshkosh
69 - Desta	73 - Kawasaki	69 - Other Imports
81 - Diamond Reo	85 - Kenworth	29 - Other Domestic
98 - DINA	63 - KIA	98 - Other Make
98 - Divco	69 - Lada	29 - Packard

Vehicle Make (Continued) This comes from the Vehicle File

1991 and later

29 - Panoz	98 - Scania	69 - TVR
87 - Peterbilt	69 - Simca	98 - UD
44 - Peugeot	69 - Singer	99 - Unknown Make
09 - Plymouth	61 - Sterling	98 - Van Hool
22 - Pontiac	98 - Sterling	30 - Volkswagen
45 - Porsche	29 - Studebaker	51 - Volvo
69 - Reliant (British)	29 - Stutz	98 - Western Star
46 - Renault	48 - Subaru	89 - White/Autocar
69 - Rolls-Royce	69 - Sunbeam	89 - White GMC
81 - Reo	53 - Suzuki	02 - Willys Jeep
47 - Saab	94 - Thomas Built	76 - Yamaha
29 - Saleen	49 - Toyota	57 - Yugo
24 - Saturn	50 - Triumph	

Vehicle Make (Continued)

This comes from the Vehicle File

1975 and 1990

Variable = MAKE

Element = [In numerical order]

01 - American Motors	35 - Datsun	58 - Infiniti (not before 1988)
02 - J eep	36 - Fiat	59 - Other Imports
03 - AM General	37 - Honda	60 - BSA
06 - Chrysler	38 - Isuzu	61 - Ducati
07 - Dodge	39 - Jaguar	62 - Harley-Davidson
08 - Imperial	40 - Lancia	63 - Kawasaki
09 - Plymouth	41 - Mazda	64 - Moto Guzzi
10 - Eagle (not before 1988)	42 - Mercedes-Benz	65 - Norton
12 - Ford	43 - MG	67 - Yamaha
13 - Lincoln	44 - Peugeot	69 - Other Motor Cycle
14 - Mercury	45 - Porsche	70 - Moped
18 - Buick	46 - Renault	80 - Brockway
19 - Cadillac	47 - Saab	81 - Diamond Reo
20 - Chevrolet	48 - Subaru	82 - Freightliner
21 - Oldsmobile	49 - Toyota	83 - FWD
22 - Pontiac	50 - Triumph	84 - International Harvester
23 - GMC	51 - Volvo	85 - Kenworth
29 - Other Domestic	52 - Mitsubishi (not before	86 - Mack
30 - Volkswagen	1982)	87 - Peterbilt
31 - Alfa Romeo	53 - Suzuki (not before	88 - White
32 - Audi	1987)	95 - Other Truck/Bus
33 - Austin/Healey	57 - Lexus (not before	98 - Other Make
	1988)	99 - Unknown Make

Note: For 1986 and earlier data, one may have to refer to the first several values, 01-09, with a single digit rather than a double digit with a leading "0," zero, e.g., 6 for Chrysler rather than 06 for Chrysler. This may be system-dependent.

Vehicle Make (Continued)

This comes from the Vehicle File

1975 and 1990

Variable = MAKE

Element = [In alphabetical order]

31 - Alfa Romeo 03 - AM General 01 - American Motors 32 - Audi 33 - Austin/Healey 34 - BMW 80 - Brockway 60 - BSA 18 - Buick 19 - Cadillac 20 - Chevrolet 06 - Chrysler 35 - Datsun 81 - Diamond Reo 07 - Dodge 61 - Ducati 10 - Eagle (not before 1988) 36 - Fiat 12 - Ford	14 - Mercury 43 - MG	21 - Oldsmobile 29 - Other Domestic 59 - Other Imports 98 - Other Make 69 - Other Motor Cycle 95 - Other Truck/Bus 87 - Peterbilt 44 - Peugeot 09 - Plymouth 22 - Pontiac 45 - Porsche 46 - Renault 47 - Saab 48 - Subaru 53 - Suzuki (not before 1987) 49 - Toyota 50 - Triumph 99 - Unknown Make
10 - Eagle (not before 1988) 36 - Fiat	14 - Mercury	49 - Toyota ´ 50 - Triumph
82 - Freightliner 83 - FWD	52 - Mitsubishi (not before 1982)	99 - Unknown Make 30 - Volkswagen 51 - Volvo
23 - GMC 62 - Harley-Davidson	70 - Moped 64 - Moto Guzzi 65 - Norton	88 - White 67 - Yamaha

Note: For 1986 and earlier data, one may have to refer to the first several values, 01-09, with a single digit rather than a double digit with a leading "0," zero, e.g., 6 for Chrysler rather than 06 for Chrysler. This may be system-dependent.

Vehicle Number

This comes from the Vehicle File.

1975 and later

Variable = VEH NO

Element = 00 for persons not in a motor vehicle 1 - 99

This variable is in each Vehicle and Person record. Together with the State Case, ST_CASE, it forms a unique identifier for the vehicle within the year. VEH_NO and ST_CASE **ARE OFTEN** used together as a key, when a Vehicle File and Person File, are merged, from the same year. This is done to insure that the correct occupants are placed in the proper vehicle. When nonoccupants must be counted one should merge by VEH_NO, but do not merge with the VEHICLE File. For example, to obtain information on the day of the week, injury severity, and race merge the Accident File with the Person File using ST_CASE and merge that result with the Multiple Cause of Death (MCD) data [these data are generally not available to the public] using ST_CASE, VEH_NO and PER_NO. Note: If this data is merged with the Vehicle File, then one looses all nonoccupants. So there is a difference between merging with the VEH_NO and with the vehicle file.

Also see: ST_CASE, State Case, in any file.

Nonoccupants have VEH_NO = 00, in this case see N_MOT_NO under Nonmotorist Striking Vehicle Number in the Person File.

Vehicle Role

This comes from the Vehicle File.

1975 and later

Variable = IMPACTS

Element = 0 - Non-Collision

1 - Striking

2 - Struck

3 - Both

9 - Unknown

Note when a vehicle is both striking and struck, i.e., Value = 3, the event cannot simultaneously be at the same point of the vehicle. A vehicle must have at least one striking impact point and a struck impact point. A classic example is a chain reaction rearend crash where a vehicle which is both striking and struck is located within the chain.

VIN Body Type

This comes from the Vehicle File.

1982 and later

except as noted

Variable = VIN_BT

This is a **CHARACTER** variable in **UPPER CASE**.

The VINA program decodes these data and partitions vehicles into three classes, passenger vehicles, trucks and motorcycles.

Element =

8V - Truck 8-Passenger Sport Van

AM - Passenger Vehicle Ambulance

AC - Truck Auto Carrier

AR - Truck Armored Truck

AT - Motorcycle All-Terrain

2D - Passenger Vehicle Sedan 2-Door	BU - Bus
2F - Passenger Vehicle Formal Hardtop	CB - Truck Chassis and Cab
2-Door	CB - Passenger Vehicle Cab & Chassis
2H - (81-03) Passenger Vehicle 2-Door	(Luv)
2L - Passenger Vehicle Liftback 3-Door	CC - Truck Conventional Cab
2P - Passenger Vehicle Pillard Hardtop	CG - Truck Cargo Van
2-Door	CH - Truck Crew Chassis
2T - Passenger Vehicle Hardtop 2-Door	CL - Truck Club Chassis
2W - Truck 2-Door Wagon/Sport Utility	CM - Truck Concrete or Transit Mixer
2W - Passenger Vehicle Wagon 2-Door	CP - Truck Crew Pickup
3D - Passenger Vehicle Runabout 3-Door	CP - Passenger Vehicle Coupe
4D - Passenger Vehicle Sedan 4-Door	CR - Truck Crane
4H - (81-03) Passenger Vehicle Hatchback	CS - Truck Super Cab/Chassis Pickup
4-Door	CU - Truck Custom Pickup
4L - Passenger Vehicle Liftback 5-Door	CV - Truck Convertible (Jeep Commando,
4P - Passenger Vehicle Pillard Hardtop	Suzuki Samurai, Dodge Dakota)
4-Door	CV - Passenger Vehicle Convertible
4T - Passenger Vehicle Hardtop 4-Door	CY - Truck Cargo Cutaway
4W - Truck 4-Door Wagon/Sport Utility	DP - Truck Dump
4W - Passenger Vehicle Wagon 4-Door	DS - Truck Tractor Truck (diesel)
5D - Passenger Vehicle Sedan 5-Door	EC - Truck Extended Cargo Van

(Continued on Next Page)

EN - Motorcycle Enduro

EV - Truck Extended Van

ES - Truck Extended Sport Van

FB - Truck Flatbed or Platform

EW - Truck Extended Window Van

VIN Body Type (Continued)

This comes from the Vehicle File.

1982 and later

except as noted

FC - Truck Forward Control

FT - Truck Fire Truck

GG - Truck Garbage or Refuse

GL - Truck Gliders

GN - Truck Grain

HB - Passenger Vehicle Hatchback number doors unknown

HO - Truck Hopper

HR - Passenger Vehicle Hearse

HT - Passenger Vehicle Hardtop number doors unknown

IC - Truck Incomplete Chassis

IE - Truck Incomplete Ext Van

LB - Passenger Vehicle Liftback

LG - Truck Logger

LL - Truck Suburban & Carry-All

LM - Passenger Vehicle Limousine

MH - Truck Motorized Home

MK - Motorcycle Mini-Bike

MN - Motorcycle Mini Moto Class

MP - Motorcycle Moped

MP - Truck Multipurpose

MR - Motorcycle Mini Road/Trail

MS -Motorcycle Motor Scooter

MV - Truck Maxi-Van

MX - Motorcycle Moto Cross

MY - Truck Motorized Cutaway

MY - Motorcycle Mini-Cycle

NB - Passenger Vehicle Notchback

PC - Truck Club Cab Pickup

PD - Truck Parcel Delivery

PK - Truck Pickup

PK - Passenger Vehicle Pickup, Truck commonly registered passengers

PM - Truck Pickup with Camper Mounted on Bed

PN - Truck Panel

PS - Truck Super Cab Pickup

RC - Motorcycle Racer

PN - Passenger Vehicle Panel, Truck commonly registered as passengers

RD - Truck Roadster (Jeep, Jeep Commando)

RD - Passenger Vehicle Roaster

RS - Motorcycle Road/Street

RT - Motorcycle Road/Trail

S1 - Truck One-Seat

S2 - Truck Two-Seat

SB - Passenger Vehicle Sport Hatchback

SC - Passenger Vehicle Sport Coupe

SD - Passenger Vehicle Sedan, number doors unknown

SN - Truck Step Van

SP - Truck Sport Pickup

ST - Truck Stake or Rack

SV - Truck Sports Van

SV - Passenger Vehicle Sport Van

SW - Passenger Vehicle Station Wagon

SW - Truck Station Wagon (Jeep Wagoneer etc.)

T - Motorcycle Dirt

TB - Truck Tilt Cab

TL - Truck Tilt Tandem

TL - Motorcycle Trail/Dirt

TM - Truck Tandem

TN - Truck Tank

TR - Motorcycle Trails

TR - Truck Tractor (gasoline)

VIN Body Type (Continued)

This comes from the Vehicle File.

1982 and later

except as noted

UT - Passenger Vehicle Utility, truck commonly registered as passenger

UT - Truck Utility (Blazer, Jimmy, Scout, etc.)

VC - Truck Van Camper VD - Truck Display Van

VN - Truck Van

VT - Truck Vanette (includes Metro and Handy Van)

VW - Truck Window Van

WK - Truck Tow Truck Wrecker WW - Truck Wide-Wheel Wagon

WW - Passenger Vehicle Wide-Wheel Wagon

XT - Truck Travel-all YY - Truck Cutaway

99 - Unknown

VIN Model

This comes from the Vehicle file.

1975 and later

Variable = VINA MOD

The VIN Model, for automobiles, is obtained from the VINA program for automobiles of model year 1966 and later that have verifiable VIN numbers. If one needs to select cars based on make and model the variable of choice is VINA_MOD rather than MAK MOD.

This is a **CHARACTER** variable in **UPPER CASE** three characters long.

The VINA_MOD is only unique within the vehicle make. That is, different makes of vehicles can have the same VINA_MOD. To ensure that the correct vehicle is selected the variable MAKE must be used in conjunction with VINA_MOD. Both variables, VINA_MOD and MAKE, are in both the Vehicle File and the Person File.

The values for VINA_MOD are contained in Appendix F of *PC VINA User's Manual* and is 183 pages long in the 1994 edition.

There are two columns headed VINA CODE. For passenger cars, or what Polk calls passenger vehicles, the FARS variable VINA_MOD can be set to either the VINA code for the series name, i.e., the first column, or it can be set to the value of the sub-series name, the last column. Therefore one must search for values in both columns.

For trucks the first column labeled VINA CODE, series name, is the FARS variable SER_TR. When using the variable SER_TR all model names, last column are included. If one wishes to select a specific truck model, one uses the FARS variable VINA_MOD set to the value in the last VINA CODE column.

VIN Series Truck

This comes from the Vehicle File.

1975 and later

Variable = SER_TR

This is an element that identifies the type of truck. This material comes from analysis of the Vehicle Identification Number (VIN).

This is a **CHARACTER** variable in **UPPER CASE** three characters long.

The values for SER TR are contained in Appendix F of *PC VINA User's Manual*, and is 183 pages long in the 1994 edition. The values for SER_TR are in the truck section of Appendix F. They are the first column headed VINA CODE for the series name. When using the variable SER_TR all model names, in the last column are included. If one wishes to select a specific truck model one uses the FARS variable VINA_MOD set to the value in the last column headed VINA CODE.

Weight (Auto)

This comes from the Vehicle File.

1975 and later

Variable = VIN WGT

Element = 0 - Not available

up to 9998 - Actual weight of automobile in pounds

9999 - Value not coded

The Fatality Analysis Reporting System collects information on the weight of cars involved in fatal crashes. Vehicle weight is not generally available for light trucks, however, the weight code, WGTCD TR, is. NHTSA often partitions car weight into six classes. This has been done in An Analysis of Fires in Passenger Cars, Light Trucks, and Vans, Tessmer, DOT HS 808 208, 1994; Passenger Car Weight and Injury Severity in Single-Vehicle Nonrollover Crashes, Partyka and Boehly, 1989, ESV Report 89-2b-O-005; and Development of Databases in Support of an Analysis of Fire Incidence Using the Fatal Accident Reporting System, Walz and Klein, September 14, 1993). The partition is defined as:

CAR WEIGHT CLASSES

Class	Weight Range in Pounds
Class 1	Car Weight < 1,950
Class 2	1,950 ≤ Car Weight < 2,450
Class 3	2,450 ≤ Car Weight < 2,950
Class 4	2,950 ≤ Car Weight < 3,450
Class 5	3,450 ≤ Car Weight < 3,950
Class 6	3,950 ≤ Car Weight

If you are going to use this variable as a continuous variable consider defining a new variable, say AUTO WT as AUTO WT = VIN WT/1000. That is, AUTO WT is the weight of the car in 1,000s of lbs. Its coefficient is less likely to be zero.

Weight Element (Trucks)

This comes from the Vehicle File.

1975 and later

Variable = WGTCD_TR (for model year 1966 and newer trucks)

Element = 1 - 6,000 lbs or less 2 - 6,001 - 10,000 lbs 3 - 10,001 - 14,000 lbs 4 - 14,001 - 16,000 lbs 5 - 16,001 - 19,500 lbs 6 - 19,501 - 26,000 lbs 7 - 26,001 - 33,000 lbs 8 - 33,001 and up 9 - Unknown

WGTCD_TR is often coded as 9 for buses.

Wheelbase (Auto)

This comes from the Vehicle File.

1975 and later

Variables = WHLBS_LG The longest and shortest wheelbase respectively for the

WHLBS_SH manufactured model as determined by the VINA program for

automobiles made since 1966.

Element = 0000 - Value not available from the VINA program

up to 9998 - Actual value in inches

9999 - Value not coded

THE

COMPACT

DISK

Traffic Safety CD-ROM

Fatal Accident Reporting System (FARS): 1975-1994 BTS-CD-10

The FARS Compact Disk (CD)

The Fatality Analysis Reporting System is a collection of files documenting all qualifying fatal crashes since 1975. In 1996 the National Center for Statistics and Analysis in conjunction with the Bureau of Transportation Statistics issued the <u>TRAFFIC SAFETY CD-ROM</u> BTS-CD-10. This compact disk contains the working data sets for the first 20 years of FARS, 1975 - 1994. In addition, the NHTSA Traffic Safety Report 1994, Traffic Safety Fact Sheets, and data from the General Estimates System: 1988-1994 are included. The disk is in ASCII format and is available at no charge from the Bureau of Transportation Statistics.

The FARS data is contained in the FARS directory and its sub-directories. Each year of FARS data is contained in its own sub-directory. Each sub-directory has four files, the actual data, a program to create the SAS formats, a conversion program used at the National Center for Statistics and Analysis to create the SAS data sets, and a layout file that provides the flat-file layout for applications that are not based on SAS. Although SAS is the software used by NCSA, any statistical software that can process large data sets can be used to analyze the data. The sub-directories and associated file names are as follows:

Sub- Directory	Data	SAS Format Program	SAS Conversion Program	Layout
FARS94 FARS93 FARS92 FARS91	FARS94.DAT FARS93.DAT FARS92.DAT FARS91.DAT	FORMAT91.SAS FORMAT91.SAS FORMAT91.SAS FORMAT91.SAS	FARSLD94.SAS FARSLD93.SAS FARSLD92.SAS FARSLD91.SAS	FARS94.DD FARS93.DD FARS91_92.DD FARS91_92.DD
FARS90 FARS89 FARS88 FARS87 FARS86 FARS85	FARS90.DAT FARS89.DAT FARS88.DAT FARS87.DAT FARS86.DAT FARS85.DAT	FORMAT87.SAS FORMAT87.SAS FORMAT87.SAS FORMAT87.SAS FORMAT87.SAS	FARSLD89.SAS FARSLD88.SAS FARSLD87.SAS	FARS87_90.DD FARS87_90.DD FARS97_90.DD FARS87_90.DD FARS82_86.DD FARS82_86.DD
FARS84 FARS83 FARS82 FARS81 FARS80 FARS79	FARS84.DAT FARS83.DAT FARS82.DAT FARS81.DAT FARS80.DAT FARS79.DAT	FORMAT87.SAS FORMAT87.SAS FORMAT87.SAS FORMAT87.SAS FORMAT87.SAS FORMAT87.SAS	FARSLD84.SAS FARSLD83.SAS FARSLD82.SAS FARSLD81.SAS FARSLD80.SAS	FARS82_86.DD FARS82_86.DD FARS82_86.DD FARS75_81.DD FARS75_81.DD FARS75_81.DD
FARS78 FARS77 FARS76 FARS75	FARS78.DAT FARS77.DAT FARS76.DAT FARS75.DAT	FORMAT87.SAS FORMAT87.SAS FORMAT87.SAS FORMAT87.SAS	FARSLD78.SAS FARSLD77.SAS FARSLD76.SAS FARSLD75.SAS	FARS75_81.DD FARS75_81.DD FARS75_81.DD FARS75_81.DD

Note that there are two format programs, one for 1991 and later, FORMAT91.SAS and the other for 1990 and earlier, FORMAT87. There are also six file layouts.

If one is using SAS on a PC, the first task is to create the format libraries. At most this needs to be done twice, once for the years 1991-1994 and once for 1975-1990. Start by creating two sub-directories in which the formats will be placed. When the directories for the 91 and 87 formats have been created, the file/program FORMATxx.SAS must be modified. The first lines of FORMAT91.SAS and FORMAT87.SAS are:

FORMAT91.SAS

FORMAT87.SAS

libname library 'I:\farssas\format91';

LIBNAME LIBRARY 'L:\FARSSAS\FORMAT87';

The parts that need to be changed are:

I:\farssas\formats\format91

L:\FARSSAS\FORMAT87

These first lines of code identify the complete paths, that is, the drive, in this case the I drive and gives the names of these sub-directories, namely: farssas\formats\format91 or FARSSAS\FORMAT87 respectively. Change the line of code so the program will point to the drive and the sub-directory created above. Depending on the year, one of these two directories will be used as PATH3, in the build programs, FARSLDxx.SAS, where xx are the last two digits of the year of interest. Submit the program for execution.

Once the format programs have been run and the format libraries created, the SAS conversion programs may be executed.

The programs to convert the flat files to SAS files are on the CD in the FARS\FARSxx subdirectory, where xx is the year. For example, **if your CD drive is the "K" drive** then the full file name of the 1985 conversion program is:

K:\FARS\FARS85\FARSLD85.SAS

The full file name of the data to be converted is:

K:\FARS\FARS85\FARS85.DAT

The conversion programs point to sub-directories identified as PATH1, PATH2, and PATH3. The sub-directories identified by PATH1 and PATH3 already exist and contain the ASCII data and formats, respectively. If the sub-directory for PATH2 does not exist, it must be created before the conversion program is run. This can be done by using the DOS command MKDIR.

Use the SAS program editor to read in the conversion program, in this example K:\FARS\FARS85\FARSLD85.SAS. Lines 20, 21, and 22, which point to PATH1, PATH2 and PATH3 respectively, need to be edited. Enter the path of the data to be converted. In this example, the term PATH1 is replaced with K:\FARS\FARS85. Change PATH2 to the directory, on your hard disk, which will hold the converted SAS data. Finally, change PATH3 to the directory in-which the formats for the year of interest were placed. The program is now ready to be submitted for processing.

When the files are built, the number of observations for each file appears in the upper right corner of the SAS output. The numbers of observations are as follows:

Number of Observations/Records

Year	Accident File	Person File	Vehicle File	
4004	20.054	00.045	54.044	
1994	36,254	98,945	54,911	
1993	35,780	97,589	53,777	
1992	34,942	95,691	52,227	
1991	36,937	99,369	54,795	
1990	39,836	107,777	59,292	
1989	40,741	109,866	60,870	
1988	42,130	112,958	62,703	
1987	41,438	111,457	61,836	
1986	41,090	109,073	60,792	
1985 ¹	39,196	104,045	58,271	
1984 ²	39,631	103,348	57,972	
1983 ²	37,976	99,316	55,106	
1982 ²	39,092	102,120	56,455	
1981	44,000	112,460	62,699	
1980	45,284	113,289	63,485	
1979	45,223	114,885	64,762	
1978	44,433	115,161	64,144	
1977	42,211	111,108	60,516	
1976	39,747	•	•	
	•	105,609	56,084	
1975	39,161	104,889	55,534	

¹ The program that creates the SAS files reports an error for State case 450445 in vehicle maneuver and State case 261297 for nonmotorist number. These were not corrected with the edit checks at the time, but are flagged here. Your data and software are correct.

² There are several cases of non-consistent data in mile point field. These "errors" are caused by improved edit checks that were not available when the original data was collected. Your data and software are correct.

References

Manual on Classification of Motor Vehicle Traffic Accidents, fifth edition, 1990, National Safety Council, Chicago, Illinois, ANSI D16.1-1989

PC VINA User's Manual, 1994, R. L. Polk & Co., Cincinnati, Ohio

PC VINA User's Manual, A Guide to VID Edit Software, 1994, R. L. Polk & Co., Cincinnati, Ohio

FARS 2007 Coding and Validation Manual, 2006, National Center for Statistics and Analysis, Washington, DC: National Highway Traffic Safety Administration.

FARS 2006 Coding and Validation Manual, 2005, National Center for Statistics and Analysis, Washington, DC: National Highway Traffic Safety Administration.

FARS 2005 Coding and Validation Manual, 2004, National Center for Statistics and Analysis, Washington, DC: National Highway Traffic Safety Administration.

FARS 2004 Coding and Validation Manual, 2003, National Center for Statistics and Analysis, Washington, DC: National Highway Traffic Safety Administration.

FARS 2003 Coding and Validation Manual, 2002, National Center for Statistics and Analysis, Washington, DC: National Highway Traffic Safety Administration.

FARS 2002 Coding and Validation Manual, 2001, National Center for Statistics and Analysis, Washington, DC: National Highway Traffic Safety Administration.

FARS 2001 Coding and Validation Manual, 2000, National Center for Statistics and Analysis, Washington, DC: National Highway Traffic Safety Administration.

FARS 2000 Coding and Validation Manual, 1999, National Center for Statistics and Analysis, Washington, DC: National Highway Traffic Safety Administration.

FARS 1999 Coding and Validation Manual, 1998, National Center for Statistics and Analysis, Washington, DC: National Highway Traffic Safety Administration.

FARS 1998 Coding and Validation Manual, 1997, National Center for Statistics and Analysis, Washington, DC: National Highway Traffic Safety Administration.

FARS 1997 Coding and Validation Manual, 1996, National Center for Statistics and Analysis, Washington, DC: National Highway Traffic Safety Administration.

FARS 1996 Coding and Validation Manual, 1995, National Center for Statistics and Analysis, Washington, DC: National Highway Traffic Safety Administration.

FARS 1995 Coding and Validation Manual, 1994, National Center for Statistics and Analysis, Washington, DC: National Highway Traffic Safety Administration.

FARS 1994 Coding and Validation Manual, 1993, National Center for Statistics and Analysis, Washington, DC: National Highway Traffic Safety Administration.

FARS 1993 Coding and Validation Manual, 1992, National Center for Statistics and Analysis, Washington, DC: National Highway Traffic Safety Administration.

FARS 1992 Coding and Validation Manual, 1991, National Center for Statistics and Analysis, Washington, DC: National Highway Traffic Safety Administration.

FARS 1991 Coding and Validation Manual, 1990, National Center for Statistics and Analysis, Washington, DC: National Highway Traffic Safety Administration.

FARS 1990 Coding and Validation Manual, 1989, National Center for Statistics and Analysis, Washington, DC: National Highway Traffic Safety Administration.

FARS 1989 Coding and Validation Manual, 1988, National Center for Statistics and Analysis, Washington, DC: National Highway Traffic Safety Administration.

FARS 1988 Coding and Validation Manual, 1987, National Center for Statistics and Analysis, Washington, DC: National Highway Traffic Safety Administration.

FARS 1987 Coding and Validation Manual, 1986, National Center for Statistics and Analysis, Washington, DC: National Highway Traffic Safety Administration.

FARS 1986 Coding and Validation Manual, 1985, National Center for Statistics and Analysis, Washington, DC: National Highway Traffic Safety Administration.

FARS 1985 Coding and Validation Manual, 1984, National Center for Statistics and Analysis, Washington, DC: National Highway Traffic Safety Administration.

FARS 1984 Coding and Validation Manual, 1983, National Center for Statistics and Analysis, Washington, DC: National Highway Traffic Safety Administration.

FARS 1983 Coding and Validation Manual, 1982, National Center for Statistics and Analysis, Washington, DC: National Highway Traffic Safety Administration.

FARS 1982 Coding and Validation Manual, 1981, National Center for Statistics and Analysis, Washington, DC: National Highway Traffic Safety Administration.

FARS 1981 Coding and Validation Manual, 1980, National Center for Statistics and Analysis, Washington, DC: National Highway Traffic Safety Administration.

FARS 1980 Coding and Validation Manual, 1979, National Center for Statistics and Analysis, Washington, DC: National Highway Traffic Safety Administration.

FARS 1979 Coding and Validation Manual, 1978, National Center for Statistics and Analysis, Washington, DC: National Highway Traffic Safety Administration.

FARS 1978 Coding and Validation Manual, 1977, National Center for Statistics and Analysis, Washington, DC: National Highway Traffic Safety Administration.

FARS 1977 Coding and Validation Manual, 1976, National Center for Statistics and Analysis, Washington, DC: National Highway Traffic Safety Administration.

FARS 1976 Coding and Validation Manual, 1975, National Center for Statistics and Analysis, Washington, DC: National Highway Traffic Safety Administration.

FARS 1975 Coding and Validation Manual, 1974, National Center for Statistics and Analysis, Washington, DC: National Highway Traffic Safety Administration.

1990 Passenger Vehicle Identification Manual, 61st Annual Edition, 1990, National Automobile Theft Bureau, Inc., Palos Hills, Illinois



