Discussion sessions coupled with microfinancing may enhance the role of women in household decision-making in Burundi

Radha Iyengar ^{1,3} and Giulia Ferrari²
Centre for Economic Performance & the Department of Economics ¹ and DESTIN²
London School of Economics, London UK, and ³National Bureau of Economic Research, Cambridge MA, USA.

Abstract

The empowerment of women within households remains a major issue around the world including in Africa. We have conducted a study in Burundi coupling discussion sessions with microfinancing to determine if they enhance the role of women in decisions regarding household purchases and the reduction of domestic violence. We compare our findings to that from a published study in South Africa that combined discussion sessions on life skills and health on reduction in domestic violence and decisions on economic issues. Both studies used randomized controlled experiments. Both studies show a trend towards increases in household authority, with the Burundi study showing statistical significance. In South Africa there was a large, albeit short lived decrease in domestic violence. In Burundi there was small reduction but trend suggest a longer duration. The effects on overall empowerment are small. These studies suggest that a more sustained use of discussion sessions could be beneficial. Future research could focus on the longer term effects of the use of discussion sessions and investigate how the observed impacts can be sustained in magnitude and duration.

The authors' are grateful to Jeannie Annan, Oriana Bandiera, Shawn Cole, Erica Field, Michael Kremer, Emily Oster and participants at the NBER Africa Success Conferences, Harvard Development Seminars for helpful comments. The authors also thank Bersebeh Beyene and Gabrielle Cole as well as members of the IRC Burundi staff for assistance in data collection. We thank Dr. Charlotte Watts (London School of Hygiene and Tropical Medine) for providing us the raw data from the IMAGE study. The author's gratefully acknowledge financial support from the NBER Africa Success program from the Gates Foundation and the Centre for Economic Performance. Iyengar also acknowledges financial support from the Robert Wood Johnson Foundation. Any remaining errors are our own.

1 INTRODUCTION

Empowerment of women within households and reduction in domestic violence remains a major issue around the world including Africa. Despite this, there is a lack of broad evidence and little consensus either among scholars or among practitioners as to what programs or policies are effective. In particular, the debate remains as to whether economic conditions, such as wage rates or labor market opportunities, affect bargaining power and reduction in violence on the one hand or whether specific gender-based programs are required. This paper describes an impact evaluation of a financial skills and negotiation training program in conjunction with microfinancing in Burundi compared to data from a previously published study on gender-based training for women receiving microfinancing in South Africa.

The Burundi program coupled discussion groups for both women and men with participation and financing for women in local savings and loan association. The discussion groups focused on financial decision making within households with the aim increasing the role of women in household decision making and in reducing domestic violence towards women. The program was designed to provide women with access to economic resources through *village savings and loan associations* (VSLA). The International Refugee Committee (IRC) randomly selected half of the members in each of the 25 VSLAs groups to participate in a set of 6 discussion sessions where it shared with women and their spouses progressive attitudes about the role of gender in household decision making regarding finances. The evaluation utilized focus groups to investigate whether the discussion sessions were effective at increasing the role of women in decisions regarding household purchases and concomitantly in reducing violence against women.

In this study we compared the Burundi program to the well-known program in South Africa - Microfinance for Gender Equity (IMAGE). The South African study was designed to increase access to resources and reduce violence for poor women (Kim, et al 2009). The program included both microfinancing and a 10-session group course for the women. In South Africa, the study focused on general life skills and specific gender issues like fertility and sexually transmitted diseases. In South Africa the program was purposefully targeted at women and intended specifically to reduce violence in the household.

Both studies show that discussion sessions in conjunction with microcredit participation improves financial decision making authority for women, reduces exposure to violence, reduces acceptance of violence, and increases consumption of household goods relative to luxury goods such as alcohol. The evidence from both studies suggests that discussion groups may be a useful approach for empowering women when applied in combination with the improved economic access provided by microcredit participation. In the following sections we present the program and evaluation designs, the sources of data and the related timeline and outputs.

2. BACKGROUND

Programs to reduce gender-based violence have spanned a range of countries in Southern, Central, and Eastern Africa with varying degrees of success. In part this is because these programs have been largely divorced from theories on underlying causes of intimate partner violence. Theories on the relationship between resources and violence are abundant in several disciplines including psychology, sociology and economics. Despite this there is limited empirical evidence to distinguish between these models.

In psychology, there are a range of theories and explanations for violence. Broadly speaking, there have been two types of theories. The first characterize violence as due to either a lack of control during escalating arguments. Such violence programs focus on anger management programs and more detailed cognitive behavioural therapy as a means to reduce violence. (Dutton and Corvo, 2006). If increased resources reduce conflict within the household then regardless of who the resources are provided to, violence should reduce. On the other hand, if female resources increase conflict then the chance of escalation to violence increases. An alternative theory is that violence is a strategically chosen systematic means to exercise control. Strategic violence for the purposes of control might therefore increase as women have increased access to resources.

Work by sociologists and criminologist largely focuses on social and contextual causes of violence but parallels closely the psychology theories. In these fields, there are two prominent sets of theories: "exposure" and "backlash". The exposure theory focuses on the amount of time spent together. This is similar to the violence is due to lack of control described in the psychology literature. Programs that increase income-generating activities by women or generally increase separation will reduce violence by reducing the time partners spend together. Similarly, increased unemployment by men may increase violence by increasing the time partners spend together (Laura Dugan, Daniel Nagin and Richard Rosenfeld, 1999). The other theory is that of "male backlash" related to the strategic violence theory cited in psychology. Aizer (2010) gives a detailed description of this literature but the basic concept is that increased financial independence by women increases repression by men in other areas of interaction. As a result, increased access to resources for women will increase violence.

In contrast, work by economists typically focuses on modeling household interactions. While neoclassical models of unitary household decision making (such as Becker, 1965) are still used occasionally data from a wide range of settings have rejected several features of the unitary model. This has led to a now large literature that models household decisions as the result of bargaining among household members (e.g., Browning and Chiappori 1998). These models have helped frame findings from developing countries that show that increases in the female share of household income, interpreted as providing the woman more power within the

¹ There is a rich and detailed psychology literature on both the motivation and effects of intimate partner violence, a full review of which is beyond the scope of this paper. For a more detailed treatment, see Johnson and Ferraro, 2000.

household, induce an allocation of resources that better reflects her preferences (Duflo 2003; Rangel 2005). This allocation tends to feature greater investment in education, housing, and nutrition for children (Strauss and Thomas 1995; Duflo 2003). Many now see women's empowerment as key to improving the welfare of women and children. To date, however, there is little evidence that externally induced "empowerment" is effective. While experimental evidence does suggest that legal control of a new asset empowers women (Ashraf, Karlan, and Yin 2006), this empowerment effect is short-lived. Typically these models do not include violence though adaptations by Aizer (2010) and Pollack (2005) present results where the man's utility increasing in violence and the woman's decreasing in violence. In such models, increased resources increase women's bargaining power suggesting that violence should decrease. However, this is only true if the increased resources imply an increased outside opportunity.

Empirical evidence distinguishing the theories largely comes from economists who have employed structural methods or used panel data to overcome the problem posed by endogenous wages. Bowlus and Seitz (2006) use structural methods to estimate a negative impact of female employment on abuse. Tauchen, Witte and Long (1991) and Farmer and Tiefenthaler (1997) utilized panel data on victims of domestic violence to examine the impact of changes in a woman's income over time on violence. In all cases, there is limited ability to distinguish between resources affecting violence and reverse causality of violence affecting resources and unemployment. Recent work by Aizer (2009) uses demand shocks in femaledominant sectors to identify the effect of increased wages on violence. Aizer's findings suggest increase resources reduce violence and are thus inconsistent with the backlash/strategic control models that predict that as women's wages increase, violence against them increases. In addition, Aizer find that violence reduction occurs during non-working hours, inconsistent with the exposure/lack of control models as well. Aizer's work provides important insight into settings where outside options improve and women have substantial economic and social freedom. In many settings across the world and particularly in Sub-Saharan Africa, women have few outside options. Women often have few legal rights and there is extreme social pressure to stay in marriages that are often extremely abusive. There is even more limited evidence on the role of resources and negotiations in these settings. The only existing evidence on the impact of women's economic status on domestic violence comes from an experiment in South Africa and Burundi VSLA interventions described below.

3. EXPERIMENTAL EVIDENCE FROM SOUTH AFRICA AND BURUNDI

Among the most prominent of these experiment to reduce intimate partner violence was the program with Microfinance for Gender Equity (IMAGE) in South Africa, a cooperative study between the London School of Hygiene and Tropical Medicine (LSHTM), Wits University in Johannesburg, and the microfinance NGO Small Enterprise Foundation (SEF). When this study was first implemented, SEF had been working in the Limpopo Province of South Africa for nine years. Limpopo is one of the poorer provinces in South Africa, with 50% of its population earning 800 Rands or less a month in 2001¹. The IMAGE pilot was introduced in the peri-urban

area around the mining town of Burgersfort, Sekhukhuneland. The researchers from LSHTM and Wits Universities structured a 10-session curriculum on life skills, health and gender training to be administered to the women receiving microloans. The sessions were structured as discussion forums for adult learning facilitated by a group of social workers specially trained for the task. The ten sessions were offered to women fortnightly, at repayment meetings. The training entailed the discussion of gender roles and self-awareness, as well as communication on difficult issues, especially around HIV, and within the household.² The training was bundled into a package that also entailed participation into the pro-poor group-lending program that SEF runs in the province, based on the Grameen model of group lending schemes, where participants form groups of five individuals that are jointly liable for the repayment of their individual loans.

The framework followed by the IMAGE researchers is illustrated schematically in Figure 1. As shown in the diagram, there is a common risk environment that determines a number of structural – in public health terms – and cultural and socio-economic conditions that determine the vulnerability of the women. The aim of the IMAGE program was to break this vicious cycle by breaking the cycle of poverty the women are trapped into and alter the women's perceptions of gender norms, thereby increasing their empowerment not just by giving them access to increased income, but also by altering their attitudes to violence and their decision making skills.

[INSERT FIGURE 1 ABOUT HERE]

In 2001, the IMAGE study was designed as a pilot study of the introduction of a microfinance and training (mf plus) product in a new market. It was geared towards understanding the intervention's efficacy, in view of possibly expanding operations in the area. To our knowledge it was the first randomized controlled trial of an mf plus. It compared the full package of microfinance and life skills and gender training versus no program participation.³ This is in line with the multifaceted nature of the risk that the study hypothesized the individuals to be faced with, and does not allow us to disentangle the effects of each component but only to observe their joint effect.⁴

² 1Equivalent to 93USD a month at 2001 exchange rates (calculated at September 2001; source: http://www.oanda.com/currency/converter/)

³ 2 This would ideally also include an intervention with life skills training only, although the difference here is that these types of discussion forums typically do not enjoy the regularity in attendance that microfinance program based sessions typically do. This, as noted above, is possibly one of the reasons why life skill training programs are often coupled to microfinance program.

⁴ A subsequent cross-sectional study compared the two initial groups at follow up with a third group of women in similar villages that only had access to microfinance, and found that the latter group tended to fare better on most economic outcomes, while the full intervention group fares comparatively better on all of the other empowerment and violence-reduction outcomes (Kim et al., 2009). Further, the group exposed to full treatment seemed to do better on some longer term economic outcomes, a finding that we corroborate from the Burundi study we present here. Further investigations of these trends may be useful and here we also analyzed the data from Kim et al (2009)

The IMAGE evaluation assigned villages randomly to treatment (microloans plus discussion sessions) and control. The study villages were first assigned to three different groups on the basis of their size and accessibility – large and accessible, two pairs of medium and accessible, and small ad inaccessible – to reflect the typology of villages in the area, because it was hypothesized that villages that were larger and closer to main roads would have a more dynamic market than smaller villages, or villages that were not as close to main roads. Village characteristics were measured during field reconnaissance visits, due to lack of census data on these villages at the time the pilot started.

Randomization happened at the level of the cluster defined by the village pair, and individual villages were randomized either to treatment or to control by means of a lottery. Each of the three clusters contained two villages, and the lottery assigned these randomly to treatment immediately, or to deferred treatment. The women joined in groups of five in each village, generating between a minimum of 9 to a maximum of 30 groups per village.

Within both intervention and control villages, the pool of individuals eligible to join the program was identified by means of a participatory rural appraisal technique, called participatory wealth ranking (PWR), devised by the collaborating NGO, and whose consistency with statistical methods has been tested and discussed elsewhere (Hargreaves et al., 2007). The program was designed to measure the effectiveness of the intervention, and it compared treated individuals in the villages assigned to treatment versus non-treated eligible individuals in control villages; this implies that we would find some statistically significant differences at baseline for sociodemographic characteristics that could bias the estimates, and that we therefore controlled for. Finally, because the level of treatment is the village, we clustered the errors at the village level. Program evaluation happened at two points in time: the baseline survey was collected in 2001-2002, and the follow up survey in 2003-2004, so that each individual would be interviewed 2 years after their baseline interview. Interviewers received one month of training prior to going to the field.

In contrast to previous efforts to enhance women's empowerment, the program in Burundi did not to focus on women's empowerment explicitly, fearing backlash in the home and community, and increase women's vulnerability to violence in the short-term. Instead, the program approached the issues of empowerment and gender-based violence subtly by encouraging discussion among partners to analyze how men and women relate to one another within the privacy of their homes in negotiating access to and control over household resources. While the courses did not explicitly deal with gender issues, the hypothesis driving the program was that encouraging husbands and wives to discuss household decisions and respect women's opinions may improve women's decision making power in the home. The courses were conceived to help facilitate a household atmosphere where women (and their opinions) would be more valued and violence against them becomes a less acceptable way of solving issues and conflicts. This change in attitudes and respect could reduce vulnerability to violence within the household.

The Burundi program, run by the IRC, established the pilot VSLA program in the Makamba province of Burundi. The pilot project involved 25 groups across the Makamba Province in Burundi: 7 in Nyanza-Lac, 6 in Kibago, 6 in Kayagoro, and 6 in Mabanda. In addition to implementing the VSLA methodology according to the guidelines and principles developed by CARE International, researchers from London School of Economics (with input from IRC) developed a 6-course discussion group series that addressed household decision-making along gender lines, the respective roles of women and men, and the use of violence against women in the home more broadly. Half of the participants in the VSLAs were invited to attend these discussions with their spouses. IRC staff members from the gender-based violence program were trained to facilitate these discussion groups. The basic logic model is presented below. This impact evaluation is among the few detailed studies IRC has ongoing in post-conflict countries. IRC has partnered with academic evaluators in Liberia, Congo, and Cote d'Ivoire, to assess the net difference its work makes for people and investigate what works best to accomplish IRC objectives.⁵

The Burundi evaluation is relatively unique because it used randomization more narrowly than other evaluation designs that are based on a complete random assignment of units (communities, villages, individuals) into treatment and control. Such broad randomization, although very valuable for testing overall effectiveness does not provide insights into what parts of a program work and how existing programs may be specifically enhanced. In Burundi, the VSLAs were already formed at the time the evaluation began, thereby limiting the random assignment to units into which individuals had already self-selected. Thus, although this evaluation cannot assess the effectiveness of the VSLA program overall – which would require a control group that does not receive VSLA – it can assess the degree to which an important additional variation of the program design is more or less effective at influencing women's empowerment, defined here as their ability to not only access economic resources but also participate in controlling them.

The cluster unit of randomization was the VSLA but randomization occurred at the individual level, with half of each VSLA's members selected randomly into the treatment – i.e. the discussion groups – through a lottery, held in each VSLA.⁶ Slips were drawn from a hat, and those with "winning" slips were the ones who entered the discussion groups with spouses.

⁵ This project was approved by Harvard University Human Subjects (Application Number: F15660-101)

⁶ The VSLA groups initially formed through members of the community designated as community based facilitators (CBF). The IRC identified CBFs during community mobilization on the VSLA approach. The IRC was able to reach four communes and eight zones. After having explained the VSLA approach and the role of CBFs, community members elected two or three people. In each commune, the IRC invited 4 CBFs (for a total of 16 CBFs) to a meeting where a transparent selection process was conducted to identify the 8 CBFs. The IRC chose two individuals that fulfilled all or the majority of the criteria in each commune. At the end of the process, the IRC had retained 8 CBFs, four women and four men as facilitators. Each commune had one female and one male facilitator. The CBFs were responsible for training groups in the VSLA methodology. Appendix Table 1 lists the CBF identifiers, sex, and the gender composition of each group.

Those selected were invited to attend a 6 session course on household decision-making with their spouses.⁷

The program was evaluated at different points in time, and both quantitative and qualitative data were analyzed statistically, in order to fully capture the complexity of the programmatic impact. After the initial formation of groups through the community-based facilitators the IRC conducted a baseline survey of all participants to determine attitudes and assess comparability of treatment (discussion group attendees) and control groups. During the course of the discussion groups, IRC designed monitoring tools were used to test the comprehension and retention of discussion group material. These tools can also used to improve the quality of how the discussion groups are designed and facilitated along the way and during the 2nd phase of implementation. After the conclusion of the discussion groups, the IRC conducted a second survey to determine direct immediate-effect of discussion groups on attitudes. At this stage, the IRC also conducted four focus groups, with both treated and non-treated men and women, to contextualize and enrich the quantitative findings from the post-discussion focus group survey. After the VSLA groups had completed their one-year cycle, and savings plus interest had been distributed to all participants, the IRC conducted a final survey of the short-run effects of VSLA participation and attendance in facilitated discussion groups on reported outcomes. In theory, participation by both men and women can also open up opportunities for dialogue over economic decisions from more equalized positions of power, which is often a critical barrier to economic self-reliance among women. The discussion sessions were conceived to improve attitudes towards women's empowerment, thereby decreasing their vulnerability to violence in the home. We formulated and tested four hypotheses to investigate whether and how women's empowerment was increased and their vulnerability reduced as a consequence of the intervention.

3.1 Sampling and Design

3.1.1 Burundi

The sample of treatment and control participants was drawn from the VSLA groups initially formed through members of the community designated as community based facilitators (CBF). In order to determine the sample size necessary to detect a significant change in the outcome measures, we conducted a power analysis of a one tailed test of Treatment = Control against the two-sided alternative Treatment ≠ Control. To conduct a power analysis to determine feasibility, we used previous related work by Kim, et al (2007). Kim et al provided microfinance and sexual health and empowerment counseling to women in South Africa, and found that average effect sizes among treatment group women revealed a reduction of almost half relative to their control group counterparts. With such a large effect, the pilot study sample of 500 would be sufficient to detect statistically significant change.

_

⁷ All participants were informed that due to space constraints, only half of the members would be able to attend. In each discussion group, individuals drew numbers from a bag or hat. Those who drew a "winning" number were invited to attend the groups. Others were informed that they would not participate this time but would hopefully be able to participate in the next round. The lottery was conducted this way due to concerns that choosing half of the discussion groups would result in insufficient statistical power to detect an effect.

To determine if such a distribution was applicable to the Burundi population we compared the results from the baseline survey to the South African sample. The baseline survey used the Hurt, Insult, Threat, Scream (HITS) screening tool.⁸ This tool was designed as a "paper-and-pencil" instrument for identifying both physical and verbal abuse. It includes four items: physical abuse (such as hitting or punching), insults, threats and screaming. The four items are scored on a Likert 5-point scale.⁹

Baseline results indicate that the distribution of violence among respondents in Burundi is similar to that of respondents in the South African sample analyzed by Kim et al. Applying the same distribution (mean and standard deviation) of the population in Burundi would imply that the minimum effect size the current pilot could significantly detect is a 27 percent change in outcome values. This is significantly smaller than the economic well-being and attitude effects detected in Kim et al (2009).¹⁰

To increase power for analysis, the sample was randomly drawn from each of the 25 groups so that the probability of being chosen for any respondent was 50 percent conditional on being in their VSLA group. Because of a small number of absences, the overall probability of any given VSLA member being chosen to participate in the discussion groups was 48 percent. Absences were random and so this slight divergence does not significantly affect the comparability of the control and treatment groups.

3.1.2 South Africa

For the study of the IMAGE program, no prior estimates of impact for similar studies existed for all outcomes (Hargreaves et al., 03PRT/24), hence the protocol for the study published expected outcomes and interval estimates for such outcomes, discussing the sensitivity of results to changes in key statistical parameters. In particular, because the power for the estimation of impact in randomized trials at the village level is influenced by the number of villages included in the study, the number of individuals in each village, and the intra-class correlation coefficient within each village, the IMAGE protocol presented expected estimates and relative precision

_

⁸ Sherin, Kevin, et al. "HITS: A Short Domestic Violence Screening Tool for Use in Family Practice Settings" Fam Med 1998;30(7):508-12.)HITS is used globally now in China, Saudi Arabia, the Middle East, Africa, Europe, and South and North America. It has been validated for women in Spanish, and partner violence with males. In the US, the HITS tool is used or has been recommended by Kaiser Permanente Group of Northern California, The New Jersey Hospital Association, the Alaska Department of Health and Human Services, Parkland Hospital in Dallas, the Department of OB GYN at USF in Tampa, the CDC, and others. It has been translated into multiple languages including Mandarin Chinese and Arabic.

⁹ It has been validated against the CTS in a study of 160 female patients in an urban/suburban family practice setting and 99 self-identified abused women. The HITS scores were strongly correlated with the CTS, with sensitivity and specificity of 96% and 91%, respectively. Positive predictive and negative predictive values in the family practice setting were 87% and 97%, respectively.

¹⁰ We show that the randomization into the different treatment groups was successful, and that participants do not differ significantly along any identifiable socio-economic dimension. This is an important step in the evaluation design, because it tells us whether the groups generated via the randomization process are indeed good counterfactuals for one another. As the analyses below illustrate, the groups do not differ in any statistically significant way on average and thus do constitute good counterfactuals for one another. In turn, this allows us to attribute any statistically significant difference in the outcomes to the intervention.

taking these elements into account.¹¹ However because virtually no data was available on either the intra-class correlation coefficient, nor on various outcomes variables, the protocol reported a range of such estimates, for different values of both baseline prevalence rates and intra-class correlation coefficients for the key outcomes it focused on. ¹²

3.2 Distinguishing Between Theories

The evaluation design allows distinguishing the effect of increased resources in addition to discussion sessions. Broadly the studies test whether increased access to resources results in increased control of resources and the extent to which improved information on the benefits of cooperative household decision making relative to sole-male, sometime violence decision making reduced violence. In both studies, the underlying hypothesis is that the program acts by both improving the woman's economic status and her ability to negotiate her role within the household. In turn, this should imply that the resources she brings into the household remain under her control to a greater extent because she has learned to better negotiate her role; and her demands for increased autonomy are less likely to be perceived as threatening by the man, because the woman is bringing in resources of her own, and therefore may be seen as more of an equal by her partner.

Compared to a situation where the women are do receive microfinancing and participate in discussion sessions, the joint administration of these two services should support the woman in improving her status in the household in a non-threatening, and rather constructive manner, so that she may play a more autonomous and constructive role in household decision making, and thereby reduce her exposure to violence.

If increased resources reduce conflict in the household then microfinance programs alone may be sufficient to reduce violence. However, if who receives resources matter, this may be due to either the economic bargaining model by economist or the backlash/strategic violence theory by sociologists and psychologists. If increased resources to women reduce violence, this is supportive of the bargaining model. However, changes in resource levels should only salient if women have access and decision making power over the use of these resources. Thus the question also arises about whether if changes in resource control are required, this may better accomplished in single sex or mixed sex interventions.

The two investigations in South Africa and Burundi explore different facets of women's empowerment and reduction in domestic violence in sub-Saharan Africa in ways that reflect the intrinsic differences in study design, as well as the different socio-economic contexts. The IMAGE study mostly focused on the dimension empowerment related to autonomy – i.e. the ability of the individual to think and for themselves, independently of what others around them

-

¹¹ Except for HIV data.

¹² We report the baseline values for a number of relevant socio economic dimensions and demographic characteristics, which show the extent to which the randomization was successful. Women in the two groups are not statistically different on a number of accounts that will be shown below, and belong to the same socioeconomic milieu according to the participatory wealth ranking exercise carried out by the microfinance NGO to identify the group of poorest individuals in the village (Hargreaves et al., 2007; Simanowitz and Nkuna, 1998).

say. Thus, it encouraged the women to think for themselves, and see themselves as more selfinterested individuals compared with the role of women who were not in the program. The Burundi VSLA intervention, in contrast, focused more on the aspect of empowerment that has to do with positive relations with others – i.e. meaningful connections with significant others that are mutually enriching and constructive. These intrinsic difference explains the exclusive focus on women we find in IMAGE, and the inclusion of clients both genders in the Burundi VSLA, respectively. Further, both programs were designed to respond to the local environment they were introduced in, to enhance their respective salience in relation to the local context and, by so doing enhancing their chance of successfully achieving their stated targets. Thus, IMAGE was geared toward South African women in peri-urban areas, who have a tradition of joining women's groups, both for economic purposes - as the presence of numerous women's stokvels-locally initiated rotating savings associations indicated, and for political and social purposes (Bozzoli, 1990). The program in Burundi, owed its structure instead to the fact that IRC preferred to entertain a dialogue with both genders, in an effort to offset previous failed attempts that had exclusively focused on women, and in order to reduce the likelihood of rejection on the part of the population of an intervention that only focused on women, given the very conservative nature of the local culture in Burundi.

Summary of Comparative Measures

Question	Burundi VSLA	South Africa IMAGE
Household Roster (relation, age)	Y	Y
Education	Y	Y
Displacement	Y	N /A
Assets	Land Ownership	LO + index of hh durables + heads of cattle & other domestic animals
Consumption	Y (past 2 weeks)	N
Who decides on a variety of issues	Υ	Y
How disputes get resolved	Y	N
Attitudes towards women's roles and rights	Y	Roles Only
Controlling Behavior	N	Y
Violence Levels	HITS Tool (past 2 weeks)	WHO Tool (past 12m)

Response to Violence	N	Υ
Knowledge of & Communication on HIV	N/A	Y
Networks & Community Participation	N	Υ

4. METHODS

4.1 Quantitative Data

4.1.1 Burundi

The evaluation relies on 4 sources of data: 1) a baseline survey conducted in January, 2008; 2) a post-discussion group survey conducted in July, 2008; 3) qualitative monitoring to complement the discussion group findings in January 2009; and 4) a final survey conducted in April 2009. These, together with the methods used for data analysis, are briefly described.

The Survey Instrument

The three waves of survey collected data on household consumption, decision making and conflict resolution, gender roles, attitudes toward violence, exposure to violence, women's rights. The first wave of the survey also included a household roster; while the second also included sections on asset ownership and income, VSLA loans and savings, and wealth and wellbeing. The measure of exposure to violence used in this survey is the Hurt Insult Threaten Scream (HITS) instrument (Sherin et al., 1998). The HITS was chosen due to its proven applicability in a variety of settings, and because it allows for a rapid appraisal of past experiences of violence. Its measurement regards the two weeks prior to the interview. The surveys were conducted by 12 interviewers, 4 of which were males. Each interview lasted approximately 30 minutes

Analysis

The data was collected in Excel spreadsheets and imported into Stata, a statistical package widely used for econometric analysis. We performed regression analysis on the data, using a 'difference in differences' approach. This method allowed us to compare the magnitude and statistical significance of the relative change in the outcomes of interest experienced by the relevant groups as a result of the treatment, compared to the initial situation. The rigorous randomization design allowed us to attribute the observed changes to the intervention.

4.1.2 South Africa

The Survey Instrument

The two waves of the IMAGE panel contained data on socio-demographics, group membership, community participation, household dynamics, economic well-being and shortages, HIV/AIDS

awareness and communication, societal norms on gender roles, decision making in the household, intimate partner violence including controlling behavior, responses on experiences of abuse, and questions on loan performance for microfinance clients. Importantly, the tool that measures exposure to violence in the IMAGE study – based on the WHO indicators of domestic violence as found in the WHO multi-country study (WHO, 2005) – measured incidence over a period of 12 months prior to the interview. This implies that comparisons between the HITS results from the Burundi intervention and the tool used for IMAGE are not directly comparable. The measures of exposure to violence used in the two evaluations differ in terms of the time span they cover.

The women were also administered a household questionnaire that included a household roster, questions on the type of the two most significant sources of income, characteristics of the dwelling, household assets, credits and savings, perception of own wealth, and food security. Questionnaires were in total about 25 pages long, and took 40 minutes to one hour to administer. Interviewers were all females, and during the month long training prior to the first wave of survey data collection they learned interviewing techniques for sensitive issues, and studied the questionnaire in depth.

Analysis

The data was entered in Access databases, and transferred into Stata. We used the 'difference-in-differences' approach in an OLS model to measure impact. We clustered the errors at the village level, as this was the level at which treatment was administered, and control for village pair effect, as these are identify geographical characteristics of relevance, as well as for a number of socio-demographic variables to correct for baseline imbalances.

4.2 Qualitative Data

There were important differences in the way the qualitative data were collected in South Africa vs. Burundi.

The qualitative data from South Africa used in this study focused on the understanding of the women's conception of subjective well-being (SWB) and was used to formulate initial hypotheses as to what aspects of SWB the objective measures of empowerment may relate to exposure to violence. For the Burundi project the qualitative data were the transcripts of the discussion sessions. The data from Burundi was collected in a manner that could be analyzed statistically by the text analysis program *Alcesté*.

4.2.1 Burundi

The Focus Group Data Collection

Perceptions and customs around decision making within households including on daily and major household purchases, family planning issues and women's ability to negotiate sex, domestic violence and the recent conflict between different ethnic groups were investigated in focus group discussions. We used verbal descriptions to obtain answers to questions.

We then analyzed the transcripts from focus group sessions to enrich and contextualize the interpretation of the quantitative data. In line with the underlying evaluation design, focus group participants were divided into focus group according to their treatment status, and further separated by gender, so that a total of four focus groups were run: one with treated women and one with non-treated women; one with treated men and one with non-treated men. One moderator supported by an interpreter conducted each focus group. A female moderator and interpreter conducted the focus groups with the women, and a male moderator and interpreter those with men, because it was thought this would favor a greater degree of understanding and trust during the sessions. At times, especially for the most delicate parts of the discussion, moderators and interpreters explicitly appealed to this form of trust and understanding, to reassure participants that their thoughts would be comprehended, valued, and respected.¹³

The focus groups all had the same structure, and therefore produce information that may be compared across the different groups. The sessions open with the moderator and interpreter briefly explaining the purpose of the focus group, introducing themselves, and requesting an informed oral consent of participants. The focus groups interactions were mainly devoted to obtaining answers for eight key questions, some of which were further articulated as subquestions or themes: the market day, joint decision making, women and their ability to manage money, the ethnic conflict and marital relationships, family planning, and conflict and violence within the household.

Analysis

The verbal material from the focus groups was analyzed with the aid of *Alcesté*, a software suite for the analysis of the content of textual data. The software applies a statistical technique called *correspondence analysis* to identify themes (technically called classes) in the text; this is done by computing the relative frequency and co-occurrence of different parts of speech in the text. By identifying those elements in the text's vocabulary that tend to occur together, the software defines the key themes woven in the text itself. This technique is useful in the analysis of text that reports responses to open questions, as it allows us to characterize the worldviews of respondents associated with the prompts they were given. This feature makes *Alcesté* particularly apt for the analysis of the material from the focus groups conducted in Burundi, where the moderators only gave hints to introduce the themes they wanted to discuss, and let participants express their own personal views in their own manner on these themes. The software identified seven separate themes that we discuss below in conjunction with the results from the quantitative econometric analysis of the survey data to more fully capture the impact of the intervention.

4.3 Comparison of Results

-

¹³ In the following excerpt the female facilitator introduces the part of the discussion on violence to the women in the discussion group Let us now talk about violence. I would like to remind you that you are free to talk according to your understanding, and whatever you say will be confidential, you know we are almost the same age, so, feel free to express yourselves. Tell me, when a man is angry, what kind of reactions can he have?"

The results are presented separately for our own data from Burundi and our analysis of the Kim et al data from South Africa. We provide the results in the immediate context of the hypotheses outlined above. The results are described around the three broad themes of financial decision making, attitudes to violence, and violence outcomes, integrating both quantitative and qualitative findings for Burundi. This integration allows us to provide a rigorous discussion of the hypotheses in light of results while contextualizing them clearly into the areas of relevance for policy making. Only quantitative analysis is provided for South Africa, as Kim et al are currently conducting qualitative analyses of their data.

The tools used in the two interventions to measure experience of domestic violence differ somewhat, the Burundi intervention relying on the HITS measure (Sherin et al., 1998), and the IMAGE intervention relying on the WHO methodology found in the WHO multi-country study on violence against women (Garcia-Moreno et al., 2005). However slightly different, both these measures capture a measure of physical assault - push, and hit with a fist or object in the case of IMAGE; and physically hurt you, in the case of the VSLA intervention in Burundi – as well as a measure of insult, though the IMAGE instrument only gages whether insults are administered in public, and is therefore likely to capture less instances. The two measures differ in that the HITS measure also captures instances of threat and cases when the woman has been screamed at, and hence in general focuses on aggressive behavior of the man toward the woman broadly understood. The IMAGE tool looks explicitly as sexual violence, investigating whether the woman has been forced to have sex and/or has had sex for fear of the consequences, had she refused to, and also at controlling behavior more generally. In both cases, the choice of questions is related to the context where the interventions were introduced, which in turn, as we have seen, determined the nature of the interventions themselves. In the case of IMAGE, the choice of asking explicit questions about sexual violence may be connected both to the widespread incidence of sexual violence itself, and by the fact that in South Africa this is an issue that is openly discussed in the media, and by policy makers. In contrast the choice of the HITS tool - whose efficacy in detecting instances of domestic abuse is documented (Sherin et al., 1998) - has rather to do with the overarching spirit of the intervention, and the choice not to focus explicitly on domestic violence in order not to alienate men and the general population in the communities where it was introduced.

5. RESULTS

We report on results from our analyses of the effects of programs that couple microfinancing with discussion sessions in Burundi and South Africa in the areas of decision making, attitudes to traditional norms and violence against women, and reported exposure to violence, both in the form of controlling behavior on the part of men and of more direct forms of violence. The results are shown so as to assess the degree to which the programs have met the targets they had originally defined. For each program, we first provide an overview of results to convey the overall impact of the program; we then evaluate the success of the randomization, in order to justify the econometric models, and then describe the results in relation to the hypotheses we formulated for the two programs. We focus on the specific indicators related to these

hypotheses for each program and develop a comparative perspective. We discuss the common and discordant features of the results from the two programs.

5.1. Burundi

The VSLA microfinancing program coupled with the discussion sessions in Burundi was targeted at reducing male control over all household decision-making. Included in this, was the goal of changed attitudes towards household violence. If successful in execution, both men and women who participated in the discussion sessions will have developed a more nuanced understanding of domestic violence without an explicit discussion or consideration of violence. In particular, women who participated in the discussion sessions would be able to describe the elements that constitute the 'cultural risk environment' for domestic violence. 'Cultural risk environment' the set of criteria that identify an acceptable behavior for the woman in the household and that at the same time underscore her lesser stand in the negotiation of roles.

In testing the impact of the Burundi program, we find that participation in the discussion groups is associated with increased decision making for women. In particular, 26% more women in the discussion groups report an increase in spending on their own earnings. There is no substantial change in decisions on how men's income is spent. In addition, women report increased decision making authority over major household purchases also increases by nearly 14%. This change in decision making directly impacts household consumption with women reporting and more than 11% increase in household consumption. Attitudes towards violence changed by 9%., with men reporting more often that violence was unacceptable, in particular, when the wife is perceived as neglecting the children and when the wife refuses sex. However, these changes in attitude are not reflected in substantial changes to violence exposure. The program appears to reduce violence by less than 1 percent.

5.1.1 Verifying Randomization

Before considering the initial reported attitudes of VSLA participants on gender issues, we asked respondents detailed information about their household, including information about displacement, education, and wealth. This information is important from a methodological standpoint because it provides important information to test that discussion session participating and control communities are similar across a range of background variables that might shape the outcomes of interest or impact the efficacy of the program. In addition, the data offers a detailed picture of the VSLA participants many of whom are recent returnees to post ethnic-conflict Burundi.

The individuals who selected into the VSLA program were not necessarily representative of all Burundians About two-thirds of participants and thus roughly as many respondents are female (69 percent). The average age of participants is 37.9, with the youngest participants at age 15 and the oldest at age 80. On average, respondents had 4 children living at home. The maximum number of children living at home is 12. Just short of two-thirds (61 percent) had young children (under 5) in the household. Only 2.2 percent of respondents reported never being displaced due to the ethnic conflict. More than half of respondents were displaced from their homes but remained within Burundi while 41 percent of respondents reported having to leave their homes

and Burundi due to the ethnic conflict. A majority of participants own some land (72 percent). Among land owners, the average number of hectares owned by the household is 4.5 hectares. Approximately 61 percent of respondents had attended some primary school. Only 16 percent of respondents had attended secondary school.

An important component in ascertaining the validity of an experiment is comparing the outcome variables of interest in the control and treatment groups to ensure that there are no systematic baseline differences. If randomization is successful then on average there should be no statistically detectable difference between the control and treatment groups for baseline variables. Confirming this, we found that almost no outcome variable recorded a statistically significant baseline difference between average values recorded in the participants' and non participants' groups respectively. ¹⁴

[INSERT TABLE 1 ABOUT HERE]

The only statistical difference in characteristics prior to the discussion sessions was whether the husband that decides how the money his wife earns is to be spent. The discussion session participants reported an approximately 10% rate (that is for discussion session participants, more husbands decided how the money the wife earned is to be spent). This difference in one pre-treatment outcome is not of concern given the large number of outcome variables tested. Statistically, there is a 5% chance that an outcome would appear significantly different, consistent with our baseline results.

To ensure the groups appear similar on observable characteristics we also compared sociodemographic variables. The two groups are also similar along socio-demographic lines, with no variable recording a statistically significant difference between the two groups.

[INSERT TABLE 2 ABOUT HERE]

In both groups, approximately 60% of respondents are females. The two groups also do not differ significantly in terms of amount of land owned: both spouse and respondent own on average 2 half hectares of land, and the majority of spouses do not own land jointly.

5.1.2 Decision Making Authority

The first objective of the Burundi program was to improve women's participation in decision making. Women's participation in decision making in the household is generally considered as an important step in their emancipation. If she learns to take part in the management of household matters, and if her husband learns that it is useful to listen to her, this is interpreted to indicate a greater appreciation of the woman's input in the household and, in turn, to lead to a reduced likelihood that she is subject to violence. The intervention aimed to improve decision making dynamics in this direction, encouraging both men and women to take increasingly more

_

 $^{^{14}}$ The comparison of pre-treatment variables are shown in appendix table 1

decisions jointly. We identified several areas which may be critical to women's empowerment: income/asset-related decision making authority, fertility decision making authority, safety, and political rights.¹⁰

Based on this objective, hypothesis B-H1 was that female members of discussion sessions are more likely to be involved in increasing areas of household decision making. Men who participate in the discussion sessions will be more likely than those that do not to believe that women are capable of making decisions in a broader set of areas. Related to this, hypothesis B-H2 was that members of discussion sessions would become more likely to apply negotiation skills during conflict to reduce the risk of arguments escalating to violence

Our results show a statistically significant impact on three of the eight decision making (DM): the husband's role in deciding how the wife's money is spent; husbands deciding unilaterally on large purchases for the household; and husbands deciding unilaterally on how many children to have. In addition, all three indicators show a similar trend, with women reporting having become more able to co-operate. In all three cases, the percentage increase in co-operative behavior among women with respect to the baseline group is 100- fold the increase reported by men in absolute value.

[INSERT TABLE 3 ABOUT HERE] [INSERT TABLE 4 ABOUT HERE]

Tables 3 and 4 report full results for the battery of decision making indicators at baseline and follow-up, Table 4 also reports the percent change in each indicator, relative to the baseline levels. The results suggest that joint decision making on large purchases improves markedly in the group of treated individuals—with an increase in about 15 percent for women relative to baseline decision making authority. This same trend is observed for decisions on when to visit one's own or one's spouse's family; further, the management of disagreements in these two areas also shows similar patterns, although these results are not statically significant. The results in Table 4 also suggest that negotiation skills targeted as nonviolent resolution of disagreements improve for women in the intervention group. Women are 4 percent more likely to discuss with their husbands when they disagree with both large and daily purchases. A similar trend in negotiation abilities is observed for resolving disagreements in relation to visits to either their own or their spouse's family.

Men in the treatment group report a very small reduction in their ability to negotiate. Although this effect is small in magnitude (less than 1 %) it appears consistent across various indicators and may be due to heightened awareness of what negotiation entails. The results are most pronounced on decision making on sex, and alcohol and cigarette purchases which are also the outcomes which had the lowest levels of co-operation as well as the areas with the largest influence of men in decision making.

Figure 2 shows the change in whether the respondent's partner decides how to spend respondent's money: female VSLA members who were members of discussion groups reported a 26% increase in level of empowerment when compared to female VSLA members in the control group at baseline.

[INSERT FIGURE 2 ABOUT HERE]

Men who participated in the discussion sessions, however, reported a greater degree of control of household money when compared to female participants at baseline, i.e. a lower tendency to cooperate. Though significant at the 95% level, this decrease in cooperation is 100 times smaller than the increase reported by the women (-0.27% on females in the control group at baseline; and -0.26% when compared to males in the control group at baseline)

Females who participated in the discussion groups co-operate on major purchases on average 14.26% more than the women at baseline (p<0.05), reporting an average of 2.347.Men showed a decrease, instead, of 0.14 percentage points in their ability to share decision making on the initial 2.054 average recorded by women in the control group at baseline.

[INSERT FIGURE 3 ABOUT HERE]

Females who had participated in the discussion sessions recorded an increase of 0.36 points over females clients in control groups at baseline regarding the decision of how many children to have, recording a 14.12% increase from 2.542 (p<0.05). Men reported a decrease of 0.14 percentage points on the initial value reported by women in the control group.

[INSERT FIGURE 4 ABOUT HERE]

When considering the full range of the decision making indicators, even those that did not change significantly showed trends similar to the ones illustrated above. In general, the women report an increase in joint decision, while men report a very small (often 100-fold smaller) increase in their own role in household decision making.

This is consistent with the evidence from the qualitative analysis. Two themes emerged in the focus groups related to the economic sphere of access to and management of resources. One theme specifically describes the role of the woman in the management of the household. Typically the activities included were cleaning, making the bed, fetching water and wood, and preparing meals. The role of women in this area was most often associated with her responsibility or duty. The related theme for men contains a very rich description of all activities revolving around the market, and is associated explicitly with men in their role as fathers. This is specifically in relation to the key role they seem to play in providing for their children's school purchases. The sentences characteristic of this theme seem to report the husband is in a dominant position, i.e. as the one who has ultimately privilege to make decisions that revolve around the acquisition of resources in the market, possibly because of his more direct access to money. The focus on woman's duties in the household and her role in its management is associated to the discussion on the division of labor, and was largely concentrated among participants in the discussion sessions. In contrast, the discussion on men's privileged access to the market was prevalent with both men and women who were not participants. This is consistent with some initial effect of the treatment in fostering a more diverse set of perceptions and ideas around the role of men and the household's access to the market among treated individuals. This interpretation is supported by the quantitative results, where a greater degree

of joint decision making is reported by both males and females, as opposed to the control groups.

5.1.3 Attitudes towards Gender Norms and Violence

A second objective of the Burundi program was to affect attitudes towards domestic violence by challenging traditional views of women. The nature of the challenge was in the economic and decision making sphere but theory suggests that increased decision making authority may enhance perceptions of capability and reduce tolerance and acceptance of violence. The program aimed to improve attitudes in this direction, by encouraging both men and women to consider why conflicts arise and why such resolutions are achieved via violence rather than negotiation. We identified several areas in which violence might be more or less tolerated: mobility, fertility, household behavior and general social/political rights. Based on this objective, hypothesis B-H3 stated that members of the discussion groups would be more likely to think that abuse is never justified.

[INSERT TABLE 5 ABOUT HERE]

In general, the program has a positive and statistically significant impact in the reduction of the tolerance of violence in 2 out of the 6 areas measured: neglecting children and refusing to have sex. The impact is stronger than the time trend observed in the control group in the case of kids' neglect, and approximately the same when it comes to the refusal to have sex, though the estimate for the control group is more precise than that for discussion session participants. Moreover, the acceptance of wife beating in cases of kids neglect records an increase in rejection of abuse among discussion session participating women equal to 0.137 when compared to baseline females (23% increase), versus a negligible decrease in the rejection of violence on the part of discussion session participating men (-0.23%), also significant at the 90% level.

[INSERT FIGURE 5 ABOUT HERE]

Participants in discussion sessions are less likely to accept violence for indiscriminate reasons and, in particular, if women go out without saying, argue with their husband, burn food, or say something annoying. Female participants in the discussion sessions are less likely to accept violence against women if they say something annoying or for indiscriminate reasons. Unlike for the cases of neglect of kids and refusal to have sex, the change in these other dimensions is however not statistically significant with respect to levels of acceptance recorded by females at baseline for discussion sessions participants.

The control group recorded statistically significant reductions in the tolerance of violence if the wife goes out without letting her husband know, argues with him, neglects the kids, refuses sex or burns food. In all these cases, trends are identical in both groups and for both genders across groups, with a change of approximately the same order of magnitude for women in the intervention and control groups in relation to arguments.

[INSERT FIGURE 6 ABOUT HERE]

Moreover, the control group recorded a statistically significant opposite shift in views between males and females: female clients see it as less acceptable that wives be beaten, while men see it as more acceptable. The discussion session participants recorded a similar trend; in both cases, the absolute difference in change is very large (about 100-fold).

5.1.4 Exposure to Violence

The ultimate objective of the program was to reduce women's exposure to violence. Rather than approach the norms that affect violence directly, the program in Burundi was based on the theory that improving women's authority over household decisions could challenge the norms that enable violence, thus reducing violence. Based on this theory, B-H4 was that the program reduces the prevalence of domestic violence.

[INSERT TABLE 6 ABOUT HERE]

Table 6 presents the impact of the program on reported violence. It appears that females that did not participate in the discussion sessions reported a reduction in the levels of violence in all areas except for the experience of threats. Males who did not participate in the discussion sessions reported an increase in the level of violence imposed on their partners with respect to the levels control women reported at baseline, and virtually unchanged from their own report at baseline (conditional average was 1.20 at baseline and is 1.19 at follow up).

Females in the control group reported a statistically significant reduction in the experience of violence at the end of the savings cycle, i.e. when they receive their total savings back, suggesting that the actual access to the savings makes a difference. However, males in this group reported increasing levels of violence in time, and especially once they receive their savings, suggesting that increased access to material resources may induce men to inflict more violence.

Across individuals in the discussion sessions, there is an overall reduction in violence for women. Similarly, men kept reporting higher levels of violence, just as their non-participating counterparts however, the increase is much lower among those in the discussion session than the levels reported by men in the control group. Thus while there may have been a secular trend of violence increasing (perhaps due to other environmental factors), the effect of this increase is subdued among discussion session participants.

Female participants exhibit a similar reduction in the exposure to violence both immediately after the discussion sessions and after receiving their savings. Treated men, like their untreated counterparts, still report stepping up the violence; in this case, however, the increase is much lower and no longer statistically significant. This seems to suggest that while increased access to resources does encourage violence among men, partaking in activities designed to increase their awareness of the importance of negotiation encourages them to resort to violence less frequently than they would otherwise do.

It is critical to note that while Table 6 shows an overall reduced exposure to violence for women in both the intervention and control group, the self-reports may be affected directly by the program. Evidence from Jewkes (1999) shows evidence that women tend to report lower reductions in experienced violence after increased awareness about domestic violence because they are more likely to categorize events as violence relative to their less-aware counterparts. This has been consistently documented over a range of other studies. Men in the control group report increases in violence across the board, significant in all cases except for threatening behavior. Men in the intervention group instead report a more mixed picture, though the changes they report are never statistically significant. In the focus groups men show a finer understanding of the issues around domestic violence; hence, these mixed results may be interpreted as further corroborating the hypothesis that they have developed a clearer understanding of domestic violence. The reported increase may indicate an ability to distinguish improvements in one area from a worsening situation in another.

The analysis of focus group data revealed two themes of discussion related to household violence. The first may be labeled 'modes of violence', as it contains words that refer to the type of violence inflicted on the women. This is mostly reported to be of a physical nature, with effects both psychological and physical on the victim. The main violent acts are beating, insulting, threatening in order of importance. An important form of physical violence that differs from other areas is burning and scorching which both men and women report. This seems to be consistent with conflict related dynamics previously identified in the academic literature. In general, the verbs characterizing this theme are verbs of active aggression: beat, burn, hurt. The preposition 'against' is also typical of this theme, further indicating an antagonistic interaction. The juxtaposition of the language of 'psychological' versus 'physical', suggests that violence is not only perceived as physical and there is a sense of what is cause of psychological violence. Words that refer to feelings associated to this theme are 'anger' or 'mood' in relation to the man and 'frustration' and 'abused' associated to the woman. 16

.

Though the focus group data illustrated an enhanced ability to identify and categorize antagonistic physical abuse, it is particularly associated to the focus group run with men that had participated in the program. This is consistent with a greater awareness of domestic violence, and in particular the ability to recognize it and describe its different facets, as well as the implications it has for the victims. This, coupled with lower – though small in magnitude – reported threatening and insulting behavior in this group, suggests the participant group may have had some initial impact on the men's perception of what is acceptable and hence on their behavior.

_

¹⁵ In the transcripts, the word 'moral' is used to qualify some types of violence. This seems to be an inaccurate translation from the French 'moral'. In French this part of speech may be both a noun and an adjective, and the noun may be both masculine and feminine, both with slightly different meanings. In the masculine acceptation it has the same meaning as the English 'mood'. This latter sense seems to be the one meant by the interviewees in this context. It will thus be substituted here by 'psychological', as this adjective best captures the meaning interviewees gave it

¹⁶ In the transcript, the word 'nervous' is also found and is highly correlated with this theme. This is the other example of inaccurate translation from the French into English. In this case the original French word 'nerveux' means precisely irritable, irascible or, more commonly, angry.

A second issue identified in the focus group is the acceptability of some forms of physical violence. Thus violence associated with aggressive behavior on the part of the man, and in particular violence initiated because of changes in his mood is considered distinct relative to violence instigated by the wife's behavior or the general social conditions. The nature of violence is most often categorized as reasonable versus unreasonable rather than existing or not. There is a general attitude which tolerates some motivations for violence as "reasonable" while others are considered inappropriate or mistreatment. The unreasonable and unpredictable nature of male violence is typically associated with the language of powerlessness by the women. Consistent with this, attitudes described are aggressiveness on the part of the man, while submissiveness and politeness are associated to the woman.

5.2 South Africa

The microcredit program coupled with the discussion sessions in South Africa was targeted at identifying harmful gender norms with the objective of reducing violence. Included in the gender issues considered were cultural norms, domestic violence, sexuality, and HIV/AIDS status in addition to broader skill such as communication, conflict resolution, solidarity, leadership. The discussion sessions in South Africa were only for women. If successful in execution, women who participated in the discussion sessions would develop a better understanding of domestic violence and an explicit set of skills to reduce their own risk and exposure to violence. Though not explicitly targeted at other spheres of influence, the more general skills could be adapted to a range of other circumstance to more broadly increase women's decision making authority at home.

In testing the impact of the South Africa program, we find that participation in the discussion sessions reduced experience of violence in the previous year among women, compared to women in the control group by 23%. There is no substantial change in decisions on household spending or purchases. Attitudes towards gender norms and violence did change with substantial, nearly 50 percent, increases in willingness to request condom use. There was no significant change in attitudes towards violence

5.2.1 Verifying Randomization

The IMAGE program in South Africa used a village cluster design to randomize. Assuming the clustering achieved randomization, we would expect no significant difference in pre-program outcome measures

[INSERT TABLE 7 ABOUT HERE]

Among the baseline measures of the outcomes we investigated (presented in Table 7), only three record differences between the discussion participant and the non-participant groups at or below the 5% significance level. One of these is from the group of indicators that measure attitudes to social norms: women in the non-participant group revealed themselves as more progressive than women in the discussion sessions, disagreeing on average more with the proposition that women should do all household chores; they also reported a more progressive attitude of the partner in relation to the woman's seeking health care for herself: the partners of

women in the control group are on average reported as expecting to ask for permission less often than the partners of the women in the intervention group. However, women in the control group disagree more at baseline with the proposition that the wives are entitled to refuse sex if they are worried that their partner may have AIDS. As in the case of Burundi, given the large number of outcomes considered, it is not surprising to find a few cases of statistical differences at baseline.

[INSERT TABLE 8 ABOUT HERE]

Table 8 presents the comparison of sociodemoraphic characteristics of individuals in the IMAGE study. Of those characteristics considered, parity, access to sanitation in the house and access to electricity differ at the 5% level of significance between participant and non-participant group. We also consider the degree of connectedness as a proxy for baseline levels of entrepreneurship and initiative the women display. We measured connectedness as a count of the associations the women report being a member of at baseline. Connectedness does differ significantly between the two groups at the 1% level. To address baseline differences, we controlled for these variables in our regressions, in order to correct for these baseline differences between the two groups

5.2.2 Decision Making Authority

Although the IMAGE intervention was targeted at gender roles and violence, the authors posited that such a directed program might have broader impacts on the role of women in the household. The hypothesis in SA-H1 was that women participating in the program would be more likely to participate in decision making in the household relative to women in control groups.

[INSERT TABLE 9 ABOUT HERE]

The results for decision making in South Africa are presented in Table 9. The decision making indicators often indicate a tendency towards increased decision making authority among discussion session participations but nearly all indicators are insignificant. The only indicators that mark a statistically significant positive change are the one capturing medium purchases for the home and the degree of controls the husband exerts over the money the respondent earns. Women appear to increase a decision making authority relative to the non-participant group baseline level. However, there appears to be no substantial difference in the post-program levels in the control and treatment group. Thus while decision making authority does appear to improve, it is ambiguous the extent to which such change is due to the IMAGE program rather than other environmental factors.

5.2.3 Attitudes towards Gender Norms and Violence

The primary target of the IMAGE study was to affect the set of gender norms and cultural practices that facilitate violence against women. Specifically, hypothesis SA-H2 was that

women participating in the IMAGE program are more likely to exhibit gender norms that are more favorable for women.

Table 10 presents the results of the IMAGE program on attitudes toward gender norms shows that women in the treatment group are less likely to accept gender norms biased against women. In particular, treatment group participations are 12-15 percent more likely to reject tradition roles for women (e.g. women do all the household chores, obey if husband paid brideprice). Effects on attitudes towards fidelity and sex are much larger, showing a near 50 percent change. Subsequent to participation in discussion sessions, women become less tolerant of the husbands' other girlfriends, and are more open to the possibility of divorce, compared to control women at baseline, albeit none of the latter three changes reaches statistical significance. This is consistent women also being less likely to think that it is acceptable for a woman to refuse to have sex with her partner if he does not want to use a condom. Areas specifically targeted by the program do show substantial changes after the program. There is a 63 percent decline among participants who believe women can refuse sex if her husband refuses to wear a condom and a 50 percent decline in women believing that requesting her husband to use a condom indicates the woman is having an affair.

[INSERT TABLE 10 ABOUT HERE]

The measures of the acceptability of the husband's beating his wife were only measured at follow up for IMAGE. They depict a mixed picture, with women who participated in discussion sessions becoming less willing to accept that men beat their wife because she does not want to have sex or because she may be unfaithful; however, treated women become more likely to accept that a man beat his wife because she asks him to use a condom, or because she disagrees publicly with him. Overall the evidence on attitudes towards violence indicate only limited changes many of which are not statistically significant.

5.2.4 Exposure to Violence

The primary objective of the program was to reduce women's exposure to domestic violence. In contrast to the Burundi study, the IMAGE program was specifically targeted at reducing violence. As a result, the intervention was expected to substantially reduce violence. The specific hypothesis stated in SA- H3 was that women in the IMAGE program would be more likely to experience a reduction in the exposure to violence. Overall the results appear consistent with this hypothesis: the IMAGE intervention reduced violence among discussion series participants by 38% relative to the control group experienced at baseline, conditional on baseline values of women's parity, connectedness, and access to drinking water and sanitation. Compared to their own level at baseline, these women experienced a 34% reduction in the experience of violence.

[INSERT FIGURE 7 ABOUT HERE]

Breaking down the aggregate measure in its components, we observe that women in the control group also experienced a statistically significant reduction in the incidence of physical assault –

both in the form of their partner hitting them with a fist or an object; and of her pushing or shoving them. the third component of our aggregate measure of violence – experience of sexual assault in the form of forced sex – was also reduced, albeit not to a statistically significant extent. Finally, we included among the indicators of violence the measure of insult contained in the IMAGE survey that in fact here belongs to another group of indicators, and namely those aimed at detecting controlling behavior. The results are presented in Table 11.

[INSERT TABLE 11 ABOUT HERE]

Much of the violence reduction seems to come from declines in physical violence. To facilitate comparison to the Burundi results, we include a measure of 'insults' from the South Africa violence measurement tool. This is similar to the HITS indicator that was used in Burundi. In light of this, it is important to note that the question in the IMAGE questionnaire is worded slightly differently from the HITS questionnaire, asking as it does whether the respondent has been insulted or humiliated by her partner in public, rather than more generally insulted. Hence, for the same individual, the IMAGE question would elicits responses that are only a subset of the instances captured by the HITS indicator in Burundi. There is a marginal increase in the rate of insults among participants although there was an increase among the control group as well. This may suggest that violence shifted from physical to verbal after the intervention. It is important to note, however, that like in the case of Burundi, this may be because of differences in how the respondent categorizes violence.

6. DISCUSSION

The interventions we have studied here constitute two of the first randomized evaluations of the impact of microfinance products on domestic violence in sub-Saharan Africa. Concentrating only on female users, IMAGE explores the impact of the introduction of a microfinance and training product in a new market. The Burundi VSLA investigation explores the impact of training skills on a population that has self-selected for receiving microfinance services. Both programs sought to enhance women's decision making power, reduce acceptance of gendered social norms which facilitate domestic violence against women, and reduce exposure to such violence. The emphasis of the programs however differed in two key dimensions: first, the IMAGE program focused only on women while the Burundi program included both women and men. Second, the IMAGE program specifically targeted gender norms and violence while the Burundi program discussed household economic matters and issues in an effort to highlight and challenge traditional norms.

We find that both interventions had impacts on a range of desired indictors. In South Africa the IMAGE program is associated with a substantial decline in violence, and some changes in tolerance of gender-specific norms which facilitate violence. However, IMAGE appears to have had only limited impact on enhancing the role of women in decision making authority in the household. In Burundi on the other hand, there was substantial changes in household decision making authority over purchases and even fertility decisions by women but limited impact on decision making about sex. There were marginal changes in acceptability of violence. Violence

was categorized in reasonable and unreasonable dimensions consistent with existing attitudes prevalent in Burundi. There were only marginal and often insignificant changes in exposure of women to domestic violence in Burundi. The findings suggest that discussion groups in conjunction with VSLA may empower women by increasing decision making authority over household purchases. The evidence suggests a trend towards potentially important improvements in reducing domestic violence. Beating one's wife, together with insulting and threatening her, seem to be the most common forms of violence. While, within the relatively brief study period physical violence did not significantly decrease, insults did, which may indicate reduced levels of violence and abuse within the household in the future.

Together these studies suggest a few key take-home messages: First, programs which target violence and do not incur backlash from the community may reduce exposure to violence (as in the case of South Africa). Second, in areas where it is infeasible to introduce gender-specific programming on violence, programs on economic factors may improve decision making authority and may aid in reducing violence, albeit to a lesser degree. Third, targeted programs tend to impact the areas in which they are targeted, whether that target is violence or economic decisions. Spillover effects to related areas appear to be insignificant. As a result, policy makers should be careful in assuming that limited programs will have broad effects across areas of decision making.

The central message that emerges from both studies is that long-term (~5 -10 year) prospective studies are needed to assess the real efficacy of discussion group based interventions. Of critical importance is an assessment of whether impacts are permanent or decay over time and if periodic reinforcement help. The quantitative evidence indicate that in Burundi the greatest change in attitudes takes place in the management and access to resources, while in South Africa it is on violence. It should be noted that these results are not directly comparable, because of the different sub-populations the two interventions compare; it is however of interest to note that, in relation to the array of results both interventions measure, it is those they targeted most directly that record the greatest impact, at least in the short term. In both cases, longer term evaluations are warranted. Programs and evaluations should be designed to serve the purpose of assessing whether these initial results are maintained and broader effects in other areas reinforce the set of intended impacts.

References

Aizer, Anna. 2010. "The Gender Wage Gap and Domestic Violence." *American Economic Review*, 100(4): 1847–59. DOI:10.1257/aer.100.4.1847

Ashraf, N., D. Karlan and W. Yin (2006). "Tying Odysseus to the Mast: Evidence from a Commitment Savings Product in the Philippines." *Quarterly Journal of Economics* 121(2): 673-697

Becker, G. (1965) "A Theory of the Allocation of Time," Economic Journal 75 (299), pp. 493-51

Bozzoli, Belinda (with Mmanto Nkotsoe) (1990), *The women of Phokeng: consciousness, life strategy, and migrancy in South Africa*, Heinemann Educational Books, Inc.

Bowlus and Seitz (2006) Domestic Violence, Employment, And Divorce," *International Economic Review* 47(4), pages 1113-1149,

Browning and Chiappori (1998). "Efficient Intra-Household Allocations: A General Characterization and Empirical Tests," *Econometrica*, 66(6), pp 1241-1278

Duflo, E. (2003). "Grandmothers and Granddaughters: Old Age Pension and Intra- Household Allocation in South Africa." *World Bank Economic Review* 42: 1-25.

Dutton, Donald G; Corvo, Kenneth (2006) "Transforming a flawed policy: A call to revive psychology and science in domestic violence research and practice" *Aggression and Violent Behavior* 11: 457-483

Farmer and Tiefenthaler (1997) "An Economic Analysis of Domestic Violence." *Review of Social Economy* 55(3): 337-358

Garcia-Moreno, C., Jansen, Ellsberg, H.A.F.M., Heise, L., M., Watts, C., (2005) WHO Multi-country Study on Women's Health and Domestic Violence against Women, World Health Organization

Hargreaves, James R., Morison, L.A., Gear J.S.S., Makhubele M. B., Porter, J.D.H., Busza, j., Watts, C., Kim, J.C., Pronyk, P. M., (2007) "Hearing the Voices of the Poor": Assigning Poverty Lines on the Basis of Local Perceptions of Poverty. A Quantitative Analysis of Qualitative Data from Participatory Wealth Ranking in Rural South Africa", World Development, Vol. 35, No. 2, pp. 212–229

Johnson, Michael P. (1995) "Patriarchical Terrorism and Common Couple Violence: Two Forms of Violence against Women" *Journal of Marriage and Family* 57(2): 283-294

Johnson, Michael P; Ferraro, Kathleen J. (2000) "Research on Domestic Violence in the 1990s: Making Distinctions" *Journal of Marriage and the Family* 62: 948-963

Kim; J; Ferrari; G, Abramsky; T, Watts; C, Hargreaves; J, Morison; L Phetla; G. Porter; J, Prony, P (2009) "Assessing the incremental effects of combining economic and health interventions: the IMAGE study in South Africa" *Bulletin of the World Health Organization* vol.87 no.11 Genebra Nov.

Kim, J, Watts, C, Hargreaves, J, Ndhlovu, L, Phetla,G,. Morison, L Busza, J, Porter, J, Pronyk, P (2007) "Understanding the Impact of a Microfinance-Based Intervention on Women's Empowerment and the Reduction of Intimate Partner Violence in South Africa" *American Journal of Public Health*, Vol 97, No. 10 October 1794-1802

Pollak, R. (2005). "Bargaining Power in Marriage: Earnings, Wage Rates and Household Production." *NBER Working paper*. 11239

Rangel, M. (2005). "Alimony Rights and Intrahousehold Allocation of Resources: Evidence from Brazil." *The Economic Journal*, 116 (July), 627–658

Sherin, K., Sinacore, J.M, Li, X-Q., Zitter, R.E., Shakil, A., (1998) "HITS: A Short Domestic Violence Screening Tool for Use in Family Practice Settings" Family Medicine, 30(7):508-12

Simanowitz, A., Nkuna, B., (1998), "Participatory Wealth Ranking Operational Manual", Tzaneen, Small Enterprise Foundation

Tauchen, Witte and Long (1991) "Domestic Violence: a Non-Random Affair" *NBER Working Paper Series*. w1665

Strauss, J. and Thomas, D (1995). "Empirical Modeling of Household and Family Decisions," Papers 95-12, RAND Reprint series

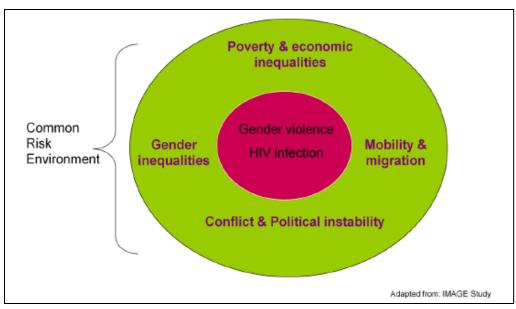


Figure 1 Theoretical framework of the IMAGE study (South Africa)

Notes: Based on figure from IMAGE study results (Kim et al., 2009). A subsequent cross-sectional study compared the two initial groups at follow up with a third group of women in similar villages that only had access to microfinance (not depicted here)

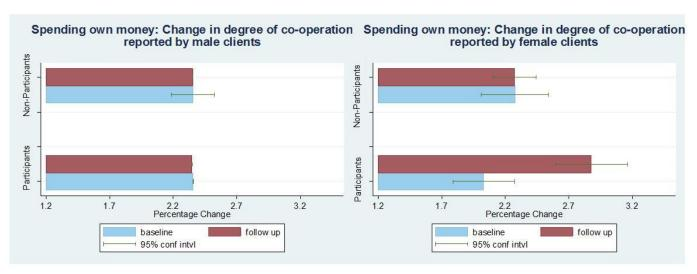


Figure 2. Decision Making on Economic Issues: Who decides how to spend money? (Burundi) Notes: Outcome measures based on survey data collected with assistance of the International Rescue Committee – Burundi. Participants refer to individuals randomly selected to attend the program that consisted of set of 6 discussion sessions. Non-Participants refer to individuals who did not attend the program. Confidence intervals are based on village-cluster estimated standard errors.

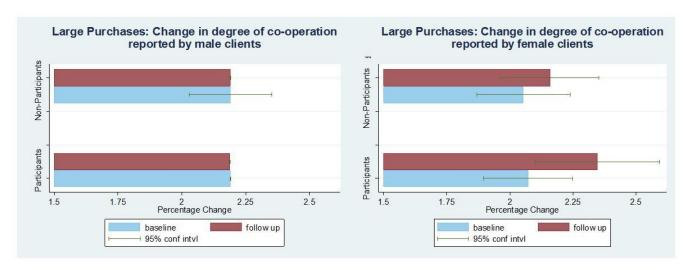


Figure 3. Decision Making on Economic Issues: Who decides on large household purchases? (Burundi) Notes: Outcome measures based on survey data collected with assistance of the International Rescue Committee – Burundi. Participants refer to individuals randomly selected to attend the program that consisted of set of 6 discussion sessions. Non-Participants refer to individuals who did not attend the program. Confidence intervals are based on village-cluster estimated standard errors.

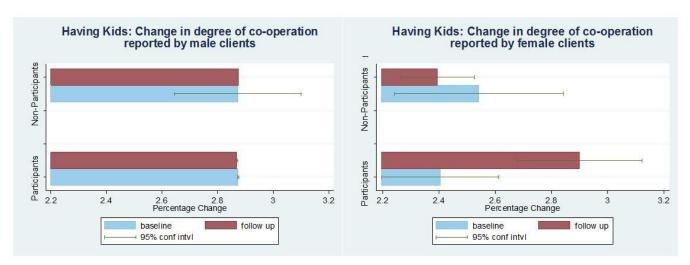


Figure 4. Decision Making on Household Issues: Who decides on having children? (Burundi)

Notes: Outcome measures based on survey data collected with assistance of the International Rescue Committee – Burundi Participants refer to individuals randomly selected to attend the program that consisted of set of 6 discussion sessions. Non-Participants refer to individuals who did not attend the program. Confidence intervals are based on village-cluster estimated standard errors.

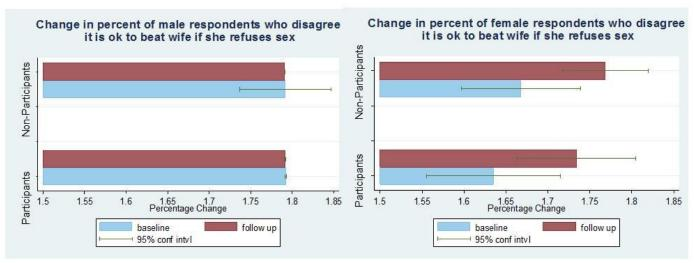


Figure 5. Attitudes towards violence: Acceptability of abuse if wife refuses sex (Burundi)

Notes: Outcome measures based on survey data collected with assistance of the International Rescue Committee – Burundi. Participants refer to individuals randomly selected to attend the program that consisted of set of 6 discussion sessions. Non-Participants refer to individuals who did not attend the program. Confidence intervals are based on village-cluster estimated standard errors.

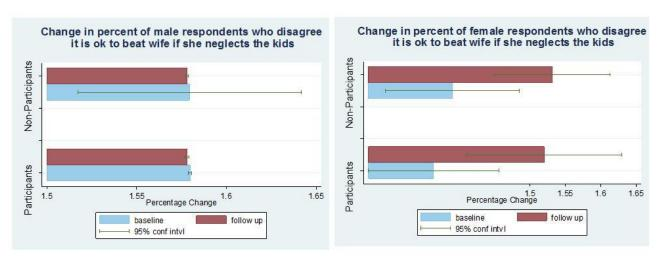


Figure 6.Attitudes towards violence: Acceptability of abuse if wife neglects children (Burundi)

Notes: Outcome measures based on survey data collected with assistance of the International Rescue Committee – Burundi. Participants refer to individuals randomly selected to attend the program that consisted of set of 6 discussion sessions. Non-Participants refer to individuals who did not attend the program. Confidence intervals are based on village-cluster estimated standard errors.

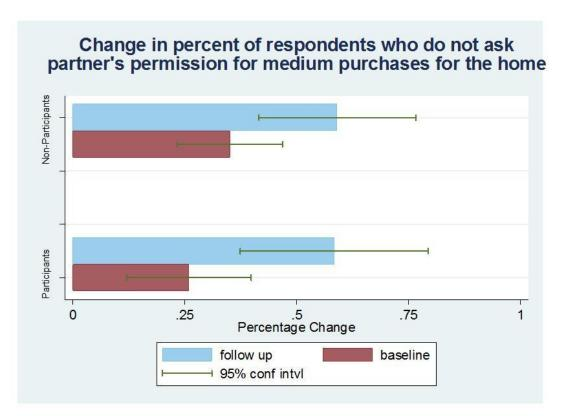


Figure 7. Change in Violence Exposure over the previous 12 months (South Africa)

Notes: Outcome measures based on survey data collected by Intervention with Microfinance for Gender Equity (IMAGE) in South Africa, a cooperative study between the London School of Hygiene and Tropical Medicine (LSHTM), Wits University in Johannesburg, and the microfinance NGO Small Enterprise Foundation (SEF). Results have been presented in Kim et al (2009). Estimates shown here based on authors' own calculations from the data in Kim et. al. (2009). Participants refer to individuals randomly selected to attend a program consisting of a set of 10 discussion sessions. Non-Participants refer to individuals who did not attend the program. Confidence intervals are based on village-cluster estimated standard errors.

Table 1. Comparison of Baseline Levels of Decision Making, Attitudes and Violence Between Control and Program Participation Groups (Burundi)

		Participants	j	1	Non Participa	Comparison			
	N	Mean	SD	N	Mean	SD	t	Diff	%Chng
Panel A: Violence Outcomes									
Woman has been Physically Hurt	184	1.207	0.534	154	1.20	0.46	-0.217	0.01	1.01
Woman has been Insulted	184	1.728	1.004	154	1.81	1.05	0.744	-0.08	0.95
Woman has been Threatened	184	1.245	0.693	154	1.35	0.79	1.301	-0.11	0.92
Woman has been screamed at	184	2.087	1.057	154	2.23	1.05	1.223	-0.14	0.94
Total HIT Score	184	6.266	2.515	154	6.58	2.54	1.152	-0.32	0.95
Total HIT Score greater than 5	184	0.250	0.434	154	0.32	0.47	1.38	-0.07	0.79
Total HIT Score Females' Reports Only	119	6.345	2.857	99	6.48	2.72	0.344	-0.13	0.98
Total HIT Score Females' Only> 5	119	0.269	0.445	99	0.31	0.47	0.712	-0.04	0.86
Panel B: Decision Making Outcomes									
How Money is Spent: Spouse Decides	246	2.09	1.24	209	2.34	1.21	2.093	-0.24	0.90
Spend Money Disagree: Spouse Changes	206	4.272	1.231	161	4.05	1.32	-1.646	0.22	1.05
Daily hh Purchases Spouse Decides	243	2.313	1.088	199	2.20	1.04	-1.152	0.12	1.05
Daily hh Purchases Disagree: Spouse Changes	206	4.311	1.177	158	4.23	1.16	-0.619	0.08	1.02
Large hh Purchases Spouse Decides	244	2.053	1.264	201	2.02	1.15	-0.291	0.03	1.02
Large hh Purchases Disagree: Spouse Changes	205	4.200	1.326	159	4.14	1.33	-0.439	0.06	1.01
Alcohol/Cigarettes Spouse Decides	173	1.705	1.000	140	1.76	1.02	0.513	-0.06	0.97
Alcohol/Cigarettes Disagree: Spouse Changes When to Visit Family & Friends - Spouse	138	3.667	1.577	104	3.52	1.55	-0.728	0.15	1.04
Decides	241	2.672	1.296	202	2.52	1.21	-1.322	0.16	1.06
When to Visit Family & Friends Disagree:									
Spouse Changes	189	4.349	1.155	155	4.20	1.22	-1.153	0.15	1.04
When to Visit Spouse's Family & Friends -									
Spouse Decides	220	2.691	1.305	184	2.53	1.21	-1.261	0.16	1.06
When to Visit Family & Friends Disagree:	100	4 5 6 7	0.022	1.43	4.43	4.07	1 272	0 4 4	4.00
Spouse Changes	180	4.567	0.922	142	4.42	1.07	-1.272	0.14	1.03
How Many Kids Spouse Decides	128	2.602	1.433	97	2.81	1.40	1.117	-0.21	0.92
Have Sex Spouse Decides	194	1.938	1.318	142	1.89	1.24	-0.361	0.05	1.03

When to Visit Family & Friends Disagree:									
Spouse Changes	110	4.555	0.982	82	4.26	1.26	-1.784	0.30	1.07
Panel C: Attitudes to Women and Violence									
Women should do as Men Say	257	2.202	0.571	225	2.13	0.56	-1.418	0.07	1.03
Wife should give money she earns to husband	257	2.525	0.587	225	2.60	0.55	1.441	-0.08	0.97
Okay for husband to abandon wife if he wants	257	2.467	0.599	225	2.45	0.63	-0.241	0.01	1.01
Woman's job to gather water, even if unsafe	257	2.486	0.560	225	2.45	0.54	-0.658	0.03	1.01
Women cannot manage money	256	2.879	0.350	225	2.89	0.34	0.46	-0.01	1.00
Women should have sex when husband wants Women should have as many kids as husband	256	2.555	0.636	222	2.50	0.71	-0.953	0.06	1.02
wants	256	2.773	0.759	222	2.66	0.75	-1.611	0.11	1.04
Okay to beat wife if goes out w/out telling									
husband	254	1.630	0.484	223	1.58	0.50	-1.145	0.05	1.03
Okay to beat wife if neglects kids	257	1.455	0.499	224	1.48	0.50	0.491	-0.02	0.98
Okay to beat wife if argues w/ husband	254	1.736	0.442	221	1.74	0.44	0.145	-0.01	1.00
Okay to beat wife if refuses sex	249	1.707	0.456	216	1.74	0.44	0.702	-0.03	0.98
Okay to beat wife if burns food	257	1.887	0.317	223	1.89	0.31	0.182	-0.00	1.00
Okay to beat wife if does something annoying	256	1.859	0.348	223	1.87	0.33	0.484	-0.02	0.99
Okay to beat wife for any reason	257	1.864	0.344	224	1.89	0.31	0.974	-0.03	0.98
Never okay to beat wife	255	1.525	0.500	222	1.53	0.50	0.033	-0.00	1.00
Panel D: Consumption									
Weekly Consumption (value)	241	13,379.3	15,372.22	200	11,291.93	11,592.24	-1.624	2,087.33	1.18
Weekly Self-production (value)	192	5,646.2	6,140.84	150	4,901.47	4,689.70	-1.272	744.73	1.15
Yearly Consumption (value)	257	1,360,000	1,630,000	226	1,140,000	1,500,000	-1.524	220,000.	1.19
Rights for women to own and inherit land	257	0.9	1.23	224	0.74	0.72	-1.661	0.15	1.20
Women reps in reconstruction programs	257	1.0		224	1.00				
Women reps in local community meetings	257	1.0	0.50	224	0.99	0.09	-1.261	0.04	1.04
Increased penalties for spousal abuse	257	1.0	0.15	224	0.97	0.16	-0.240	0.00	1.00

Notes: Outcome measures based on survey data collected with assistance of the International Rescue Committee – Burundi. Participants refer to individuals randomly selected to attend the program that consisted of a set of 6 discussion sessions. Non-Participants refer to individuals who did not attend the program. Confidence intervals are based on village-cluster estimated

standard errors. Number of respondents varies due to differential response rates to questions. Comparison columns report mean difference between participant and non-participant groups. Also reported are the t-statistics testing if this difference is distinguishable from zero.

Table 2. Comparison of Baseline Levels of Sociodemographic Characteristics Between Control and Program Participation Groups (Burundi)

	F	articipants	i	Noi	n Participar	nts		Compariso	on
Variable	N	Mean	SD	N	Mean	SD	t	Diff	%Change
Males	257	0.401	0.491	226	0.336	0.473	-1.468	0.065	0.16
Age	256	39	12.395	226	37	13.209	-1.31	1.534	0.04
Respondents' Level of schooling	174	0.897	0.305	148	0.892	0.312	-0.135	0.005	0.01
Spouse's Level of Schooling	137	0.912	0.284	116	0.905	0.294	-0.198	0.007	0.01
Displaced	254	0.996	0.063	222	0.995	0.067	-0.095	0.001	0.00
Displaced outside Burundi	239	0.402	0.491	207	0.391	0.489	-0.223	0.011	0.03
Respondent Half Hectares	175	2.061	1.617	149	1.935	1.666	-0.688	0.126	0.06
Spouse's Half Hectares	115	1.935	1.427	93	1.949	1.726	0.063	-0.014	-0.01
Use Others' Land	129	0.744	0.438	109	0.761	0.428	0.307	-0.017	-0.02
Respondent & Spouse Own Land									
Jointly	257	0.412	0.493	226	0.345	0.476	-1.524	0.067	0.16

Notes: Outcome measures based on baseline survey data collected with assistance of the International Rescue Committee – Burundi. Participants refer to individuals randomly selected to attend the program that consisted of a set of 6 discussion sessions. Non-Participants refer to individuals who did not attend the program. Confidence intervals are based on village-cluster estimated standard errors. Number of respondents varies due to differential response rates to questions. Comparison columns report mean difference between participant and non-participant groups. Also reported are the t-statistics testing if this difference is distinguishable from zero.

Table 3. Comparison of Pre-Program Decision Making and Dispute Resolution Behavior (Burundi)

	Non-Pai	rticipants	Parti	<u>cipants</u>
	females	males	females	males
Panel A: Decision Making Authority over Household Decisions				
How money you earn is spent	2.276***	0.0790	-0.247**	0.00247**
	(0.128)	(0.0826)	(0.117)	(0.00118)
Major household purchases	2.054***	0.136*	0.0186	-0.000184
	(0.0897)	(0.0786)	(0.0858)	(0.000866)
Daily household purchases	2.213***	-0.0712	0.112	-0.00113
	(0.0892)	(0.0621)	(0.0919)	(0.000925)
Purchases of alcohol and cigarettes	1.725***	-0.151*	-0.0449	0.000459
	(0.0752)	(0.0812)	(0.0863)	(0.000870)
/isits your family or friends	2.393***	0.121	0.145	-0.00152
	(0.109)	(0.0919)	(0.0977)	(0.000992)
/isits your spouse's family or friends	2.442***	0.114*	0.131	-0.00134
	(0.0988)	(0.0625)	(0.0810)	(0.000812)
How many children to have	2.542***	0.331***	-0.137	0.00138
	(0.146)	(0.111)	(0.102)	(0.00102)
When to have sex	1.649***	0.556***	0.0212	-0.000201
	(0.0978)	(0.0738)	(0.0913)	(0.000913)
Panel B: Dispute Resolution over Disagreements on Household	Decisions (No dispute	e because Spouse kno	ows better)	
Disagree w spouse on how money is spent	4.074***	0.137	0.210**	-0.00212**
	(0.136)	(0.0953)	(0.101)	(0.00102)
Disagree w spouse on major hh purchases	4.159***	0.150	0.0540	-0.000561
	(0.161)	(0.0906)	(0.126)	(0.00127)
Disagree w spouse on daily hh purchases	4.175***	0.259**	0.0539	-0.000562
	(0.135)	(0.111)	(0.122)	(0.00123)
Disagree w spouse on purchases of alcohol and cigarettes	3.639***	-0.315**	0.123	-0.00124
	(0.115)	(0.145)	(0.156)	(0.00156)
Disagree w spouse on visit your spouse's family or friends	4.387***	0.200***	0.119	-0.00119

	(0.0996)	(0.0607)	(0.0936)	(0.000951)
Disagree w spouse on visit your family or friends	4.243***	0.130	0.141	-0.00143
	(0.113)	(0.0919)	(0.138)	(0.00138)
Disagree on having sex	4.144***	-0.293***	0.275**	-0.00275**
	(0.113)	(0.0731)	(0.107)	(0.00108)

Notes: Robust standard errors clustered at the village level are reported in parentheses. Results that are significant at the 0.05 (0.10, 0.01) level are marked with a ** (*, ***). Outcome variable in Panel A is an indicator variable that is 1 if the decision was taken unilaterally by the respondent. Outcome variable in Panel B is an indicator variable that is 1 if there was no discussion because the respondent believes their spouse knows better for each of the categories listed in the panel. Participants refer to individuals randomly selected to attend the program that consisted of a set of 6 discussion sessions. Non-Participants refer to individuals who did not attend the program.

Table 4. Estimated Effect of Discussion Sessions on Decision Making and Dispute Resolution Outcomes (Burundi)

	Non-Pa	<u>ticipants</u>	<u>Participants</u>		
	females	males	females	males	
anel A: Decision Making Authority over Household Decisions	(=1 if Respondents de	cide alone)			
low money you earn is spent	-0.00272	4.37e-05	0.602***	-0.00605***	
	(0.0817)	(0.000822)	(0.138)	(0.00138)	
s change (relative to female baseline)	-0.01%	0.00%	26.45%***	-0.27%***	
Najor hh purchases	0.106	-0.00104	0.293**	-0.00293**	
	(0.0942)	(0.000938)	(0.119)	(0.00120)	
s change (relative to female baseline)	5.16%	-0.05%	14.26%**	-0.14%***	
aily hh purchases	0.0818	-0.000803	0.0927	-0.000924	
	(0.0770)	(0.000776)	(0.115)	(0.00116)	
s change (relative to female baseline)	3.70%	-0.04%	4.19%	-0.04%	
urchases of alcohol and cigarettes	0.0132	-0.000103	0.0156	-0.000158	
	(0.0860)	(0.000866)	(0.127)	(0.00128)	
s change (relative to female baseline)	0.90%	-0.01%	0.90%	-0.01%	
isit your family or friends	0.232**	-0.00232**	0.0836	-0.000772	
	(0.0961)	(0.000962)	(0.144)	(0.00145)	
change (relative to female baseline)	9.69%**	-0.10%**	3.49%	-0.32%	
isit your spouse's family or friends	-0.0367	0.000351	0.0563	-0.000525	
	(0.0776)	(0.000787)	(0.0900)	(0.000913)	
6 change (relative to female baseline)	-1.50%	0.01%	2.31%	-0.02%	
low many children to have	-0.147**	0.00149**	0.359***	-0.00359***	
	(0.0639)	(0.000645)	(0.108)	(0.00109)	
6 change (relative to female baseline)	-5.78%**	0.06%**	14.12%***	-0.14%***	
laving sex	0.0118	-0.000115	0.104	-0.00102	

	(0.0748)	(0.000750)	(0.0949)	(0.000954)
% change (relative to female baseline)	0.72%	-0.01%	6.31%	-0.06%
Panel B: Dispute Resolution over Disagreements on Household	d Decisions (=1 if there	was no dispute becaus	se respondent feels s	oouse knows better)
Disagree w spouse on major hh purchases	0.183	0.00104	0.183	-0.00184
	(0.135)	(0.00152)	(0.135)	(0.00135)
% change (relative to female baseline)	4.40%	0.03%	4.40%	-0.04%
Disagree w spouse on how money is spent	-0.00814	8.84e-05	-0.00253	3.37e-05
	(0.139)	(0.00139)	(0.147)	(0.00148)
% change (relative to female baseline)	-0.20%	0.00%	-0.06%	0.00%
Disagree w spouse on daily hh purchases	-0.213*	0.00216*	0.0474	-0.000477
	(0.109)	(0.00110)	(0.119)	(0.00119)
% change (relative to female baseline)	-5.10%*	0.05%*	1.14%	-0.01%
Disagree w spouse on purchases of alcohol and cigarettes	-0.0731	0.000747	-0.0404	0.000406
	(0.125)	(0.00124)	(0.209)	(0.00209)
% change (relative to female baseline)	-2.01%	0.02%	-1.11%	0.01%
Disagree w spouse on visit your family or friends	-0.0341	0.000367	0.0658	-0.000667
	(0.108)	(0.00109)	(0.165)	(0.00165)
% change (relative to female baseline)	-0.80%	0.01%	1.55%	-0.02%
Disagree w spouse on visit your spouse's family or friends	0.124	-0.00126	0.0154	-0.000174
	(0.0891)	(0.000902)	(0.109)	(0.00111)
% change (relative to female baseline)	2.83%	-0.03%	0.35%	0.00%
Disagree on having sex	-0.868***	0.00876***	-0.0710	0.000688
	(0.133)	(0.00134)	(0.148)	(0.00149)
% change (relative to female baseline)	-20.95%***	0.21%***	-1.71%	0.02%

Notes: Robust standard errors clustered at the village level are reported in parentheses. Results that are significant at the 0.05 (0.10, 0.01) level are marked with a ** (*, ***). Outcome variable in Panel A is an indicator variable that is 1 if the decision was taken unilaterally by the respondent for each of the categories listed in the panel. Outcome variable in Panel B is an indicator variable that is 1

if there was no discussion because the respondent believes their spouse knows better for each of the categories listed in the panel. Participants refer to individuals randomly selected to attend the program that consisted of a set of 6 discussion sessions. Non-Participants refer to individuals who did not attend the program.

Table 5. Estimated Effect of Discussion Sessions on Attitudes towards Gender Norms and Violence (Burundi)

	Non-Pa	articipants	<u>Part</u>	icipants
	females	males	females	males
Panel A: Baseline				
= 1 if Agree that it's acceptable to beat ones wife	1.475***	0.176***	0.0476	-0.000490
if she goes out without her husband's permission	(0.0375)	(0.0281)	(0.0432)	(0.000437)
= 1 if Agree that it's acceptable to beat ones wife if she neglects kids	1.390***	0.189***	-0.0262	0.000271
	(0.0459)	(0.0302)	(0.0449)	(0.000451)
= 1 if Agree that it's acceptable to beat ones wife if she argues	1.724***	0.0478**	-0.00899	0.000106
	(0.0387)	(0.0223)	(0.0467)	(0.000473)
= 1 if Agree that it's acceptable to beat ones wife if she refuses sex	1.668***	0.124***	-0.0328	0.000335
	(0.0345)	(0.0268)	(0.0387)	(0.000393)
= 1 if Agree that it's acceptable to beat ones wife if she burns food	0.203**	-0.00739	-0.0525	0.000535
	(0.0797)	(0.0173)	(0.0653)	(0.000666)
= 1 if Agree that it's acceptable to beat ones wife if she annoying	1.854***	0.0540***	-0.0160	0.000158
	(0.0199)	(0.0160)	(0.0354)	(0.000357)
= 1 if Agree that it's acceptable to beat ones wife for any reason	1.866***	0.0385*	-0.0292	0.000297
	(0.0239)	(0.0190)	(0.0328)	(0.000332)
= 1 if Agree that it's acceptable to beat ones wife that it's never ok to beat	1.617***	-0.0986**	-0.00332	3.49e-05
wife	(0.0421)	(0.0398)	(0.0556)	(0.000561)
Panel B: Post-Program				
= 1 if Agree that it's acceptable to beat ones wife	0.187***	-0.00191***	0.0223	-0.000222
if she goes out without her husband's permission	(0.0384)	(0.000390)	(0.0380)	(0.000386)
% change (relative to female baseline)	12.68%***	-0.13%***	1.51%	-0.02%
= 1 if Agree that it's acceptable to beat ones wife if she neglects kids	0.141***	-0.00143***	0.130**	-0.00132**
	(0.0398)	(0.000404)	(0.0533)	(0.000538)

% change (relative to female baseline)	10.14%***	-0.10%***	9.35%	-0.09%
= 1 if Agree that it's acceptable to beat ones wife if she argues	0.127***	-0.00129***	0.0275	-0.000295
	(0.0343)	(0.000345)	(0.0478)	(0.000483)
% change (relative to female baseline)	7%***	0%***	2%	-0.02%
= 1 if Agree that it's acceptable to beat ones wife if she refuses sex	0.101***	-0.00102***	0.0661*	-0.000674*
	(0.0247)	(0.000250)	(0.0341)	(0.000347)
% change (relative to female baseline)	6%***	-0.06%***	4%*	-0.04%*
= 1 if Agree that it's acceptable to beat ones wife if she burns food	0.0570**	-0.000580**	0.0166	-0.000169
	(0.0219)	(0.000223)	(0.0307)	(0.000312)
% change (relative to female baseline)	3%**	-0.03%**	0.89%	-9.02296E-05
= 1 if Agree that it's acceptable to beat ones wife if she annoying	0.0325	-0.000333	0.0495	-0.000496
	(0.0259)	(0.000262)	(0.0460)	(0.000463)
% change (relative to female baseline)	1.75%	-0.02%	2.67%	-0.03%
= 1 if Agree that it's acceptable to beat ones wife for any reason	0.0265	-0.000265	0.0334	-0.000346
	(0.0232)	(0.000236)	(0.0355)	(0.000361)
% change (relative to female baseline)	1.41%	-0.01%	1.77%	-0.02%
= 1 if Agree that it's acceptable to beat ones wife that it's never ok to beat wife	-0.0848**	0.000863**	-0.0185	0.000182
	(0.0373)	(0.000377)	(0.0566)	(0.000571)
% change (relative to female baseline)	-5.40%**	0.05%**	-1.18%	0.01%

Notes: Robust standard errors clustered at the village level are reported in parentheses. Results that are significant at the 0.05 (0.10, 0.01) level are marked with a ** (*, ***). Each row presents the results from a separate regression with the dependent variables listed in each row. Percent changes in panel B are based on comparison to females in the control group prior to treatment. Participants refer to individuals randomly selected to attend the program that consisted of a set of 6 discussion sessions. Non-Participants refer to individuals who did not attend the program.

Table 6. Estimated Effect of Discussion Sessions on Violence Levels (Burundi)

	Non-Par	rticipants	<u>Parti</u>	<u>cipants</u>
	females	males	females	males
Panel A: Baseline				
Physically Hurt	1.185***	0.011	0.015	0.000
	(0.0320)	(0.0185)	(0.0359)	(0.000363)
Insult	1.821***	-0.217***	-0.044	0.000
	(0.0731)	(0.0415)	(0.0656)	(0.000663)
Threaten	1.350***	-0.131***	-0.069	0.000676
	(0.0575)	(0.0392)	(0.0504)	(0.0392)
Scream	2.144***	-0.131	-0.082	0.001
	(0.0759)	(0.0514)	(0.0734)	(0.000740)
tothit>5	0.304***	-0.0685***	-0.0424	0.000424
	(0.0336)	(0.0180)	(0.0341)	(0.000342)
Panel B: Post Program				
Physically Hurt	-0.09***	0.001***	-0.0385	0.000399
	(0.0232)	(0.000233)	(0.0356)	(0.000360)
% change (relative to female baseline)	-0.08***	0.001***	-0.032	0.000
Insult	-0.15***	0.00152**	-0.0573	-0.00122
	(0.000663)	(0.000675)	(0.0912)	(0.00148)
% change (relative to female baseline)	-0.08***	0.001**	-0.031	0.001
Threaten	-0.03	0.000	0.005	-0.0000432
	(0.0437)	(0.000446)	(0.0504)	(0.000541)
% change (relative to female baseline)	-0.02	0.000	-0.0685	0.000
Scream	-0.22***	0.002***	-0.019	0.000191
	(0.0743)	(0.000754)	(0.0907)	(0.000918)
% change (relative to female baseline)	-0.10***	0.001***	-0.009	8.90858E-05
tothit>5	-0.08	0.000836**	0.00999	-0.000273
	(0.0300)	(0.000302)	(0.0450)	(0.000454)
% change (relative to female baseline)	-0.28***	0.003**	0.033	-0.001

Notes: Robust standard errors clustered at the village level are reported in parentheses. Results that are significant at the 0.05 (0.10, 0.01) level are marked with a ** (*, ***). Each row presents the results from a separate regression with the dependent variables listed in each row. Percent changes in panel B are based on comparison to females in the control group prior to treatment. Participants refer to individuals randomly selected to attend the program that consisted of a set of 6 discussion sessions. Non-Participants refer to individuals who did not attend the program

Table 7. Comparison of Baseline Levels of Decision Making, Attitudes and Violence Between Control and Program Participation Groups (South Africa)

	<u>Non</u>	-Participar	<u>its</u>	<u>Pa</u>	articipants			<u>Summary</u>	
	N	Mean	SD	N	Mean	SD	t	Diff	%Chng
Panel A: Violence									
Total Violence (Push, Hit, Forcesex)	178	0.163	0.593	193	0.187	0.609	-0.378	-0.024	1.145
Insulted by partner - Past Year Experience	178	0.899	0.302	193	0.87	0.337	0.856	0.028	0.968
Pushed by partner - Past Year Experience	178	0.067	0.251	193	0.083	0.276	-0.565	-0.015	1.23
Partner hit w\fist - Past Year Experience	178	0.051	0.22	193	0.067	0.251	-0.687	-0.017	1.332
Had forced sex w\partner - Past Year Experience	178	0.045	0.208	193	0.036	0.187	0.421	0.009	0.807
Had sex for fear of reprisal- Past Year Experience	178	0.045	0.208	193	0.036	0.187	0.421	0.009	0.807
Panel B: Decision Making									
Large purchases self, ask partner	178	0.225	0.419	190	0.237	0.426	-0.275	-0.012	1.054
Small purchases household, ask partner	178	0.781	0.415	190	0.847	0.361	-1.636	-0.066	1.085
Medium purchases household, ask partner	176	0.426	0.496	189	0.36	0.481	1.296	0.066	0.844
Large Purchases household, ask partner	178	0.152	0.36	190	0.105	0.308	1.326	0.046	0.694
Visit family of birth, ask partner	178	0.354	0.48	189	0.265	0.442	1.853	0.089	0.747
Visit friends in the village, ask partner	178	0.601	0.491	189	0.577	0.495	0.474	0.024	0.959
Visit family or friends outside village, ask partner	178	0.236	0.426	189	0.238	0.427	-0.048	-0.002	1.009
Join credit association, ask partner	178	0.101	0.302	190	0.126	0.333	-0.76	-0.025	1.249
Partner encouraged to participate outside									
household	178	0.506	0.501	193	0.477	0.501	0.556	0.029	0.943
Partner asks for advice	178	0.416	0.494	193	0.451	0.499	-0.679	-0.035	1.084
Partner keeps from friends	178	0.888	0.317	193	0.876	0.331	0.357	0.012	0.986
Partner restricts contact w\family	178	0.927	0.261	193	0.922	0.268	0.17	0.005	0.995
Partner insists on knowing where she is	178	0.854	0.354	193	0.819	0.386	0.918	0.035	0.959
Partner controls access to health care	178	0.899	0.302	193	0.788	0.41	2.991	0.111	0.876
Partner boasts g-friends	178	0.938	0.241	193	0.922	0.268	0.601	0.016	0.983
Partner threatened eviction	178	0.944	0.231	193	0.891	0.312	1.855	0.053	0.944
Spend own money - Ask Partner	92	2.935	0.248	153	2.941	0.236	-0.199	-0.006	1.002
Panel C: Attitudes towards Women and Violence									

Women should do all chores	419	1.752	0.432	424	1.663	0.473	2.852	0.089	0.949
If paid lobola, wife must obey	419	1.668	0.471	425	1.614	0.487	1.64	0.054	0.968
Wife asks condom, disrespectful	410	1.917	1.459	413	1.835	0.371	1.099	0.082	0.957
Wife asks condom, sleeps around	408	1.811	0.392	413	1.804	0.398	0.269	0.007	0.996
Man has g-friends, must tolerate	420	1.812	0.391	423	1.823	0.382	-0.405	-0.011	1.006
Wife must not divorce	418	1.689	0.463	422	1.690	0.463	-0.018	-0.001	1.00
Ok to refuse sex if not want	416	1.538	0.499	423	1.522	0.5	0.464	0.016	0.99
Ok to refuse sex if no condom	413	1.528	0.5	418	1.5	0.501	0.802	0.028	0.982
Ok to refuse sex if angry for other g-friends	419	1.477	0.5	424	1.434	0.496	1.264	0.043	0.971
Ok to refuse sex if worried about aids	416	1.498	0.501	423	1.428	0.495	2.027	0.07	0.953

Notes: Outcome measures based on survey data collected by Intervention with Microfinance for Gender Equity (IMAGE) in South Africa, a cooperative study between the London School of Hygiene and Tropical Medicine (LSHTM), Wits University in Johannesburg, and the microfinance NGO Small Enterprise Foundation (SEF). Results presented in Kim et al (2009). Estimates based on authors' own calculations of the data from Kim et al (2009). Participants refer to individuals randomly selected to attend program consisting of a set of 10-discussion sessions. Non-Participants refer to individuals who did not attend the program. Comparison columns report mean difference between participant and non-participant groups. Also reported are the t-statistics testing if this difference is distinguishable from zero.

Table 8. Comparison of Sociodemographic Characteristics Between Control and Program Participation Groups (South Africa)

	Non-Participants				Participants			Comparison	
	N	Mean	SD	N	Mean	SD	t	Diff	%Chng
Age	420	42.519	12.594	426	42.077	10.904	0.545	0.442	0.99
Marital Status	420	2.15	1.09	426	2.277	1.049	-1.727	-0.127	1.059
Parity	420	4.417	2.885	425	5.009	2.955	-2.95	-0.593	1.134
Connectedness	426	2.178	1.263	428	2.874	1.383	-7.671	-0.695	1.319
Maximum Schooling	425	1.386	0.572	426	1.458	0.632	-1.739	-0.072	1.052
Total Asset Value	412	4,265.09	7,284.84	421	5,245.02	9,927.12	-1.627	-979.929	1.23
Non-livestock Value	412	3,204.97	6,115.00	421	3,576.25	6,991.39	-0.816	-371.283	1.116
Livestock Value	413	1,057.56	3,139.42	422	1,664.92	5,978.12	-1.843	-607.358	1.574
Type of Toilet	421	2.268	0.485	425	2.191	0.405	2.533	0.078	0.966
Access to Electricity	422	1.218	0.413	425	1.195	0.397	0.816	0.023	0.981
Dwelling Walls Material	422	4.265	1.241	425	4.393	1.306	-1.457	-0.128	1.03
Access to Water	416	2.565	1.162	425	3.226	1.483	-7.204	-0.661	1.258

Notes: Outcome measures based on survey data collected by Intervention with Microfinance for Gender Equity (IMAGE) in South Africa, a cooperative study between the London School of Hygiene and Tropical Medicine (LSHTM), Wits University in Johannesburg, and the microfinance NGO Small Enterprise Foundation (SEF). Results presented in Kim et al (2009). Estimates based on authors' own calculations of the data from Kim et al (2009). Participants refer to individuals randomly selected to attend program consisting of a set of 10-discussion sessions. Non-Participants refer to individuals who did not attend the program. Comparison columns report mean difference between participant and non-participant groups. Also reported are the t-statistics testing if this difference is distinguishable from zero.

Table 9. Estimated Effect of Discussion Sessions on Decision Making and Dispute Resolution Outcomes (South Africa)

	Baseline		Post-Pro	gram
Does not ask husband's permission for:	Non-Participants	Participants	Non-Participants	Participants
Small purchases for herself	0.359***	-0.067	0.200*	0.174
	(0.0626)	(0.0791)	(0.0856)	(0.103)
% change relative to non-participant baseline		-19%	56%	48%
Lawre numbered for own self-door not ask for	0.220***	-0.00302	0.442	0.0945
Large purchases for own self, does not ask for husband's permission	0.228***	(0.09)	0.143	(0.156)
·	(0.0503)	• •	(0.0924)	•
% change relative to non-participant baseline		-1%	63%	41%
Small purchases for the hh, does not ask for husband's	0.672***	0.0495	0.123	0.00542
Permission	(0.068)	(0.0459)	(0.0688)	(0.0807)
% change relative to non-participant baseline		7.40%	18.30%	0.80%
Madium numberes for the blood as not call for	0.251***	0.0021	0.240**	0.222**
Medium purchases for the hh, does not ask for	0.351***	-0.0921	0.240**	0.233**
husband's permission	(0.0522)	(0.0615)	(0.0774)	(0.0928)
% change relative to non-participant baseline		-26.24%	68.38%**	66.38%**
Large purchases for the hh	0.228***	-0.0518	0.0837	0.171
	(0.0503)	(0.0781)	(0.0891)	(0.13)
% change relative to non-participant baseline		-23%	37%	75%
				- 1
Taking children to hospital,	0.520***	-0.0785	0.0618	0.199
	(0.118)	(0.113)	(0.171)	(0.195)
% change relative to non-participant baseline		-15.10%	11.90%	38.30%
Visit Family of Birth	0.352***	-0.0986	-0.0776	0.314
,	(0.097)	(0.108)	(0.136)	(0.177)

% change relative to non-participant baseline		-28%	-22%	89%
Visit Friends	0.491***	-0.0317	0.16	0.124
	(0.0854)	(0.0869)	(0.118)	(0.143)
% change relative to non-participant baseline		-6.46%	32.59%	25.25%
Visits Family and Friends outside the	0.260***	-0.00703	0.0165	0.169
husband's permission	(0.0598)	(0.0814)	(0.0874)	(0.143)
% change relative to non-participant baseline		-2.70%	6.30%	65.00%

Notes: Robust standard errors clustered at the village level are reported in parentheses. Results that are significant at the 0.05 (0.10, 0.01) level are marked with a ** (*, ***). Each row presents the results from a separate regression with the dependent variables listed in each row. Percent changes in panel B are based on comparison to females in the control group prior to treatment. Outcome measures based on survey data collected by Intervention with Microfinance for Gender Equity (IMAGE) in South Africa, a cooperative study between the London School of Hygiene and Tropical Medicine (LSHTM), Wits University in Johannesburg, and the microfinance NGO Small Enterprise Foundation (SEF). Results presented in Kim et al (2009). Estimates based on authors' own calculations of the data from Kim et al (2009). Participants refer to individuals randomly selected to attend 10-series discussion group series. Non-Participants refer to individuals not selected to attend the program.

Table 10. Estimated Effect of Discussion Sessions on Gender Norms and Violence (South Africa)

	Baseli	Baseline		ogram
% who disagree that	non-participant	participant	non-participant	participant
Woman should do most hh chores	1.747***	-0.0766*	-0.133*	0.210***
	(0.0224)	(0.0363)	(0.0562)	(0.0598)
% change relative to non-participant baseline		-4.38%*	-7.61%*	12.02%***
Wife must obey Husband who paid Lobola	1.615***	-0.0599	-0.0473	0.212*
	(0.0250)	(0.0461)	(0.0969)	(0.0951)
% change relative to non-participant baseline		-3.7%	-2.9%	13.1%*
A wife is disrespectful if asks to use a condom	2.149***	-0.0386	1.427*	-1.242
	(0.201)	(0.265)	(0.710)	(0.660)
% change relative to non-participant baseline		-1.8%	66.4%	-57.8%
If wife asks for condom she is unfaithful	2.124***	0.0367	1.287**	-1.093*
	(0.156)	(0.172)	(0.501)	(0.463)
% change relative to non-participant baseline		1.7%	60.6%**	-51.5%*
A man must have many girlfriends; wife tolerate	1.684***	-0.0153	0.0250	0.265
	(0.0994)	(0.110)	(0.0901)	(0.240)
% change relative to non-participant baseline		-0.9%	1.5%	15.7%
Women should never divorce their husband	1.711***	0.0120	-0.0465	0.150
	(0.0421)	(0.0549)	(0.0854)	(0.0886)
% change relative to non-participant baseline		0.70%	-2.72%	8.77%
Married Woman can refuse sex if does not want it	1.494***	-0.0223	-0.0450	-0.141
	(0.0611)	(0.0759)	(0.108)	(0.112)
% change relative to non-participant baseline		-0.01493	-0.03012	-0.09438

Married woman can refuse sex if husband will not wear a condom	1.596***	-0.0199	0.874*	-1.003**
	(0.132)	(0.145)	(0.453)	(0.419)
% change relative to non-participant baseline		-1.2%	54.8%*	-62.8%**
If she is angry because he has other g-friends,	1.395***	-0.0579	0.146	-0.311
married woman can refuse sex	(0.106)	(0.0537)	(0.202)	(0.192)
% change relative to non-participant baseline		-4%	10%	-22%
She worries he might have AIDS, married woman can refuse sex	1.282***	-0.0491	1.017	-1.172
	(0.224)	(0.255)	(0.799)	(0.739)
% change relative to non-participant baseline		-4%	79%	-91%
Ok to beat wife if she refuses to have sex	1.830***	0.0368*	-0.00277	0.000886
	(0.00972)	(0.0184)	(0.00192)	(0.00183)
% change relative to non-participant baseline		2.0%*	-0.2%	0.0%
Ok to beat wife if she asks to use a condom	2.634***	-0.477	0.00632	-0.00740
	(0.195)	(0.291)	(0.00654)	(0.00934)
% change relative to non-participant baseline		-18.1%	0.2%	-0.3%
Ok to beat wife if she is unfaithful	1.724***	0.0150	-0.00257	0.00120
	(0.0367)	(0.0284)	(0.00280)	(0.00282)
% change relative to non-participant baseline		0.87%	-0.15%	0.07%
Ok to beat wife if she disagrees in public	1.924***	-0.502	0.00536	-0.00184
	(0.181)	(0.354)	(0.00658)	(0.00434)
% change relative to non-participant baseline		-26.09%	0.28%	-0.10%

Notes: Robust standard errors clustered at the village level are reported in parentheses. Results that are significant at the 0.05 (0.10, 0.01) level are marked with a ** (*, ***). Each row presents the results from a separate regression with the dependent variables listed in each row. Percent changes in panel B are based on comparison to females in the control group prior to treatment. Outcome measures based on survey data collected by Intervention with Microfinance for Gender Equity (IMAGE) in South Africa, a cooperative study between the London School of Hygiene and Tropical Medicine (LSHTM), Wits University in

Johannesburg, and the microfinance NGO Small Enterprise Foundation (SEF). Results presented in Kim et al (2009). Estimates based on authors' own calculation of the data from Kim et al (2009). Participants refer to individuals randomly selected to attend program consisting of a set of 10-discussion sessions. Non-Participants refer to individuals who did not attend the program.

Table 11. Estimated Effect of Discussion Sessions on Violence and Consumption Levels (South Africa)

	Baseline		Post-Pro	ogram
	non-participant	participant	non-participant	participant
Insult	0.882***	-0.0176	0.0239	0.0309*
	(0.0237)	(0.0104)	(0.0140)	(0.0137)
% change relative to non-participant baseline		-2%	2.71%	3.50%*
Push	0.0915***	0.0112	0.00612	-0.0466**
	(0.00684)	(0.00801)	(0.0117)	(0.0168)
% change relative to non-participant baseline		12.2%	6.7%	-51%**
Has been hit with a fist by partner	0.0782***	0.0129*	0.0157	-0.0371**
	(0.00532)	(0.00550)	(0.00950)	(0.0121)
% change relative to non-participant baseline		16.50%*	20%	-47%**
Has had Forced Sex w Partner	0.0720***	-0.00237	0.0195*	-0.0223
	(0.00799)	(0.00435)	(0.00833)	(0.0164)
% change relative to non-participant baseline		-3%	27.08%*	-31%
Total Violence	0.231***	0.0204	0.0337*	-0.0844***
	(0.0189)	(0.0147)	(0.0161)	(0.0239)
% change relative to non-participant baseline		9%	14.59%*	-37%***

Notes: Robust standard errors clustered at the village level are reported in parentheses. Results that are significant at the 0.05 (0.10, 0.01) level are marked with a ** (*, ***). Each row presents the results from a separate regression with the dependent variables listed in each row. Percent changes in panel B are based on comparison to females in the control group prior to treatment. Outcome measures based on survey data collected by Intervention with Microfinance for Gender Equity (IMAGE) in South Africa, a cooperation between the London School of Hygiene and Tropical Medicine (LSHTM), Wits University in Johannesburg, and the microfinance NGO Small Enterprise Foundation (SEF). Results presented in Kim et al (2009). Estimates based on author's own calculations. Participants refer to individuals randomly selected to attend 10-series discussion group series. Non-Participants refer to individuals not selected to attend the program.