This PDF is a selection from a published volume from the National Bureau of Economic Research

Volume Title: Targeting Investments in Children: Fighting Poverty When Resources are Limited

Volume Author/Editor: Phillip B. Levine and David J. Zimmerman, editors

Volume Publisher: University of Chicago Press

Volume ISBN: 0-226-47581-6 ISBN13: 978-0-226-47581-3

Volume URL: http://www.nber.org/books/levi09-1

Conference Date: September 26, 2008

Publication Date: August 2010

Chapter Title: After-School Care

Chapter Authors: Phillip B. Levine, David J. Zimmerman

Chapter URL: http://www.nber.org/chapters/c11725

Chapter pages in book: (123 - 144)

# **After-School Care**

Phillip B. Levine and David J. Zimmerman

#### 5.1 Introduction

Support for investments in after-school programs is motivated by a few central concerns. Principally, there is a concern that a large number of children end their formal school-day activities and enter a period of time during which they are unsupervised until the time their parents return home from work. As Delaware U.S. Representative Michael Castle stated during a congressional hearing on March 11, 2008, "each afternoon, millions of students around the nation leave school with no place to go because they lack affordable, accessible, after-school opportunities."<sup>1</sup> Providing structured after-school programs to these "latch-key" children during this critical time period, it is argued, would enhance children's physical safety, discourage risky behavior, and—depending on the emphasis of the after-school program—nurture various other desirable outcomes. These benefits might include improved academic outcomes, physical fitness, or artistic creativity.

From the perspective of this volume, after-school programs might then be viewed as a potential investment in poverty reduction if the programs alter outcomes that either directly or indirectly improve the adult labor market outcomes of the participants.<sup>2</sup> Indeed, after-school programs may be regarded as an essential component of a policy framework promoting equal

1. See http://edlabor.house.gov/hearings/ecese-2008-03-11.shtml.

2. After-school care may also impact parent's labor supply, which may impact family income and, hence, children's later outcomes. This link is covered in another chapter in this volume.

Phillip B. Levine is the Class of 1919 Professor and chair of department of economics at Wellesley College, and a research associate of the National Bureau of Economic Research. David J. Zimmerman is a professor of economics and Orrin Sage Professor of Political Economy at Williams College, and a research associate of the National Bureau of Economic Research.

opportunity, as articulated in the annual report of The After-School Corporation (TASC)—a significant funder of after-school programs in New York:

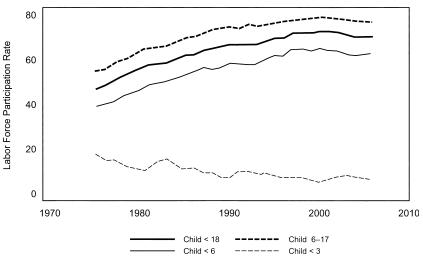
The resources that families with means treat as routine extensions of their kids' education—music lessons, sports, academic help—are out of reach for kids in broad swaths of the city. Kids on the wrong side of the opportunity gap face limited possibilities to develop the talents, skills, breadth of learning that would prepare them for college and careers. (TASC 2007).

Obviously, the merit of this intervention strategy hinges on several key issues. The marginal benefit of participation will likely depend critically on the subset of the child population that elects to participate in the programs. The economic benefits are likely to be greater if participants come from highrisk families or environments than if they come from stable supportive families or environments. After-school programs, generally voluntary in nature, may have a limited effect if the alternative to a formal supervised after-school program is simply supervised care at home and not unsupervised self-care. Further, potential benefits will hinge on the types of programs provided and the impact they have on children's ability to achieve self-sufficiency later in life. Programs emphasizing recreational activities may foster self-esteem or physical fitness but may have a less significant effect on academic performance. Last, it is critical to understand the cost of after-school programs so that the benefits per dollar spent might compare with other interventions competing for scarce funding. Does an investment in after-school care reap high returns in reducing poverty when the participants attain adulthood?

This chapter reviews the literature on after-school programs with an eye to offering advice on whether these programs are likely candidates for an effective antipoverty program. The chapter is organized as follows: in the next section, we discuss the motivation for interest in after-school programs. We then examine some of the main nonexperimental evaluations that have been conducted on "flagship" after-school programs. Next we summarize the evidence on the key experimental evaluations that have been conducted. Finally, we'll discuss the implications of these findings and offer conclusions.

#### 5.2 Background

Over the past three decades, there has been a significant increase in female labor force participation. In 1975, just over half of women with children aged between six and seventeen were active in the labor force. For women with children under the age of six, the participation rate was just under 40 percent. By 2006, almost 80 percent of women with children aged six to seventeen were active in the labor force, and 63 percent of mothers with children six years or younger were working (U.S. Bureau of Labor Statistics 2007). These trends, shown in figure 5.1, have implications for the care of



Labor Force Participation by Presence and Age of Youngest Child

Fig. 5.1 Trends in female labor supply

Source: Women in the Labor Force: A Databook, September 2007.

children when parents are at work. There is a large literature considering the provision of child care for younger children, but less research has been done on the impact of different child care arrangements for school-aged children (see chapter 3 in this volume). Data from the Survey on Income and Program Participation, administered by the U.S. Census Bureau, indicate that roughly 14 percent (or 5.2 million) of children between the ages of five and fourteen were spending time in "self-care" on a regular basis during 2005 (U.S. Census Bureau 2005). Rates of self-care rise with the age of the child and are highest for women who are windowed, separated, or divorced (19.5 percent) and for those employed full time (18 percent). The distribution of regular child care arrangements is shown in figure 5.2.

Concerns over children being unsupervised during the after-school time period of roughly 3 p.m. to 6 p.m. are supported by data on the temporal incidence of crime. Figure 5.3 shows that violent crimes, sexual assault, and aggravated assault by juveniles show a distinct peak during the after-school hours (cf. Fox and Newman 1997). Trends for nonstudents (not shown) do not show this peak. After-school care, when appropriately supervised, would then hold the potential to provide children with a safe environment during the after-school hours and reduce the odds that they engage in various crimes. Beyond safety, after-school programs are often suggested as a way to help students improve their academic performance, reduce risky behavior such as drug use or sexual activity, or to enhance their social and emotional well-being (cf. Catalano et al. 1998; Durlak and Weissberg 2007).

This suggests that a prima facie case can be made for the provision

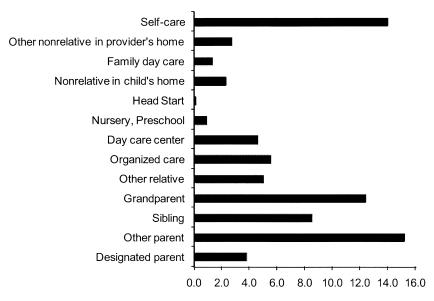
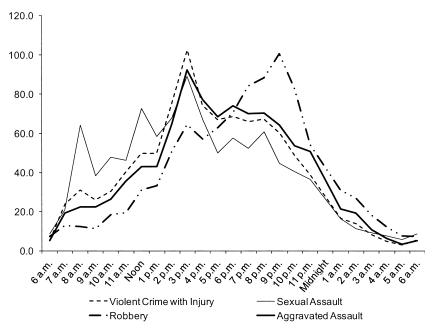


Fig. 5.2 Child care arrangements of grade-schoolers 5–14 years old living with mother

Source: "Who's Minding the Kids" 2005 data, U.S. Bureau of the Census.



**Fig. 5.3** Juvenile crime, offenders per 1,000 offenders in age group by time of day *Sources:* Snyder and Sickmund (2006); U.S. Department of Justice (2006).

of after-school programs of some sort. The federal role in this endeavor comes primarily through the 21st Century Community Learning Centers (21CCLC) program, which is the only federal funding source, directed solely at after-school programs. The program, which began in 1998, is described as follows by the U.S. Department of Education:

This program supports the creation of community learning centers that provide academic enrichment opportunities during non-school hours for children, particularly students who attend high-poverty and lowperforming schools. The program helps students meet state and local student standards in core academic subjects, such as reading and math; offers students a broad array of enrichment activities that can complement their regular academic programs; and offers literacy and other educational services to the families of participating children. (http://www2 .ed.gov/programs/21stcclc/index.html)

Funds from the 21CCLC program are granted on a competitive basis by the U.S. Department of Education to state education agencies, who then grant funds on a competitive basis to eligible organizations. Each state, therefore, funds a variety of programs with these funds.

The 21CCLC program began with \$40 million in appropriations in 1998. Funding rose rapidly to \$453 million in 2000 and then to approximately \$1 billion in 2002. Funding has remained roughly steady in recent years; however, pressure for reductions in spending have recently mounted. Figure 5.4 shows the trends in funding since the programs inception with predicted appropriations inserted for 2009.<sup>3</sup> Beyond federal funding, after-school programs may receive funding from state and local governments, private foundations, businesses, and fees. Funding from a variety of these sources is common.

## 5.3 Evaluations

The Harvard Family Research Project provides a national database on a large number of evaluations of after-school programs.<sup>4</sup> Evaluations may be for a particular (singular) program or for a group of programs. Of the roughly 150 evaluations that are reviewed, only 9 programs that were classified as either "after-school," "comprehensive," or "mentoring" were evaluated

<sup>3.</sup> There are a few other federal programs that support after-school programs, though to a lesser extent. Snacks served at after-school programs may qualify for reimbursement from the U.S. Department of Agriculture (USDA). The Child Care and Development Fund may be used by states to provide after-school care. Further, Temporary Assistance for Needy Families (TANF) funds may be used to support after-school programs if they meet the programs requirements. Government support for childcare, however, is minimal. Indeed, only 4.1 percent of children under the age of fifteen received support from a federal, state, or local government agency, or a welfare office in 2002 (U.S. Census Bureau 2002).

<sup>4.</sup> See http://www.hfrp.org/.

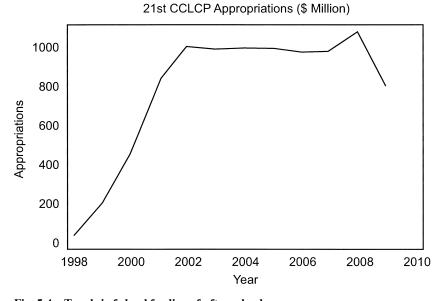


Fig. 5.4 Trends in federal funding of after-school programs *Sources:* http://www.ed.gov/about/overview/budget/statetables/index.html and http://www. afterschoolalliance.org/21stcclc.cfm. *Note:* 2008–2009 are estimated.

using an experimental design.<sup>5</sup> The remainder utilized either a quasi- or nonexperimental framework for their evaluation. This highlights the fact that there is a limited research base from which to draw in forging an assessment of the efficacy of after-school programs.

### 5.3.1 Nonexperimental Evaluations

Nonexperimental evaluations of particular programs typically contrast the outcomes of participants and "similar" nonparticipants. These comparisons may utilize a regression framework with "program participation" or "self-care" specified as an independent variable or may simply compare the outcomes of participants to those of a set of nonparticipants who are selected for their similarity in terms of age, gender, prior grades, and so on. The principal empirical task facing these studies is selection bias; that is, participants and nonparticipants may differ in a myriad of ways—some of which (e.g., parental concern, child's academic motiva-

<sup>5.</sup> These programs include the 21st Century Learning Centers—national evaluation, Across Ages Program, Children's Aid Society Carrera-Model Teen Pregnancy Prevention Program, Louisiana State Youth Opportunities Unlimited Summer Program, Quantum Opportunities Program, Woodrock Youth Development Project, Big Brothers Big Sisters of America Program, and the Howard Street Tutoring Program. Some of these programs are significantly more comprehensive than most after-school programs or are only tangentially targeted at academic enrichment.

tion, etc.) may be important predictors of participation and performance but may be unobservable to the researcher. Selection may bias the effects of program participation up or down depending on its nature. For example, suppose children left in self-care are from homes that, on average, place less emphasis on academic achievement. If these children perform more poorly on a reading test than children in supervised care, it may have little to do with "self-care" per se and more to do with other aspects of the child's home environment. Alternatively, parents may only opt for self-care if their children are particularly responsible. In that case, the self-care children may actually outperform children in supervised settings. But the superior performance may have nothing to do with the particular child care option selected. An experimental protocol, with random assignment into the program, on the other hand, provides the necessary control that participants and nonparticipants should be similar, on average, except for their participation in the program. Including a variety of control factors in a regression model may not capture these unobservable differences (c.f. Vandell and Corasaniti 1988; Posner and Vandell 1999). Aizer (2004) makes a serious attempt to address these issues by using a family fixed effects model that contrasts siblings who have experienced different child care histories. She finds that adult supervision reduces a range of risky behavior including drug use or school attendance. This estimation strategy, as she notes, would produce biased estimates if "the decision to allocate time to certain children within the family is correlated with the child's propensity to engage in negative behavior" (Aizer 2004, 1840). Aizer provides some simple tests for this possibility, but they cannot rule out the possibility of selection.

## 5.3.2 Meta-Analyses

A variety of studies attempt to synthesize the large and conflicting literature on after-school programs (cf. Fashola 1998; Eccles and Templeton 2001; Redd, Cochran, and Moore 2002; Scott-Little, Hamann, and Jurs 2002; Miller 2003; Catalano et al. 1998; Lauer et al. 2006; Durlak and Weissberg 2007; Little, Wimer, and Weiss 2008). These reviews suffer from a common problem: how can studies of varying credibility be aggregated to form a conclusion? These syntheses often combine evaluations that are scientifically credible with studies that are not methodologically compelling-sometimes then using the results to conduct further evaluations on what program features are likely to be important in constructing an effective program. Clearly, the weights placed on the validity of the various evaluations will play a critical role in any conclusions that are drawn, making a clear synthesis of the literature difficult to accomplish. One survey, for example, limits the population of studies considered to those with "effects demonstrated on behavioral outcomes." Studies with "no effect" effectively get a weight of zero in the analyses (Catalano et al. 1998). Fashola, in her study of thirtyfour programs concludes: "Our review shows that research on after-school programs is at a very rudimentary stage. Few studies of the effects of afterschool programs on achievement or other outcomes meet minimal standards of research design" (Fashola 1998, 54). Scott-Little, Hamann, and Jurs, in a comprehensive survey of the literature, note that most existing evaluation studies "were published outside of peer-reviewed journals" and that "few programs have utilized experimental designs, a problem common in educational research" (Scott-Little, Hamann, and Jurs 2002, 410–12). Of the thirty studies used in Lauer et al. (2006) to investigate the effect of outof-school time programs on improving reading, only four are published in peer-reviewed journals (Lauer et al. 2006). Miller notes that one reason for this shortage of credible information is that the "standards of rigorous scientific research require resources that are not available to most providers" (Miller 2003, 85).

## 5.3.3 Flagship Nonexperimental Evaluations

Perhaps the best-known and largest scale nonexperimental evaluations are those done for the Los Angeles' Better Educated Students for Tomorrow (LAB) program and for programs conducted by The After-School Corporation (TASC).

#### Los Angeles' Better Educated Students for Tomorrow (LAB)

The LAB program, a partnership between the City of Los Angeles, the Los Angeles School District, and the private sector, is a comprehensive school-based after-school program targeted at children aged five to twelve years old. The program began in 1988 and now has over 100 sites located primarily in high-risk, low-income areas throughout the City of Los Angeles. The program provides children with homework help, recreational activities, snacks, and a variety of enrichment programs through to 6 p.m. each weekday. A brief description of the program and its evaluations can be found in table 5.1. The first evaluation used a nonrandom sample and contrasted a set of outcomes for eighty program participants to those for sixty-six comparison group members who were selected based on similarity in age, family income, and education of their parents, and their parent's willingness to let them participate in the evaluation (Brooks, Mojica, and Land 1995). The authors note, however, that the "lack of comparability between the control and program children can only in part be compensated by statistical adjustments" (7). They also indicate a concern about "the representativeness of these groups." The results are difficult to interpret as no statistically significant differences in improvements in math, reading, composition, social studies, or science were found until the sample was adjusted to remove "outliers." As noted in Blau and Currie (2004), "from the pattern of the results, it appears that the effect of deleting these outliers was to raise the mean scores of the LA's Best kids relative to the controls" (58). There were, however, posi-

tive effects on attitudinal effects such as feeling "safer during school" and "[liking] school more this year than last year." A second larger study (n = 19,322) compared participants to nonparticipants controlling for ethnicity, gender, language proficiency, eligibility for free or reduced school lunch, and disability status. Participants were differentiated based on their participation (high, medium, low) in the program (Huang et al. 2000). The evaluation showed improvements in standardized tests in math, reading, language arts, and attendance. Differences in grades, however, disappeared by grades eight and nine. Other work considering the LAB program describes the evidence on academic achievement as "uneven" while reporting reductions in criminal behavior by program participants (Goldschmidt, Juang, and Chinen 2007). Importantly, the design utilized in these studies leaves open the possibility that unobserved characteristics that lead the students into the program could be the causal factors behind any differences in outcomes. Further, it is possible that the selection issues are strongest for those students who persist in the program. If, for example, students with more supportive family backgrounds are those that exhibit the most regular attendance, then what might be regarded as a "dosage" effect is really the result of stronger selection effects. Huang et al. (2000) recognize this possibility, noting "it may be that high-level attenders do so because they and their parents are more highly motivated, and this interest transfers to achievement. But it is equally likely that coming to school and to the LA's Best program regularly is the reason for good performance and persisting impact subsequent to leaving LA's best" (10). Unfortunately, the research design does not allow us to distinguish between these possibilities. Other research, however, suggests that students with riskier profiles are more likely to drop out of after-school programs (Weisman and Gottfredson 2001). This suggests that program attrition may taint comparisons using high-level attenders with selection bias.

# The After-School Corporation (TASC)

The After-School Corporation is a nonprofit organization that began in 1998 and by 2003 spent almost \$100 million supporting 50,000 students in 242 after-school programs in New York—with 186 of the projects located in New York City. Programs are typically located in schools serving a highfraction of "at-risk" students. The programs place emphasis on homework assistance, academic enrichment, reading, fitness and sports, artistic development, and life skills. The After-School Corporation's objective has been described as follows:

TASC's mission, in effect, calls for it to demonstrate that high-quality after-school programs can be created, operated, and sustained in partnership with public schools and with other public and private partners. A central proposition of this mission is that after-school programs can attract significant numbers of children on a regular basis and can offer these children important developmental opportunities, all at no

	Review of evidence				
Study	Intervention	Evaluation design	Sample	Outcomes	Effects
Brooks, Mojica, and Land (1995)	Brooks, Mojica, and Los Angeles's Best Land (1995) After-School Program	Comparison group design.	Selected nonexperimental studies Non-random sample. Program participants (n = 80 in year 1, n = 69 in year 2) were in 5th and 6th grades with $2 +$ years in program. Comparison group (n = 66 in year 1, n = 58 in year 2) was	Grades in math, reading, composition, social studies, and science. Safety.	No significant effect. Improved sense of safety.
			similar in terms of age, family income, age, and education of parents, but with $<3$ months in program.	Enjoyment of school and other attitudinal measures.	Improvement in several attitudinal areas.
Huang et al. (2000)	Los Angeles's Best After-School Program	Multiple regression. Controls include ethnicity, gender,	Non-random sample. Program participants in grades $2-5$ (n = 4,312) and schoolmate nonparticipants (n = 15,010). Participants	Comprehensive Test of Basic Positive effect (increases with Skills and Stanford-9 participation). Achievement Test in reading,	Positive effect (increases with participation).
		language pronciency status, eligibility for free/ reduced lunch, and disability status.	divided into nign (72% days present), medium (26–74% days present), and low (<26% days present) levels of participation.	matn, and tanguage arts. School absenteeism.	no significant effect by grades 8 and 9.
Reisner et al. (2004) The After-School Corporation (TAS	The After-School Corporation (TASC)	Multiple regression. Controls include baseline test scores, family income cendar race and	Data collected for over four school years from ninety-six TASC after-school projects and their host schools in New York City with 52,000 after- school Particinants and 91 000 enridents who user-	Math.	<ul> <li>+.06 sigma after 1 year, +.42 sigma after 2 years; active participants: +.13 sigma after 1 year + 70 sigma a fter 7</li> </ul>
		eligibility for specialized educational services.	enrolled in TASC hot schools but not participating in TASC projects.	Reading.	years. No significant effect.

No significant effect. Increased for treatment students. Fewer treatments (2.5% vs 7.1%) felt "not at all safe" after school. No significant effect. Treatment higher in second year. More behavioral problems with treatment students.	No significant effect. Statistically significant gains.
Second year results (note: participant and intent-to- treat effects are similar). Frequency of self-care. Maternal employment, reading test-score (SAT-9), English grade, math grade, science and social science grades. TV viewing time, homework completion, attendance. Behavioral problems. Sense of safety. Frequency of self care. Math, English, or science grade. School absences.	Word recognition. Basal word recognition and spelling.
Selected experimental studiesScond year results (note: participant and intent-to- based on random assignment of students from twelve school districts and twenty-six centers that had excess demand for the programs in 1999. First had excess demand for the programs in 1990.Scond year results (note: participant and intent-to- treating test-score (SAT'9) English grade, math grade for five districts. Second cohort (2001- 2001) had treatment n = 693 and control n = 584 for five districts. Test scores administered at days/week for students continuing into second grades. TV viewing time, for five districts. Test scores administered at days/week for students continuing into second grades. TV viewing time, frequency of self care. from two-parent families and had higher baseline math, English, or science grade.Middle exclosed sample of program participants (n = 1782) and a matched sample of nonparticipants (n = 2482). Participants in second year had more cucated mothers. Extensive controls.	Bottom 1/3 of 2nd and 3rd grade readers identified by teachers. Students are ranked based on several reading tests administered by outside evaluators and ranked from high to low. Students with similar rank are randomly assigned to program or control groups. Two years evaluated. Treatment: $n = 30$ , control: $n = 30$ . Students are from a low-socioeconomic status school.
Elementary school: experimental. Middle school: comparison group.	Experimental.
21st Century Community Learning Centers Program	Howard Street Tutoring Program
James-Burdumy et al. (2005)	Morris, Shaw, and Perney (1990)

(continued)

Table 5.1	(continued)				
Study	Intervention	Evaluation design	Sample	Outcomes	Effects
Hahn, Leavitt, and Aaron (1994)	Quantum Opportunity Experimental Program (QOP)	Experimental.	Twenty-five students from each site were randomly selected to participate in the program from 9th–12th grade. Targeted at disadvantaged families. Launched in ifve sites: Philadelphia, Milwaukee, San Antonio, Saginaw, and Oklahoma City.	High-school graduation rate. Drop out of school. Pursue post-secondary education. Attend a four-year college. Participants less likely to become teen parents (24% vs. 38%; p<01). Trouble with police.	Higher for participants (63% vs. 42%; $p<.01$ ). Participants less likely to drop out (23% vs. 50%; $p<.01$ ). Participants more likely (42% vs. 16%; $p<.01$ ). Participants more likely (18% vs. 5%; $p<.01$ ). Participants more likely (18% vs. 5%; $p<.01$ ). Participants more likely (18% vs. 9%; $p<.01$ ).
Maxfield et al. (2003)	doy	Experimental.	Demonstration evaluation in seven sites conducted by U.S. Department of Labor and the Ford Foundation between 1995–2001. Single cohort of 580 minth grade in 9th grade program participants and 489 controls. Sites included six inner-city sites and one rural community. There were 100 youth participants in four sites, 80 in one site, and 50 in two sites.	Achievement test scores, grades, high school graduation rates, or behavioral issues.	No significant effect.

Participants no more likely to graduate from high school or engage in post-secondary education or training. No impact on earnings or employment.	No significant effect. Significant beneficial impact. Grade effect was .08 ( $p<.1$ ; both genders). Grade effect was .17 ( $p<.05$ ; girls).
High school graduation or postsecondary education. Earnings or employment.	Stealing, damaging property, hours spent on homework, hours spent reading. Initiating drug use, hitting another person, perceived ability to complete homework, skipping school/ class, lying to parents. Grades.
Follow up of U.S. Department of Labor and Ford Foundation study. Participants aged twenty-three and twenty-five years old.	Sample includes youth aged ten-sixteen (more than half minority) from eight sites with excess demand. Agencies were among largest in <b>BBBS</b> organization. Students randomly assigned to treatment ( $n = 571$ ) or to control (a waiting list where they remained for the study duration; $n = 567$ ) were surveyed. At one-year follow-up survey, samples were treatment $n = 487$ and control $n = 472$ .
Experimental.	Experimental
doy	Big Brothers Big Sisters of America (BBBS)
Schirm, Stuart, and McKie (2006)	Tierney, Grossman, and Resch (1995)

Herrara et al. (2007) BBS Fourth through 9th graders; 565 treatments, 574 controls. Academic performance. Academic performance was .11 points higher (on 1–5 scale) for treatments at one-year follow-up; impacts largely disappeared at 15-month follow-up.

out-of-pocket cost to participants or their families. Finally, according to this mission, these programs and the opportunities they offer can increase the likelihood that participants will succeed in school and in life generally (Reisner et al. 2004, 2).

Several evaluations of TASC have been conducted by Policy Studies Associates (PSA) (c.f. Reisner et al. 2002; Reisner et al. 2004). An evaluation conducted in 2003 by PSA summarized impacts for 96 TASC projects over four school years. The analyses employed a regression based approach including a large number of covariates including baseline test scores, family income, gender, race, and eligibility for special education services. The report argues that inclusion of baseline test scores and baseline attendance measures should control for any self-selection bias in estimates for grade and attendance, respectively. This assumption is true only if the factors generating self-selection are constant over time. If, for example, a child's family actively decided to place more emphasis on education and that emphasis included after-school participation, then selection bias would still be present. The evaluation further distinguished between regular and "active" participants who attended at least 60 percent of the possible days and attended at least sixty days during the school year. Estimates for reading and math achievement tests were calculated for two separate years for children in grades three to eight. Math test gains were not statistically significant in the first year but rose by .42 "standardized scale points" in the second year. Gains were higher still for "active" participants-reporting gains of .79 standardized scale points in the second year. Again, reliance on evidence for "active" participants relies on selection not dictating the degree of participation. Interestingly, no significant gains were found for reading tests. School attendance, after two-years, was approximately half a day more per year for the participants. And, similar to the LAB study, TASC participants report improvements in various attitudinal measures. Participants, for example, are show an increased likelihood in claiming they "like school more" than nonparticipants.

# 5.3.4 Experimental Evaluations

# 21st Century Community Learning Centers (21CCLC) Programs

Given the problematic nature of interpreting evaluation evidence gathered in a nonexperimental setting, it is important to investigate evidence generated from an experimental design. Certainly the most influential of the experimental studies is a study done of the 21st Century Community Learning Centers Program (21CCLC) conducted by Mathematica Policy Research (James-Burdumy et al. 2005; James-Burdumy et al. 2007). The 21CCLC study had two components. First was a study of elementary students based on a random assignment of students from twelve school districts and twenty-six

program centers that had excess demand for their programs in 1999. These schools were not regarded as nationally representative of programs serving elementary school students. The excess demand allowed the use of random assignment in admission to the program to create treatment and control groups for two cohorts.<sup>6</sup> Test scores were administered at the baseline for both treatments and controls. Importantly, this study considered the child care arrangements of students assigned to the control group. This allowed the researchers to observe the extent to which those students randomly denied access to the after-school program ended up in "self-care." The results were considerably less favorable than those frequently cited for the nonexperimental evaluations. While the programs were serving mostly low-income schools, treatments did not differ from controls in frequency of self-care, maternal employment, reading test scores, math grades, English grades, science or social science grades, TV viewing time, homework completion, or attendance. There were positive benefits measured for in English and science for low baseline students. Further, behavioral problems were higher for the treatment students. And treatments were more likely to report feeling "not at all safe" after school. A nationally representative, but nonexperimental, evaluation of 4,264 middle school students with 1,782 in 21CCLC programs—using controls similar to those used in the TASC study-also found no impact on selfcare, math, English, or science grades. Social studies grades were higher in the second year, and school absences were lower for the participants. Again, behavioral problems were higher for program participants.

Clearly, these results offer a very different picture of after-school efficacy than the nonexperimental studies. Indeed, rather than observing latch-key care for the controls, a full 75 percent of controls were home with a parent after school. Only 1 percent were in self-care three or more days per week. Not surprisingly, a variety of criticisms have been launched against this influential study (cf. Bissell et al. 2003; Dynarski et al. 2003). Kane (2004) provides an excellent summary and evaluation of the merits of the various criticisms. One possible explanation for the lack of significant impacts is that attendance rates at the 21CCLC programs were quite low with students participating only one to two days per week (Kane 2004). This participation was lower than that at the TASC sites where elementary school participation averaged almost four days per week. This suggests that the "treatment" being considered was not very strong. Second, it is apparent that most of the students electing to participate were not latch-key children. The alternative to after-school supervision was most often parental care, which might well provide similar impacts on risky behavior or academic enhancement. Third, the sample size may not have been adequate to identify a statistically

<sup>6.</sup> For the 2000 cohort, there were 589 students in the treatment group and 384 in the control group. For the 2001 cohort, there were 693 students in the treatment group and 666 in the control group.

significant effects on test scores. It is important to distinguish between "no effect" and an inability to reject the null hypothesis of "no effect." Kane points out that the typical gain in standardized reading test scores between the fourth and fifth grades is approximately a third to a half a standard deviation. If after-school programs are regarded as adding an additional hour of time on task each day (and assuming an attendance rate of 100 percent), that would imply an addition of approximately one-sixth of academic time each day. Assuming after-school academic time impacts learning in the same fashion as time spent during the regular school day, we'd expect an impact on the order of .05 to .08 standard deviations. The sample size established for the 21CCLC evaluation, however, was set to capture effects only as small as .20 standard deviations (Kane 2004).

#### Other Studies

Other experimentally structured studies have offered somewhat more positive results. A good example of a small scale intervention is provided by the Howard Street Tutoring Program (Morris, Shaw, and Perney 1990). Unlike the multisite evaluations discussed in the preceding, this is a careful evaluation of a single program. The Howard Street program began in 1979 and had adult volunteers working after school one-on-one with low achieving second and third grade readers all attending a poor inner-city school. The mentors met with the students for 1.5 hours after school twice each week and followed a structured lesson with emphasis on contextual reading, word study, writing, and reading to the child. Thirty students each were randomly assigned to the treatment and control groups. The program showed improvements in the children's reading with "a one-half year difference in reading achievement between the tutored and comparison group" being generated by "50 hours per child of well-planned, closely supervised one-to-one tutoring" (Morris, Shaw, and Perney 1990, 146).

While the Howard Street program employed a simple strategy for improving students outcomes other programs have offered significantly more comprehensive interventions. The Quantum Opportunities (QOP) program is a good example of a program that is comprehensive in nature and that was evaluated using an experimental protocol (Hahn, Leavitt, and Aaron 1994). The QOP program was a multiyear program—beginning in the ninth grade—that included homework help, tutoring, life and family skills counseling (including counseling on alcohol and drug abuse, sex, and family planning), a significant community service requirement, and "meaningful relationships with adults... without fear of having bonds abruptly severed when the programs ended" (Hahn, Leavitt, and Aaron 1994, 3). In addition, students received financial incentives to encourage them to persist in the program. It is important to realize that while QOP was significantly more comprehensive than a generic after-school program, it did incorporate regular program activities from 3 p.m. to 6 p.m.

A pilot study of QOP was launched in 1989 in five sites with twenty-five students from disadvantaged families each being randomly assigned to the treatment or control groups. The results, pooled for the five sites, found significant improvements in high school graduation rates (63 percent for the treatments versus 42 percent for the controls), reduced drop out rates (23 percent versus 50 percent) and higher rates of college attendance (18 percent versus 5 percent for four-year colleges). Further, participants were less likely to become teen parents and had "less trouble with the police." It is noteworthy that a careful reading of the report shows that the statistically significant pooled results were driven largely, though not exclusively, by results from one of the implementation sites (Philadelphia). Indeed, at the Philadelphia site, over three-quarters of the participants completed high school with 72 percent of those who graduated from high school attending a postsecondary educational institution. Only 8 percent of the treatments dropped out of high school compared to 44 percent of the controls. Other sites showed positive-though often not statistically significant results. The evaluation report attributed the success in Philadelphia to its ability to create a "consistent group identity and design tangible program services to support QOP members throughout their high school years" (Hahn, Leavitt, and Aaron, 16). Based on enthusiasm for the results of the pilot project, a larger scale demonstration—with 580 participants and 489 controls—of QOP was conducted in seven sites by Mathematica Policy Research (Maxfield et al. 2003) and funded by the U.S. Department of Labor and the Ford Foundation. Participants were virtually all African American or Hispanic and entered the program when they were fourteen years old. The evaluation showed heterogeneity across sites in the implementation of the QOP model. Programs sometimes deviated from the intended QOP model in terms of the depth of mentoring or the hours of community service, for example. While some elements of the program were diluted relative to the programs goals, it was still regarded by "school administrators, faculty, and CBO managers [as the] most intensive program they had ever encountered" (Maxfield et al. 2003, 54). Unfortunately, the demonstration reported little in the way of program impact. In particular, there were no differences between the treatment and control groups in achievement test scores, grades, high school graduation rates, or behavioral issues in school. These disappointing findings may be caused by deviations from the intended intervention, the depth of the academic disadvantage of the participants, or the larger size of the programs (Milton S. Eisenhower Foundation 2005). These concerns, of course, raise questions about the scalability of such comprehensive interventions as well as their efficacy in serving highly disadvantaged populations.

The fourth and final report on QOP by Mathematica Policy Research (Schirm, Stuart, and McKie 2006) measures impacts when most of the participants are between the ages of twenty-three and twenty-five years old. This report echoes earlier reports concluding that QOP did not increase the likelihood that participants had higher grades or achievement scores, were no less likely to engage in risky behaviors, and were not more likely to graduate from high school or engage in postsecondary education or training. In addition, there was no impact on employment or earnings in this latest follow-up. There was some evidence that participants who were fourteen or younger when they entered ninth grade may have benefited from participating in the QOP program. This subgroup of younger participants were 7 percentage points more likely to graduate from high school (significant at the 10 percent level). Similar to the earlier evaluations, QOP's impacts were found to vary significantly across sites.

Mentoring, a critical component of the original QOP pilot, has been shown to generate positive results in an evaluation of the Big Brothers Big Sisters Program (Tierney, Grossman, and Resch 2000). In this communitybased mentoring program, children aged ten to sixteen were matched with carefully screened voluntary mentors. The majority of these children were from "relatively poor households"—44 percent reported that their family had received welfare. Participants met with the mentors at least two to four times each month for between two and five hours per meeting. A waiting list of interested youth created the opportunity to randomly assign applicants into treatment and control groups. The data used for the analyses contained 959 youth, with 487 treatments and 472 controls. At the time of the evaluation, program participants had had participated in the program for, on average, one year. The average participant was about twelve years old.

Comparing outcomes for the two groups eighteen months later showed statistically significant reductions in the initiation of drug abuse (-45.8 percent) and an improvement in grades (+.08). The grade improvement was largely driven by a .17 grade point increase in grades for the female participants. Participants also reported skipping about one-half fewer days of school. No statistically significant impact was found on, stealing, damaging property, or hours spent doing homework or reading. The cost per participant was \$1,000 in 1992 (or \$1,480 in 2007\$).

The promising results found for community-based mentoring programs have led to a variety of school-based mentoring programs. In the schoolbased programs, mentors are paired with students whom they typically visit in or after school for an hour a week. A study by Public/Private Ventures conducted an experimental evaluation of the Big Brothers Big Sisters school-based mentoring system (Herrera et al. 2007). The study involved seventy-one schools, ten Big Brother Big Sister Agencies, and 1,139 students in grades four through nine. A total of 565 students were randomly assigned to the treatment group and 574 to the control group. A significant portion of the participants were economically disadvantaged, with 60 percent of the participants receiving free or reduced lunch during the first year of the study. About half of the students were identified as experiencing academic difficulties. The mentors were typically younger than in community based mentoring. About half of the mentors were eighteen years old or younger, with 72 percent being female. A little under a half were currently enrolled in high school. Further, only 27 percent of the mentors reported spending "a lot or most" of their time on tutoring or homework help.

At the end of the first year, participant's academic performance had risen relative to the controls. Improvements were seen in Written and Oral Language, Science, and in the Quality of Class Work and Number of Assignments Completed. Overall, academic performance increased by .11 points on a 1 to 5 scale. Participants were also less likely to skip school or engage in Serious School Misconduct. Improvements were not concentrated on any particular gender, grade, race, or ethnicity subgroups in the treatment population. A follow-up at fifteen months suggested that about half the children discontinued mentoring in their second year. For those children, the academic benefits seen at twelve months follow-up, only about half of the treatments were receiving mentoring. The academic gains that had been seen at the first follow-up had now largely disappeared. Indeed, academic performance at the start of the second school year for students who continued mentoring into the second year was not generally statistically different than the controls, though this may have been because the follow-up occurred early in the second school year and most had not met with their mentors over the summer.

#### 5.4 Discussion and Extensions

Forging a simple assessment of the efficacy of after-school programs is difficult. Rob Hollister, in a survey of several evaluation studies states: "In short, in response to the question . . . what do we know about what works— our answer has to be: *not much*" (Hollister 2003, 12). We concur with that assessment. The current literature on after-school programs raises serious concerns about selection bias. This concern makes it difficult to draw lessons from the prevailing nonexperimental evaluations of flagship program or from programs evaluated using comparison groups. The concern about selection is likely endemic in programs that are voluntary in nature.

While the experimental evidence helps mitigate concerns about selection, a careful reading of this evidence suggests several other possibilities for why the estimated impacts on academic achievement may be muted. First, programs may pay limited attention to academic goals. If the primary focus of an after-school intervention is physical exercise or recreation, then impacts may not be seen in the academic domain. This would also be the case if the time spent on academics was limited. Further, as noted by Kane (2004), the effects may be too small to detect using the sample sizes selected. Another concern is that control groups gathered from overenrolled programs may have reasonably good after-school care alternatives compared to the treatment program. If, as seems to be the case, the controls are not simply "home alone," then we might not expect to see differential impacts on academic outcomes. More generally, program effects, may be small if the control population is relatively privileged (as in the 21CCLC program) or of the treatment group is extremely disadvantaged (as in the QOP demonstration). In the first case, the counterfactual may not differ much from the treatment. In the second case, after-school programs may not be sufficient to overcome other disadvantages. It is also worth noting that benefits from noncognitive outcomes may be exist. Several studies we've reviewed show improvements in various attitudinal measures. Students, for example, may have an improved enthusiasm for school. While this may not translate into any measureable effect on grades, it may provide benefits that support their future odds at achieving self-sufficiency. Recent work by James Heckman suggests that these noncognitive benefits may be substantial.

Of course, these possible explanations for the no-effect finding are speculative. It is also possible that there is simply no effect. More research is needed to investigate whether the concerns raised are substantive. To that end, the evaluation of after-school programs would benefit from something of a "model evaluation" much like that of the Perry Preschool Project evaluation (Belfield et al. 2006). It would be useful to have an upper bound on what benefits a "high-end" after-school program might provide. It would also be useful to gauge the effect for participants of varying degrees of depravation.

# References

- Aizer, Anna. 2004. Home alone: Supervision after school and child behavior. *Journal* of Public Economics 88:1835–48.
- Belfield, Clive R., Milagros Nores, Steve Barnett, and Lawrence Schweinhart. 2006. The High/Scope Perry Preschool Program: Cost-benefit analysis using data from the age-40 follow-up. *Journal of Human Resources* 41 (1): 162–90.
- Bissell, Joan S., Christopher Cross, Karen Mapp, Elizabeth Reisner, Deborah Lowe Vandell, Constancia Warren, and Richard Weissbourd. 2003. Statement Released by Members of the Scientific Advisory Board for the 21st Century Community Learning Center Evaluation. http://www.gse.harvard.edu/hfrp/content/projects/ afterschool/resources/21stcclc\_statement.doc.
- Blau, David, and Janet Currie. 2004. Preschool, day care, and after-school care: Who's minding the kids. NBER Working Paper no. 10670. Cambridge, MA: National Bureau of Economic Research.
- Brooks, Pauline, Cynthia Mojica, and Robert Land. 1995. Final evaluation report. Longitudinal study of LA's best after-school education and enrichment program, 1992–94. http://www.cse.ucla.edu/products/misc.html.
- Catalano, Richard F., M. Lisa Berglund, Jeanne A. M. Ryan, Heather S. Lonczak, and J. David Hawkins. 1998. Positive youth development in the United States: Research findings on evaluations of positive youth development programs. Seattle, WA: Social Development Research Group, University of Washington.

- Durlak, Joseph, and Roger Weissberg. 2007. *The impact of after-school programs that promote personal and social skills.* Chicago: CASEL.
- Dynarski, Mark, Mary Moore, John Mullens, Philip Gleason, Susanne James-Burdumy, Linda Rosenberg, Carol Pistorino, Tim Silva, John Deke, Wendy Mansfield, Sheila Heaviside, Daniel Levy. 2003. When schools stay open late: The national evaluation of the 21st Century Community Learning Centers Program. Washington, DC: U.S. Department of Education, Office of the Under Secretary.
- Eccles, Jacquelynne S., and Janice Templeton. 2001. Community-based programs for youth: Lessons learned from general developmental research and from experimental and quasi-experimental evaluations. Urban Seminar on Children's Health and Safety. John F. Kennedy School of Government, Harvard University.
- Fashola, Olatokunbo. 1998. Review of extended-day and after-school programs and their effectiveness. Baltimore, MD: CRESPAR.
- Fox, J. A., and S. A. Newman. 1997. After-school crime or after-school programs: Tuning into the prime time for violent juvenile crime and implications for national policy. A report to the United States Attorney General. Washington, DC: Fight Crime: Invest in Kids. ED 412 319.
- Goldschmidt, Pete, Denise Juang, and Majorie Chinen. 2007. The long-term effects of after-school programming on educational adjustment and juvenile crime: A study of LA's best after-school program. Los Angeles: UCLA Center for the Study of Evaluation, Graduate School of Education and Information Studies.
- Hahn, Andrew, Tom Leavitt, and Paul Aaron. 1994. Evaluation of the Quantum Opportunities Program. Did the program work? Waltham, MA: Brandeis University, Center for Human Resources.
- Herrera, Carla, Jean Baldwin Grossman, Tina J. Kauh, Amy F. Feldman, Jennifer McMaken, and Linda Z. Jucovy. 2007. Making a difference in schools. The Big Brothers Big Sisters school-based mentoring impact study. Public Private Ventures. http://www.ppv.org/ppv/publications/assets/220\_publication.pdf.
- Hollister, Rob. 2003. The growth in after-school programs and their impact. Mimeograph. Paper commissioned by the Brookings Roundtable on Children.
- Huang Denise, Barry Gribbons, Kyung Sung Kim, Charlotte Lee, and Eva Baker. 2000. A decade of results. The impact of LA's best after-school enrichment program on subsequent student achievement and performance. Los Angeles: UCLA Center for the Study of Evaluation, Graduate School of Education and Information Studies.
- James-Burdumy, Susanne, Mark Dynarski, Mary Moore, John Deke, and Wendy Mansfield. 2005. When schools stay open late: The National Evaluation of the 21st Century Community Learning Centers Program. Final report. Washington, DC: U.S. Department of Education.
- James-Burdumy, Susanne, Mark Dynarski, and John Deke. 2007. When elementary schools stay open late: Results From the National Evaluation of the 21st Century Community Learning Centers Program. *Educational Evaluation and Policy Analysis* 29 (4): 296–313.
- Kane, Thomas. 2004. The impact of after-school programs: Interpreting the results of four recent evaluations. William T. Grant Foundation, Working Paper.
- Lauer, P., M. Akiba, S. Wilkerson, H. Apthrop, D. Snow, and M. Martin-Glenn. 2006. Out-of-school-time programs: A meta-analysis of effects for at-risk students. *Review of Educational Research* 76 (2): 275–313.
- Little, Priscilla M. D., Christopher Wimer, and Heather B. Weiss. 2008. After-school programs in the 21st century. Their potential and what it takes to achieve it. Issues and Opportunities in Out-of-School Time Evaluation no. 10. Cambridge, MA: Harvard Family Research Project.
- Maxfield, Myles, Laura Castner, Vida Maralani, and Mary Vencill. 2003. The Quan-

tum Opportunity Program demonstration: Implementation findings. Washington, DC: Mathematica Policy Research.

- Maxfield, Myles, Allen Schirm, and Nuria Rodriguez-Planas. 2003. The Quantum Opportunities Program demonstration: Implementation and short-term impacts. U.S. Department of Labor Contract no. K-5547-5-00-80-30. Washington, DC: Mathematica Policy Research.
- Miller, Beth. 2003. Critical hours. New York: Nellie Mae Foundation.
- Milton S. Eisenhower Foundation. 2005. Quantum Opportunities Program 2003 forum: Lessons learned. Washington, DC.
- Morris, Darrell, Beverly Shaw, and Jan Perney. 1990. Helping low readers in grades 2 and 3: An after-school volunteer tutoring program. *Elementary School Journal* 91 (2): 132–50.
- Posner, Jill, and Deborah Lowe Vandell. 1999. After-school activities and the development of low-income urban children: A longitudinal study. *Developmental Psychology* 35 (3):868–79.
- Redd, Zakia, Stephanie Cochran, and Kristin Moore. 2002. Academic achievement programs and youth development: A synthesis. Washington, DC: Child Trends.
- Reisner, Elizabeth R., Christina Russell, Megan Welsh, Jennifer Birmingham, and Richard White. 2002. Supporting quality and scale in after-school services to urban youth: Evaluation of program implementation and student engagement in the TASC After-School Program's third year. Policy Studies Associates report to The After-School Corporation.
- Reisner, Elizabeth R., Richard White, Christina Russell, and Jennifer Birmingham. 2004. Building quality, scale, and effectiveness in after-school programs. Policy Studies Associates report to The After-School Corporation.
- Schirm, All, Elizabeth Stuart, and Allison McKie. 2006. The Quantum Opportunities Program demonstration: Final impacts. U.S. Department of Labor Contract no. K-5547-5-00-80-30. MPR Reference no. 8279-932. Washington, DC: Mathematica Policy Research.
- Scott-Litte, Catherine, Mary Sue Hamann, and Stephen G. Jurs. 2002. Evaluations of after-school programs: A meta-evaluation of methodologies and narrative synthesis of findings. *American Journal of Evaluation* 23 (4): 387–419.
- The After-School Corporation (TASC). 2007. Annual report. New York: The After School Corporation.
- Tierney, Joseph, Jean Baldwin Grossman, and Nancy L. Resch. 2000. *Making a difference. An impact study of Big Brothers Big Sisters.* Public Private Ventures. http://www.ppv.org/ppv/publications/assets/111\_publication.pdf.
- U.S. Bureau of Labor Statistics. 2007. Women in the labor force: A databook. Report 1002. Washington, DC: U.S. Bureau of Labor Statistics.
- U.S. Census Bureau. 2002. Who's minding the kids? Child care arrangements: Winter 2002. Washington, DC: U.S. Census Bureau.
- U.S. Census Bureau. 2005. *Who's minding the kids? Child care arrangements: Spring 2005.* http://www.census.gov/population/www/socdemo/child/ppl-2005.html.
- Weisman, Stephanie, and Denise Gottfredson. 2001. Attrition from after-school programs: Characteristics of students who drop out. *Prevention Science* 2 (3): 201–5.
- Vandell, Deborah Lowe, and Mary Anne Corasaniti. 1988. The relation between third graders' after-school care and social, academic, and emotional functioning. *Child Development* 59 (4): 868–75.