

NBER WORKING PAPER SERIES

SOVEREIGN DEBT STANDSTILLS

Juan C. Hatchondo
Leonardo Martinez
César Sosa-Padilla

Working Paper 28292
<http://www.nber.org/papers/w28292>

NATIONAL BUREAU OF ECONOMIC RESEARCH
1050 Massachusetts Avenue
Cambridge, MA 02138
December 2020, Revised May 2024

For their comments and suggestions we thank the editor, Cristina Arellano, an anonymous referee, Javier Bianchi, Hal Cole, Max Dvorkin, Rob Johnson, Illenin Kondo, David Mihalyi, Zach Stangebye, and seminar participants at the 2023 Stockman Conference, Notre Dame, IMF, Minneapolis Fed, University of Oklahoma, RedNIE, Virtual International Trade and Macroeconomics Seminar, the “Emerging and Frontier Markets: Capital Flows, Resiliency, Risks, and Growth” NBER Conference, the 2022 SED Annual Meeting, the 2021 CEBRA Annual Meeting, the 2021 Banco Central de Uruguay Annual Meeting, and the 2020 Richmond Fed Sovereign Debt Workshop. Remaining mistakes are our own. The views expressed herein are those of the authors and should not be attributed to the IMF, its Executive Board, its management, or the National Bureau of Economic Research.

NBER working papers are circulated for discussion and comment purposes. They have not been peer-reviewed or been subject to the review by the NBER Board of Directors that accompanies official NBER publications.

© 2020 by Juan C. Hatchondo, Leonardo Martinez, and César Sosa-Padilla. All rights reserved. Short sections of text, not to exceed two paragraphs, may be quoted without explicit permission provided that full credit, including © notice, is given to the source.

Sovereign Debt Standstills

Juan C. Hatchondo, Leonardo Martinez, and César Sosa-Padilla

NBER Working Paper No. 28292

December 2020, Revised May 2024

JEL No. F34,F41

ABSTRACT

As a response to the economic difficulties triggered by the COVID-19 pandemic, the G20 implemented the Debt Service Suspension Initiative (DSSI), a standstill or suspension of official bilateral sovereign debt payments for some of the poorest countries. The G20 and others also called on private creditors to offer comparable terms but this did not materialize. We first show that a standard default model can account for the decline in sovereign spreads triggered by the DSSI. The model also accounts for the private creditors' reluctance to participate in a debt standstill: Except when it avoids a default, a private-creditor standstill implies sizable capital losses for debt holders. Furthermore, while sovereign debt standstill proposals emphasize debt payment suspensions without write-offs on the face value of debt obligations, we find that complementing private-creditor standstills with write-offs could reduce debt holders' losses and simultaneously increase sovereign welfare gains.

Juan C. Hatchondo
Department of Economics
Social Science Centre Room 4071
London, Ontario, N6A 5C2
Canada
juanc.hatchondo@gmail.com

César Sosa-Padilla
Department of Economics
University of Notre Dame
3060 Jenkins Nanovic Hall
Notre Dame, IN 46556
and NBER
csosapad@nd.edu

Leonardo Martinez
IMF Institute for Capacity Development
International Monetary Fund
700 19th St. NW
Washington DC 20431
leo14627@gmail.com

1 Introduction

As a response to COVID-19, the Group of 20 leading economies (G20) established the Debt Service Suspension Initiative (DSSI), which implemented a standstill or suspension of official bilateral sovereign debt payments for some of the poorest countries. The G20 and others (Bolton et al., 2020; Gelpern et al., 2020) also called on private creditors to offer comparable terms and to include other low and middle-income countries in the initiative, but this did not materialize. It is also often emphasized that standstills should not be accompanied by write-offs (reductions in the face value of debt obligations) to avoid the perception of creditors’ losses.¹ This paper presents a quantitative evaluation of standstills that provide debt relief after the sovereign suffers a large shock.²

We study a standard sovereign default model à la Eaton and Gersovitz (1981) augmented to accommodate the suspension of official debt payments. Following Aguiar and Gopinath (2006) and Arellano (2008), the default model is commonly used for quantitative studies of sovereign debt crises.³ A small open economy receives a stochastic endowment stream of a single tradable good. At the beginning of each period, when the government is not in default, it decides whether to default on its debt with private creditors. A defaulting government faces an income cost and is temporarily prevented from issuing private debt. Before the period ends, the government may change its debt positions, subject to the constraints imposed by its default decision. Private long-term bonds are priced by competitive foreign risk-neutral investors. We assume official loans are non-defaultable and earn the risk-free rate (the majority of debt restructurings with official creditors do not feature face value write-offs;

¹Even before COVID-19, there were widespread proposals for sovereign debt payment suspensions without write-offs. For example, it was proposed to require standstills (or the “reprofiling” of debt payments without write-offs) before the implementation of IMF programs and to include standstills triggered by liquidity shocks in sovereign bond covenants (Barkbu et al., 2012; Brooke et al., 2011; Buitert and Sibert, 1999; Consiglio and Zenios, 2015; IMF, 2017a; IMF, 2017b; Weber et al., 2011). Sovereign debt restructurings have also favored the postponement of payments over write-offs (Dvorkin et al., 2021).

²Arellano et al. (2023b) present a rich model of the COVID-19 pandemic and its effect on sovereign default risk. They study the effects of debt relief in the form of new non-defaultable loans. We focus on the simpler standard default model and study standstills and write-offs. Hatchondo et al. (2020b), Mallucci (2022), and Phan and Schwartzman (2021) study sovereign default models with bonds that incorporate debt relief after a negative shock. This debt relief affects bond prices at the time bonds are issued. In contrast, motivated by the pandemic, we study one-time unanticipated debt relief policies triggered by extraordinary circumstances.

³This model is also used in studies of household default (Athreya et al., 2007; Chatterjee et al., 2007; Hatchondo et al., 2015; Li and Sarte, 2006; Livshits et al., 2008).

Cheng et al., 2016; IMF, 2023). We calibrate the model targeting data from Pakistan, the first country that participated in the DSSI.

We first show that the standard default model can account for the estimated decline in sovereign spreads triggered by the DSSI. We focus on initial states with economic distress in which the cost of accessing debt markets is high. To that end, we consider an income shock that increases the spread by nearly 300 basis points. The sovereign spread increased 302 basis points in Pakistan in the second quarter of 2020. We then impose a two-year suspension of the official debt service calibrated to be 0.4% of annual aggregate income per year. For Pakistan, the DSSI implied a reduction of official debt service of 0.3% of GDP in 2020 and of 0.5% of GDP in 2021. We find that this suspension of official debt payments lowers the sovereign spread by 60 basis points on average, which is within the range of spread reduction estimated after the implementation of the DSSI (Lang et al., 2023).

Armed with the aforementioned validation exercise, we next evaluate the effects of a standstill with private creditors. We find that in contrast with the DSSI (i.e., a standstill with official creditors), a standstill with private creditors increases the sovereign spread significantly: For the same shock that increases the spread by about 300 basis points, the spread increases an additional 1,500 basis points on average if a standstill of two years is extended to private debt. Furthermore, this spread increase is persistent, with spreads remaining above those in the no-standstill scenario for several years.

Standstills with private creditors increase the spread because defaultable debt tends to increase during the standstill.⁴ Therefore, even though the default probability is lower during the standstill, the default probability increases substantially when the standstill is over and the government has to resume making debt payments. In contrast, the suspension of payments to official creditors does not increase the level of defaultable debt and thus it does not increase the spread.

Since standstills with private creditors increase the spread, they generate capital losses for these creditors, i.e., a decline in the market value of their debt holdings. Holders of private debt are not properly compensated for the increase in the default probability after

⁴Arellano et al. (2023a) document that countries typically exit restructurings with higher debt levels, as the sovereign exit standstills in our simulations.

the end of the standstill.⁵ Private creditors' losses may be significant because after large negative shocks, the debt price becomes more sensitive to changes in the debt level. For example, for an income shock that increases the spread by about 300 basis points (without payment suspensions), a two-year private-creditor standstill produces capital losses of 54%. This is consistent with creditors' reluctance to participate in standstills, and indicates that this reluctance does not only depend on the free-riding or holdout problem often emphasized in policy discussions. Of course, all standstills produce welfare gains for the sovereign. These welfare gains can be significant. For example, the two-year private-creditor standstill described above produces welfare gains equivalent to a 1% permanent consumption increase.

We also show that, in contrast with the policymakers' aversion to write-offs, combining private-creditor standstills with write-offs produces a Pareto improvement for the sovereign and creditors (as a group). This is, combining standstills with write-offs can simultaneously reduce the capital losses triggered by the standstill and increase the sovereign's welfare gains. For the example presented above, adding to the two-year private-creditor standstill a debt write-off of 30% eliminates 62% of the private creditors' capital losses, while more than doubling the sovereign's welfare gains. Both larger shocks and higher debt levels because of a private-creditor standstill generate a situation of debt overhang and thus increase Pareto gains from write-offs.⁶

While write-offs achieve debt relief through a persistent decline in debt payments, standstills achieve debt relief only through a temporary reduction in debt payments and an increase in debt payments when the standstill is over. The higher expected default risk associated with private-creditor standstills implies higher expected deadweight losses from defaults, which hurt the sovereign but do not benefit its creditors. Write-offs provide debt relief while reducing future default risk, and thus the expected deadweight losses from defaults, creating

⁵In extreme circumstances, a standstill that avoids an imminent default produces capital gains for private creditors.

⁶The possibility of Pareto improvements from write-offs in a situation of debt overhang due to the negative effect of debt on investment has long been recognized (Froot, 1989; Krugman, 1988a; Krugman, 1988b; Sachs, 1989). In this paper, there is a form of debt overhang even without investment, because a debt reduction (write-off) lowers default risk and thus increases the market value of debt claims. Note that while introducing write-offs would benefit creditors as a group (and thus, creditors as a group would accept voluntarily these write-offs), this does not mean that individual creditors would accept these write-offs. This is because of the well-known free-riding or holdout problem (Wright, 2011).

a surplus to be shared between the sovereign and creditors. Overall, our results cast doubts on the emphasis on avoiding write-offs for private-creditor standstills, and even more so after large shocks such as COVID-19.

1.1 Related literature

Since standstills are a form of debt maturity extension and debt relief can be thought of as debt restructuring, our results are related to those in studies of optimal maturity choices and debt restructurings. Aguiar et al. (2019) present a model in which it is optimal to shorten debt maturity in debt restructurings. This is the case because of a time-inconsistency problem that arises in default models with long-term debt (Arellano and Ramanarayanan, 2012; Chatterjee and Eyigungor, 2012, 2015; Hatchondo and Martinez, 2009; Hatchondo et al., 2020a, 2016; Sanchez et al., 2018): The government would like to commit to lower indebtedness and thus higher bond prices in the future because (with long-term debt) this would imply it can sell bonds at a higher price today. This problem is worse with longer-maturity debt. Therefore, (at the moment of the restructuring) it is optimal to choose shorter maturities.

Dvorkin et al. (2021) and Mihalache (2020) show that in spite of the government’s time inconsistency problem, it is possible to account for the extensions of maturity in the restructurings data with a richer model in which: (i) There is risk of losing access to debt markets, (ii) there is a regulatory cost of write-offs, and (iii) restructurings occur after the economy recovers from the shock that triggered the default. Our analysis differs from theirs in several dimensions: Difficulties in market access in our exercises are given by the endogenous borrowing constraint, we do not consider a regulatory cost of write-offs, and we focus on preventive debt relief at the moment the economy is hit by an adverse shock. Furthermore, Aguiar et al. (2019), Dvorkin et al. (2021), and Mihalache (2020) model the bargaining between creditors and the government and focus on restructurings that do not generate capital losses for creditors. We evaluate standstill proposals that could generate losses for creditors and study how the outcomes of these proposals could be improved with write-offs.⁷

⁷Analyzing how losses could be imposed to private creditors (for instance, through the doctrine of necessity or financial repression) is beyond the scope of this paper.

We show that defaultable debt write-offs tend to be superior to defaultable debt standstills, which is consistent with the findings of Aguiar et al. (2019), Dvorkin et al. (2021), and Mihalache (2020). However, the mechanism behind our findings is different from the overindebtedness due to time inconsistency they highlight. We show that during the standstill, debt issuances are not significant (and are lower than what they would have been without the standstill), but debt still increases because it is automatically rolled over.⁸ This distinction is important, because while limiting borrowing through conditionality or fiscal rules (Hatchondo et al., 2022) mitigates the time inconsistency problem emphasized by Aguiar et al. (2019), Dvorkin et al. (2021), and Mihalache (2020), it would not mitigate the shortcomings of standstills (without significant debt issuances).

Instead of the time inconsistency problem underscored in previous studies, we emphasize that standstills and write-offs move indebtedness in the opposite direction. Standstills increase indebtedness, and thus tend to increase the default probability and the expected deadweight losses from defaults. In turn, the higher default probabilities create losses for creditors. In contrast, write-offs lower indebtedness, and thus tend to lower expected deadweight losses from defaults, and to create gains for creditors. Moreover, the combination of negative shocks and standstills generates opportunities for Pareto gains from write-offs. To the extent that the reluctance to use write-offs is due to regulation (Dvorkin et al., 2021) or to the focus on payment suspensions in the doctrine of necessity (Bolton et al., 2020, 2021; Weidemaier and Gulati, 2020), our results indicate that the inefficiencies implied by these legal frameworks can be significant. Furthermore, while our results on the advantages of write-offs over standstills are consistent with the findings against maturity extensions, we show that for large-enough write-offs, losses from adding standstills to the write-off are not significant.

The rest of the article proceeds as follows. Section 2 describes the DSSI. Section 3 introduces the model. Section 4 presents the results. Section 5 concludes.

⁸Since the relief implied by the standstill is short-lived and market access conditions are not expected to be favorable when the government needs to start rolling over debt after the standstill (in part because of higher debt levels due to the standstill), the government does not want to issue much debt during the standstill.

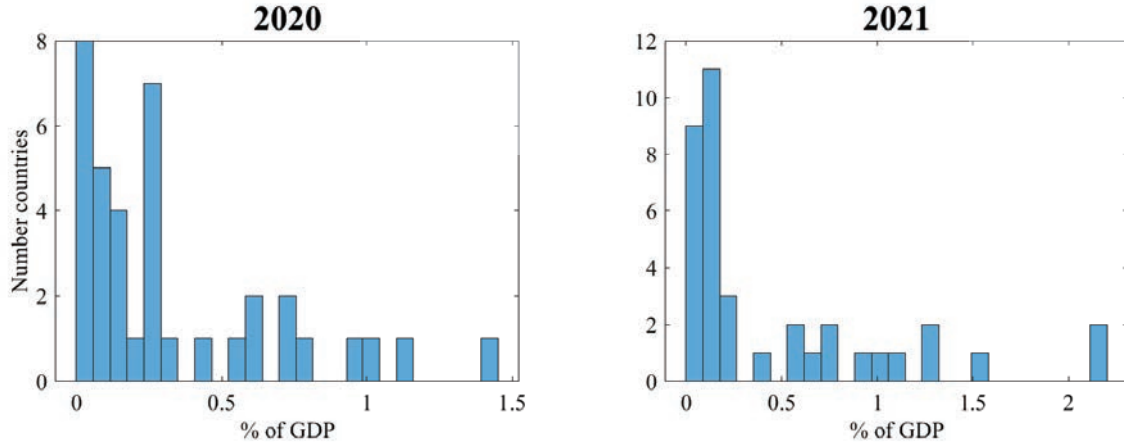


Figure 1: Magnitude of payment suspensions across the countries that participated in the DSSI. Source: World Bank.

2 The DSSI

In response to fiscal pressures from the COVID-19 pandemic, G20 leaders agreed to a suspension of official bilateral sovereign debt payments for some of the poorest countries through the Debt Service Suspension Initiative (DSSI). The suspension applied to both interest and principal payments due while the program was in place. The DSSI was established in May 2020, and extended in October 2020 (until end-June 2021) and April 2021 (until end-2021). The initiative made eligible countries that could receive resources from the World Bank's International Development Association, and countries classified as least-developed by the United Nations. Countries in arrears to the World Bank or to the IMF were excluded.

Forty-eight out of 73 eligible countries participated in the DSSI. To participate, countries needed to: (i) Make a formal request, (ii) commit to using freed resources to confront the COVID-19 crisis, (iii) disclose public debt data, and (iv) request IMF financing or have an IMF-supported program in place. [Lang et al. \(2023\)](#) find that participation was driven by both economic needs and expected benefits: Lower GDP per capita and higher levels of public debt service were associated with a higher likelihood of participation. [Figure 1](#) shows the cross-country distribution of the suspended payments magnitudes.

[Lang et al. \(2023\)](#) use the relatively unexpected nature of the DSSI to measure the effect of payment suspensions on the sovereign spread using synthetic controls. For 18 DSSI eligible

countries, they compute the combination of 52 non-eligible countries that best replicate the pre-DSSI paths of a set of aggregate variables.⁹ Then, they compare the observed spread path of the 18 eligible countries with the counterfactual post-DSSI spread of the corresponding synthetic countries. The median response was a fall in the spread of around 150 basis points in the weeks following the DSSI announcement.

The G20 and others also called for private creditors to participate in the initiative on comparable terms. On May 28, 2020, the International Institute of Finance released Terms of Reference to facilitate voluntary private sector involvement in the DSSI. Bolton et al. (2020) and Weidemaier and Gulati (2020) argue that while private creditors participation in the debt standstill was needed, voluntary private creditors participation could not be expected. However, they explain that the “doctrine of necessity” in public international law recognizes that sovereigns may sometimes need to respond to exceptional circumstances that are unforeseen, unpredictable, and unavoidable, by suspending the normal performance of their contractual obligations. Gelpern et al. (2020) discuss how Collective Action Clauses could be used to implement a standstill. Bolton et al. (2021) explain that the reverse acceleration provision could be used to prevent attempts to accelerate the sovereign’s debt.¹⁰ At the end, there was no meaningful participation of private creditors.

3 The model

We present the simplest version of the default model with long-term defaultable private-creditor debt and official loans.

⁹The variables included by Lang et al. (2023) are: GDP growth, debt ratio, fiscal balance, current account balance, foreign reserves, and sovereign spread.

¹⁰Bolton et al. (2020) and Gelpern et al. (2020) also argue that in response to COVID-19, standstills should be extended to middle income countries. Bolton et al. (2020) explain that even the absence of private sector participation, official debt relief could help service private creditor claims.

3.1 Environment

The government has preferences given by

$$\mathbb{E}_t \sum_{j=t}^{\infty} \beta^{j-t} u(c_j),$$

where \mathbb{E} denotes the expectation operator, β denotes the subjective discount factor, and c_t represents consumption of private agents. The utility function is strictly increasing and concave. The government cannot commit to future (default and borrowing) decisions.

The timing of events within each period is as follows. First, the government learns the economy's income. After that, the government chooses whether to default on its private-creditor debt. Before the period ends, the government may change its debt positions, subject to the constraints imposed by its default decision.

The economy's endowment of the single tradable good is denoted by $y \in Y \subset \mathbb{R}_{++}$. This endowment follows a Markov process.

As [Arellano and Ramanarayanan \(2012\)](#) and [Hatchondo and Martinez \(2009\)](#), we assume a defaultable bond issued in period t promises an infinite stream of coupons, decreasing at a constant rate δ . Hence, defaultable debt dynamics can be represented as follows:

$$b_{t+1} = (1 - \delta)b_t + \iota_t,$$

where b_t is the number of coupons due at the beginning of period t , and ι_t is the number of long-term defaultable bonds issued in period t . Modeling long-term debt is essential to capture the effects on the sovereign spread of expected changes in debt levels because of the standstill. Bonds are priced in a competitive market inhabited by a large number of risk-neutral foreign investors that discount future payoffs at the risk-free rate, r . The government can also request official one-period non-defaultable loans ℓ up to an exogenous limit $\bar{\ell}$, and pays the risk-free rate r for these loans ([Hatchondo et al., 2017](#) study a similar model with defaultable and non-defaultable debt).

When the government defaults, it does so on all current and future private-creditor debt obligations. A default event triggers exclusion from the debt market for a stochastic number

of periods. Starting the first period after the default period, with a constant probability $\psi \in [0, 1]$, the government may regain access to debt markets. Income is given by $y - \phi(y)$ in every period in which the government is excluded from debt markets. The government exits default without defaultable debt (i.e., the recovery rate on the defaultable debt is zero).

3.2 Recursive formulation

Let b denote the number of outstanding coupon claims at the beginning of the current period, and b' denote the number of outstanding coupon claims at the beginning of the next period. Let ℓ denote the official loan amount the government must pay at the beginning of the current period, and ℓ' denote the loan amount the government must pay at the beginning of the next period. Let d denote the current-period default decision. We assume that d is equal to 1 if the government defaulted in the current period and is equal to 0 if it did not. Let V denote the government's value function at the beginning of a period, that is, before the default decision is made. Let V_0 denote the value function of a sovereign not in default. Let V_1 denote the value function of a sovereign in default. Let F denote the conditional cumulative distribution function of the next-period endowment y' . For any bond price function q , the function V satisfies the following functional equation:

$$V(b, \ell, y) = \max_{d \in \{0, 1\}} \{dV_1(\ell, y) + (1 - d)V_0(b, \ell, y)\}, \quad (1)$$

where

$$V_1(\ell, y) = \max_{\ell' \in [0, \bar{\ell}]} \left\{ u \left(y - \phi(y) - \ell + \frac{\ell'}{1 + r} \right) + \beta \int [\psi V(0, \ell', y') + (1 - \psi) V_1(\ell', y')] F(dy' | y) \right\}, \quad (2)$$

and

$$V_0(b, \ell, y) = \max_{b' \geq 0, \ell' \in [0, \bar{\ell}]} \left\{ u \left(y - b - \ell + q(b', \ell', y) [b' - (1 - \delta)b] + \frac{\ell'}{1 + r} \right) + \beta \int V(b', \ell', y') F(dy' | y) \right\}. \quad (3)$$

The bond price is given by the following functional equation:

$$q(b', \ell', y) = \frac{1}{1+r} \int \left[1 - \hat{d}(b', \ell', y') \right] \left[1 + (1 - \delta)q(\hat{b}(b', \ell', y'), \hat{\ell}(b', \ell', y'), y') \right] F(dy' | y), \quad (4)$$

where \hat{d} , \hat{b} , and $\hat{\ell}$ denote the future default and borrowing rules that lenders expect the government to follow. The default rule \hat{d} is equal to 1 if the government defaults, and is equal to 0 otherwise. The function \hat{b} determines the number of defaultable coupons that will mature next period. The function $\hat{\ell}$ gives the official loan amount the government must pay next period. Let $\hat{\ell}_1$ denote the loan rule followed by a government in default.

3.3 Equilibrium definition

A Markov Perfect Equilibrium is characterized by

1. a default rule \hat{d} and borrowing rules \hat{b} , $\hat{\ell}$, and $\hat{\ell}_1$,
2. a bond price function q ,

such that:

- (a) Given \hat{d} , \hat{b} , and $\hat{\ell}$, the bond price function q is given by equation (4); and
- (b) the default rule \hat{d} and borrowing rules \hat{b} , $\hat{\ell}$, and $\hat{\ell}_1$ solve the dynamic programming problem defined by equations (1)-(3), when the government can trade bonds at q .

3.4 Calibration

We follow a standard calibration strategy, using as a reference data from Pakistan, the first country that participated in the DSSI. The utility function displays a constant coefficient of relative risk aversion, i.e.,

$$u(c) = \frac{c^{1-\gamma} - 1}{1-\gamma}, \text{ with } \gamma \neq 1.$$

Table 1: Benchmark parameter values.

| | | | |
|------------------------------------|-------------------|---------------------------|--|
| Risk aversion | γ | 2 | Standard |
| Risk-free rate | r | 1% | Standard |
| Probability default ends | ψ | 0.083 | $\mathbb{E}(\text{exclusion}) = 3$ years |
| Debt duration | δ | 0.033 | Debt duration = 5 years |
| Maximum official debt | $\bar{\ell}$ | 0.38 | Bilateral debt / total debt = 15% |
| Income autocorrelation coefficient | ρ | 0.92 | Pakistan GDP |
| Standard deviation of innovations | σ_ϵ | 1.125% | Pakistan GDP |
| Mean log income | μ | $(-1/2)\sigma_\epsilon^2$ | Pakistan GDP |
| Calibrated to match targets | | | |
| Income cost of defaulting | λ_0 | 0.183 | Average debt =59.5% |
| Income cost of defaulting | λ_1 | 1.343 | Average spread =5.9% |
| Discount factor | β | 0.95 | Average spread =5.9% |

Note: We choose the maximum value for the discount factor β that can enable the model to match the spread and debt levels.

The endowment process follows:

$$\log(y_t) = (1 - \rho) \mu + \rho \log(y_{t-1}) + \varepsilon_t,$$

with $|\rho| < 1$, and $\varepsilon_t \sim N(0, \sigma_\epsilon^2)$. As in Chatterjee and Eyigungor (2012), we assume a quadratic loss function for income during a default episode:

$$\phi(y) = \max \{y [\lambda_0 + \lambda_1[y - \mathbb{E}(y)]] , 0\}.$$

Table 1 presents the benchmark values given to all parameters in the model. A period in the model refers to a quarter. The coefficient of relative risk aversion and the risk-free interest rate take standard values. We assume an average duration of sovereign default events of three years ($\psi = 0.083$), following Dias and Richmond (2009).

We set $\delta = 4.15\%$. With this value and our target for the average spread, bonds have an average duration of 5 years in the simulations, consistent with the average maturity for Pakistan (Ministry of Finance). With the average debt level targeted in the simulations, the maximum official debt $\bar{\ell} = 0.38$ gives us a ratio of bilateral official debt (eligible for the

Table 2: Business Cycle Statistics

| Targeted moments | | |
|-----------------------|-------|------|
| | Model | Data |
| Mean Debt-to-GDP | 59.5 | 59.5 |
| Mean spread (r_s) | 5.9 | 5.9 |
| Non-Targeted moments | | |
| $\sigma(c)/\sigma(y)$ | 1.6 | 1.6 |
| $\sigma(r_s)$ | 2.7 | 3.7 |

Note: Debt levels in the simulations are calculated as the present value of future payment obligations discounted at the risk-free rate $(b(1+r)(\delta+r)^{-1} + \ell)$ and reported as a percentage of annualized income. The standard deviation of x is denoted by $\sigma(x)$. Moments are computed Moments for the simulations correspond to the mean value of each moment in 500 simulation samples, with each sample including 60 periods (15 years) without a default episode. Simulation samples start at least five years after a default. Default episodes are excluded to improve comparability with the data. Consumption and income are expressed in logs.

DSSI) over total debt of 15 percent (Pakistan Ministry of Finance). The endowment process is calibrated to match GDP data for Pakistan between 1980 and 2019.

The parameters of the income cost of defaulting λ_0 and λ_1 , and the discount factor β are calibrated targeting an average debt-to-GDP ratio of 59.5 percent (Pakistan 2000-2019) and a mean spread of 5.9 percent (Pakistan 2005-2019). As discussed by Hatchondo and Martinez (2017), λ_0 is the key parameter for matching the average debt level and λ_1 is the key parameter for matching the average spread level. A low enough value of β is needed for matching the average spread level and we select the maximum value of β that allow us to do so. We solve the model using value function iteration and interpolation (Hatchondo et al., 2010).

3.5 Simulations

Table 2 shows that the model simulations match the targeted levels of debt and spread. The model also does a good job in mimicking important non-targeted moments.

3.6 The shock

The main purpose of this paper is to present a quantitative evaluation of proposals to use a sovereign debt standstill to mitigate the economic effects of large negative shocks (like COVID-19). The only shock in our stylized model is a shock to the endowment. Thus, we study debt relief after the economy suffers a large endowment shock.

The key for evaluating the benefits of a standstill is to capture shocks that impact the government's access to debt markets, which is reflected in the sovereign spread. Therefore, we focus on initial states with economic distress in which the cost of accessing debt markets is high. We assume that in the period where the policies are evaluated the income shock is $\varepsilon = -1.625\sigma_\varepsilon$. That shock implies a sovereign spread of about 300 basis points above average. This is consistent with Pakistan's sovereign spread increase of 300 basis points in the second quarter of 2020 (at the beginning of the COVID-19 pandemic).¹¹

3.7 Official-creditor standstill

To model an official-creditor standstill, we assume that interest payments on official loans ℓ are suspended for up to J quarters. For simplicity, we assume that during each standstill quarter, the official-loan limit grows with the risk-free rate: $\bar{\ell}_{t+1} = \bar{\ell}_t(1 + r)$ (in the simulations, the sovereign takes official loans up to the limit) .

Under these assumptions, for a two-year standstill, each year, the government can benefit from an official debt service relief of 0.4% of average annual aggregate income (in most states, the government borrows up to the limit of official loans). This is within the range of debt relief enjoyed by countries participating in the DSSI, as described in section 2. For Pakistan, the DSSI implied a reduction of official debt service of 0.3% of GDP in 2020 and 0.5% of GDP in 2021.

We also assume that if the government were to default on its private-creditor debt, the official creditor standstill would be terminated (i.e., $\bar{\ell}$ would stop increasing), which is consistent with the IMF-supported-program requirement of the DSSI. To avoid imposing the

¹¹The working paper version of this work shows that our results are robust to different assumptions on the persistence of the initial shock, the government's ability to access debt markets during the standstill, the recovery rate for defaulted debt, and to using data from Mexico for calibrating the model.

need for a consumption sacrifice when the official-standstill ends, we assume $\bar{\ell}$ stays at the increased level (for example, after a two-year official-creditor standstill, the official loan limit is $\bar{\ell}(1+r)^8$).

Let's use the superscript o, j to denote equilibrium functions in period $j \leq J$ of an official-creditor standstill. Thus,

$$V^{o,j}(b, \ell, y) = \max_{d \in \{0,1\}} \{dV_1^{o,j}(\ell, y) + (1-d)V_0^{o,j}(b, \ell, y)\} \quad \text{for } j = 1, \dots, J,$$

where

$$V_1^{o,j}(\ell, y) = \max_{\ell' \in [0, \bar{\ell}(1+r)^{j-1}]} \left\{ u \left(y - \phi(y) - \ell + \frac{\ell'}{1+r} \right) + \beta \int [\psi V(0, \ell', y') + (1-\psi) V_1(\ell', y')] F(dy' | y) \right\},$$

where V and V_1 in the continuation value correspond to (1) and (2) with $\bar{\ell}$ being replaced by $\bar{\ell}(1+r)^{j-1}$.

$$V_0^{o,j}(b, \ell, y) = \max_{b' \geq 0, \ell' \in [0, \bar{\ell}(1+r)^j]} \left\{ u \left(y - b - \ell + q^{o,j}(b', \ell', y) [b' - (1-\delta)b] + \frac{\ell'}{1+r} \right) + \beta \int V^{o,j+1}(b', \ell', y') F(dy' | y) \right\},$$

and

$$q^{o,j}(b', \ell', y) = \frac{1}{1+r} \int \left[1 - \hat{d}^{o,j+1}(b', \ell', y') \right] \times \left[1 + (1-\delta)q^{o,j+1}(\hat{b}^{o,j+1}(b', \ell', y'), \hat{\ell}^{o,j+1}(b', \ell', y'), y') \right] F(dy' | y).$$

for $j = 1, \dots, J$. The value functions $\{V^{o,J+1}, V_0^{o,J+1}, V_1^{o,J+1}\}$, policy functions, $\{\hat{d}^{o,J+1}, \hat{b}^{o,J+1}, \hat{\ell}^{o,J+1}\}$, and price function $q^{o,J+1}$ solve the equations (1)-(4) with $\bar{\ell}$ being replaced by $\bar{\ell}(1+r)^J$.

3.8 Private-creditor standstills

We assume that a private-creditor standstill consists of the following:

1. The period of the shock, private creditors and the government agree on a payment suspension for J periods, unless a default is declared during the standstill, in which case, the default puts an end to the standstill.
2. During each period during the standstill, the government is exempt from making debt payments to private creditors (official loan payments are not suspended) and the stock of private-creditor debt grows at the rate r^{DS} .
3. The government can issue debt during the standstill. The coupon payments of debt issued during the standstill start after the standstill is over (this allows us to analyze standstills without incorporating different debt instruments and thus additional endogenous state variables).

Let's use the superscript p, j to denote equilibrium functions in period $j \leq J$ of a private-creditor standstill. Thus,

$$V^{p,j}(b, \ell, y) = \max_{d \in \{0,1\}} \{dV_1(\ell, y) + (1-d)V_0^{p,j}(b, \ell, y)\}, \quad \text{for } j = 1, \dots, J-1,$$

where

$$V_0^{p,j}(b, \ell, y) = \max_{b' \geq 0, \ell' \in [0, \bar{\ell}]} \left\{ u \left(y - \ell + q^{p,j}(b', \ell', y) [b' - b(1 + r^{DS})] + \frac{\ell'}{1+r} \right) + \beta \int V^{p,j+1}(b', \ell', y') F(dy' | y) \right\}$$

for $j = 1, \dots, J-1$. The value of repaying in the final period of the standstill satisfies

$$V_0^{p,J}(b, \ell, y) = \max_{b' \geq 0, \ell' \in [0, \bar{\ell}]} \left\{ u \left(y - \ell + q^{p,J}(b', \ell', y) [b' - b(1 + r^{DS})] + \frac{\ell'}{1+r} \right) + \beta \int V(b', \ell', y') F(dy' | y) \right\}.$$

The bond price satisfies

$$q^{p,j}(b', \ell', y) = \frac{1}{1+r} \int \left[1 - \hat{d}^{p,j+1}(b', \ell', y') \right] \times \\ \left[1 + (1-\delta)q^{p,j+1}(\hat{b}^{p,j+1}(b', \ell', y'), \hat{\ell}^{p,j+1}(b', \ell', y'), y') \right] F(dy' | y),$$

for $j = 1, \dots, J-1$ and $q^{p,J} = q$.

We assume that payments suspended during a private-creditor standstill earn the average yield of sovereign bonds in the simulations, $r^{DS} = 2.44\%$, which is equal to the risk-free rate plus the average (quarterly) spread. The growth rate of suspended payments assume that creditors do not make losses in present value as long as the average default rate is unaffected by the standstill. Thus, our assumption is consistent with the stated intention of implementing standstills that do not produce losses to creditors (we later discuss creditors' losses in detail).¹² Analyzing different values of r^{DS} is equivalent to introducing write-offs, which we do in Section 4.2.2.

4 Results

This section evaluates the effects of official and private-creditor standstills after the economy suffers an adverse income shock. We show that (i) official-creditor standstills generate a spread decline consistent with the one observed in the data after the implementation of the DSSI; (ii) private-creditor standstill generate welfare gains for the sovereign but tend to generate losses for private creditors (which is consistent with their reluctance to offer terms comparable to those in the DSSI); and (iii) for private-creditor debt relief, debt write-offs dominate standstills (which is at odds with the reluctance to include write-offs in debt relief proposals).

¹²The DSSI terms specify that “suspension of payments will be NPV-neutral.” The IMF-World Bank DSSI Note states that the “DSSI provides an NPV-neutral debt rescheduling... using the interest rate set in the original loan contract.”

4.1 Official-creditor standstills

Panel (a) of Figure 2 shows that model simulations can account for the decline in sovereign spreads triggered by the DSSI. For an income shock that generates a spread increase of 300 basis points on average, introducing a two-year suspension of official debt payments moderates the initial spread increase: The same shock generates a spread increase of 245 basis points with a payment suspension on official debt.¹³ The effect on spreads of the official-creditor standstill in panel (a) of Figure 2 is comparable to the effect found for Pakistan by Lang et al. (2023) (which is lower than the median effect of 150 basis points they find for all the countries in their sample). Lang et al. (2023) also document that the spread decline is stronger for countries that received more relief, had a shorter debt maturity, and had a weaker initial fiscal position.

The spread decline is explained by the lower default incentives during the payment suspension, as depicted in panel (b) of Figure 2. The higher consumption and lower defaultable debt enabled by the payment suspension on official debt (panels [c] and [f]) make repaying relatively more attractive than defaulting during the payment suspension.

¹³Due to the criteria for selecting sample paths in Figure 2, the average spread in the period before the shock is below the average spread in our simulations (Table 2).

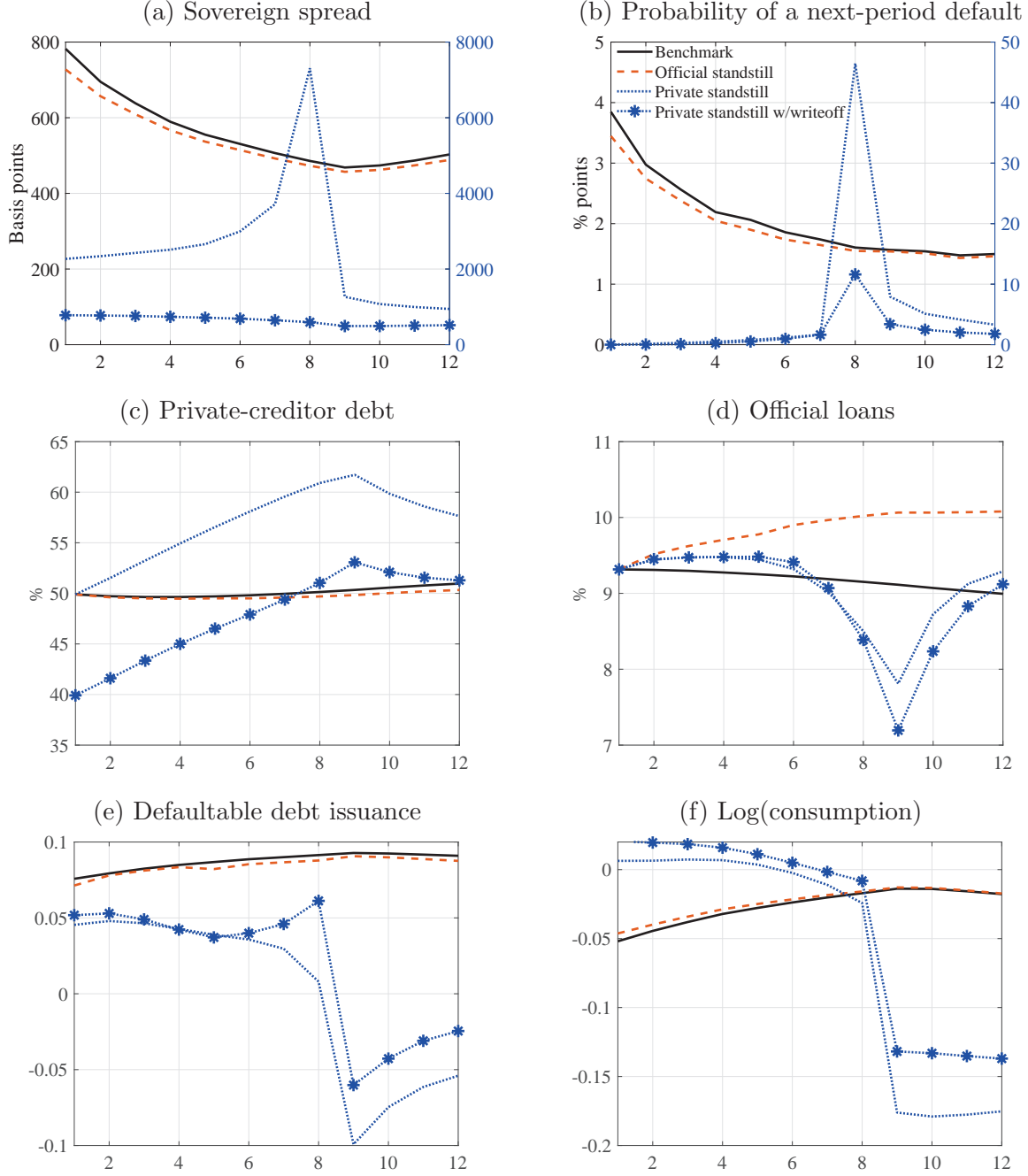


Figure 2: Transition dynamics. The graphs show average transition paths computed as follows. First, we generate 10,000 samples of 100 periods each for the benchmark economy. We use the last observations as period zero of the transition paths. Second, we generate transition paths with initial income $\log(y_{i,1}) = (1 - \rho)\mu + \rho \log(y_{i,0}) - 1.625\sigma_\varepsilon$ for each sample i . The initial income shock generates a 300 basis points spread increase in $t = 1$ on average. Third, we extract the sample paths without defaults in the four economies and with an initial defaultable debt levels within the range of values observed in the simulations used to compute Table 2. The exception is panel (b), which is computed assuming no defaults prior to each period for each economy being plotted. Debt (and loan) levels are presented as a percentage of annual income.

4.2 Private-creditor standstills

We next evaluate the effects of a standstill with private creditors, as proposed for example by the G20, Bolton et al. (2020, 2021), Gelpern et al. (2020), and Weidemaier and Gulati (2020). Panel (a) of Figure 2 illustrates how in contrast with the official-creditor standstill that reduces sovereign spreads, a standstill with private creditors further increases sovereign spreads by around 1500 basis points on average. This spread increase is substantial because: (i) As illustrated in the left panel of Figure 3, after a severe adverse shock, defaultable bond prices (and thus spreads) are more sensitive to changes in debt levels (and expected debt levels), and (ii) as illustrated in panel (c) of Figure 2, investors anticipate a substantial increase in the stock of defaultable debt.¹⁴ For example, after a two-year private-creditor standstill, the ratio of defaultable debt to (annual) income increases by more than 10 percentage points relative to the path without the standstill. Because of the worse credit conditions after the negative shock, defaultable debt levels do not increase significantly in the benchmark without a standstill, and the official-creditor standstill does not have a significant effect in the level of defaultable debt. In contrast, defaultable debt levels increase substantially with the private-creditor standstill because of the accumulation of postponed coupon payments (as illustrated in panels [c] and [e] of Figure 2, with the private-creditor standstill, defaultable debt levels are higher despite lower defaultable debt issuances).

Panel (b) of Figure 2 shows that with the private-creditor standstill, spreads increase because of a very significant increase in the default probability when the standstill is over. The default probability is close to zero during the standstill. After the standstill, the government starts facing the much higher debt service obligations implied by the increased defaultable debt levels (which does not occur with the official-creditor standstill).

The left panel of Figure 3 shows that the bond price also becomes more sensitive to debt

¹⁴The increased sensitivity of bond prices to debt levels after adverse shocks is a standard feature of default models. While it is challenging to test empirically how the effect of debt on the bond price (or the sovereign spread) changes in crises, existing evidence is consistent with this feature. Jaramillo and Tejada (2011) document that the spread is more sensitive to increases in external public debt in countries without investment grade (which is correlated with higher spreads that are in turn correlated with lower levels of aggregate income and higher levels of debt). David et al. (2019) find that the decline in spread after the announcement of fiscal consolidations is larger when the spread was already high prior to the announcement. Hatchondo et al. (2020a) document that the spread increases more with debt in years with high spread. Bi and Traum (2020) find a more significant effect of fiscal information on bond prices during crises. Gu and Stangebye (2023) present similar findings.

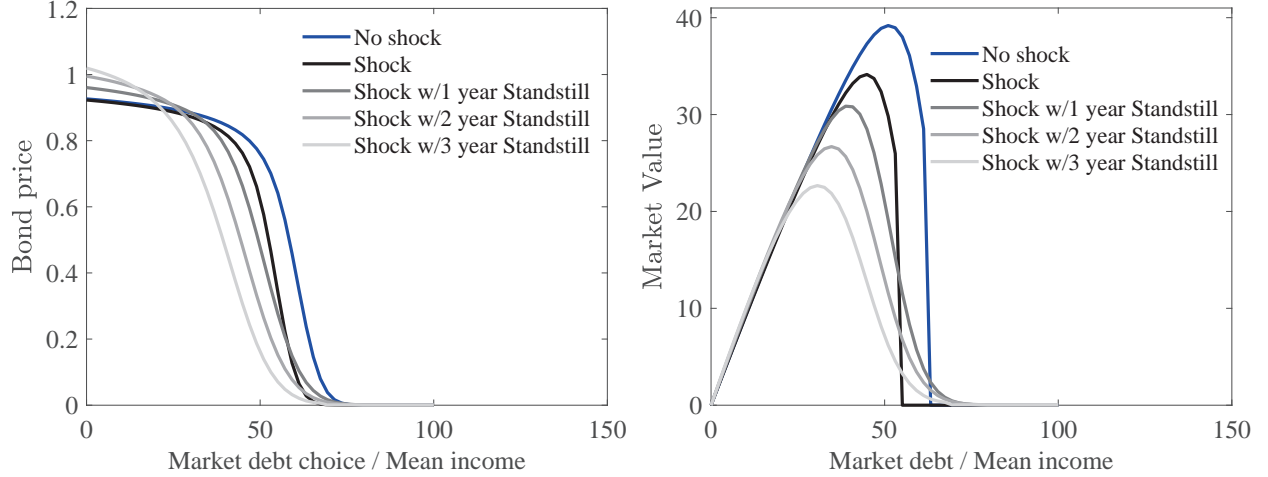


Figure 3: Effects of introducing a private-creditor standstill on the price of bonds and the market value of private-creditor debt. The lines with no income shock assume an initial income equal to its unconditional mean. The income shock in the remaining lines represent a decline of $1.625\sigma_\epsilon$. The initial debt level is the average in the simulations.

levels with a longer private-creditor standstill, which implies higher expected debt levels and thus higher default probabilities. In sum, our findings illustrate how applying the terms of the official-creditor standstill to private creditors would have opposite effects on default risk and debt market access.

4.2.1 Welfare gains and private creditors' capital losses

As illustrated in Figure 4, private-creditor standstills generate significant welfare gains for the sovereign and these gains increase with the duration of the standstill. The government benefits from a standstill for two reasons. Firstly, the expected discounted value—for the sovereign—of servicing the postponed payments declines. Even though the postponed coupon payments accrue an interest of r^{DS} , it is still the case that $\beta(1 + r^{DS}) < 1$, implying that the sovereign discounts delayed payments more heavily than the rate at which delayed payments grow. Secondly, the payments that were due during the standstill are replaced by future payments with a higher default probability (panel [b] of Figure 2). Since creditors are not properly compensated for the higher default probability of these future payments, the sovereign benefits because it pays less of that extra debt in expectation.¹⁵ Appendix A offers

¹⁵The sovereign incurs higher default costs as it defaults more often, but given that the default decision is strategic, the extra “savings” on future unpaid debt offsets the additional costs of defaulting.

an analytical characterization of the welfare effects of a standstill in a two-period model.

The left-panel of Figure 4 illustrates that a standstill can generate sizeable capital losses for creditors. This is the case for an income shock that does not trigger an immediate default but that it increases the spread (by 300 basis points on average). For that shock, a private-creditor standstill increases spreads significantly (panel [a] of Figure 2), thereby generating a decline in the market value of private debt holdings, as illustrated in the right panel of Figure 3.¹⁶ Creditors' capital losses increase with the duration of the standstill. This occurs because the postponed debt payments lead to even higher future debt and, therefore, higher future default probabilities. A more prolonged standstill helps to build up more debt and further increases future default probabilities.

Holders of private debt are not properly compensated for the increase in the default probability not only of postponed payments but also on all other payments. Recall that as illustrated in panel (a) of Figure 2, the spread increases about 1500 basis points because of the private-creditor standstill. Thus, the post-standstill spread is over 2000 basis points, and the compensation to private creditors for postponed payments only reflects the average spread of 590 basis points (which is even lower than the post-shock no-standstill spread). These capital losses are consistent with the creditors' reluctance to participate in standstills, and indicates that this reluctance would persist even without the free-riding or holdout problem often emphasized in policy discussions. While a private-creditor standstill would benefit the sovereign, it may be difficult to convince private creditors to accept the standstill (as occurred after COVID-19).

¹⁶Without a standstill, the market value of debt claims in the benchmark economy is measured as

$$MV(b, \ell, y) = b \left[1 - \hat{d}(b, \ell, y) \right] \left[1 + (1 - \delta)q(\hat{b}(b, \ell, y), \hat{\ell}(b, \ell, y)y) \right].$$

Similarly, with a private-creditor standstill, the market value of debt claims is measured as

$$MV^{p,j}(b, \ell, y) = b \left[1 - \hat{d}^{p,j}(b, \ell, y) \right] (1 + r^{DS})q^{p,j}(\hat{b}^{p,j}(b, \ell, y), \hat{\ell}^{p,j}(b, \ell, y)y).$$

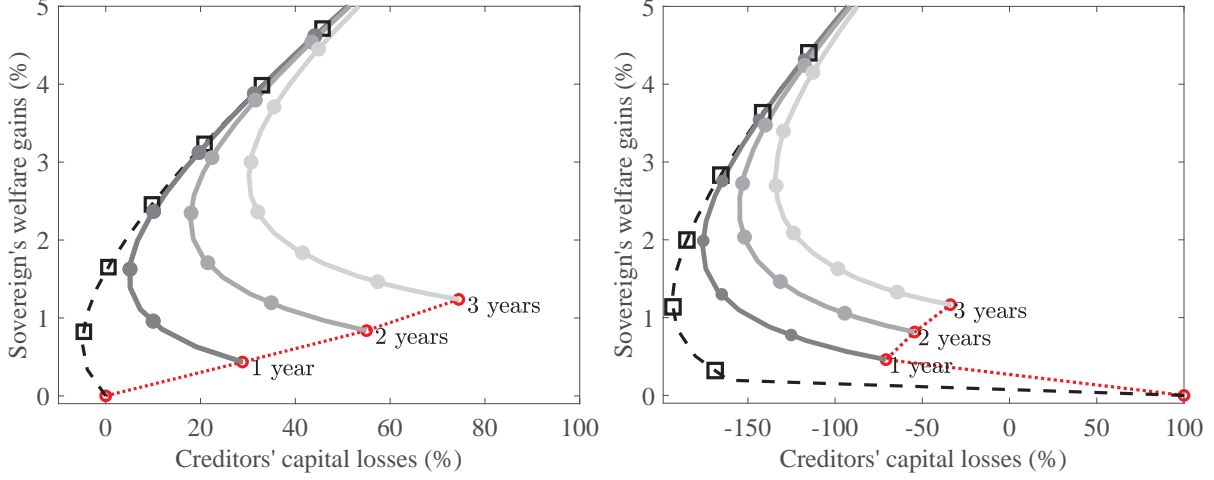


Figure 4: Sovereign's welfare gains and creditors' capital losses from introducing a private-creditor standstill. The red curve corresponds to standstills without write-offs. In the other curves, from bottom to top, each mark represents an increase in the fraction of debt written off of 10%. Welfare gains are measured as the equivalent per-period permanent consumption increase. The initial debt portfolio coincides with the average portfolio in the simulations. In the left (right) panel, initial income is at the average level minus $1.625\sigma_\varepsilon$ ($4\sigma_\varepsilon$). The income shock on the right panel triggers a default.

4.2.2 Write-offs

The previous subsection established that standstills can produce welfare gains for the sovereign but at the same time produce capital losses for creditors (except when the standstill avoids a default). Following existing proposals, we have assumed so far that there is no write-off in the face value of sovereign debt. In this subsection, we focus on the possibility of combining standstills with write-offs (a reduction of the nominal level of the sovereign's indebtedness). After a write-off of θ in period t , the profile of debt obligations becomes $\{b_t(1 - \theta), b_t(1 - \delta)(1 - \theta), b_t(1 - \delta)^2(1 - \theta), \dots\}$.

Figure 4 shows that, in contrast with the policymakers' aversion to write-offs, combining private-creditor standstills with write-offs produces a Pareto improvement for the sovereign and creditors (as a group). This is, combining standstills with write-offs can simultaneously reduce the capital losses triggered by the standstill and increase the sovereign's welfare gains. For example, in the left-panel of Figure 4, adding to the two-year private-creditor standstill a debt write-off of 30%, eliminates 62% of creditors' capital losses, while more than doubling the sovereign's welfare gains. Furthermore, even if no standstill was extended, a 10% write-off would simultaneously generate capital gains for creditors and welfare gains for the sovereign.

The welfare gains for the borrowing country would be almost as large as those generated by a two-year private-creditor standstill without write-offs.

While write-offs are often referred to as a measure of creditors' losses, our analysis illustrates that write-offs are a measure of debt relief for the sovereign, but could produce (capital) gains for creditors. Let us focus on the two-year standstill in the left panel of Figure 4. There is an agreement zone for write-offs up to 30%: Both the sovereign and creditors (as a group) benefit from higher write-offs. Thus, any write-off lower than 30%, including the standstill without a write-off, would be an inefficient debt relief from the perspective of the sovereign's welfare and the creditor's capital losses. For write-offs larger than 30% there is disagreement: While the sovereign prefers higher write-offs, lenders prefer lower write-offs.

The right panel of Figure 3 illustrates the "debt Laffer curve:" The market value of debt is hump-shaped in debt. The market value initially increases with the debt stock until a point in which additional debt produces a large enough decline in bond prices (because of higher default probabilities). As illustrated in the left panel of Figure 3, for higher debt levels, bond prices tend to decrease more sharply with an increase in the debt level.

The right panel of Figure 3 also illustrates how the maximum market value decreases with the shocks and the standstill duration. This implies that after an adverse shock and with a longer standstill, it is more likely that the initial debt stock is on the decreasing region of the debt Laffer curve. Thus, both large shocks and higher expected defaultable debt levels because of a private-creditor standstill generate a situation of debt overhang and thus the opportunity of Pareto gains from write-offs: For pre-shock pre-standstill debt levels, a debt reduction increases the debt market value, generating capital gains for debt holders.

As illustrated in Figure 4, we find that pure write-offs tend to dominate standstills. This is, for any level of creditors' capital losses, a pure write-off achieves a larger welfare gain than combining the write-off with a standstill. Note however that for sufficiently large write-offs, the welfare loss from combining the write-off with a standstill is negligible. For example, in the left panel of Figure 4, for write-offs above 30 percent, adding to the write-off a one-year standstill does not change welfare or capital losses substantially. This occurs because for the low debt levels implied by sufficiently large write-offs, the standstill is not expected to increase defaultable debt levels significantly above the levels in the write-off-only scenario.

Therefore, standstills do not produce significant inefficiencies in debt relief.

Figure 4 also illustrates that the potential gains from adding a write-off to the standstills are increasing in the duration of the standstill. For example, the longer the standstill, the more welfare can be increased without increasing creditors' capital losses by introducing write-offs. As illustrated in the right panel of Figure 3, the relative benefits of a write-off are magnified when standstills trigger a form of sovereign debt overhang and write-offs can simultaneously produce sovereign welfare gains and creditors' capital gains: The magnitude of the debt overhang (i.e., the magnitude of the debt reduction that could be implementing without generating a capital loss to creditors) is increasing in the duration of the standstill.¹⁷ The longer the duration of the standstill, the larger the implied increase in defaultable debt that can be written off to avoid an increase in default risk and the implied decline in the market value of the creditors' debt holdings.¹⁸

Why are write-offs more efficient than standstills in providing debt relief? There are two mechanisms that can account for this result (see also Proposition 5 in Appendix A). Firstly, as discussed before and illustrated in panel (b) of Figure 2, without write-offs, a standstill only achieves a temporary decline in the default probability, with a sharp increase in this probability when the standstill ends. In contrast, with write-offs, the default probability continues to be lower than in the benchmark after the standstill ends. Thus, without write-offs, the higher expected default risk associated with private-creditor standstills implies higher expected deadweight losses from defaults, which hurt the sovereign but do not benefit its creditors. Write-offs reduce expected default risk, and thus the expected deadweight losses from defaults, creating a surplus to be shared between the sovereign and creditors.¹⁹ Secondly, by lowering default risk, write-offs improve current borrowing opportunities, allowing the sovereign to attain higher consumption (panel [f] of Figure 2).²⁰

¹⁷The sovereign and creditors' gains from write-offs would be more pronounced in a model in which the decline of sovereign risk implied by write-offs has a positive effect on aggregate income (Arellano et al., 2020; Bianchi and Sosa-Padilla, 2023).

¹⁸Note however, that as discussed in Appendix A, write-offs dominate standstills even without a debt overhang (simply because write-offs reduce and standstills increase the level of defaultable debt).

¹⁹Recall that there is an inefficiency associated with defaults: The sovereign suffers costs that do not benefit creditors.

²⁰Note that one potential disadvantage of write-offs compared with standstills is that in the short-run, with only a write-off, the sovereign keeps making payments that it would not make under a standstill. While this does not occur in our simulations, it is still a theoretical possibility. Even if this is the case, if the

Table 3: Debt relief and creditor losses

| Write-off | Capital loss | Haircut |
|-----------|--------------|---------|
| 0 | 53.9 | 27.4 |
| 10 | 35.0 | 21.7 |
| 20 | 23.0 | 22.9 |
| 30 | 20.5 | 28.7 |
| 40 | 25.3 | 37.2 |
| 50 | 34.4 | 46.8 |
| 60 | 45.9 | 57.1 |

Note: In percent. Income is at the average level minus two standard deviations and the initial debt level is the average in the simulations. Write-offs are done in addition to a two-year private-creditor standstill.

Overall, our results cast doubts on the emphasis on avoiding write-offs for private-creditor standstills. The costs of avoiding write-offs should be even stronger after large shocks such as COVID-19, and after defaultable-debt standstills, with both large shocks and standstills likely to create situations of debt overhang and thus opportunities for Pareto gains from write-offs.

4.2.3 Haircuts

Table 3 reports the present-value haircuts found in our model simulations when we introduce a two-year private-creditor standstill combined with write-offs of different magnitudes. The haircut, often discussed in academic and policy circles, is defined in equation (5)

$$1 - \frac{\sum_{t=1}^{\infty} \frac{x_t^{Post}}{(1+i)^t}}{\sum_{t=1}^{\infty} \frac{x_t^{Pre}}{(1+i)^t}}, \quad (5)$$

where x_t^{Post} denotes the post-restructuring debt payment obligations in period t , x_t^{Pre} denotes the pre-restructuring debt payment obligations in period t , and i denotes the post-restructuring bond yield (see, for example, Sturzenegger and Zettelmeyer, 2008).

sovereign is sufficiently patient, the lower expected deadweight costs of defaulting outweigh the possible short-run consumption decline implied by debt payments, and write-offs dominate standstills (Proposition 5 in Appendix A).

Table 3 shows that a standstill with a zero write-off still carries a significant haircut of 27%. This occurs because the exit yield used for computing the haircut is higher than the rate earned by payments postponed in the standstill, which depend on the average pre-standstill spread.

Table 3 also shows that opportunities for Pareto gains from write-offs are apparent when using the standard definition of present value haircuts. Adding to the standstill a 10% write-off would increase the sovereign’s welfare while lowering the haircut (often used as a measure of investors’ losses).

However, Table 3 also illustrates a significant discrepancy between the capital loss and the haircut as a measure of the effect of debt relief on creditors. Increasing the write-off from 10% to 30% increases the haircut from 22% to 29%, but lowers the capital loss from 35% to 21%. This occurs because by comparing capital losses we are considering that increasing the write-off lowers default risk and, therefore, lowers the spread and increases the market value of debt holdings. In contrast, the haircut only considers the exit yield and, therefore, it does not fully capture the benefits from lowering this yield (because it does not compare it with the yield that would prevail without the debt relief). This is why throughout the paper we focus on capital losses, which seem the better measure of the investors’ losses implied by debt relief. This discrepancy between haircuts and capital losses is consistent with the one observed in restructuring episodes. In Hatchondo et al. (2014), we show that in six restructuring episodes (Belize 2007, Dominican Republic 2005, Greece 2012, Pakistan 1999, Ukraine 2000, and Uruguay 2003), haircuts ranged from 5% to 65%, but in all cases there were capital gains (measured at the deadline of the original exchange offer) of between 3% and 14%. This is also consistent with the debt overhang in our simulations (which is exacerbated by the standstill).

4.2.4 Private-creditor standstills that avoid imminent defaults

In the previous subsections, we showed that private-creditor standstills (with or without write-offs) typically generate capital losses. Of course, in extreme circumstances, a standstill that avoids an imminent default produces capital gains for private creditors. This is illustrated in the right panel of Figure 4. If the standstill does not prevent a default, lower

default probabilities during the standstill are offset by higher default probabilities after the standstill (panel [b] of Figure 2). Thus, in present value, a standstill entails a net transfer from creditors to the sovereign. In contrast, if the standstill prevents a default, it entails a net transfer from the sovereign to creditors, while still benefiting the sovereign by postponing the cost of default.

5 Conclusions

This paper first shows that a standard default model can account for the decline in sovereign spreads triggered by the Debt Service Suspension Initiative (DSSI) implemented by the G20 for bilateral official debt during the COVID-19 pandemic (Lang et al., 2023). The paper also shows that in contrast with the DSSI, a private-creditor standstill tends to produce a significant increase in sovereign spreads and thus, sizable capital losses for debt holders (except when it avoids an imminent default). Thus, the model can also account for the private creditors' reluctance to participating in a debt standstill, as was widely advocated during COVID-19 (Bolton et al., 2020, 2021; Gelpern et al., 2020; and Weidemaier and Gulati, 2020).

The findings in this paper also cast doubts on the emphasis on sovereign debt standstills without write-offs as the best alternative for providing debt relief to countries affected by adverse shocks, such as those associated with the COVID-19 outbreak. Standstills increase debt and thus increase default risk when the payment suspension ends. In contrast, write-offs provide debt relief while reducing default risk. Thus, by lowering the associated deadweight costs of defaulting, write-offs create a surplus to be shared between the sovereign and creditors. The paper shows that the benefits of write-offs are even larger when standstills produce a sovereign debt overhang and adding write-offs to standstills can improve the government's welfare while lowering creditors' losses. To the extent that the emphasis on standstills without write-offs is the result of the regulatory cost of reductions in the nominal value of debt holdings (Dvorkin et al., 2021) or the emphasis on payment suspensions in the doctrine of necessity (Bolton et al., 2020, 2021; Weidemaier and Gulati, 2020), our results underscore that these legal frameworks could create significant inefficiencies in debt relief outcomes.

References

- Aguiar, Mark and Gita Gopinath**, “Defaultable debt, interest rates and the current account,” *Journal of International Economics*, 2006, *69*, 64–83.
- Aguiar, Mark, Manuel Amador, Hugo Hopenhayn, and Iván Werning**, “Take the Short Route: Equilibrium Default and Debt Maturity,” *Econometrica*, 2019, *87* (2), 423–462.
- Arellano, Cristina**, “Default Risk and Income Fluctuations in Emerging Economies,” *American Economic Review*, 2008, *98*(3), 690–712.
- Arellano, Cristina and Ananth Ramanarayanan**, “Default and the Maturity Structure in Sovereign Bonds,” *Journal of Political Economy*, 2012, *120* (2), 187–232.
- Arellano, Cristina, Xavier Mateos-Planas, and José-Víctor Ríos-Rull**, “Partial Default,” *Journal of Political Economy*, 2023, *131* (6), 1385–1439.
- Arellano, Cristina, Yan Bai, and Gabriel Mihalache**, “Deadly Debt Crises: COVID-19 in Emerging Markets,” *The Review of Economic Studies*, 05 2023, p. rdad058.
- Arellano, Cristina, Yan Bai, and Luigi Bocola**, “Sovereign Default Risk and Firm Heterogeneity,” 2020. Manuscript.
- Athreya, Kartik, Xuan S. Tam, and Eric R. Young**, “Does Rising Income Risk Lead to Better Risk Sharing?,” 2007. Manuscript, University of Virginia.
- Barkbu, Bergljot, Barry Eichengreen, and Ashoka Mody**, “Financial crises and the multilateral response: What the historical record shows,” *Journal of International Economics*, 2012, *88*, 422–435.
- Bi, Huixin and Nora Traum**, “Sovereign Risk and Fiscal Information: A Look at the U.S. State Default of the 1840s,” 2020. Working Paper.
- Bianchi, Javier and César Sosa-Padilla**, “Reserve accumulation, macroeconomic stabilization, and sovereign risk,” *Review of Economic Studies*, 2023, p. rdad075.

- Bolton, Patrick, Lee Buchheit, Pierre-Olivier Gourinchas, Mitu Gulati, Chang-Tai Hsieh, Ugo Panizza, and Beatrice Weder di Mauro**, “Born Out of Necessity: A Debt Standstill for COVID-19,” *CEPR Policy Insights*, 2020, *103*, 1–11.
- Bolton, Patrick, Ugo Panizza, and Mitu Gulati**, “Legal Air Cover,” *Journal of Financial Regulation*, 2021, *7*, 189–216.
- Brooke, Martin, Rhys Mendes, Alex Pienkowski, and Eric Santor**, “Sovereign Default and State-Contingent Debt,” 2011. Joint study of the Bank of Canada and the Bank of England.
- Buiter, Willem H. and Anne C. Sibert**, “UDROP: A Contribution to the New International Financial Architecture,” *International Finance*, 1999, *2*, 227–247.
- Chatterjee, S. and B Eyigungor**, “Maturity, Indebtedness and Default Risk,” *American Economic Review*, 2012, *102* (6), 2674–2699.
- Chatterjee, S. and B. Eyigungor**, “A Seniority Arrangement for Sovereign Debt,” *American Economic Review*, 2015, *105*(12), 3740–3765.
- Chatterjee, Satyajit, Dean Corbae, M. Nakajima, and José-Víctor Ríos-Rull**, “A Quantitative Theory of Unsecured Consumer Credit with Risk of Default,” *Econometrica*, 2007, *75*, 1525–1589.
- Cheng, Gong, Javier Diaz-Cassou, and Aitor Erce**, “From Debt Collection to Relief Provision: 60 Years of Official Debt Restructurings through the Paris Club,” 2016. ESM Working paper 2016-20.
- Consiglio, Andrea and Stavros A. Zenios**, “The case for contingent convertible debt for sovereigns,” 2015. The Wharton Financial Institutions Center, Working Paper 15-13.
- David, Antonio C., Jaime Guajardo, and Juan F. Yépez**, “The Rewards of Fiscal Consolidation: Sovereign Spreads and Confidence Effects,” *IMF Working Papers /19/141*, 2019.

- Dias, Daniel A. and Christine Richmond**, “Duration of Capital Market Exclusion: An Empirical Investigation,” 2009. Working Paper, UCLA.
- Dvorkin, Maximiliano, Juan M. Sánchez, Horacio Sapriza, and Emircan Yurdagul**, “Sovereign Debt Restructurings,” *American Economic Journal: Macroeconomics*, April 2021, 13 (2), 26–77.
- Eaton, Jonathan and Mark Gersovitz**, “Debt with potential repudiation: theoretical and empirical analysis,” *Review of Economic Studies*, 1981, 48, 289–309.
- Froot, Kenneth A.**, “Buybacks, Exit Bonds, and the Optimality of Debt and Liquidity Relief,” *International Economic Review*, 1989, 30 (1), 49–70.
- Gelpern, Anna, Sean Hagan, and Adnan Mazarei**, “Debt standstills can help vulnerable governments manage the COVID-19 crisis,” *PIIE COVID-19 series*, 2020.
- Gu, Grace Weishi and Zachary R. Stangebye**, “Costly Information and Heteroskedasticity in Sovereign Risk Spreads,” *International Economic Review*, 2023, 64 (4), 1397–1429.
- Hatchondo, Juan Carlos and Leonardo Martinez**, “Long-duration bonds and sovereign defaults,” *Journal of International Economics*, 2009, 79, 117 – 125.
- Hatchondo, Juan Carlos and Leonardo Martinez**, “Calibrating the income cost in models of sovereign defaults,” 2017. in *Rethinking Fiscal Policy after the Crisis*, Cambridge University Press.
- Hatchondo, Juan Carlos, Leonardo Martinez, , and Juan M. Sanchez**, “Mortgage defaults,” *Journal of Monetary Economics*, 2015, 76, 173–190.
- Hatchondo, Juan Carlos, Leonardo Martinez, and César Sosa-Padilla**, “Voluntary Sovereign Debt Exchanges,” *Journal of Monetary Economics*, 2014, 61, 32–50.
- Hatchondo, Juan Carlos, Leonardo Martinez, and César Sosa Padilla**, “Debt dilution and sovereign default risk,” *Journal of Political Economy*, 2016, 124(5), 1383–1422.
- Hatchondo, Juan Carlos, Leonardo Martinez, and Francisco Roch**, “Constrained Efficient Borrowing with Sovereign Default Risk,” 2020. Unpublish manuscript.

- Hatchondo, Juan Carlos, Leonardo Martinez, and Francisco Roch**, “Fiscal rules and the sovereign default premium,” *American Economic Journal: Macroeconomics*, 2022, *14*(4), 244–273.
- Hatchondo, Juan Carlos, Leonardo Martinez, and Horacio Sapriza**, “Quantitative properties of sovereign default models: solution methods matter,” *Review of Economic Dynamics*, 2010, *13* (4), 919–933.
- Hatchondo, Juan Carlos, Leonardo Martinez, and Yasin Kürşat Önder**, “Non-defaultable debt and sovereign risk,” *Journal of International Economics*, 2017, *105*, 217–229.
- Hatchondo, Juan Carlos, Leonardo Martinez, Yasin Kürşat Önder, and Francisco Roch**, “Sovereign cocos,” 2020. Manuscript.
- IMF**, “State-Contingent Debt Instruments for Sovereigns,” 2017. IMF Policy Paper. International Monetary Fund.
- IMF**, “State-Contingent Debt Instruments for Sovereigns—Annexes,” 2017. IMF Policy Paper. International Monetary Fund.
- IMF**, “Coming Down to Earth: How to Tackle Soaring Public Debt,” 2023. World Economic Outlook, Chapter 3, April.
- Jaramillo, Laura and Catalina Michelle Tejada**, “Sovereign Credit Ratings and Spreads in Emerging Markets; Does Investment Grade Matter?,” *IMF Working Papers* *11/44*, 2011.
- Krugman, Paul**, “Financing vs. forgiving a debt overhang,” *Journal of Development Economics*, 1988, *29* (3), 253–268.
- Krugman, Paul**, “Market-based debt-reduction schemes,” 1988. NBER Working Paper 2587.
- Lang, Valentin, David Mihalyi, and Andrea F. Presbitero**, “Borrowing Costs after Sovereign Debt Relief,” *American Economic Journal: Economic Policy*, 2023, *15*, 331–358.

- Li, Wenli and Pierre-Daniel Sarte**, “U.S. consumer bankruptcy choice: The importance of general equilibrium effects,” *Journal of Monetary Economics*, 2006, 53, 613–631.
- Livshits, I., J. MacGee, and M. Tertilt**, “Consumer Bankruptcy: A Fresh Start,” *American Economic Review*, 2008, 97, 402–418.
- Mallucci, Enrico**, “Natural disasters, climate change, and sovereign risk,” *Journal of International Economics*, 2022, 139, 103672.
- Mihalache, Gabriel**, “Sovereign default resolution through maturity extension,” *Journal of International Economics*, 2020, 125, 103326.
- Phan, Toan and Felipe Schwartzman**, “Climate Defaults and Financial Adaptation,” 2021. Unpublish manuscript.
- Sachs, Jeffrey**, “The Debt Overhang of Developing Countries,” 1989.
- Sanchez, Juan M., Horacio Saprizo, and Emircan Yurdagul**, “Sovereign Default and Maturity Choice,” *Journal of Monetary Economics*, 2018, 95, 72–85.
- Sturzenegger, Federico and Jeromin Zettelmeyer**, “Haircuts: estimating investor losses in sovereign debt restructurings, 1998-2005,” *Journal of International Money and Finance*, 2008, 27 (5), 780–805.
- Weber, Axel A., Jens Ulbrich, and Karsten Wendorff**, “Safeguarding financial market stability, strengthening investor responsibility, protecting taxpayers A proposal to reinforce the European Stability Mechanism through supplementary bond issuance terms,” 2011. Research Paper, Deutsche Bundesbank.
- Weidemaier, W. Mark C. and Mitu Gulati**, “Necessity and the Covid-19 pandemic,” *Capital Markets Law Journal*, 2020, 15(3), 277–293.
- Wright, Mark L. J.**, “Restructuring Sovereign Debts with Private Sector Creditors: Theory and Practice,” 2011. In *Sovereign Debt and the Financial Crisis: Will This Time Be Different?*, eds. Carlos A. Primo Braga and Gallina A. Vincelette. 2011, World Bank: Washington, D.C., Pages 295-315.

Appendix

A A two-period model

We next present a stylized two-period model that illustrates why write-offs may be preferable over standstills for providing debt relief. We show that by lowering future debt, and thus, by lowering the future default probability, write-offs reduce the deadweight cost of defaulting more than a standstill. We also show that write-offs can dominate a standstill even when we assume a sudden stop in the first period. Intuitively, standstills tend to generate a short-term gain at the expense of a long-term loss due to additional debt accumulation. Therefore, the key property for preferring a write-off over a standstill is that the sovereign is not too impatient.

Environment. There are two periods, 1 and 2. Both the borrower and lenders are risk neutral. Lenders operate in a competitive environment and have a discount factor of 1. The borrower's discount factor $\beta \in (0, 1)$. The borrower's initial debt is given by $b > 0$ legacy bonds. Each legacy bond pays a coupon of δ units in period 1 and a principal of 1 unit in period 2. The borrower can default in period 2 (we abstract from default incentives in period 1). There is a stochastic resource/utility cost of defaulting ϕ with support $[0, \bar{b}]$. The pdf for ϕ is denoted by f and its cdf by F . The density f is continuous, and $f > 0$ for all $\phi \in [0, \bar{b}]$. There is no income.

Value under repayment. The government defaults in period 2 if $b > \phi$. Thus, the borrower repays b with probability $1 - F(b)$ and its expected utility in default states is $-\int_0^b \phi f(\phi) d\phi$. This implies that in period 1, a borrower that starts with b bonds expects a continuation value of

$$V(b) = \max_{b' \in [0, \bar{b}]} \left\{ \underbrace{-\delta b + q(b')(b' - b)}_c - \beta[1 - F(b')]b' - \beta \int_0^{b'} \phi f(\phi) d\phi \right\}. \quad (\text{A.1})$$

Risk-neutrality and the assumption $\beta < 1$ imply the government has no incentive to save. Given that we are going to focus on cases with $b > 0$, the constraint $b' \geq 0$ is not binding.

The objective function is flat in b' for $b' \geq \bar{b}$, so the constraint $b' \leq \bar{b}$ is not restrictive. We are going to use \hat{b} to denote the optimal borrowing rule of the problem above.

Bond price. Competition between lenders ensure that the equilibrium bond price schedule satisfies

$$q(b') = 1 - F(b').$$

Standstill. A debt standstill consists on postponing the payment of the δb coupons maturing in period 1. The value of repaying with a standstill satisfies

$$V^{DS}(b) = \max_{b' \in [0, \bar{b}]} \left\{ q(b') (b' - b(1 + \delta)) - \beta[1 - F(b')]b' - \beta \int_0^{b'} \phi f(\phi) d\phi \right\}. \quad (\text{A.2})$$

We are going to use \hat{b}^{DS} to denote the optimal borrowing rule with a standstill.

The following lemma establishes useful properties for the propositions that follow. It shows the continuity of functions V and V^{DS} , and that the optimal borrowing is interior and continuous. For the latter, we need the following assumption.

Assumption 1 *The density f is such that*

$$[1 - F(b')] (b' - b) - \beta[1 - F(b')]b' - \beta \int_0^{b'} \phi f(\phi) d\phi$$

*is strictly concave for all $b > 0$, $\beta \in (0, 1)$.*²¹

Lemma 2 *Given assumption 1, the functions V and V^{DS} are continuous in b and β . The borrowing rule $\hat{b}(b) \in (0, \bar{b})$ for $b \in [0, \bar{b})$ and is continuous. The borrowing rule $\hat{b}^{DS}(b) \in (0, \bar{b})$ for $b \in [0, \bar{b}/(1 + \delta))$.*

Proof. The continuity of $\{V, V^{DS}, \hat{b}\}$ follows from the continuity of the objective functions in problems (A.1)-(A.2), the compactness and continuity of the choice set $[0, \bar{b}]$, the strict concavity of the objective function in equation (A.1), and the theory of the maximum.

The first order derivative of the objective function in equation (A.1) is

$$[1 - F(b')] (1 - \beta) - f(b') (b' - b) > 0 \quad \forall b' \leq 0 \text{ and } b \geq 0,$$

²¹An example of such probability distribution is the uniform one.

implying that $\hat{b}(b) > 0$.

Given that $f(\bar{b}) > 0$, the first order derivative

$$[1 - F(b')](1 - \beta) - f(b')(b' - b) < 0 \quad \text{evaluated at } b' = \bar{b} \text{ and for } b < \bar{b},$$

implying that $\hat{b}(b) < \bar{b}$.

The proof for $\hat{b}^{DS}(b) \in (0, \bar{b})$ is analogous. ■

In what follows, we restrict attention to initial debt levels $b \in [0, \bar{b}/(1 + \delta))$, which ensures the first order conditions hold with equality. The next proposition shows that both, standstills and write-offs are welfare enhancing for the government.

Proposition 3 $V^{DS}(b) > V(b)$ and $V(b(1 - \theta)) > V(b)$ for all $b \in [0, \bar{b}/(1 + \delta))$ and write-off magnitudes $\theta \in (0, 1)$.

Proof.

$$\begin{aligned} V(b) &= -\delta b - q\left(\hat{b}(b)\right)b + q\left(\hat{b}(b)\right)\hat{b}(b) - \beta[1 - F(\hat{b}(b))]\hat{b}(b) - \beta \int_0^{\hat{b}(b)} \phi f(\phi) d\phi \\ &< -\delta b q\left(\hat{b}(b)\right) - q\left(\hat{b}(b)\right)b + q\left(\hat{b}(b)\right)\hat{b}(b) - \beta[1 - F(\hat{b}(b))]\hat{b}(b) - \beta \int_0^{\hat{b}(b)} \phi f(\phi) d\phi \\ &\leq -q\left(\hat{b}^{DS}(b)\right)b(1 + \delta) + q\left(\hat{b}^{DS}(b)\right)\hat{b}^{DS}(b) - \beta[1 - F(\hat{b}^{DS}(b))]\hat{b}^{DS}(b) - \beta \int_0^{\hat{b}^{DS}(b)} \phi f(\phi) d\phi \\ &= V^{DS}(b) \end{aligned}$$

where the second line follows from $\hat{b}(b) > 0$ and, thus, $q\left(\hat{b}(b)\right) < 1$, and the third line follows from the definition of \hat{b}^{DS} .

The inequality $V(b(1 - \theta)) > V(b)$ is trivial.

■

Proposition 3 shows that both debt-relief policies do increase the sovereign's welfare. The question is if we can rank between the two debt relief policies. For that, we will need the following Lemma.

Lemma 4 *The borrowing policy $\hat{b}(b)$ is strictly increasing and $\hat{b}^{DS}(b) > \hat{b}(b)$ for all $b \in [0, \bar{b}/(1 + \delta))$ and write-off percentages $\theta \in (0, 1)$.*

Proof. Let $0 \leq b_0 < b_1 < \bar{b}/(1 + \delta)$. In order to simplify notation, let $b'_i = \hat{b}(b_i)$ for $i = 0, 1$.

First, the optimality of b'_0 for $b = b_0$ implies

$$\begin{aligned}
& -(\delta + 1 - F(b'_0)) b_0 + (1 - F(b'_0)) (1 - \beta) b'_0 - \beta \int_0^{b'_0} \phi f(\phi) d\phi - \\
& \left[-(\delta + 1 - F(b')) b_0 + (1 - F(b')) (1 - \beta) b' - \beta \int_0^{b'} \phi f(\phi) d\phi \right] \geq 0 \text{ for all } b' \leq b'_0,
\end{aligned}$$

which is equivalent to

$$[F(b'_0) - F(b')] b_0 + (1 - \beta) [(1 - F(b'_0)) b'_0 - (1 - F(b')) b'] - \beta \int_{b'}^{b'_0} \phi f(\phi) d\phi \geq 0 \text{ for all } b' \leq b'_0. \quad (\text{A.3})$$

Equation A.3 and $F(b'_0) - F(b') \geq 0$ imply

$$[F(b'_0) - F(b')] b_1 + (1 - \beta) [(1 - F(b'_0)) b'_0 - (1 - F(b')) b'] - \beta \int_{b'}^{b'_0} \phi f(\phi) d\phi \geq 0 \text{ for all } b' \leq b'_0. \quad (\text{A.4})$$

Inequality A.4 implies that $b'_1 \geq b'_0$.

The derivative of the objective function for initial debt $b = b_1$ at $b' = b'_0$ is

$$[1 - F(b'_0)] (1 - \beta) - f(b'_0) (b'_0 - b_1) > \underbrace{[1 - F(b'_0)] (1 - \beta) - f(b'_0) (b'_0 - b_0)}_{\text{First order condition for } b' \text{ with initial debt } b=b_0} = 0, \quad (\text{A.5})$$

implying that the objective function is strictly increasing at $b' = b_0$ when the government enters period 1 with $b = b_1$. Equations (A.4)-(A.5) imply $b'_1 > b'_0$.

Regarding the second part of the lemma, notice that debt payments in period 1 do not affect optimal borrowing. Thus,

$$\begin{aligned}
\hat{b}^{DS}(b) &= \underset{b'}{\text{Argmax}} \left\{ q(b') (b' - b(1 + \delta)) - \beta [1 - F(b')] b' - \beta \int_0^{b'} \phi f(\phi) d\phi \right\} \\
&= \underset{b'}{\text{Argmax}} \left\{ -\delta(1 + \delta)b + q(b') (b' - b(1 + \delta)) - \beta [1 - F(b')] b' - \beta \int_0^{b'} \phi f(\phi) d\phi \right\} \\
&= \hat{b}(b(1 + \delta)).
\end{aligned}$$

From the first part of the lemma, we know $\hat{b}(b(1 + \delta)) > \hat{b}(b)$. ■

Intuitively, Lemma 4 follows from the stronger incentives to dilute debt when the gov-

ernment enters a period with higher debt. The stronger incentives to issue debt with a standstill lead the government to issue debt at a lower price. This unequivocally lowers the market value of debt because i) a standstill swaps a sure coupon payment δb in $t = 1$ for an uncertain payment in $t = 2$, and ii) the payment due at $t = 2$ is subject to a higher default probability. This capital loss resembles ones shown in Figure 4.

The next proposition shows the main result of the paper through the lens of the stylized model. It shows why write-offs may dominate standstills. Formally, the proposition establishes that when the sovereign is sufficiently patient, we can always find a write-off that leaves lenders indifferent between the write-off and the standstill, while leaving the sovereign strictly better off than with the standstill.

Proposition 5 *For any $b \in [0, \bar{b}/(1 + \delta))$, there exists a cutoff $\underline{\beta}(b)$ and write-off θ^* such that:*

$$V(b(1 - \theta^*)) > V^{DS}(b), \text{ and} \\ b(1 - \theta^*) \left(\delta + q \left(\hat{b}(b(1 - \theta^*)) \right) \right) = bq \left(\hat{b}^{DS}(b) \right) (1 + \delta) \quad \text{for all } \beta \in (\underline{\beta}(b), 1).$$

Proof.

Since creditors experience a capital loss with a standstill, i.e.,

$$bq \left(\hat{b}^{DS}(b) \right) (1 + \delta) < b \left[\delta + q \left(\hat{b}(b) \right) \right],$$

and the market value is a continuous function, it is always possible to find a write-off $\theta^* \in (0, 1)$ that replicates the capital loss generated by the standstill. Using $b'_{\theta^*} = \hat{b}(b(1 - \theta^*))$ and $b'_{DS} = \hat{b}^{DS}(b)$, the differential welfare effect for the sovereign

$$\begin{aligned} V(b(1 - \theta^*)) - V^{DS}(b) &= -b(1 - \theta^*)[\delta + q(b'_{\theta^*})] + q(b'_{\theta^*})b'_{\theta^*} - \beta [1 - F(b'_{\theta^*})] b'_{\theta^*} - \beta \int_0^{b'_{\theta^*}} \phi f(\phi) d\phi - \\ &\quad \left[-bq(b'_{DS})(1 + \delta) + q(b'_{DS})b'_{DS} - \beta [1 - F(b'_{DS})] b'_{DS} - \beta \int_0^{b'_{DS}} \phi f(\phi) d\phi \right] \\ &= \underbrace{(q(b'_{\theta^*})b'_{\theta^*} - q(b'_{DS})b'_{DS})}_{c_1(b(1 - \theta^*)) - c_1^{DS}(b)} (1 - \beta) + \beta \times \underbrace{\int_{b'_{\theta^*}}^{b'_{DS}} \phi f(\phi) d\phi}_{E[c_2(b(1 - \theta^*)) - c_2^{DS}(b)] > 0} = g(\beta). \end{aligned} \tag{A.6}$$

At $\beta = 1$, the government does not have an incentive to save nor borrow and, therefore, chooses $b'_{\theta^*} = b(1 - \theta^*)$ and $b'_{DS} = b(1 + \delta)$. This implies $g(1) > 0$, which jointly with the

continuity of g (Lemma 2) means that there exists a cutoff $\underline{\beta}(b)$ with $g(\beta) > 0$ for all β in $(\underline{\beta}(b), 1)$.

■

Equation (A.6) illustrates the trade-off. On the one hand, the higher future debt that a standstill generates relative to a write-off leads the sovereign to incur more deadweight costs of defaulting. This depresses future consumption and is represented by the second term in equation (A.6). When the fall in the bond price does not compensate for the higher sovereign borrowing, a standstill may enable the sovereign to consume more in the short-run ($c_1^{DS}(b) > c(b(1 - \theta^*))$). However, when the sovereign is sufficiently patient, the potential short-run benefit of the standstills is offset by the future higher cost. Our quantitative analysis suggests that write-offs are more effective than standstills for empirically plausible discount factors.

Two final remarks are in order. First, notice that the result in Proposition 5 does not hinge on the presence of a debt overhang problem. The key feature is that standstills lead to more future debt and a lower market value of debt. Second, there are no income effects, and the model is silent about shocks to period-1 income. However, we do not think this is a critical limitation. A negative income “shock” in period 1 would have a similar effect to a lower discount factor β , as both increase the value of current vs. future consumption.

We show next that write-offs also dominate standstills when both policies are introduced at a time when the government does not have access to debt markets. It is worth mentioning that the ability to issue debt after a write-off is less beneficial to the sovereign in the two-period model than in the infinite-horizon one. Unlike in the infinite-horizon setup, in the two-period model, a write-off does not expand the borrowing set $q(b')b'$.

A.1 A two-period model with sudden stops

The setup is the same as the one studied before with the exception that we let the cost of defaulting to have $[0, \infty)$ as support. Since the borrower cannot issue debt in period 1, $b' = b$ and the continuation value after repaying is

$$V(b) = -\delta b - \beta[1 - F(b)]b - \beta \int_0^b \phi f(\phi) d\phi.$$

The equilibrium bond price is given by

$$q(b) = 1 - F(b).$$

The continuation value under repayment with a standstill satisfies

$$V^{DS}(b) = -\beta [1 - F(b(1 + \delta))] b(1 + \delta) - \beta \int_0^{b(1+\delta)} \phi f(\phi) d\phi,$$

and the bond price with a standstill satisfies

$$q^{DS}(b) = [1 - F(b(1 + \delta))].$$

The next proposition shows that the borrower is better off and bondholders are worse off with a standstill.

Proposition 6 $V^{DS}(b) > V(b)$ and $q^{DS}(b)(1 + \delta) < b[\delta + q(b)] \forall b > 0$.

Proof.

$$\begin{aligned} V(b) - V^S(b) &= -\delta b - \beta[1 - F(b)]b - \beta \int_{-\infty}^b \phi f(\phi) d\phi + \beta [1 - F(b(1 + \delta))] b(1 + \delta) + \beta \int_{-\infty}^{b(1+\delta)} \phi f(\phi) d\phi \\ &= -\delta b - \beta[1 - F(b)]b + \beta [1 - F(b(1 + \delta))] b(1 + \delta) + \beta \int_b^{b(1+\delta)} \phi f(\phi) d\phi \\ &\leq -\delta b - \beta[1 - F(b)]b + \beta [1 - F(b(1 + \delta))] b(1 + \delta) + \beta [F(b(1 + \delta)) - F(b)] b(1 + \delta) \\ &\leq -\delta b - \beta F(b)b\delta + \beta b\delta \\ &\leq -\delta b[1 - \beta(1 - F(b))] < 0, \end{aligned}$$

where the inequality stems from replacing $\int_b^{b(1+\delta)} \phi f(\phi) d\phi$ with $[F(b(1 + \delta)) - F(b)] b(1 + \delta)$.

$$\begin{aligned} b[\delta + q(b)] - b(1 + \delta)q^{DS}(b) &= b[\delta + 1 - F(b)] - b(1 + \delta)[1 - F(b(1 + \delta))] \\ &= b[F(b(1 + \delta)) - F(b) + \delta F(b(1 + \delta))] > 0. \end{aligned}$$

■

As in the model with borrowing, the borrower is better off with a standstill because it swaps a sure repayment in period 1 with a less-than-sure repayment in period 2 that is also discounted at the rate β . In the region where the government defaults with a standstill but repays without it, i.e., $\phi \in (b, b(1 + \delta))$, the cost of defaulting is below $b(1 + \delta)$. The value of

debt claims at the beginning of period 1 declines with the standstill because the sure coupon payment δ is now exposed to default risk, and the higher debt carried to period 2 increases the default probability.

If the borrower receives a write-off that lowers its initial debt to $b(1 - \theta)$, it is trivial to verify that $V(b(1 - \theta)) > V(b)$. The effect on creditors' is less clear as $q(b(1 - \theta)) > q(b)$. The following proposition establishes that it is possible to find a write-off that strictly Pareto dominates the standstill.

Proposition 7 *For any initial debt b , there is a $\underline{\beta}(b)$ such that for all $\beta \in [\underline{\beta}(b), 1]$, there exists a write-off that both the borrower and bondholders prefer over the standstill: $\forall b > 0$, there is a $\theta^* \in (0, 1)$ such that $V(b(1 - \theta^*)) > V^{DS}(b)$ and $b[\delta + q(b(1 - \theta^*))] > b(1 + \delta)q^{DS}(b)$.*

Proof. Let \underline{b} denote the lowest debt b such that $\underline{b}(\delta + q(\underline{b})) = b(1 + \delta)q^{DS}(b)$. It is easy to verify that $\underline{b} < b$. We will show there is a range of discount factors at which the borrower is strictly better off with \underline{b} than with a standstill.

$$\begin{aligned}
V(\underline{b}) - V^{DS}(b) &= -\delta\underline{b} - \beta[1 - F(\underline{b})]\underline{b} - \beta \int_{-\infty}^{\underline{b}} \phi f(\phi) d\phi + \underbrace{\beta[1 - F(b(1 + \delta))] b(1 + \delta)}_{=q(\underline{b})\underline{b}} + \beta \int_{-\infty}^{b(1+\delta)} \phi f(\phi) d\phi \\
&= -\delta\underline{b} - \beta[1 - F(\underline{b})]\underline{b} + \underbrace{\beta\underline{b}[\delta + 1 - F(\underline{b})]}_{=q(\underline{b})} + \beta \int_{\underline{b}}^{b(1+\delta)} \phi f(\phi) d\phi \\
&= \delta\underline{b}(\beta - 1) + \beta \int_{\underline{b}}^{b(1+\delta)} \phi f(\phi) d\phi.
\end{aligned} \tag{A.7}$$

The expression in equation (A.7) is continuous, strictly increasing in β , takes a negative value at $\beta = 0$, and a strictly positive value at $\beta = 1$. Thus, there exists $\underline{\beta}(b) \in (0, 1)$ such that $V(\underline{b}) \geq V^S(b)$ for $\beta \in [\underline{\beta}(b), 1]$. Notice that $q(b)b$ strictly increasing at $b = \underline{b}$, and the continuity of V and $q(b)b$ implies that there exists a $b(1 - \theta^*) > \underline{b}$ with the properties stated in the proposition. ■

Clearly, if $\beta = 0$, there is no debt relief (other than with a write-off of 100 percent) that is better for the borrower than a delay in debt payments. However, for a high enough borrower's discount factor, it is possible to find write-offs that the borrower prefers over a standstill. This is the case because the write-off lowers the default probability and thus the deadweight cost of defaulting. At the same time, for bondholders, this lower default

probability compensates the reduction in the face value of debt thus the debt value implied by the write-off is higher than the one implied by the standstill.

This result illustrates a key advantage of write-offs over standstills as instruments of debt relief. While standstills increase debt levels and thus the default probability and the expected deadweight cost of defaulting, write-offs reduce indebtedness and thus the default probability and the expected deadweight cost of defaulting.