

NBER WORKING PAPER SERIES

MONETARY POLICY IN THE CAPITALS OF CAPITAL

Elena Gerko
Hélène Rey

Working Paper 23651
<http://www.nber.org/papers/w23651>

NATIONAL BUREAU OF ECONOMIC RESEARCH
1050 Massachusetts Avenue
Cambridge, MA 02138
August 2017

This paper is based on Rey's BBVA lecture delivered at the 2016 Annual AEA Meeting held in San Francisco and at the Foundation BBVA in Madrid. We are grateful to the BBVA foundation. We thank a referee and an editor for excellent suggestions. We also thank seminar participants at the 2016 ASSA Meetings in San Francisco and at the BBVA Foundation in Madrid, Silvia Miranda-Agrippino and Paolo Surico for comments as well as Thomas Ryland, James Cloyne, Peter Karadi and Refet Gurkaynak for help with the data. All errors are ours. Hélène Rey thanks the ERC for financial support (ERC Advanced Grant 695722). The views expressed herein are those of the authors and do not necessarily reflect the views of the National Bureau of Economic Research.

NBER working papers are circulated for discussion and comment purposes. They have not been peer-reviewed or been subject to the review by the NBER Board of Directors that accompanies official NBER publications.

© 2017 by Elena Gerko and Hélène Rey. All rights reserved. Short sections of text, not to exceed two paragraphs, may be quoted without explicit permission provided that full credit, including © notice, is given to the source.

Monetary Policy in the Capitals of Capital
Elena Gerko and Hélène Rey
NBER Working Paper No. 23651
August 2017
JEL No. E4,E52,E58,F41,F6,G15

ABSTRACT

The importance of financial markets and international capital flows have increased greatly since the 1990s. How does this affect the effectiveness of monetary policy? We analyse the transmission of monetary policy in two important financial centres, the United States and the United Kingdom. Studying the responses of mortgage and corporate spreads we find evidence in favour of an important financial channel in both countries. Our identification strategy allows us to study movements in the policy rates and the effect of forward guidance, broadly defined. We also analyse international financial spillovers, which we find to be asymmetric.

Elena Gerko
London Business School
Regents Park
London NW1 4SA UK
egerko@london.edu

Hélène Rey
London Business School
Regents Park
London NW1 4SA
UNITED KINGDOM
and NBER
hrey@london.edu

A data appendix is available at <http://www.nber.org/data-appendix/w23651>

1. Introduction

How does monetary policy work in the “capitals of capital”¹? Monetary policy affects the real economy via different channels. Do these channels depend on financial development and international financial linkages? On being a hegemon or not in the international monetary system? In a keynesian or neo-keynesian world featuring nominal stickiness, output is demand determined in the short run and monetary policy stimulates aggregate consumption and investment. There is no first order responses of spreads or risk premia (see Woodford (2003) and Gali (2008) for classic discussions). But when there are frictions in capital markets, they amplify shocks and affect monetary policy transmission. In such models, (for example Gertler and Kiyotaki (2010)), expansionary monetary policy leads to an increase in the net worth of borrowers, whether they be financial intermediaries or firms. This leads to an increase in lending and an increase in aggregate demand. This is the *credit channel* of monetary policy (Bernanke and Gertler (1995)). Another stream of research has emphasized the *risk-taking channel* of monetary policy (Borio and Zhu (2012), Bruno and Shin (2015) and Coimbra and Rey (2017)) where financial intermediation plays a key role and a monetary policy loosening relaxes leverage constraints. These views of the transmission channel are complementary to one another.

In this paper we start from the observation that the importance of financial markets and international capital flows have increased greatly since the 1990s (see Lane and Milesi-Ferretti (2007) and Gourinchas and Rey (2014)). We focus on the transmission channels of monetary policy that occur through financial intermediation and asset prices (*credit channel* or *risk-taking channel*) that we subsume in a broadly defined *financial channel* of monetary policy. We also note that the recent financial crisis underlines the importance of capital market frictions in macroeconomic modelling. We analyse the effectiveness of monetary policy in two important financial centres, the United States and the United Kingdom, the “capitals of capital”. Our aim is not only to study the transmission of US and UK monetary policies via the *financial channel* domestically but also to look at potential international spillovers of these monetary policies².

1. Cassis and Collier (2010) in a book entitled “Capitals of Capital” provide a description of the rise and fall of international financial centres between 1780 and 2009.

2. See also Passari and Rey (2015) and Rey (2016).

The United States has been at the centre of the International Monetary System at least since Bretton Woods, playing major roles in goods and financial markets. The Dollar is the main currency in banking and a large share of foreign exchange turnover is in Dollars: according to the April 2016 BIS survey 87.6 % of the share of currency turnover (out of 200% since a transaction involves two currencies) was in Dollars. Approximately 60% of disclosed official reserves are held in US Dollars. The United Kingdom was the previous currency hegemon. The internationalization of the pound began early in the 1800s and continued for more than a century. The industrial revolution transformed Britain into the world's richest economy and leading trading nation. The years after the First World War saw the decline of Britain as an international power, but sterling kept a lot of its functions. Only after the Second World War did the decline of sterling accelerate, with a sharp rise in the use of the dollar as an international currency (see Rey (2001)). Chițu et al. (2014) finds that the share of international reserves held in Sterling went from about 80% in 1950 to less than 10% in 2013. London is still however a major financial centre receiving and sending large amounts of financial flows. Both countries are home to deep and sophisticated financial markets and have important international linkages. They are the “capitals of capital”. Recent work has drawn attention to the importance of the US Federal Reserve in setting the tone in international financial markets worldwide with important effects on capital flows, risk-taking of financial intermediaries and on risky asset prices. Comovements in those variables across the planet is what Rey (2013) called the *global financial cycle* (see also Miranda-Agrippino and Rey (2015), Bernanke (2016)). But just how sensitive is a country like the United Kingdom to the global financial cycle? As the former centre country of the international monetary system how independent is its monetary policy from the current hegemon? And how potent is UK domestic monetary policy in the current environment of large capital mobility across borders?

The empirical analysis of monetary policy effectiveness has a long and distinguished tradition making it one of the most studied empirical questions in macroeconomics (for a recent excellent survey see Ramey (2016)). We identify monetary policy shocks using high frequency asset price movements around monetary policy events (such as FOMC announcements) following Bagliano and Favero (1999), Kuttner (2001), Gürkaynak et al. (2005), Gertler and Karadi (2015), Nakamura and Steinsson (2013) and others. The idea behind

the identification scheme is that only monetary policy or monetary policy announcements move asset prices in tight windows around monetary policy events. As in Gertler and Karadi (2015) we use these high frequency price movements as external instruments in a proxy SVAR (see Stock and Watson (2008), Stock and Watson (2012) and Mertens and Ravn (2013)). While this methodology has been used in the context of the United States, it has been very rarely used elsewhere, due to data availability and differences in monetary policy frameworks. More generally, there are surprisingly few papers focusing on the effect of UK monetary policy on the economy.³ Cloyne and Hürtgen (2016) construct a new measure of monetary policy innovations for the UK based on the Romer and Romer (2004) methodology. They estimate peak responses of about -0.6% for industrial production for a 100 bp tightening of the Bank of England and an inflation rate decrease of about 100 bp but they do not investigate the financial channels of monetary policy. Cesa-Bianchi et al. (2016) is a contemporaneous paper to ours who uses local projection methods and high frequency instruments (with a different methodology and different variables from ours) to study UK monetary policy. It finds in particular evidence that a tightening raises forward real rates and lowers break-even inflation.

One of our paper's contribution is to take seriously the importance of the different institutional set ups of the UK and the US in terms of monetary policy framework when performing the estimations. We show that the methodology used by Gertler and Karadi (2015) in the US context where they exploit surprises in specific Fed Funds Futures market cannot be straightforwardly applied to the UK. Instead, we use a set of high frequency instruments (Short Sterling Futures) which, unlike Fed Funds Futures, do not aggregate only information about the policy rate. Thanks to different timings of monetary policy events in the UK, we allow for a separate identification of monetary policy rate shocks and forward guidance shocks, broadly defined as shocks affecting the price of Short Sterling Futures during tight windows around minutes and inflation reports. In our sample, most of the information about monetary policy in the UK is communicated around minutes and inflation reports while policy rate announcements are largely void of information content

3. For an early study using international data including the UK see Sims (1992). For a study of UK monetary policy using a VAR with sign restrictions see Mountford (2005). Ellis et al. (2014) estimate a FAVAR model.

once the zero lower bound is hit in March 2009. In the US, monetary policy announcements about the policy rate are accompanied by a statement containing some information about future policy and the state of the economy. For the US we confirm the importance of a financial channel of monetary policy as described by Gertler and Karadi (2015). We also find evidence of important spillovers of US monetary policy on the UK, despite the flexible sterling exchange rate. Indeed in terms of the financial variables we study, the Fed monetary policy is almost as potent in the UK as it is at home.

We also have new results on the domestic effects of UK monetary policy. We find evidence of a *financial channel*, measured by the responses of mortgage and corporate spreads to the Bank of England monetary policy shocks. The financial channel is roughly as important for the UK as it is in the US. Furthermore, we cannot find any evidence of spillovers going from the UK to the US, validating the view that the United States is the current hegemon of the International Monetary System.

The remainder of the paper is structured as follows. In Section 2 we review briefly the theoretical literature on the credit and risk-taking channels of monetary policy. In Section 3 we describe the monetary policy frameworks of the US Federal Reserve and the Bank of England, pointing out the differences in the timing of the announcements and in their communication strategies. Section 4 presents our identification schemes for the US and the UK making use of different financial instruments while Section 5 describes the empirical model used. Finally, Section 6 analyses our results in both countries as well as the international spillovers.

2. The financial channel of monetary policy

The literature has long ago recognized agency problems as an important source of business cycle amplification (Bernanke and Gertler (1989)). When agency costs between borrowers and lenders are important, there is a wedge between the opportunity cost of internal finance and the cost of external finance: the external finance premium. The financial accelerator mechanism (Bernanke et al. (1999)) has been mostly studied in the context of non-financial corporations

and households (Kiyotaki and Moore (1997)).⁴ Part of the recent literature has focused on the role of these frictions in affecting monetary policy transmission. In such models, expansionary monetary policy leads to an increase in the net worth of borrowers, whether they be financial intermediaries or firms. This mitigates adverse selection and moral hazard problems, decreasing the size of the external finance premium. Hence, there is an increase in lending. This is the *credit channel* of monetary policy.⁵ Another stream of research has emphasized the *risk-taking channel* of monetary policy (Borio and Zhu (2012), Bruno and Shin (2015)), of which Coimbra and Rey (2017) provides a general equilibrium model. Coimbra and Rey (2017) features heterogeneous intermediaries with limited liability. Monetary loosening induces more risk-taking due to increased risk-shifting by the less risk averse intermediaries which end up dominating the market in good times. These intermediaries price assets marginally and compress risk premia during booms. Both the credit channel (or net worth channel) and the risk-taking channels are part of what we call the *financial channel* of monetary policy transmission. From an empirical point of view, both lead to a loosening of financial constraints and a decrease in risk premium when there is a monetary policy expansion. They are hard to disentangle using only macroeconomic data but analysing the dynamics of the cross section of leverage of intermediaries helps. A distinctive feature of Coimbra and Rey (2017) is that a monetary expansion when the interest rate level is already low increases risk concentration and leads to skewness in the distribution of leverage across banks. Analysing thoroughly the *financial channel* of monetary policy will in general require studying the responses to monetary policy shocks of asset prices (credit spreads, risk premia, exchange rates) and, where possible, leverage of intermediaries or capital flows in conjunction with the responses of the standard variables of a monetary VAR (output, inflation)⁶.

4. There is a rapidly growing literature modeling some type of balance sheet constraints: Lorenzoni (2008); Fostel and Geanakoplos (2012), Christiano et al. (2010).

5. Recently, there has been a flurry of models featuring explicitly financial intermediaries (Brunnermeier and Sannikov (2014), He and Krishnamurthy (2013), Adrian and Boyarchenko (2015), Coimbra (2016). Some aim at analysing specifically monetary policy transmission, e.g. Gertler and Kiyotaki (2010), Gertler and Karadi (2011), Cúrdia and Woodford (2010).

6. For empirical analyses of the risk taking channel using very granular balance sheet data see Jimenez et al. (2014) and Morais et al. (2015). For a large Bayesian VAR analysis

Most movements in the policy rates (whether the Fed Funds rate or the Bank rate in the UK) are due to the systematic component of monetary policy, which reacts endogenously to developments in the economy and to changes in expectations of the policy makers regarding future conditions. It is therefore famously difficult to estimate causal effects of monetary policy on macroeconomic variables. Estimating causal effects of monetary policy on financial variables may be even more of a challenge given how quickly asset prices respond to monetary policy. In a standard Cholesky ordering⁷ it is assumed that no variables can respond to the policy rate within the period, which is hardly a tenable proposition for asset prices. It becomes therefore paramount to look for alternative identification schemes to analyse the *financial channel* of monetary policy transmission. One possibility is to use the Romer and Romer (2004) narrative approach, a road pursued by Miranda-Agrippino and Rey (2015) for the US and Cloyne and Hürtgen (2016) for the UK (though this latter paper does not investigate the financial channel of monetary policy). Another possibility, which we pursue in this paper is to use a high frequency approach to identification⁸. The advantage of this method is that it will allow us to discuss not only the causal effect of movements in the policy rates on asset prices but also the effect of *forward guidance*. This is where an intimate knowledge of monetary policy frameworks is required.

3. Monetary policy frameworks

3.1. *Federal Reserve*

The monetary policy framework of the United States is well known. The Federal Open Market Committee (FOMC) sets monetary policy. It consists of the members of the Board of Governors of the Federal Reserve System and five Reserve Bank presidents. The FOMC holds eight regularly scheduled meetings during the year, and other meetings as needed. After each meeting the committee releases the statement which contains the decisions regarding

combining real economy and international financial variables including capital flows and credit aggregates see Miranda-Agrippino and Rey (2015)

7. See Christiano et al. (1999).

8. Cesa-Bianchi et al. (2016) also use a high frequency approach for part of their analyses.

monetary policy implementations (including the Fed Funds rate target) as well as a short summary of the current and prospective state of the economy. So for our purposes this means that at the time of FOMC meetings we have not only a statement about the policy rate but also a statement which we define broadly as *forward guidance* and which reveals information about future policy and future state of the economy as seen by the FOMC. The minutes of regularly scheduled meetings are released three weeks after the date of the policy decision.⁹

3.2. Bank of England

The Bank of England follows an inflation target since 1992. Since 1997 the Bank of England has had operational independence. Starting in January 2000 the UK Monetary Policy Committee meets monthly to decide on monetary policy. After every meeting the decisions regarding the policy rate are announced by publishing a news release on the website of the Bank of England at 12:00pm the first or the second Thursday of each month. From the 5th of March 2009 the Monetary Policy Committee in addition to setting the Bank rate also sets a target for the level of assets to be financed by central bank reserves. The Bank of England provides information about the current and expected state of the economy in separate news releases. The Bank of England Inflation report is published 4 times a year and becomes available at 10:30am on the second Wednesday in November, August, May and February. Minutes of each Monetary Policy Committee meeting are published at 9:30am on Wednesday two weeks after the meeting has taken place. The important difference between the way the monetary policy is conducted in the UK compared to the US is that the policy rate decision at the time of the announcement is not accompanied by any statement about the economy or about future policy. Information about the economy or future policy come at distinct times when minutes and the inflation reports are released. Therefore this setting allows us to disentangle two separate effects of monetary policy: the direct effect of the policy rate change from the effect of *forward guidance* defined broadly as news on the future path of interest rates or on the Bank view on the future state of the economy. For the UK, the announcement dates and times are those of releases of Monetary Policy Committee decisions, minutes and inflation reports releases. The current dataset contains 180 policy rates decisions, 179 minutes releases

9. <https://www.federalreserve.gov/monetarypolicy/fomccalendars.htm>

and 60 inflation reports from January 2000 to January 2015 (between 1997 and 2000 announcement times were not scheduled and before 1999 minutes were released with a different timing)¹⁰.

4. Identification of monetary policy shocks

The definition of a monetary policy shock is not an easy one to formulate. Most movements in the policy rates are due to the systematic component of monetary policy rather than to deviations from it. We define a monetary policy shock as an unanticipated movement in monetary policy or a piece of news about future monetary policy, exogenous to other current and lagged endogenous variables in the model and uncorrelated with other exogenous shocks. This can be interpreted as a shift in central bank preferences, a change in the relative standing of people in the monetary committee, a change in the judgement about future policy or in the expectations about future economic developments¹¹. This shock may be about the current policy stance or about forward guidance, broadly defined. Identifying shocks allows us to estimate the *causal* effect of monetary policy on macroeconomic and financial variables.

4.1. High Frequency Identification

We use a high frequency identification strategy for the UK and the US. The general idea behind that identification strategy is that in the short window around monetary policy announcements (15 or 30 minute windows), it is very likely that the most important shock hitting the economy is the monetary policy shock. For such a strategy, we need to discuss in detail not only the timing of monetary policy announcements and what they reveal (pure policy rate decision versus news about forward guidance and the economy) but also which market instruments are used to measure surprises (futures of the policy rate or other market prices) and what information these instruments price.

10. The schedule of communications changed in august 2015. More details can be found at <http://www.bankofengland.co.uk/publications/Pages/news/2016/070.aspx>

11. For a discussion on the informational content of high-frequency monetary surprises in the context of monetary policy shock identification see Miranda-Agrippino (2016). For an extensive and thorough discussion on identification and propagation of monetary policy shocks in the domestic context see Miranda-Agrippino and Ricco (2017).

4.1.1. Federal Funds Futures (FF). For the United States, several papers use a high frequency identification of monetary policy shocks by analysing movements in Federal Funds Futures (FF) prices around Federal Open Market Committee announcements.¹² The Fed Fund futures contract gives an insight into market opinion of the average daily Fed Funds effective rate for a given calendar month. It is traded on the Chicago Board of Trade exchange and is quoted as 100 less the interest rate. On every trading day the contract is available for the first 36 calendar months into the future. This instrument is used in the market to hedge against or speculate on changes in short term interest rates given innovations to the monetary policy in the US.¹³

Gertler and Karadi (2015) combines this high frequency identification method with a proxy SVAR to study the effect of monetary policy on financial variables. Specifically, they use the movement of the fourth Fed Funds futures contract (FF4) around the times when the FOMC press release is published to identify monetary policy shocks. This particular future contract measures how the market revises its expectations about the Fed Funds rate 3 months from the current date given the new information released by the FOMC. The movements of futures prices are not necessarily expected to be positively correlated with movements of the spot prices as they measure changes in the expectations of market participants. For example, markets might have been pricing in a larger move of the Fed Funds rate and might have to re-adjust the price of the future contract in a direction opposite to the actual move of the rate. Or, if the rate was not changed at the current meeting, market participants may increase the probability of the target rate being readjusted in the next meeting. The target rate change itself is an important component in anchoring market expectations but it is not the only part of the press release that affects the market's views of the Fed Funds rate 3 months ahead. The short statement which FOMC releases together with the rate decision is a crucial new piece of information which becomes available to the market participants at the time of the announcement. As a result market expectations about rates movements in the next quarter are being revised also according to the content of the statement. Hence surprises in the Fed Funds futures do not reflect a pure shock

12. See Baglioni and Favero (1999), Kuttner (2001), Gürkaynak et al. (2005), Gertler and Karadi (2015), Nakamura and Steinsson (2013).

13. Please refer to the CME group website for the full description of the contract.

of the policy rate but also a forward guidance shock, broadly defined as some information about future policy or judgement about the future of the economy. Gertler and Karadi (2015) uses the shocks in the FF4 to instrument the one year government bond rate as the policy rate in their VAR. Their justification for using the shocks to instrument the one year rate is precisely to capture the effect of forward guidance on financial and macroeconomic variables in the VAR. They find that a monetary policy tightening of 20 bp in the one year rate leads to an increase in mortgage rates of about 7 bp and of 15 bp in the corporate bond rate. In each case the increase is due to the excess premium, defined as the sum of the credit spread and the term premium.

In this paper, we follow the literature as far as the US data are concerned and use the change in the price of the Fed Funds Future contract (FF4) measured in a tight window around each policy announcement to instrument the US monetary policy shock. US data are special in the sense that the Fed Funds futures directly represent market opinion about the policy rate for a given month. No such instruments are traded in the UK. However, short-term interest rate futures are available and can potentially play a similar role as the Fed Funds future contract in identifying monetary policy shocks.

4.1.2. Short-Sterling Future (SS). For the UK, there is no equivalent to the Fed Funds Future contract *stricto sensu*. Short Sterling Futures (SS) is a three-month sterling future which is traded at ICE Futures Europe (part of the Intercontinental Exchange). The futures quotation is defined as 100 less an interest rate on three month deposit of £500,000 on the contract settlement date.¹⁴ This contract is an analogue of the Eurodollar future contract in the US, and given that this is the only future contract on short-term interest rates available for the UK economy with a reasonable time series we use it in our analysis.

It is important to keep in mind that even though short term interest rates are closely linked to the policy rate there is not a one-to-one mapping. By measuring the difference in prices of SS around the announcements we are

14. For more details regarding the ICE Futures Europe FSS contract specifications please refer to <https://www.theice.com/api/productguide/spec/37650330/pdf>.

capturing changes in expectations of the market regarding the costs of short term credit.

Tick-by-tick data for trading activities on all SS contracts available on each date of monetary policy announcements were acquired from the Thompson Reuters Tick history dataset. We apply the same methodology as Gürkaynak et al. (2005) to construct surprises. We measure the difference in the price of the future contract in a tight window before (10 minutes) and after (20 minutes) every monetary policy event.¹⁵

4.2. *Differences between the US and the UK*

Because of the differences in traded instruments that we highlighted and because of the different timing of announcements between the US and the UK we cannot replicate existing studies on the effect of US monetary policy on UK data. SS price movements around announcements are not capturing only the market surprises about current and future path of the policy instrument. What we can do however is to measure how the market expectations of the cost of short-term bank credit changes given innovations to monetary policy. Changes in the cost of short-term bank credit reflects a combination of expectations regarding the future path of policy rates, the risk premium of the LIBOR – including possible counterparty risk – and demand for cash in the banking sector. Furthermore we can study how this shock propagates through other interest rates to the economy.

Another important difference of our analysis compared to the existing literature on monetary policy VARs is that we can obtain a new “clean” measure of *forward guidance*, broadly defined. The reason is that, unlike the Fed, the Bank of England communicates pure policy rate decisions at a time which is distinct from the releases of minutes and of the inflation report. Minutes and reports provide a lot of information to market participants regarding the future monetary policy and the judgement of the Bank about the future state of the economy. This allows us to separate the market reactions to the policy rate announcements from the effect of the information about the state of the economy and on the course of future policy. In the case of the US these two effects are partially mixed together because the rate decision is accompanied by a short statement in the press release published by FOMC.

15. More details about construction of surprises are in Appendix B.

In the UK, it is possible to measure the first effect by taking the difference of SS prices around the MPC decisions. Market reaction to Bank of England's *forward guidance* can be directly estimated by focusing on the movement of SS prices around releases of the minutes of MPC meetings and releases of the inflation reports.

5. Proxy SVAR

Like Gertler and Karadi (2015) we combine High Frequency Identification of shocks, which we use as external instruments for the monetary policy variable and a VAR approach to analyse the dynamic responses of real and financial variables, building on Stock and Watson (2012) and Mertens and Ravn (2013).

Let our general structural form of the VAR be:

$$AY_t = \sum_{k=1}^m C_k Y_{t-k} + \varepsilon_t$$

The following reduced form representation can be obtained with the reduced form shock u_t expressed as a function of the structural shocks $u_t = P\varepsilon_t$ and where $D_k = A^{-1}C_k$ and $P = A^{-1}$:

$$Y_t = \sum_{k=1}^m D_k Y_{t-k} + u_t$$

We define Σ the variance-covariance matrix of the reduced form model. We have $\Sigma = E[u_t u_t'] = E[PP']$. We assume $i_t^m \in Y_t$, to be the monetary policy indicator which in our case will be either the US one-year government bond rate or the UK five year-rate. The exogenous variation of the policy indicator stems from the policy shock ε_t^m . Finally, p stands for the column in P corresponding to the impact of the policy shock ε_t^m on each element of the vector of reduced form residuals u_t . For the impulse responses of our economic and financial variables to a policy shock we run:

$$Y_t = \sum_{k=1}^m D_k Y_{t-k} + p\varepsilon_t^m$$

Our instruments Z_t for the monetary policy variables are the surprises to the price of Fed Funds futures or Short Sterling futures in windows around monetary policy announcements. In order for the vector of instrumental variables Z_t to be a valid set of instruments for the monetary policy shock ε_t^m we need $E[z_t \varepsilon_t^{m'}] = \varphi$ and $E[z_t \varepsilon_t^{d'}] = 0$ where ε_t^d stands for any structural shock but the monetary policy shock (which could be a rate or a forward guidance shock). We follow Mertens and Ravn (2013) to estimate the variation in the reduced form residual for the policy indicator due to the structural monetary policy shock. To compute the estimates of vector p , as a first step we compute the estimates of the reduced form residuals vector u_t from the least squares regression of the reduced form representation. We denote u_t^d the reduced form residual for variable d which is different from the policy indicator and u_t^m the reduced form residual for the policy indicator. Denote by $p^d \in p$ the response of u_t^d to a unit increase of one standard deviation in the policy shock ε_t^m . A few simple steps allow to identify p^d .¹⁶

6. Results

6.1. United States: A hegemonic monetary policy?

We run the US VAR on monthly data for the period July 1979 to June 2012 and we use Feds Funds Futures surprises (FF4) around FOMC announcements as instruments for the period January 1999 to June 2012. We report the F-stats for each of our VARs. Following the literature, F-stats above 10 validate the strength of our instruments. In all our monthly VARS we use 12 lags as is customary. We are not the first ones to analyse the financial channel of monetary policy for the United States. We confirm the results of Gertler and Karadi (2015) in a VAR in which we added the dollar sterling exchange rate. Figure (1) shows that a 20 bp tightening in the US one-year rate leads to increases in mortgage spreads (point estimate increase of about 5 bp). This

16. From the two stage least squares regression of u_t^d on u_t^m and using the vector of instrumental variables Z_t , one can compute an estimate of the ratio p^d/p^m . It is obtained by first regressing u_t^m on the vector of instruments yielding $\widehat{u_t^m}$. As the variation in $\widehat{u_t^m}$ is only due to ε_t^m , a second stage regression of u_t^d on $\widehat{u_t^m}$ provides a consistent estimate of p^d/p^m . The estimated reduced form variance-covariance matrix is then used to obtain an estimate of p^m using the second stage regression, allowing to identify p^d .

is evidence that some form of capital market friction is playing a role in the transmission of monetary policy in the United States. The tightening leads to an appreciation of the US dollar-sterling on impact (by about 1 bp on impact to 1.5 bp), an increase in the five year yield on impact, a delayed decrease in industrial production and a delayed decrease in the CPI.¹⁷

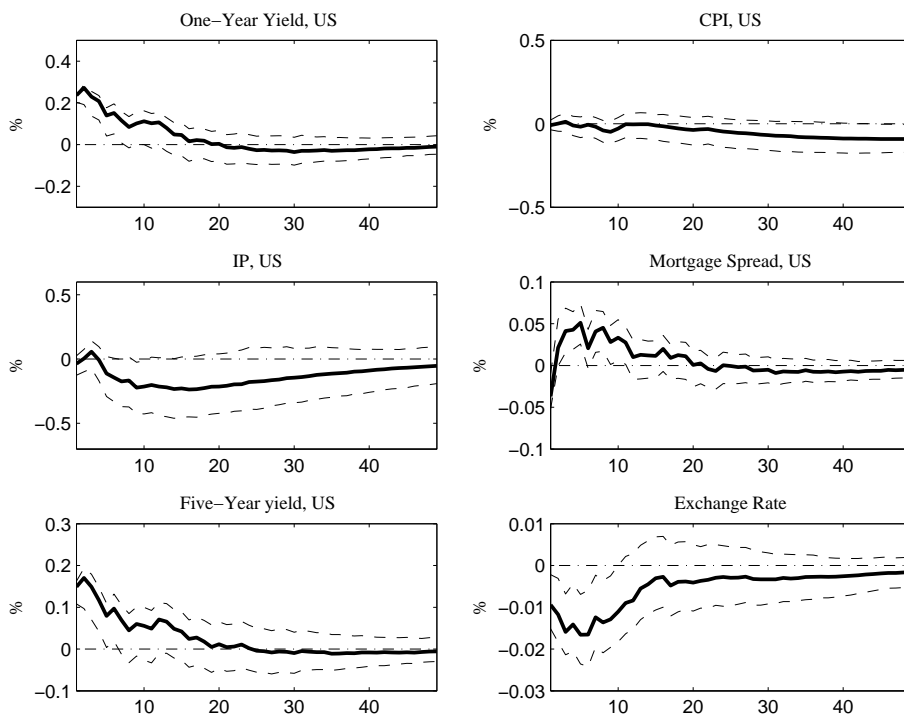


FIGURE 1. Responses of US variables to a 20bp increase in the US one-year rate. Instruments (FF4) from Gertler and Karadi (2015), 90% confidence intervals. F-stat: 30.

We now turn to potential international spillover effects of US monetary policy. The traditional international transmission channels of monetary policy via aggregate demand and via the exchange rate may not be the only ones.

17. We tried numerous specifications including replacing the five year yield with the VIX or with corporate spreads. In both cases these variables increase on impact significantly. The results are robust. For further discussion of robustness of the Gertler and Karadi (2015) results see Miranda-Agrippino (2016) and Miranda-Agrippino and Ricco (2017).

Because of the increased importance of international financial flows, global intermediaries (banks, asset managers) may transmit liquidity conditions crossborders (see for example Cetorelli and Goldberg (2012)). Hence, it is plausible that the capital market frictions studied in the context of the credit channel (or net worth channel) or the risk taking channel of monetary policy in a domestic context play also a role internationally. The literature on financial crises has emphasized for a long time the role of capital flows in fuelling domestic credit booms and the latter have been found to be one of the most reliable early warning indicators of crises (see for example Gourinchas and Obstfeld (2012)). Miranda-Agrippino and Rey (2015) discusses the importance of the US Federal Reserve as a driver of the *global financial cycle* and analyses in a large Bayesian VAR the effect of a Fed loosening on the rest of the world using quarterly data. They find that a positive monetary policy shock increases the leverage of banks and cross border capital flows and increases asset prices. Here, we estimate specifically the effect of international financial spillovers of the US on the United Kingdom. We use the same instruments (FF4) as before and a similar specification of the VAR to estimate the effect of a US monetary policy shock on the economy but this time on UK variables. Figure (2) shows the effect of a 20 bp tightening in the one year US rate on the United Kingdom. We use the RPIX which is the retail price index excluding mortgage payments, industrial production, mortgage spread defined as UK mortgage rate minus 3 month bill, the dollar per sterling exchange rate and the UK five year rate as it is an important interest rate in the UK. A US monetary policy tightening leads to an increase on impact of about 8 bp in the mortgage spread and to an appreciation of sterling vis-a-vis the dollar of about 1.1 bp. This is of the same order as the one previously estimated when analysing the impulse responses of US variables, though less precisely estimated. We see no significant impact on UK industrial production or on the UK five year rate. We tend to find a slight increase on the UK RPIX index in the short run. These results are robust to a number of specifications (inclusion of the VIX for example, which increases on impact) but estimates are less precise than the ones for the US VAR. The F-stats are lower, though they still indicate very strong instruments: they stand at about 20 compared to 30 for the US case. In Figure (A.1) in the Appendix we present another specification with UK corporate spreads and the 3 month UK T-Bill. Unlike the five-year rate, the 3 month T bill tends to go up with a US tightening, indicating some effect of US policy rates at the short end of the yield curve in the UK. The UK corporate spread goes down with a

Fed tightening. The only available data for UK corporate spreads correspond to very long maturity bonds (about 20 years). This is unlike the corporate spreads in the US which are short maturity and go up as the Fed tightens. We conjecture that this asymmetry in reaction for corporate spreads is due to the short end of the yield curve in the UK reacting to a US tightening more than the long end. Therefore we find some evidence that the monetary policy of the hegemon spills over into the UK via financial variables (mortgage spreads and corporate spreads). This happens despite the Sterling Dollar exchange rate being fully flexible.

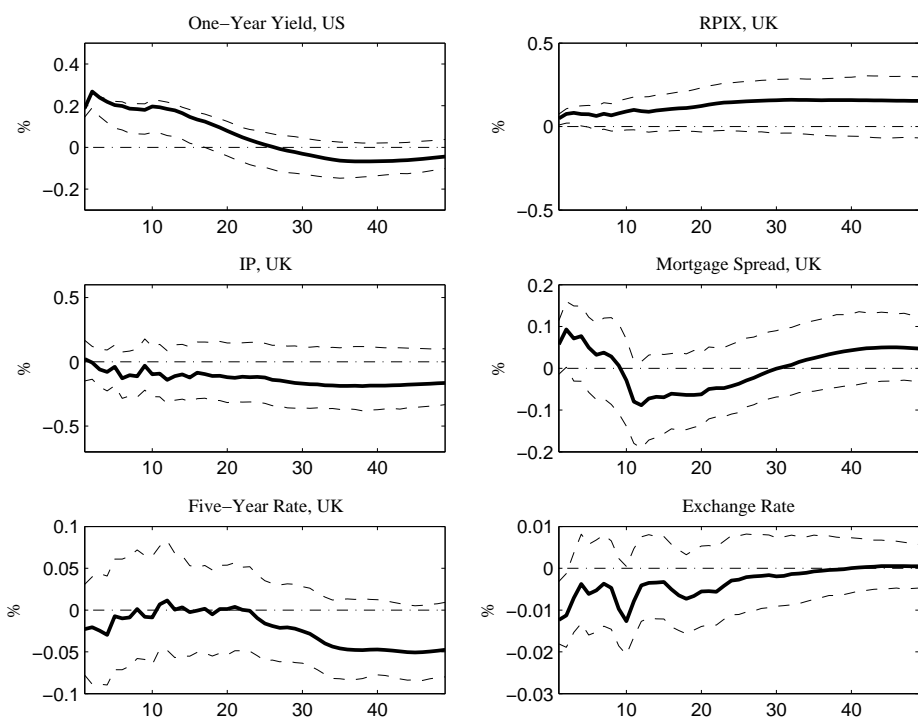


FIGURE 2. Responses of UK variables to a 20bp increase in the US one year rate. Instruments (FF4) from Gertler and Karadi (2015), 90% confidence intervals. F-stat: 19.93.

6.2. United Kingdom: How does the Old Lady of Threadneedle Street fare?

We run the UK VAR on monthly data for the January 1982 to January 2015 period, using 12 lags. We first run a VAR using a recursive identification scheme (Cholesky). Our results, presented in Appendix in Figure (A.2) confirm the inability of identifying responses of asset prices with such timing assumptions: the asset prices do not react significantly (not even the exchange rate) and we have a significant price puzzle. Hence we switch to our proxy SVAR framework and use Short Sterling Futures around monetary policy events (rate decisions, minutes, inflation reports) as instruments for the period January 2000 to January 2015. As we discussed in previous sections, surprises based on movements of Short Sterling Futures are not the direct analogue of the shocks measured by the Fed Funds futures. They reflect changes in the cost of short-term bank credit aggregating a combination of expectations regarding the future path of policy rates, the risk premium of the LIBOR – including possible counterparty risk – and demand for cash in the banking sector. Hence, movements in the LIBOR reflect both monetary policy conditions and market turmoil. For example, during the financial crisis of 2008 LIBOR spiked due to counter-party risk while Central Banks around the world were actively cutting their policy rates. Figure (A.3) in the Appendix shows a clustering of points around the zero-rate change with a range of changes in the SS. It also shows some outliers in SS changes at the time of market stress due to the financial crisis coinciding with monetary policy rate announcements in 2008. During a large part of the relevant period announcements of monetary policy rates are invariably the same (a typical statement would be “the Bank of England maintains Bank Rate at 0.5% and the size of the Asset Purchase Programme at 375 billion”¹⁸) and there is no other information communicated to market participants at those times. Almost all policy decisions on rate and purchases are therefore perfectly anticipated by the market as shown by the Bloomberg Survey. Hence we believe that using surprises in SS around rate announcement times tend to pick up market disturbances rather than monetary policy in our sample. We verify our conjecture by running a VAR using surprises around policy rate announcement times as instruments. As expected, this VAR shows

18. from <http://www.bankofengland.co.uk/monetarypolicy/Pages/decisions.aspx>.

signs of spurious identification with in particular a jump in UK Industrial Production on impact and a significant price puzzle.¹⁹

On the other hand, surprises around minutes and inflation reports are more meaningful as there is new information about the future policy stance which is generally communicated to market participants at those occasions. Figure (4) shows the surprises in SS around the inflation reports and minutes, which is the series of surprises we will be using as our instruments as they are informative about future monetary policy. Results are very different from the recursive VAR in Figure (A.2) and are robust across specifications. We instrument the five-year rate because of data availability and because it is an important rate for the UK. Furthermore, our instruments are strong with a F-stat of 15.22 and largely above 10 in all the specifications we ran for the 5 year rate. Sterling appreciates on impact against the dollar, the corporate spread (long maturities) goes up on impact and mortgage spreads tend go up on impact, Industrial Production does not move on impact but decreases with a delay in some specifications, RPIX is not significantly affected.

Results are similar when we include other asset prices such as the VIX as in Figure (6). The VIX goes up on impact as the Sterling exchange rate appreciates and the corporate spreads goes up on impact. IP declines with a delay and RPIX is not affected²⁰.

In contrast, when we try to estimate the effect of UK monetary policy shocks on US variables, we do not find any significant responses. Hence there is an asymmetry in international spillovers: US monetary policy as one of the factors driving the global financial cycle has spillovers on UK financial variables. But the reverse is not true: UK policy does not affect US financial variables. This asymmetry may reflect the very important role of the US Dollar in international banking.

These results taken together tend to suggest that, as discussed in Ramey (2016), extreme care has to be taken regarding the identification strategy and

19. Results available upon request.

20. In the Appendix (see Figure (A.3)) we present similar sets of results with the mortgage spread and when using the FTSE instead of the VIX (see Figure (A.4)). The FTSE goes down on impact

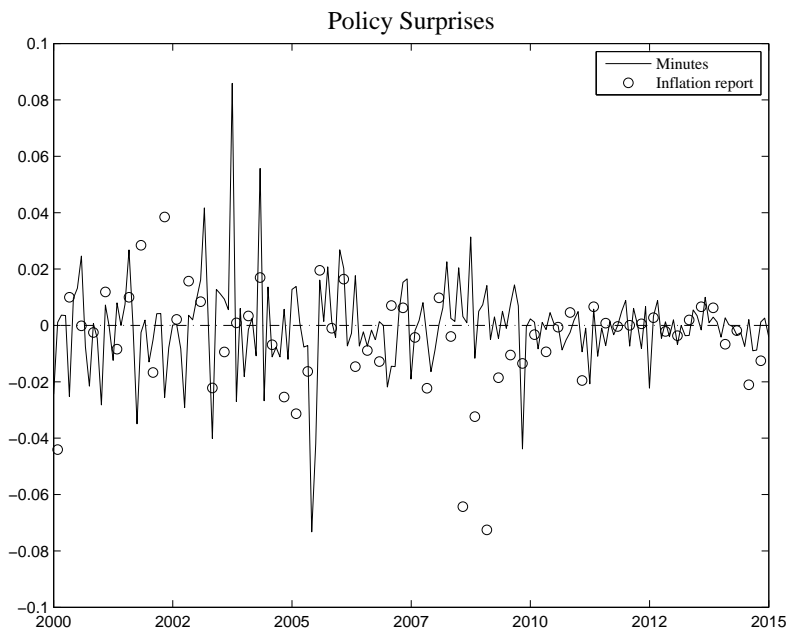


FIGURE 4. Monetary policy surprises, derived from SS data around inflation reports and minutes.

the specification of the VAR. The robustness of the results has to be checked by adding enough lags in the VAR. Cholesky identification is inadequate for small VARs with asset prices. When using high frequency instruments in proxy SVAR, it is very important to understand which information is aggregated in the price of the instrument and which type of information is being revealed at the time of the monetary policy announcements. In the US case, Fed Fund Futures do aggregate information about future monetary policy. Around FOMC meetings, information revealed is about rate changes and forward guidance because of the statement released at the same time as the rate change. Instrumenting the one year rate allows to study the effect of monetary policy shocks on rates and forward guidance on the financial channel of monetary policy. In the UK, SS Futures are not futures of the policy rate. They aggregate information on future monetary policy but also on bank funding conditions including counterparty risk and liquidity conditions. Around rate announcement, information is revealed purely about rate changes or purchases of assets. Around minutes and inflation reports, information is revealed about the future stance of monetary policy and about the judgement

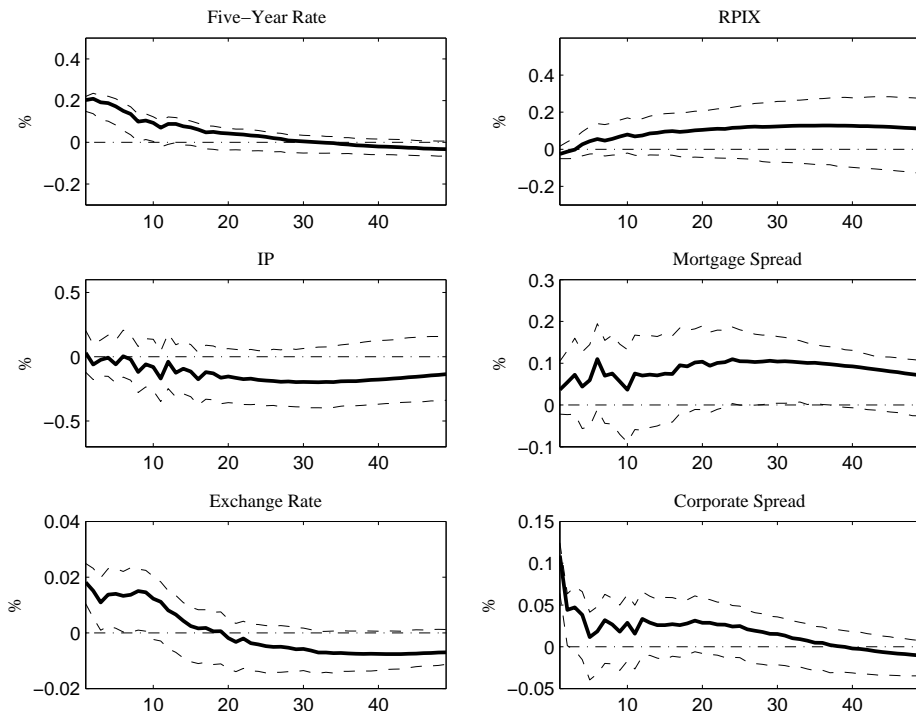


FIGURE 5. Responses of UK variables to a 20bp increase in the UK five-year rate. Instruments SS around inflation reports and minutes, 90% confidence intervals. F-stat: 15.22.

of the Bank about future state of the economy. In the recent period pure rate announcements have brought in very little information on monetary policy. Surprises have reflected more market conditions; hence using surprises around rate adjustments would not capture monetary policy shocks but rather market stress. In contrast, surprises around minutes and inflation report have brought in information about medium to long term guidance prospects. Hence instrumenting the 5 year UK rate by surprises of SS Futures around minutes and inflation reports make sense and provide information around the financial channel of monetary policy in the UK in the medium run.

7. Conclusion

The recent financial crisis has highlighted the need to model more fully the process of financial intermediation in the macroeconomy. Recent models show

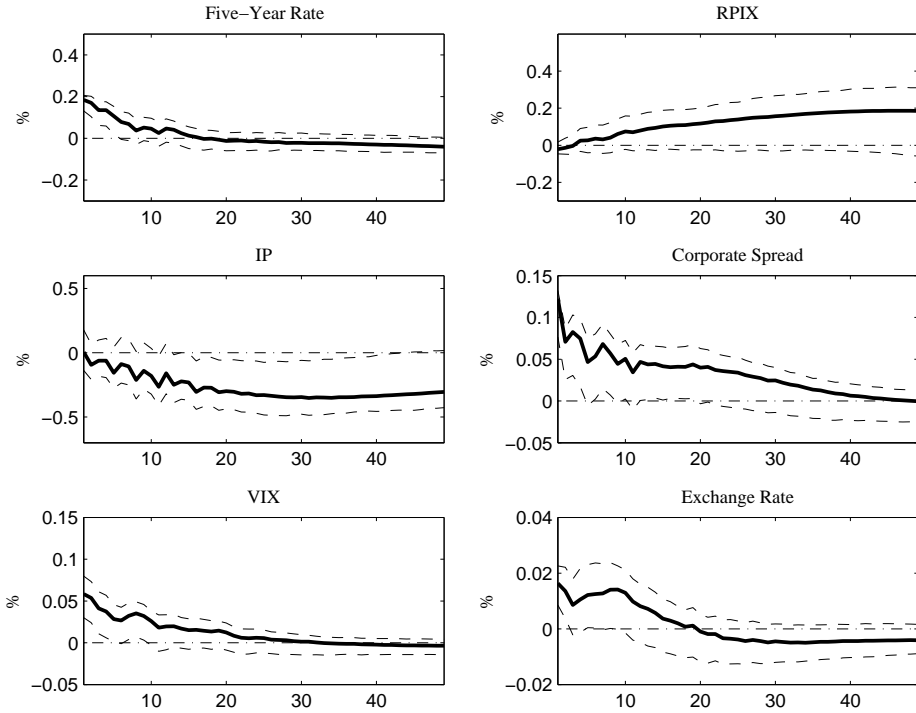


FIGURE 6. Responses of UK variables and VIX to a 20bp increase in the UK five year rate. Instruments SS around inflation reports and minutes, 90% confidence intervals. F-stat: 15.01

the importance of the financial channels of monetary policy which operate via different capital market imperfections due to moral hazard or risk shifting. The net worth channel of monetary policy (as in Bernanke and Gertler (1995)) and the risk taking channel of monetary policy (as in Coimbra and Rey (2017)) both imply an increase in credit and a decline in spreads when monetary policy is loosened. In Coimbra and Rey (2017) fluctuations in funding costs have additional effects: lower costs of funds due to an expansionary monetary policy lead heterogeneous intermediaries to leverage differentially due to different abilities to shift risk. This leads to a concentration of risk in the largest players and to a sharper decline in risk premia when the interest rate is low as the most risk loving intermediaries are the ones who price risk at the margin. Empirical tests looking at these more specific predictions could help disentangle the risk-taking channel from the net worth channel. This is an important endeavour as policy implications differ.

Capital market imperfections play potentially an even bigger role in an environment of large capital flows. We investigate empirically these financial channels in the US and the UK economies as well as their international spillovers. Using an instrumental proxy VAR approach we find evidence of monetary policy transmission via the financial channel measured by corporate spreads and mortgage spreads. For the US, the methodology captures monetary policy shocks encompassing movements to the target rate and forward guidance and uses their effects on financial instruments reflecting market expectations about the future policy rate (Fed Funds futures). For the UK, the methodology captures monetary policy shocks distinguishing between movements to the target rate and forward guidance. It uses the effects of these different monetary policy shocks on financial instruments reflecting market expectations about the future policy rates but reflecting also the risk premium of the LIBOR and demand for cash in the banking sector (Short Sterling Futures).

In both economies, a tightening of monetary policy leads to an increase in spreads. We also find that US monetary policy induces financial spillovers into the UK financial markets, despite the flexible sterling dollar exchange rate while the reverse is not true. This supports further the view of a global financial cycle (Rey (2013)) partly driven by the US Central Bank. Because of the very different institutional frameworks for monetary policy in the US and the UK and the different financial instruments traded, our study is able to show separately the importance of policy rate moves in the US and of forward guidance, broadly defined, in the UK. In this latter case, surprises in Short Sterling Futures around minutes and inflation reports are shown to have significant effects on UK financial spreads.

Further robustness work is undoubtedly needed however and our results suggest that, as discussed in Ramey (2016), extreme care has to be taken regarding the identification strategy and the specification of the VAR. In that respect, increasing the information set by including a larger number of variables as in Miranda-Agrippino and Rey (2015) while using Bayesian estimation is an important robustness check.

Appendix A

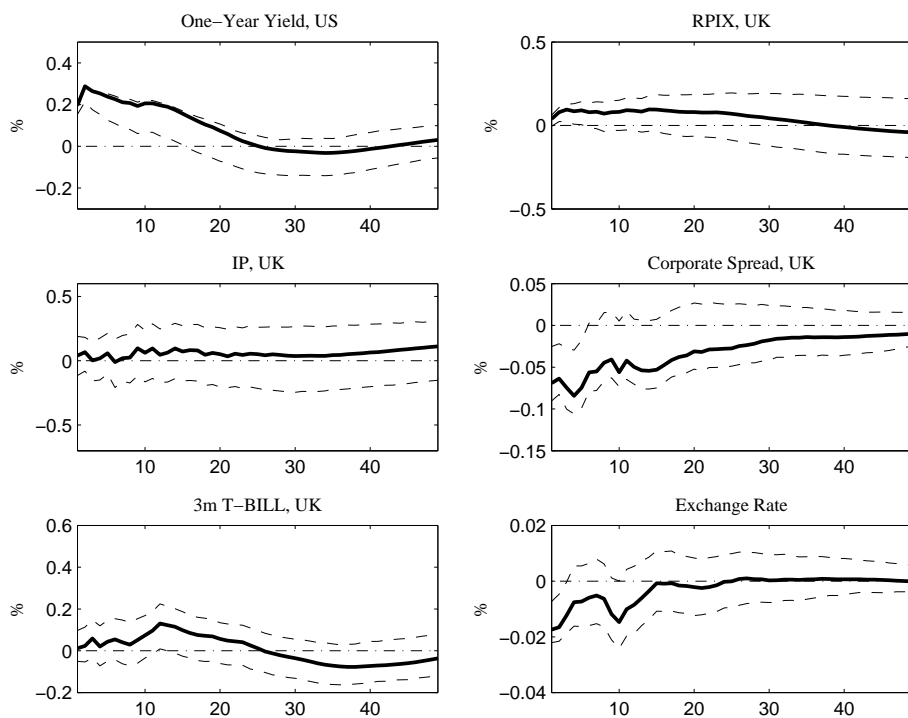


FIGURE A.1. Responses of UK variables to a 20bp increase in the US one-year rate. Instruments (FF4) from Gertler and Karadi (2015), 90% confidence intervals. F-stat: 18.31.

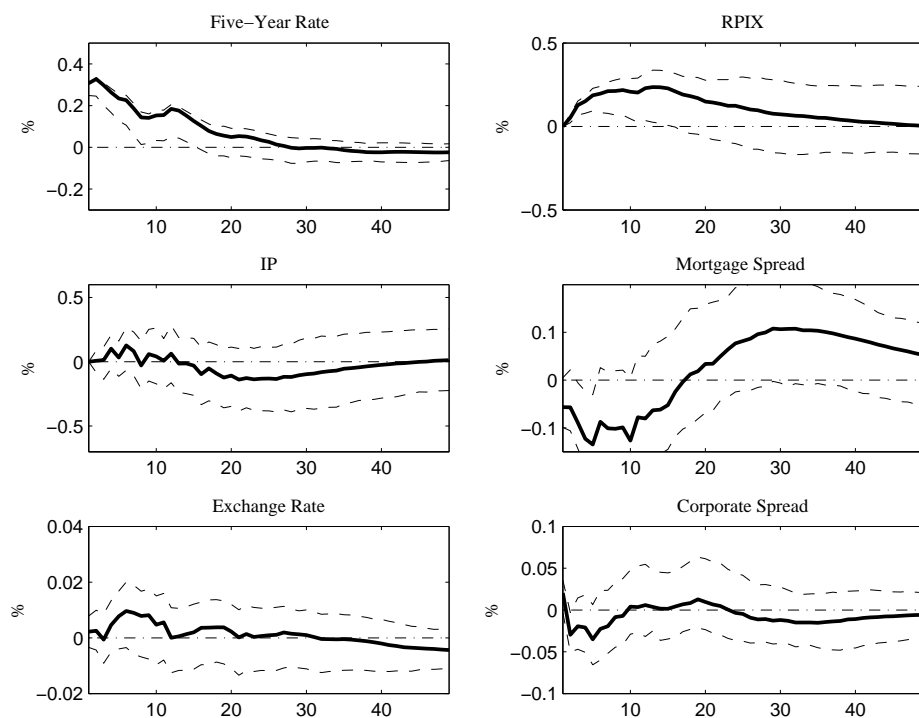


FIGURE A.2. Responses of UK variables to a 20bp increase in the UK Five-year rate. Recursive identification, 90% confidence intervals.

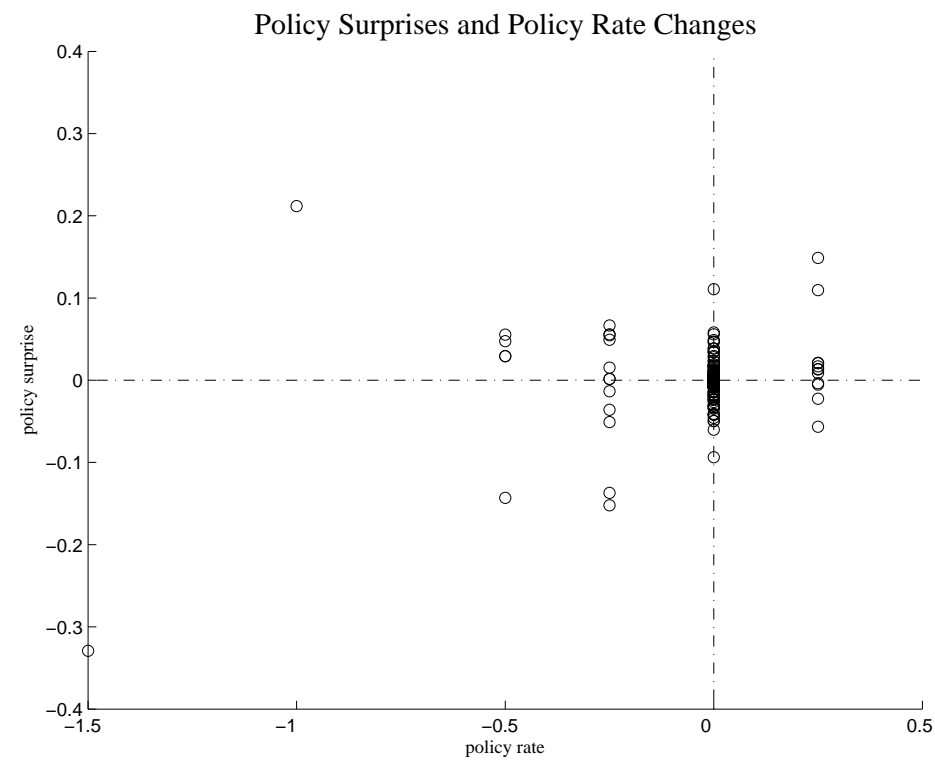


FIGURE A.3. Policy rate changes and monetary policy surprises, derived from SS data around rate changes.

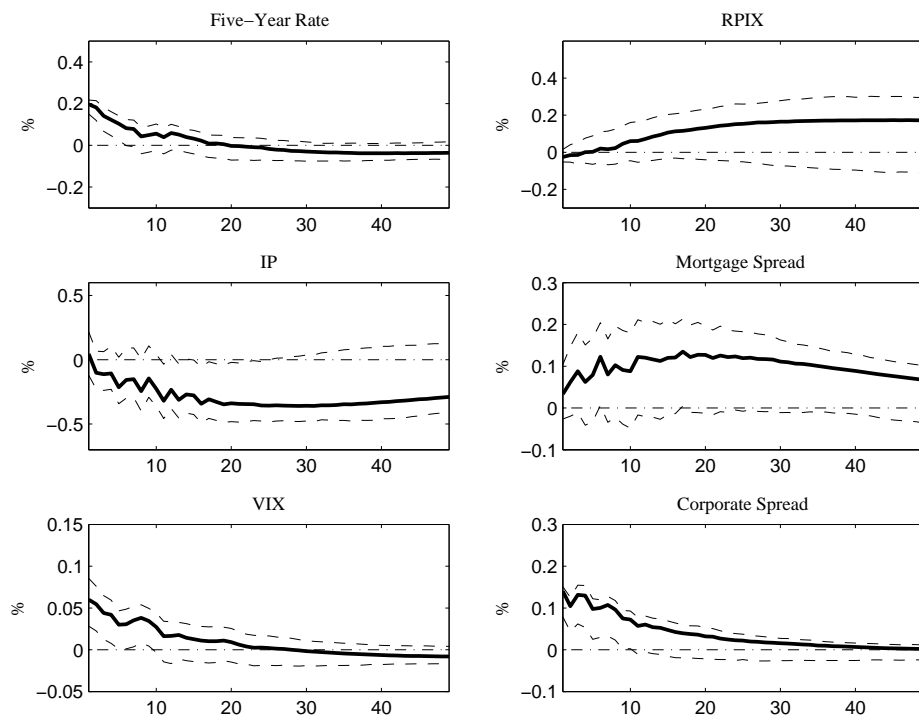


FIGURE A.4. Responses of UK variables and VIX to a 20bp increase in the UK Five-year rate. Instruments SS around inflation reports and minutes, 90% confidence intervals. F-stat: 12.8.

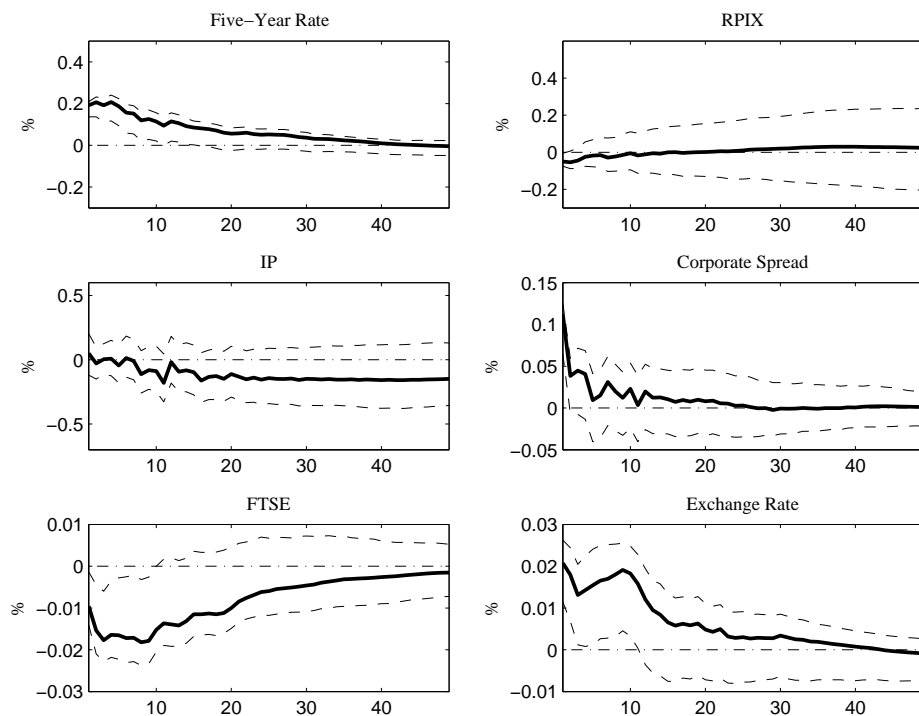


FIGURE A.5. Responses of UK variables including FTSE to a 20bp increase in the UK Five-year rate. Instruments SS around inflation reports and minutes, 90% confidence intervals. F-stat: 15.5.

Appendix B

TABLE B.1. Data Sources

Variable	Description	Source
RPIX	Retail Price Index excluding mortgage interest payments, extended back using Retail Prices Index (SA)	ONS
IP	Index of Production (SA)	ONS
5 year rate	End month level of yield from British Government Securities, 5 year Nominal Zero Coupon	Bank of England
10 year rate	End month level of yield from British Government Securities, 10 year Nominal Zero Coupon	Bank of England
Exchange Rate	U.S. Dollars to One British Pound, spot, End month level	Bank of England
Mortgage rate	Interest rate (Fixed rate type) on Loans for house purchasing, Over 1 and up to 5 years maturity	Global Financial Database
Treasury bills (3 month)	End month level of discount rate, 3 month Treasury bills, Sterling	Bank of England
Corporate bond yields	Monthly Corporate bond yields	Three centuries of macroeconomic data, Bank of England
20 year rate	Redemption yields on British government securities, 20 years	Three centuries of macroeconomic data, Bank of England
United States data and policy surprises ²¹	Gertler and Karadi (2015) dataset	

UK Spreads

Mortgage spread is the difference between Mortgage rate and the 3 months T-Bill rate. Corporate spread is the difference between Corporate Bond Yields and 20 year rate before January 1992 and 10 year rate after January 1992.

21. We drop the assumption that each policy surprise persists for 30 days.

US Spreads

The Mortgage spread is the 30-year conventional mortgage rate minus the 10 year constant maturity Treasury rate. The commercial paper spread is the 3-month AA non-financial rate minus the 3-month Treasury rate.

Construction of policy surprises for the UK

The surprises were constructed using Short Sterling future prices from Thomson Reuters Tick history database. For each policy event we are using a future contract with the closest available delivery month given that a reasonable amount of trading was happening in this instrument around the time of the announcement. Following the literature we are measuring the surprises in a tight window around each policy event. To measure a policy surprise we take a difference of the implied average LIBOR rate 10 minutes before and 20 minutes after each announcement. To convert the surprises to monthly variable we sum all the surprises within the same month.

References

- Adrian, Tobias and Nina Boyarchenko (2015). "Intermediary leverage cycles and financial stability." *Federal Reserve Bank of New York, Staff Reports* 567.
- Bagliano, Fabio C and Carlo A Favero (1999). "Information from financial markets and VAR measures of monetary policy." *European Economic Review*, 43(4), 825–837.
- Bernanke, Ben and Mark Gertler (1989). "Agency costs, net worth, and business fluctuations." *The American Economic Review*, 79(1), 14–31.
- Bernanke, Ben S (2016). "Federal reserve policy in an international context." *IMF Economic Review*, 65, 5–36.
- Bernanke, Ben S and Mark Gertler (1995). "Inside the Black Box: The Credit Channel of Monetary Policy." *The Journal of Economic Perspectives*, 9(4), 27–48.
- Bernanke, Ben S, Mark Gertler, and Simon Gilchrist (1999). "The financial accelerator in a quantitative business cycle framework." *Handbook of macroeconomics*, 1, 1341–1393.
- Borio, Claudio and Haibin Zhu (2012). "Capital regulation, risk-taking and monetary policy: a missing link in the transmission mechanism?" *Journal of Financial Stability*, 8(4), 236–251.

- Brunnermeier, Markus K. and Yuliy Sannikov (2014). "A Macroeconomic Model with a Financial Sector." *American Economic Review*, 104(2), 379–421.
- Bruno, Valentina and Hyun Song Shin (2015). "Capital flows and the risk-taking channel of monetary policy." *Journal of Monetary Economics*, 71, 119–132.
- Cassis, Youssef and Jacqueline Collier (2010). *Capitals of Capital: The Rise and Fall of International Financial Centres 1780-2009*. Cambridge University Press.
- Cesa-Bianchi, Ambrogio, Gregory Thwaites, and Alejandro Vicondoa (2016). "Monetary policy transmission in an open economy: new data and evidence from the United Kingdom." Working paper no. 615, Bank of England.
- Cetorelli, Nicola and Linda S Goldberg (2012). "Banking globalization and monetary transmission." *The Journal of Finance*, 67(5), 1811–1843.
- Chițu, Livia, Barry Eichengreen, and Arnaud Mehl (2014). "When did the dollar overtake sterling as the leading international currency? Evidence from the bond markets." *Journal of Development Economics*, 111, 225–245.
- Christiano, Lawrence J, Martin Eichenbaum, and Charles L Evans (1999). "Monetary policy shocks: What have we learned and to what end?" *Handbook of macroeconomics*, 1, 65–148.
- Christiano, Lawrence J, Roberto Motto, and Massimo Rostagno (2010). "Financial factors in economic fluctuations." Working paper no 1192, European Central Bank.
- Cloyne, James and Patrick Hürtgen (2016). "The macroeconomic effects of monetary policy: a new measure for the United Kingdom." *American Economic Journal: Macroeconomics*, 8(4), 75–102.
- Coimbra, Nuno (2016). "Sovereigns at Risk: a dynamic model of sovereign debt and banking leverage." mimeo, Paris School of Economics.
- Coimbra, Nuno and Hélène Rey (2017). "Financial Cycles with Heterogeneous Intermediaries." Working paper no. 23245, National Bureau of Economic Research.
- Cúrdia, Vasco and Michael Woodford (2010). "Conventional and Unconventional Monetary Policy." *Federal Reserve Bank of St. Louis Review*, 92(4), 229–64.
- Ellis, Colin, Haroon Mumtaz, and Pawel Zabczyk (2014). "What Lies Beneath? A Time-varying FAVAR Model for the UK Transmission Mechanism." *The Economic Journal*, 124(576), 668–699.

- Fostel, Ana and John Geanakoplos (2012). "Why does bad news increase volatility and decrease leverage?" *Journal of Economic Theory*, 147(2), 501–525.
- Gali, Jordi (2008). *Monetary policy, inflation, and the business cycle: An introduction to the new keynesian framework*. Princeton University Press.
- Gertler, Mark and Peter Karadi (2011). "A model of unconventional monetary policy." *Journal of monetary Economics*, 58(1), 17–34.
- Gertler, Mark and Peter Karadi (2015). "Monetary policy surprises, credit costs, and economic activity." *American Economic Journal: Macroeconomics*, 7(1), 44–76.
- Gertler, Mark and Nobuhiro Kiyotaki (2010). "Financial intermediation and credit policy in business cycle analysis." *Handbook of monetary economics*, 3(3), 547–599.
- Gourinchas, Pierre-Olivier and Maurice Obstfeld (2012). "Stories of the twentieth century for the twenty-first." *American Economic Journal: Macroeconomics*, 4(1), 226–265.
- Gourinchas, Pierre-Olivier and Hélène Rey (2014). "External Adjustment, Global Imbalances, Valuation Effects." *Handbook of International Economics*, 4, 585–645.
- Gürkaynak, Refet S, Brian P Sack, and Eric T Swanson (2005). "Do actions speak louder than words? The response of asset prices to monetary policy actions and statements." *International Journal of Central Banking*, 1(1), 55–93.
- He, Zhiguo and Arvind Krishnamurthy (2013). "Intermediary Asset Pricing." *American Economic Review*, 103(2), 732–70.
- Jimenez, Gabriel, Steven Ongena, Jose-Luis Peydro, and Jesus Saurina (2014). "Hazardous Times for Monetary Policy: What Do Twenty-Three Million Bank Loans Say About the Effects of Monetary Policy on Credit Risk-Taking?" *Econometrica*, 82(2), 463–505.
- Kiyotaki, Nobuhiro and John Moore (1997). "Credit cycles." *Journal of political economy*, 105(2), 211–248.
- Kuttner, Kenneth N (2001). "Monetary policy surprises and interest rates: Evidence from the Fed funds futures market." *Journal of monetary economics*, 47(3), 523–544.
- Lane, Philip R and Gian Maria Milesi-Ferretti (2007). "A global perspective on external positions." In *G7 current account imbalances: sustainability and adjustment*, pp. 67–102. University of Chicago Press.

- Lorenzoni, Guido (2008). "Inefficient credit booms." *The Review of Economic Studies*, 75(3), 809–833.
- Mertens, Karel and Morten O Ravn (2013). "The dynamic effects of personal and corporate income tax changes in the United States." *The American Economic Review*, 103(4), 1212–1247.
- Miranda-Agrippino, Silvia (2016). "Unsurprising shocks: information, premia, and the monetary transmission." Working papers 626, Bank of England.
- Miranda-Agrippino, Silvia and Hélène Rey (2015). "World asset markets and the global financial cycle." Working papers 21722, National Bureau of Economic Research.
- Miranda-Agrippino, Silvia and Giovanni Ricco (2017). "The Transmission of Monetary Policy Shocks." , The Warwick Economics Research Paper Series (TWERPS) 1136, University of Warwick, Department of Economics.
- Morais, Bernardo, José-Luis Peydro, and Claudia Ruiz Ortega (2015). "The international bank lending channel of monetary policy rates and quantitative easing : credit supply, reach-for-yield, and real effects." *The World Bank Policy Research Working Paper Series*, (7216).
- Mountford, Andrew (2005). "Leaning into the wind: a structural VAR investigation of UK monetary policy." *Oxford Bulletin of Economics and Statistics*, 67(5), 597–621.
- Nakamura, Emi and Jón Steinsson (2013). "High frequency identification of monetary non-neutrality: The information effect." Working papers 19260, National Bureau of Economic Research.
- Passari, Evgenia and Hélène Rey (2015). "Financial flows and the international monetary system." *The Economic Journal*, 125(584), 675–698.
- Ramey, Valerie A (2016). "Macroeconomic shocks and their propagation." *Handbook of Macroeconomics*, 2, 71–162.
- Rey, Hélène (2001). "International trade and currency exchange." *The Review of Economic Studies*, 68(2), 443–464.
- Rey, Hélène (2013). "Dilemma not trilemma: the global cycle and monetary policy independence." In *Proceedings-Economic Policy Symposium-Jackson Hole*, pp. 285–333, Federal Reserve Bank of Kansas City.
- Rey, Hélène (2016). "International Channels of Transmission of Monetary Policy and the Mundellian Trilemma." *IMF Economic Policy Review*, 64(1), 6–35.
- Romer, Christina D and David H Romer (2004). "A new measure of monetary shocks: Derivation and implications." *The American Economic Review*,

94(4), 1055–1084.

Sims, Christopher A (1992). “Interpreting the macroeconomic time series facts: The effects of monetary policy.” *European Economic Review*, 36(5), 975–1000.

Stock, James H and Mark W Watson (2008). “Econometrics course.” Tech. rep., NBER Summer Institute mini-course(July),available at: [http :
//www.nber.org/minicourse2008.html](http://www.nber.org/minicourse2008.html).

Stock, James H and Mark W Watson (2012). “Disentangling the Channels of the 2007-2009 Recession.” *Brookings Papers on Economic Activity: Spring 2012*, pp. 81–156.

Woodford, Michael (2003). *Interest and prices: Foundations of a theory of monetary policy*. Princeton University Press.