NBER Conference on Research in Income and Wealth (CRIW)

Measuring Economic Stability and Progress Wrap-up Panel

Adelheid Burgi-Schmelz
Director, Statistics Department; International Monetary Fund

Boston, Massachusetts, August 8, 2012



The views expressed herein are those of the author and should not be attributed to the IMF, its Executive Board, or its management

A Balance Sheet View of Data Needs and Sources

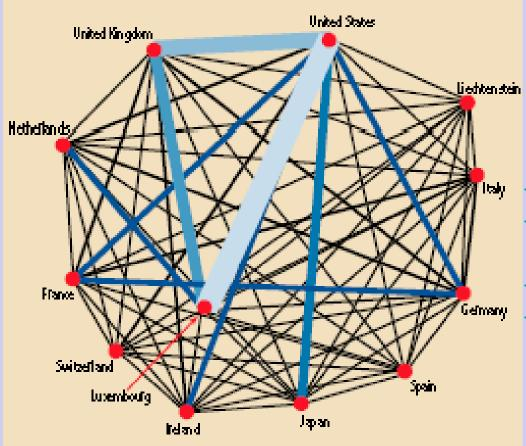
Holder o liability (creditor lssuer of liability (debtor)	f) Central bank	General government	Other depository corporations	Other financial corporations	Nonfinancial corporations	Other resident sectors	Nonresidents
Central bank		1. SRF 1SR (Liabilities)	1. SRF 1SR (Liabilities) 2. SRF 2SR(Assets)	1. SRF 1SR (Liabilities)	1. SRF 1SR (Liabilities)	1. SRF 1SR (Liabilities)	1. SRF 1SR (Liabilities) 2. IIP 3. JEDH
General government	1. SRF 1SR (Assets)		1. SRF 2SR (Assets)	1. SRF 4SR (Assets)	n.a. 1/	n.a. 1/	1. IIP 2. QEDS
Other depository corporations	1. SRF 1SR (Assets) 2. SRF 2SR (Liabilities)	1. SRF 2SR (Liabilities)		1. SRP 2SR (Liabilities)	1. SRF 2SR (Liabilities)	1. SRF 2SR (Liabilities)	1. VRF 2SR (Liabilities) 2. IIP 3. QEDS
Other financial corporations	1. SRF 1SR (Assets)	1. SRF 4SR (Liabilities)	1. SRF 2SR (Assets)		1. SRF 4SR (Liabilities)	1 SRF 4SR (Liabilities)	1. SRF 4SR (Liabilities) 2. IIP 3. QEDS
Nonfinancial corporations	1. SRF 1SR (Assets)	n.a. 1/	1. SRF 2SR (Assets)	1. SRF 4SR (Assets)		n.b.	1. IIP 2.IQEDS 3. JEDH
Other resident sectors	1. SRF 1SR (Assets)	n.a. 1/	1. SRF 2SR (Assets)	1. SRF 4SR (Assets)	n.a.		1. HP 2. CPI\$ 2/
Nonresidents	1. SRF 1SR (Assets) 2. IIP 3. CPIS	1. IIP 2. CPIS	1. SRF 2SR (Assets) 2. IIP 3. CPIS	1. SRF 4SR (Assets) 2. IIP 3. CPIS	1. IIP 2. CPIS	1. IIP 2. CPIS	

^{1/} This data gap can in the future be filled with data from the public debt data template (which also covers assets) which is being piloted in some countries. 2/ CPIS data can be used to derive other resident sector's claims as residual.

Financial Interconections outside of the Traditional Banking Systems

An interconnected world

The financial links between the United States, the United Kingdom, and Luxembourg are especially strong. (countries with largest number of connections with other countries)



http://www.imf.org/external/np/pp/eng/2010/100410.pdf

http://www.imf.org/external/np/pp/eng/2010/100510a.pdf

Source: Lippor (Thomson Reutore); and INF staff calculations (2010). Note: Thicker lines signify greater exposure among countries.

DATA GAPS

There Exist Conceptual/ Statistical Frameworks and Ongoing Collection Conceptual Statistical Framework Needs Further Development

Build-up of Risk in the Financial Sector

2 Financial SoundnessIndicators (FSIs)#5 Credit Default Swaps#7 Securities

3 Tail Risk in the Financial System #4 Aggregate Leverage and Maturity Mismatches; #6 Structured Products

Cross-border Financial Linkages

10, #11, #12 Coordinated Portfolio Investment Survey, International Banking Statistics, International Investment Positions #8 and # 9 Global Network
Connections and Systemically
Important Global Institutions
13 and #14 Financial and
Nonfinancial Corporations' Cross
Border Exposures

Vulnerability of Domestic Economies to Shocks

#15 Institutional Sector Accounts
17 Government Finance
Statistics
18 Public Sector Debt
#19 Real Estate Prices


#16 Distributional Information

Improving
Communication of
Official Statistics

#20 Principal Global Indicators (PGIs)

- http://www.imf.org/extern al/np/g20/pdf/063011.pdf
- http://www.imf.org/extern al/np/g20/pdf/053110.pdf
- http://www.imf.org/extern al/np/g20/pdf/102909.pdf

Collaboration in the G-20/IMFC Data Gaps Initiative



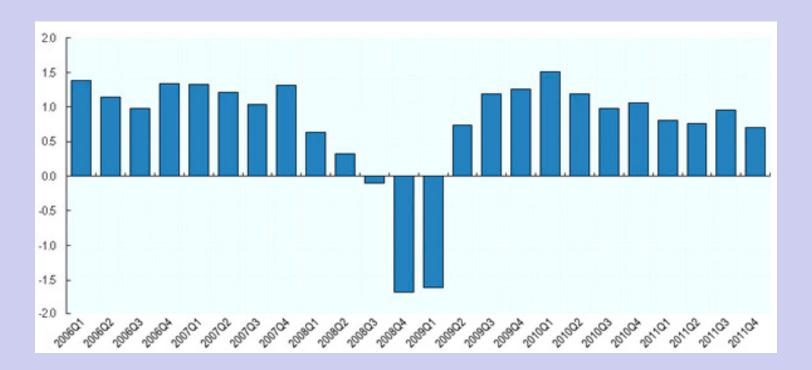


Example: G-20 GDP Growth Aggregates:

http://stats.oecd.org/index.aspx?queryid=33940

G20 Quarterly GDP in volume terms

Percentage change on the previous quarter, seasonally adjusted data





http://www.imf.org/external/data.htm

→ "Meetings and Related Statistical Materials"

Thank you for your attention!